ANNUAL REPORT



PENNSYLVANIA INFRASTRUCTURE INVESTMENT AUTHORITY

Table of Contents

1 STATEMENT FROM THE CHAIR

2 BOARD OF DIRECTORS AND STAFF

3

FISCAL YEAR 2014–2015 PROGRAM HIGHLIGHTS

3

Programmatic Accomplishments

6

Benefits Created by PENNVEST Funding


8 Administrative Improvements

8 Staff Professional Activities

9

PROJECTS FUNDED: 1988–2015 (by County)

63 INDEPENDENT AUDITORS' REPORT




Tom Wolf, Governor

Statement from the Chair

I first want to say how pleased and honored I am to have been asked by Governor Wolf to serve as Chair of the PENNVEST Board of Directors. I recognize the importance of this position to the Governor and will be certain to reflect his vision for this agency as we continue to invest in projects to improve the environment, economy and quality of life for all Pennsylvanians.

It was a year of both change and continuity for PENNVEST and its Board of Directors during FY 2014–2015. The agency continued its normal project development and funding activities, just as it has for its many years of operation. At the same time, it also modified and enhanced other aspects of the program, most notably its loan guaranty and commercial paper initiatives, so as to move these improvements forward in a way that will financially benefit both the agency and the communities that it serves. While all of this was happening, the Board of Directors underwent significant change upon the inauguration of Governor Wolf in late January. Since that occurred after the regularly scheduled January meeting, these changes actually took effect at the April 2015 Board of Directors meeting.

The continuity of PENNVEST's project funding activities is demonstrated by the following application approval numbers from the four FY 2014–15 Board of Directors meetings. At those meetings, the PENNVEST Board approved a total of \$331.2 million in new funding for 54 drinking water, wastewater, and non-point source construction projects during FY 2014–2015, of which \$272.1 million were in low



Eric Menzer, Chair

interest loans and \$59.1 million in grants. This brought PENNVEST's total funding since its inception in 1988 to more than \$7.5 billion. In addition to this project funding, PENNVEST also continued its nutrient credit trading program. In the two auctions held in FY 2014–2015, a total of 4,351 nitrogen credits were traded, representing that many pounds of nutrients removed from the Chesapeake Bay watershed.

The projects funded during FY 2014-2015 created important benefits for the Commonwealth and its citizens, both environmentally and economically. For example, 14 projects approved this year brought drinking water systems into compliance with water quality and safety requirements. Thirty wastewater projects served to improve local stream conditions while nine projects eliminated malfunctioning on-lot septic systems that were discharging waste into streams and other publicly accessible areas. As to economic development improvements, 54 projects approved this vear led to the creation of more

than 191 full-time jobs and stimulated more than \$13.6 million in private investment all across the Commonwealth.

As noted above, FY 2014-2015 was a year of transition for the PENNVEST Board of Directors. With the election and inauguration of Governor Wolf and the appointment of his cabinet, key positions on the PENNVEST Board changed accordingly. At our April 2015 meeting, we welcomed Secretaries Albright (Budget), Quigley (Environmental Protection), Davin (Community and Economic Development), and Topper (General Services) to the Board. We also welcomed Senator Lisa Boscola, who is representing the Senate Democratic Caucus. With these appointments, Secretary Quigley became Vice-Chair of the Board while Secretary Davin became its Secretary/Treasurer. Secretary Albright served as Chair on an interim basis at that meeting.

Over its 27-year history, PENN-VEST has been dedicated to fostering the goal of a cleaner environment while also encouraging the creation of meaningful jobs for thousands of Pennsylvanians. That mission will be continued and enhanced in the coming fiscal year, as well as in future years, as the PENNVEST Board of Directors and its staff strive to fulfill Governor Wolf's vision for the program. This vision is to ensure that PENNVEST does all that it can to foster both financial and environmental improvements in the communities that PENNVEST serves and to Pennsylvania as a whole. The resulting benefits will accrue not only to today's Pennsylvanians, but also to those future generations that will follow.

Board of Directors and Staff



Eric Menzer Chair



Randy Albright Secretary of the Budget



M. Joel Bolstein Water and Sewer Industry



Lisa Boscola Senate of Pennsylvania



Dennis Davin Secretary-Treasurer/ Secretary of Community and Economic Development



Anthony DeLuca Pennsylvania House of Representatives



Donald Genusso Engineering Community



Tim Moury Local Government



Donna Oberlander Pennsylvania House of Representatives



John Quigley Vice Chair/Secretary of Environmental Protection



Curt Topper Secretary of General Services



Donald C. White Senate of Pennsylvania



Pictured left to right FIRST ROW: Lou Buffington, Michelle Seltzer, Earl Goldsborough, Rebecca Kennedy, Denise Zern, Leeann Brown SECOND ROW: Bev Reinhold, Anne Cavender, Rob Boos, Ellen Dunlap, Heather Myers, Missy Smith THIRD ROW: Mike Schaffner, Kyle Mooney, Heather Brookmyer, Loren Blickstein, Laura Lewis FOURTH ROW: Paul Marchetti, Jayne Blake, Patrick Crowell, Tess Schlupp, Steve Anspach FIFTH ROW: Bob Gill, Larry Gasparato, Rod Glass, Shawn Weis, Brion Johnson NOT PICTURED: John Moore, Cherie Stiffler, Dave Henning

Fiscal Year 2014–2015 Program Highlights

Programmatic Accomplishments

During FY 2014–2015, PENN-VEST continued its clean water project funding as well as its nutrient credit trading program. As to the latter, PENNVEST worked with the Department of Environmental Protection and its credit auction administrator, Markit Inc., to conduct one forward auction and one

spot auction during the fiscal year. The dates and summary results of these auctions were as follows:

FORWARD AUCTION

September 10, 2014

 Nitrogen: 3,456 credits sold for \$2.00 per credit

SPOT AUCTION

November 5, 2014

 Nitrogen: 895 credits sold for \$1.13 per credit As to PENNVEST's normal project funding activities, for the fiscal year as a whole, taking all funding sources into account, a total of 54 projects were provided with \$331.2 million in financing. Of this total, \$272.1 million was in the form of low interest loans while \$59.1 million was in the form of grants. These projects were as follows:

Board Meeting Date / Project Name	County	Loan	Grant	Project Type
JULY 22, 2014				
Leechburg Borough	Armstrong	\$4,311,862.00	\$6,658,709.00	S-M
City of Johnstown	Cambria	\$10,900,000.00	\$0.00	S-M
Hastings Municipal Authority	Cambria	\$3,879,859.00	\$1,353,305.00	W-MA
RJ Davis Farm	Cambria	\$0.00	\$100,000.00	NPS-PNIO
East Dunkard Water Authority	Greene	\$4,443,755.00	\$5,040,141.00	W-MA
Joseph S. Smucker, Jr.	Lancaster	\$0.00	\$208,842.00	NPS-PNIO
Strasburg Township	Lancaster	\$1,405,997.00	\$1,639,003.00	S-M
Williamsport Municipal Water Authority	Lycoming	\$9,000,000.00	\$0.00	W-MA
The Municipal Authority of the Borough of Lewistown	Mifflin	\$4,000,000.00	\$0.00	W-MA
Borough of Northumberland	Northumberland	\$13,785,287.00	\$0.00	S-M
Harmony Springs Farm	Union	\$821,212.00	\$0.00	NPS-PNIO
Pennsylvania American Water Co.	Washington	\$8,370,000.00	\$0.00	W-PIO
Municipal Authority of Westmoreland County	Westmoreland	\$200,000.00	\$0.00	W-MA
Pennsylvania American Water Co.	York	\$5,357,480.00	\$0.00	W-PIO
OCTOBER 22, 2014				
Borough of Carnegie	Allegheny	\$1,108,055.00	\$0.00	NPS-M
Blacklick Valley Municipal Authority	Cambria	\$1,998,000.00	\$0.00	W-MA
Patton Municipal Authority	Cambria	\$1,783,150.00	\$716,850.00	W-MA
Stonycreek Township (Cambia County)	Cambria	\$8,813,670.09	\$4,106,329.91	S-M
Gallitzin Borough Sewer and Disposal Authority	Cambria	\$11,939,936.00	\$5,351,064.00	S-MA
Beaver Township Sewage Authority	Clarion	\$1,712,050.52	\$787,949.48	S-MA
Suburban Lock Haven Water Authority	Clinton	\$1,658,000.00	\$0.00	W-MA
Middletown Borough Authority	Dauphin	\$1,475,000.00	\$0.00	S-MA
Middletown Borough Authority	Dauphin	\$1,970,000.00	\$0.00	W-MA
The Municipal Authority of the Borough of Union City	Erie	\$1,737,740.00	\$952,260.00	W-MA
Upper Tyrone Township Sewage Authority	Fayette	\$7,016,865.30	\$2,333,134.70	S-MA
Harvey C. Souders	Fulton	\$0.00	\$383,030.00	NPS-PNIO
Marklesburg Volunteer Fire Company	Huntingdon	\$0.00	\$370,050.00	NPS-PNIO
Ridgewood Manor Inc.	Lancaster	\$1,000,000.00	\$0.00	S-PIO
Lehigh County Authority	Lehigh	\$1,000,000.00	\$0.00	S-MA
Grtr. Hazleton Community Area New Dev. Org., Inc.	Luzerne	\$450,000.00	\$0.00	S-PNIO
Hazleton City Authority	Luzerne	\$2,671,500.00	\$0.00	W-MA
TKMG Associates, LP	Philadelphia	\$2,594,650.00	\$0.00	NPS-PIO
Ashland Area Municipal Authority	Schuylkill	\$1,675,000.00	\$0.00	W-MA
JANUARY 15, 2015				
Borough of Westmont	Cambria	\$9,322,400.00	\$0.00	S-M
City of Johnstown	Cambria	\$10,900,000.00	\$0.00	S-M

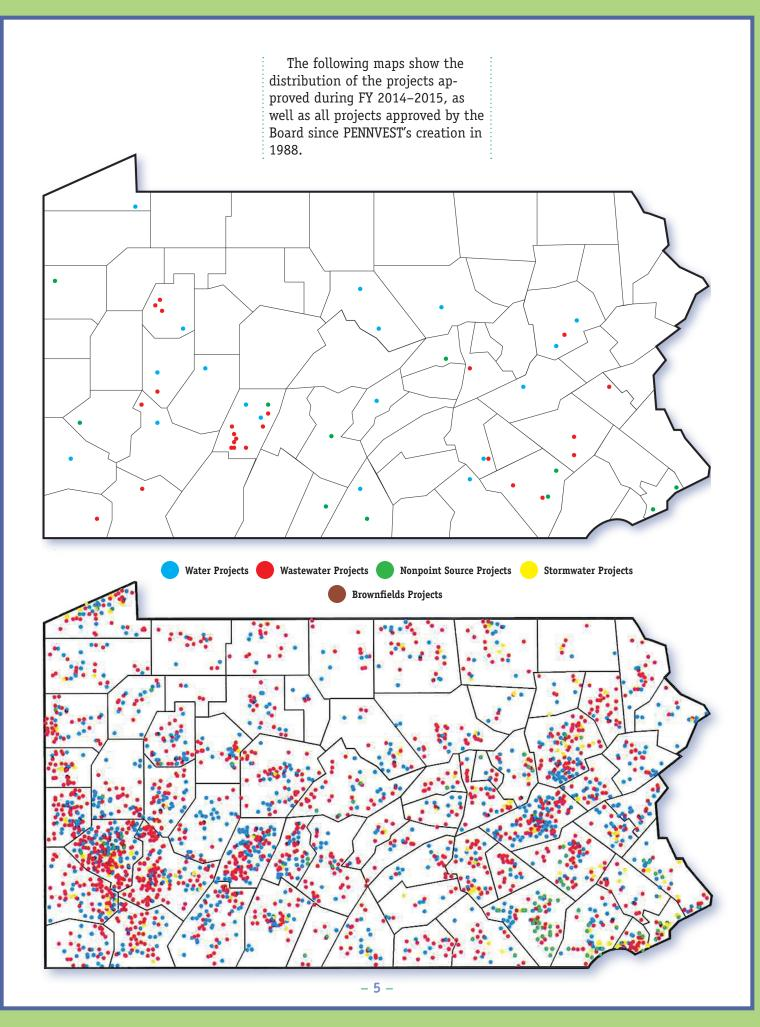
Board Meeting Date / Project Name	County	Loan	Grant	Project Type
The Portage Area Sewer Authority	Cambria	\$5,090,484.00	\$3,082,716.00	S-MA
Beaver Township Sewage Authority	Clarion	\$274,154.00	\$2,225,846.00	S-MA
Bear Valley Franklin County PA Joint Authority	Franklin	\$11,500,000.00	\$0.00	W-MA
Women In Need, Inc.	Franklin	\$231,320.00	\$0.00	NPS-PNIO
Daniel B. Stoltzfus	Lancaster	\$0.00	\$597,455.00	NPS-PNIO
Jarynn, L.P.	Philadelphia	\$3,500,000.00	\$0.00	NPS-PIO
Municipal Auth. of Allegheny Twp. (Westmoreland Co.)	Westmoreland	\$6,683,100.00	\$0.00	S-MA
APRIL 22, 2015				
Ford City Borough	Armstrong	\$3,196,800.00	\$0.00	W-M
Geigertown Area Joint Authority	Berks	\$1,997,810.00	\$3,335,428.00	S-MA
Reading City	Berks	\$84,586,034.00	\$0.00	S-M
Borough of Westmont	Cambria	\$6,380,000.00	\$0.00	S-M
City of Johnstown	Cambria	\$1,860,500.00	\$0.00	S-M
Johnstown Redevelopment Authority	Cambria	\$6,717,000.00	\$0.00	S-MA
Hawthorn Redbank Redbank Municipal Authority	Clarion	\$1,184,254.00	\$2,835,596.00	W-MA
Knox Borough	Clarion	\$0.00	\$7,891,800.00	S-M
Renovo Borough Water Authority	Clinton	\$366,071.00	\$3,679,687.00	W-MA
Dry Tavern Sewer Authority	Greene	\$741,500.00	\$2,710,000.00	S-MA
Borough of Greenville	Mercer	\$497,500.00	\$497,500.00	NPS-M
Hazleton City Authority	Mercer	\$0.00	\$2,210,181.00	W-MA

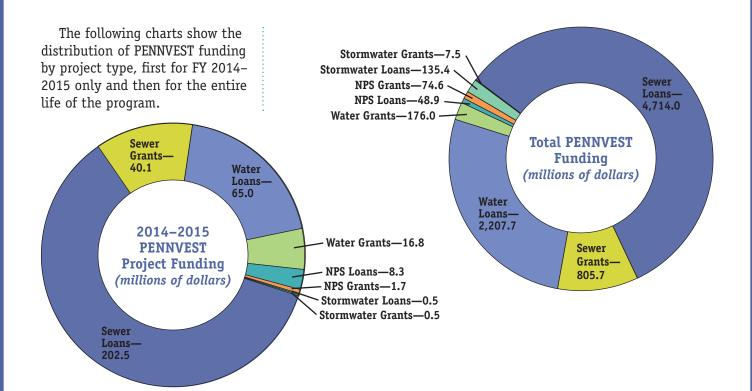
Project type key: S = Sewer

S = SewerM = MunicipalityW = WaterMA = Municipal AuthorityNPS = Non-Point SourceC = Construction

D = Design

- 4 -



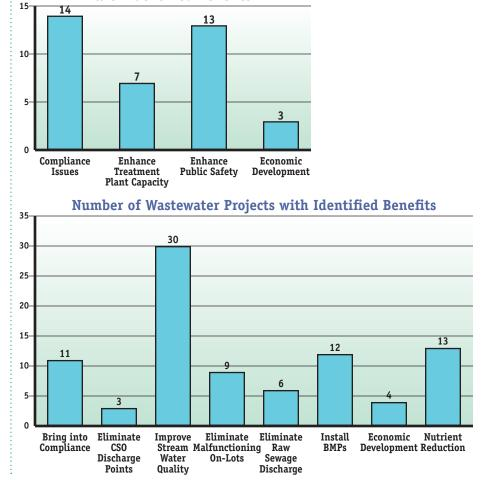


Benefits created by PENNVEST funding

As is always the case, PENN-VEST's funding is intended to generate both environmental and economic benefits for the Commonwealth. We use a variety of measures to document the program's contributions to the Commonwealth's wellbeing.

These benefits generated by PENNVEST funding are shown graphically in the following two charts.

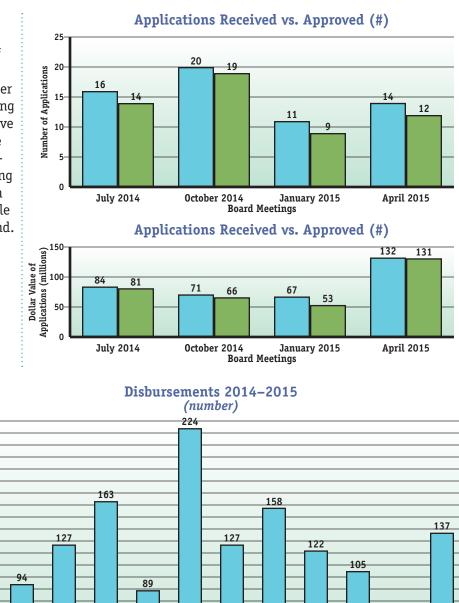
Number of Drinking Water Projects with Identified Benefits



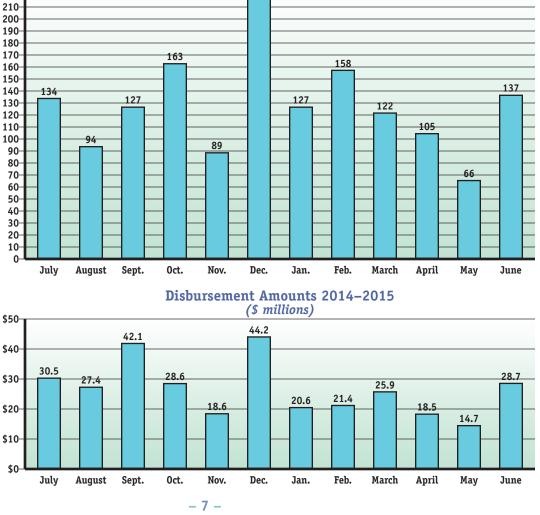
The following graphs show the demand for funding that the PENNVEST Board faced at each of its funding meetings during FY 2014–2015, relative to the number of projects and amounts of funding that the Board was able to approve at each meeting. As was the case in the prior fiscal year, the interest in water infrastructure funding all across Pennsylvania was much greater than the funding available to PENNVEST to meet that demand.

230-

220-



After Board approval, funding recipients enter into formal funding agreements with PENNVEST and commence construction of their approved projects. PENNVEST disburses funds to them monthly as construction occurs. During the past fiscal year, PENNVEST staff processed a total of 1,546 disbursements for \$321.2 million. The monthly distribution of these disbursements, both in numbers and dollar amounts, are as follows:



Finally, the following chart shows the sources of the funding that PENNVEST uses to finance the drinking water, wastewater, storm water, and non-point source projects that it finances every year. This funding includes not only the Commonwealth General Obligation bond proceeds approved by a number of referenda, the most recent being in 2013, but also the normal capitalization grants proceeds that PENNVEST received from the U.S. Environmental Protection Agency. Last fiscal year, the amounts received were \$55.5 million for wastewater projects and \$22.8 million for drinking water projects. The chart displays the sources of PENNVEST's funding since the program's inception in 1988.

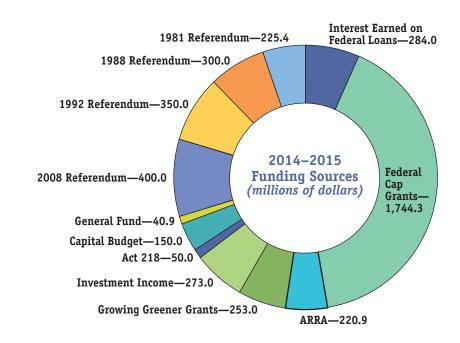
Administrative Improvements

As has been the case for several vears, continued its commitment to use technology for more efficient and less costly operations during FY 2014–2015. Our efforts continue to be placed on the implementation of new technology and methods that increase cyber-security, improve accessibility, and reduce IT ownership costs. We continue to coordinate with the IT structures and innovations implemented in other agencies throughout the Commonwealth to ensure that we all work together to maximize our effectiveness and minimize costs for our various constituencies.

Staff Professional Activities

AWARDS AND RECOGNITION

PENNVEST staff often receive professional recognition and awards during the course of each year. Of note during FY 2014–2015 is the following for PENNVEST's Information Technology staff:



Outstanding Leadership & Innovation Award given by Government Technology Publications and the Commonwealth of PA Office of Administration— December 2014

MEMBERSHIPS AND LEADERSHIP POSITIONS

PENNVEST staff members were involved in a number of important programs and initiatives during FY 2014–15. Among the activities and organizations with which we were involved were:

- Chair of the Office of General Counsel Finance and Bankruptcy Practice Group
- Associate Board Member– Pennsylvania State Employee Credit Union
- National Association of Bond Lawyers
- Chesapeake Bay Program Trading and Offsets Workgroup
- Office of General Counsel, Transactions Practice Group
- Office of General Counsel, Technology Practice Group
- Office of General Counsel, Records Access Management Committee

- Three Rivers Wet Weather Finance Committee
- University of Pittsburgh Regional Water Management Task Force
- Westmoreland County Smart Growth Task Force
- DEP's Technical Assistance Committee
- Appalachian Regional Commission Project Review Committee
- Society of Women Environmental Professionals
- Women in the Environment
- Council of Infrastructure Finance Authorities Legislative Committee and Communications Committee
- Penn's Corner Alternative Wastewater Committee
- Schuylkill Action Network
- American Society of Civil Engineers
- Water Environment Association
- U.S. Army Corps of Engineers' Ohio River Basin Group Enterprise and Infrastructure Committee
- Leadership Development Institute Alumni Association
- PA Recovery Resource Team: Infrastructure Recovery Workgroup Lead

- tion District Storm Water Management Advisory Committee
- Government Finance Officers Association
- American Water Resources Association
- Westmoreland County Conserva- President-Water Coalition of the Perkiomen Watershed Lehigh Valley
 - Master Watershed Steward Program-leader
 - Environmental Advisory Councils
- Conservancy
- Pennsylvania Environmental Council
- Pennsylvania Organization for Watersheds and Rivers

Projects Funded: 1988–2015 (by county)

Project	Purpose	Sewer/Water	Approved	Loan	Grant
ADAMS					
Abbottstown Paradise Joint Sewer Authority	Construction	S-MA	10/4/1988	\$2,000,000.00	\$500,000.00
Abbottstown Paradise Joint Sewer Authority	Construction	S-MA	11/12/1992	\$805,000.00	\$250,000.00
Berwick Township	Construction	S-M	7/12/2000	\$1,430,891.00	\$2,642,900.00
Berwick Township Municipal Authority	Construction	S-MA	11/30/1994	\$3,397,935.00	\$-
Biglerville Borough Authority	Construction	W-MA	7/20/1994	\$753,637.00	\$-
Biglerville Borough Authority	Construction	S-MA	3/22/2006	\$994,996.00	\$1,100,504.00
Bonneauville Borough Municipal Authority	Construction	W-MA	4/4/1990	\$155,000.00	\$-
Carroll Valley Sewer & Water Authority	Construction	S-MA	4/4/1990	\$1,863,000.00	\$500,000.00
Dauberton Manor, Inc.	Construction	S-P	11/14/2001	\$338,413.00	\$-
East Berlin Area Joint Authority	Construction	S-MA	7/21/2009	\$5,130,000.00	\$-
East Berlin Area Joint Authority	Construction	W-MA	10/23/2012	\$1,600,000.00	\$-
Franklin Township	Construction	S-M	11/14/2001	\$275,000.00	\$-
Franklin Township	Construction	S-M	1/22/2008	\$6,674,198.00	\$825,802.00
Franklin Township Municipal Authority	Construction	W-MA	3/24/1999	\$224,160.00	\$-
Gettysburg Energy & Nutrient Recovery Facility, LLC	Construction	S-PINO	1/5/2011	\$15,000,000.00	\$-
Gettysburg Municipal Authority	Construction	W-MA	4/4/1990	\$406,000.00	\$-
Gettysburg Municipal Authority	Construction	W-MA	3/25/1998	\$3,942,500.00	\$-
Gettysburg Municipal Authority	Construction	S-MA	7/21/2009	\$-	\$20,000.00
Hamilton Township	Construction	S-M	1/30/1991	\$168,560.00	\$37,528.00
Hamilton Township	D&E	S-M	7/18/2001	\$1,442,500.00	\$1,296,500.00
Hanover Borough	Construction	S-M	5/24/2006	\$2,285,500.00	\$-
Littlestown Borough Authority	Construction	S-MA	10/23/2012	\$8,500,000.00	\$-
New Oxford Municipal Authority	Construction	S-MA	7/21/2009	\$3,000,000.00	\$-
Tyrone Township	Construction	S-M	4/24/2013	\$1,551,149.00	\$-
				\$61,938,439.00	\$7,173,234.00
					\$69,111,673.00
ALLEGHENY					
Aleppo Township Authority	Construction	W-MA	3/23/1994	\$121,000.00	\$-
Allegheny County Sanitation Authority	Construction	S-MA	4/20/2009	\$11,775,000.00	\$-

Aleppo lowinging Authority	Construction	W-I-IA	5/25/1994	\$121,000.00	Ψ-
Allegheny County Sanitation Authority	Construction	S-MA	4/20/2009	\$11,775,000.00	\$-
Avalon Borough	Construction	S-M	4/14/2008	\$1,350,000.00	\$750,000.00
Baldwin Borough	Construction	S-M	7/18/2001	\$4,185,600.00	\$-
Baldwin Borough	Construction	F-M	7/18/2001	\$205,050.00	\$-
Baldwin Borough	Construction	S-M	7/17/2002	\$3,080,000.00	\$-
Baldwin Borough	Construction	S-M	3/24/2004	\$4,597,900.00	\$-
Baldwin Borough	Construction	F-M	7/7/2004	\$1,078,700.00	\$-
Baldwin Township	Construction	F-M	11/29/1995	\$67,500.00	\$-
Bell Acres Borough	Construction	W-M	7/21/1993	\$324,758.00	\$-
Bell Acres Borough	Construction	S-M	3/23/1994	\$371,850.00	\$-
Bell Acres Borough	Construction	S-M	3/23/1994	\$88,150.00	\$-
Borough of Carnegie	Construction	NPS-M	10/22/2014	\$1,108,055.00	\$-
Borough of West Homestead	Construction	S-M	10/23/2012	\$3,100,000.00	\$-
Botanic Garden of Western PA	Construction	NPS-PNIO	7/21/2009	\$-	\$1,575,340.00
Brackenridge Borough	Construction	W-M	8/22/1989	\$1,748,000.00	\$-

Brackendige Borough Construction W.M. 1/22/207 3382/95.00 53 Brackendige Borough Construction S.M. 4/4/190 542.500.00 542.500.00 Brattword Borough Construction S.M. 3/42/190 542.500.00 542.500.00 Brattword Borough Construction S.M. 3/22/206 556.682.00 558.692.00 558.799.00 558.799	Project	Purpose	Sewer/Water	Approved	Loan	Grant
Bradack Borough Construction S-M 4/4/1990 542,500.00 542,500.00 542,500.00 542,500.00 552,500.00 552,500.00 552,500.00 552,500.00 552,500.00 552,500.00 552,550.0	Brackenridge Borough	Construction	W-M	1/23/2007	\$382,950.00	\$-
Brettwood Brough Construction S-M 3/24/1933 1330.00.00 S- Brettwood Brough Construction S-M 3/22/2006 540.000.00.00 S- Carnegie Borough Construction S-M 3/22/2006 5281.085.00 S58.085.00 S58.085.00 S58.085.00 S58.085.00 S58.085.00 S58.085.00 S5 S58.00 S5 S58.055.00 S- Construction S-MA 4/22/2007 S8.055.00.00 S- Construction S-MA 4/22/2007 S8.055.00.00 S- Construction S-MA 1/22/2007 S8.055.00.00 S- Construction S-MA 4/22/1991 S58.00.00 S- Construction S-MA 4/22/1991 S58.00.00 S- Der Carek Drainage Basin Authority Construction S-MA 4/22/1991 S59.00.00 S- Der Carek Drainage Basin Authority Construction S-MA 4/24/1991 S4.860.250.00 S- Diagesence Rity of S4.00.00.00 S- Edgeword Brough Construction S-MA 4/24/1991 S4.860.250.00 S- Edgeword Br	Brackenridge Borough	Construction	S-M	4/20/2011	\$-	\$3,600,000.00
Brentwood Borough Construction S-M 10/24/2006 540.00.00 \$56.858.00 Carnegie Borough Construction NPS-M 10/22/2016 \$258.958.00 \$288.915.00 Clairfor Christburgh Construction NPS-M 10/22/2018 \$21.99.10.00 \$5 Consopuls Water & Sewer Authority Construction S-MA 10/24/2008 \$1,435.60.00 \$5 Consopuls Water & Sewer Authority Construction S-MA 10/24/2005 \$1,435.60.00 \$5 Carewell Holghts Johnt Authority Construction S-MA 8/22/1989 \$190.000.00 \$5 Deer Greek Brainage Basin Authority Construction S-MA 8/22/1989 \$190.000.00 \$5 Deer Greek Brainage Basin Authority Construction S-MA 4/22/1991 \$4,660.20.00 \$5 Der Greek Brainage Basin Authority Construction S-MA 4/22/1991 \$4,660.20.00 \$5 Dareosburg Borough Construction S-MA 4/22/1991 \$4,660.20.00 \$5 Edgewordt Brorough Construction S-MA <td>Braddock Borough</td> <td>Construction</td> <td>S-M</td> <td>4/4/1990</td> <td>\$452,500.00</td> <td>\$452,500.00</td>	Braddock Borough	Construction	S-M	4/4/1990	\$452,500.00	\$452,500.00
Carnegie Borough Construction S-M 3/22/2006 \$251.05.00 \$528.89.10.00 City of Pittsburgh Construction NPS-M 10/23/2012 \$558.68.00 \$58.68.00 \$58.68.00 Collier Township Municipal Authority Construction S-MA 4/20/2002 \$21.59.100.00 \$ Concapolis Water & Sever Authority Construction S-MA 10/24/2007 \$8.659.00.00 \$ Consolpti Matter & Sever Authority Construction S-MA 10/24/2006 \$1.453.60.00 \$ Consolpti Matter & Sever Authority Construction S-MA 8/22/1989 \$190.000.00 \$ Deer Creek Drainage Basin Authority Construction S-MA 8/22/1989 \$190.000.00 \$ Daquesse, City of Construction S-MA 8/22/1980 \$597.000.00 \$ Edgeworth Brough Construction S-M 7/10/200 \$597.000.00 \$ Edgeworth Brough Construction S-M 7/11/200 \$597.000.00 \$ Edgeworth Brough Municipal Authority Construction	Brentwood Borough	Construction	S-M	3/24/1993	\$330,000.00	\$-
City of Pittsburgh Construction NPS-M 10/27/2012 SSS.8.28.00 SSS.00.00 SS Carding Basin Authority Construction S-MA 6/22/1989 SSS.00.00 S Der Creek Drainage Basin Authority Construction S-MA 6/22/1989 SS9.000.00 S Duquesen, City of Construction F-M 7/12/1935 S99.90.00 S Duquesen, City of Construction F-M 7/12/202 SS9.80.00 S Edgeword Borough Construction S-MA 7/22/200 SS9.80.00 S Edgeword Borough Construction S-M 7/11/2002 SS9.80.00 S Edgeword Borough Construction	Brentwood Borough	Construction	S-M	10/24/2006	\$4,000,000.00	\$-
Clairon City Construction S-M 4/20/2009 52.153.00.00 S- Collier Township Municipal Authority Construction S-MA 10/24/2006 51.453.00.00 S- Corangolis Water & Sever Authority Construction S-MA 10/24/2006 51.453.00.00 S- Carafton Brough Construction S-MA 10/24/2006 51.100.000.00 S- Deer Creek Drainage Basin Authority Construction S-MA 4/24/1991 54.860.20.00 S- Deer Creek Drainage Basin Authority Construction S-MA 4/24/1991 54.860.20.00 S- Deracese, City of Construction S-MA 4/24/1991 54.860.00 S- Edgewoot Brough Construction N-M 7/12/2000 557.000.00 S- Edgewoot Brough Construction S-M 7/17/2000 557.000.00 S- Edgewoot Brough Construction S-M 7/17/2000 559.7000.00 S- Edgewoot Brough Construction S-M 7/17/2000 559.7000.00 S-	Carnegie Borough	Construction	S-M	3/22/2006	\$261,085.00	\$288,915.00
Claitmon City Construction S-M. 4/20/2009 52:139.00.00 S- Collier Township Municipal Authority Construction S-M.A 4/22/2006 51:453,600.00 S- Consols Water & Sever Authority Construction S-M.A 10/24/2006 51:453,600.00 S- Consols Mater & Sever Authority Construction S-M.A 10/24/2006 51:163,000.00 S- Construction S-M.A 10/24/2006 51:163,000.00 S- Construction S-M.A 10/24/2006 51:100,000.00 S- Construction S-M.A 8/22/1989 3130,000.00 S- Der Core Daniage Basin Authority Construction S-M.A 4/24/1901 54:869.00 S- Der Core Daniage Basin Authority Construction S-M.A 4/24/1901 54:89:800.00 S- Der Core Daniage Basin Authority Construction W-M 7/12/2000 55:97:000.00 S- Edgeword Brough Construction W-M 7/12/2001 53:97:000.00 S- Edgeword Brough S- Construction S-M 7/17/2002 53:88:82:00 S- Edgeword Brough S- Edgeworth Brough Municipal Authority Construction S-M 7/12/1001 53:85:20:00 S- Edgeworth Brough Municipal Authority Construction </td <td></td> <td>Construction</td> <td>NPS-M</td> <td></td> <td></td> <td></td>		Construction	NPS-M			
Collic Township Municipal Authority Construction S-MA 4/22/1902 598,77.00 S- Coraopolis Water & Sewer Authority Construction S-MA 10/24/2006 \$1,433,600.00 S- Coraopolis Water & Sewer Authority Construction W-MA 1/23/2007 \$5,659,020.00 S- Coractoria Borough Construction W-MA 8/22/1989 \$580,000.00 S- Deer Creek Drainage Basin Authority Construction S-MA 4/22/1989 \$580,000.00 S- Dravosburg Borough Construction N-MA 8/22/1989 \$580,000.00 S- Dravosburg Borough Construction N-MA 1/1/1/1995 \$99,909.00 S- Daguesen, City of Construction N-M 1/1/1/2005 \$52,000.00 S- Edgeworth Borough Municipal Authority Construction S-M 1/1/1/2002 \$539,880.00 S- Edgeworth Borough Municipal Authority Construction S-M 1/1/2/1991 \$332,850.00 S- Edgeworth Borough Municipal Authority Construction S-M	Clairton City	Construction	S-M		\$2,159,100.00	
Consopolis Water & Sever Authority Construction S-MA 10/24/2006 51.433,600.00 S- Construction Coratopolis Water & Sever Authority Construction S-M 10/24/2006 51.100,000.00 S- Caraton Borough Construction S-M 10/24/2006 51.100,000.00 S- Det Creek Drainage Basin Authority Construction S-MA 8/22/1989 5190,000.00 S- Det Creek Drainage Basin Authority Construction S-MA 8/22/1989 5190,000.00 S- Det Creek Drainage Basin Authority Construction S-MA 1/21/1995 S99,900.00 S- Duquesne, City of Construction S-MA 1/21/1995 S99,900.00 S Edgewood Borough Construction S-MA 1/21/2000 S597,000.00 S Edgewood Borough Construction S-MA 1/21/2000 S597,000.00 S Edgewood Borough Construction S-MA 1/21/2000 S19,850.00 S Edgewood Borough Construction S-MA 1/21/2000 S19,850.00 S Edgewood Borough Construction S-MA 1/26/	Collier Township Municipal Authority	Construction	S-MA			\$-
Conseques W-MA 1/23/2007 58.659.02.00 5- Crafton Borough Construction W-MA 10/24/2006 51.100.000.00 5- Creswell Hights Joint Authority Construction W-MA 8/22/1989 5580.000.00 5- Deer Creek Drainage Basin Authority Construction S-MA 4/2/21989 5580.000.00 5- Davabarg Borough Construction F-MA 1/21/1995 5597.000.00 5- Duquesne, City of Construction W-M 7/1/21/008 577.000.00 5- Edgeword Borough Construction W-M 7/1/12/008 5397.000.00 5- Edgeworth Borough Municipal Authority Construction W-MA 7/1/12/008 539.880.00 5- Edgeworth Borough Municipal Authority Construction W-MA 7/1/12/019 539.820.00 5- Enaworth Borough Municipal Authority Construction S-M 7/17/2002 5139.820.00 5- Enaworth Borough Municipal Authority Construction S-M 7/26/199 539.220.00		Construction	S-MA		\$1,453,600.00	\$-
Carton Borough Construction S-M 10/24/2006 S11.00,000,000 S- Creswell Heights Joint Authority Construction S-MA 8/22/1989 S50,000,00 S- Deer Creek Drainage Basin Authority Construction S-MA 8/22/1989 S59,000,00 S- Deravoshug Borough Construction F-M 7/12/2005 S59,000,00 S- Daquesne, City of Construction W-M 9/14/2005 S2,600,000,00 S- Edgeword Borough Construction S-MO 4/14/2005 S2,710,280,00 S- Edgeword Borough Construction S-M 7/17/2002 S155,520,00 S- Edgeword Borough Construction W-MA 7/14/2005 S4,760,280,00 S- Edgeworth Borough Municipal Authority Construction S-M 1/26/2009 S59,820,00 S- Ena Borough Construction S-M 1/30/191 S302,500,00 S- Ena Borough Construction S-M 1/30/191 S302,500,00 S-	Coraopolis Water & Sewer Authority	Construction	W-MA			\$-
Cressell Heights Joint Authority Construction W-MA 8/22/1989 \$550,000.00 \$- Deer Creek Drainage Basin Authority Construction S-MA 8/22/1989 \$190,000.00 \$- Derex Creek Drainage Basin Authority Construction S-MA 8/22/1989 \$190,000.00 \$- Dravsoburg Borough Construction F-M 7/12/1905 \$52,600,000.00 \$597,000.00 Duquesne, City of Construction S-M 4/14/2000 \$57,700,280.00 \$- Edgewood Borough Construction S-M 7/17/2002 \$158,520.00 \$- Edgewood Borough Municipal Authority Construction W-MA 7/12/2002 \$53,015,900.00 \$- Edgewooth Borough Municipal Authority Construction S-M 4/20/201 \$3,015,900.00 \$- Enasorough Construction S-M 4/20/201 \$3,015,900.00 \$- Enasorough Construction S-M 4/20/2011 \$50,220.00 \$- Farm Township Construction S-M 4/20/2011 \$50,		Construction	S-M		\$1,100,000.00	\$-
Deer Creek Drainage Basin Authority Construction S-MA 8/22/1989 \$190,000.00 \$- Deer Creek Drainage Basin Authority Construction F-M 7/12/1995 \$599,000.00 \$- Duquesen, City of Construction W-M 7/12/2005 \$2,260,000.00 \$- Edgeword Brough Construction W-M 7/12/2005 \$2,260,000.00 \$- Edgeword Brough Construction S-M 7/17/2002 \$158,520.00 \$- Edgeword Brough Construction S-M 7/17/2002 \$158,520.00 \$- Edgeworth Brough Municipal Authority Construction W-MA 7/20/2010 \$3,015,950.00 \$- Enasworth Brough Construction S-M 4/26/1900 \$56,920.00 \$- Enastruction S-M 1/26/2009 \$69,500.00 \$- \$- Enastruction S-M 1/26/2009 \$56,920.00 \$- \$- Enastruction S-M 1/26/2009 \$51,22,750.00 \$- \$- Enastruction	Creswell Heights Joint Authority	Construction	W-MA			\$-
Deer Creek Drainage Basin Authority Construction S-MA 4/24/191 54,860,250.00 S- Dravosburg Borough Construction F-M 7/12/1905 599,700.00 S597,000.00 Duquesne, City of Construction W-M 9/14/2008 S7,710.280.00 S- Edgeword Borough Construction S-MND 4/14/2008 S7,710.280.00 S- Edgeword Borough Construction F-M 7/17/2002 S158,520.00 S- Edgeword Borough Municipal Authority Construction F-M 7/14/1999 S73,4785.00 S- Edgeworth Borough Municipal Authority Construction S-M 1/26/2010 S3,015,950.00 S- Ena Borough Construction S-M 1/26/1909 S58,922.00 S- Fawn Township Construction S-M 1/26/1909 S38,922.00 S- Fawn Township Construction S-M 1/26/1919 S302,500.00 S- Fawn Township Construction S-MA 1/22/19195 S1,212,750.00 S20,000.00 <td>-</td> <td>Construction</td> <td>S-MA</td> <td></td> <td>\$190,000.00</td> <td>\$-</td>	-	Construction	S-MA		\$190,000.00	\$-
Dravosburg Borough Construction F-M 7/12/1995 \$99,909.00 \$5 Duquesen, City of Construction W-M 7/12/2000 \$597,000.00 \$597,000.00 \$5 Edgeword Borough Construction S-PMID 4/14/2008 \$2,600.000.00 \$ Edgeword Borough Construction S-PMID 4/14/2008 \$359,800.00 \$ Edgeworth Borough Municipal Authority Construction W-MA 7/12/1092 \$158,520.00 \$ Edgeworth Borough Municipal Authority Construction W-MA 7/12/1092 \$158,520.00 \$ Ensworth Borough Municipal Authority Construction S-M 1/26/2009 \$695,000.00 \$ Etna Borough Construction S-M 9/26/199 \$505,200.00 \$ \$ Fawn Township Construction S-MA 1/30/1991 \$302,500.00 \$ \$322,500.00 \$ Fawn Township Construction S-MA 1/22/2000 \$2,132,750.00 \$ \$322,500.00 \$ \$ F	-	Construction	S-MA		\$4,860,250.00	\$-
Duquesne, City of Construction W-M 7/12/2000 \$597,000.00 \$597,000.00 Duquesne, City of Construction S-PNIO 4/14/2008 \$5,7,10,280.00 \$ Edgeword Brorugh Construction S-PNIO 4/14/2008 \$5,7,10,280.00 \$ Edgeword Borough Construction S-M 7/17/2002 \$158,520.00 \$ Edgeworth Borough Municipal Authority Construction W-MA 7/14/1999 \$334,785.00 \$ Edgeworth Borough Construction S-M 7/26/2009 \$695,500.00 \$ Ensworth Borough Construction S-M 9/26/1990 \$585,922.00 \$ Etna Borough Construction S-MA 4/20/2011 \$350,500.00 \$ Fawn Township Construction S-MA 3/22/1995 \$21,32,750.00 \$322,500.00 \$ Fawn Township Construction S-MA 3/22/1995 \$21,32,750.00 \$322,500.00 \$ Fawn Township Construction S-MA 3/22/1995 \$21,324,000.00		Construction	F-M		\$99,909.00	\$-
Daquesne, City of Construction W-M 9/14/2005 \$\$ 2,600,000,00 \$\$ Edgewood Borough Construction S-PNI0 4/14/2005 \$\$7,710,280,00 \$\$ Edgewood Borough Construction F-M 7/17/2002 \$\$158,820,00 \$\$ Edgewoot Borough Municipal Authority Construction W-MA 7/14/1999 \$\$734,785,00 \$\$ Edgewoot Borough Municipal Authority Construction W-MA 7/12/2010 \$\$3,015,950,00 \$\$ Ensworth Borough Construction S-M 1/26/2009 \$\$69,00,00 \$\$ Ena Borough Construction S-M 1/26/2009 \$\$02,500,00 \$\$ Fawn Township Construction S-MA 1/30/1911 \$302,500,00 \$\$ Fawn Township Construction S-MA 1/32/1991 \$302,500,00 \$\$ Fawn Township Construction S-MA 1/32/1991 \$302,500,00 \$\$ Finday Township Construction S-MA 1/12/1901 \$1,218,610,00 \$322,600,00 \$\$ <td>Duquesne, City of</td> <td>Construction</td> <td>W-M</td> <td></td> <td>\$597,000.00</td> <td>\$597,000.00</td>	Duquesne, City of	Construction	W-M		\$597,000.00	\$597,000.00
Edgewater Properties, LP Construction S-PNIO 4/14/2008 \$7,710.280.00 \$. Edgewood Borough Construction S-M 7/17/2002 \$359,880.00 \$. Edgewood Borough Construction F-M 7/17/2002 \$158,520.00 \$. Edgeworth Borough Municipal Authority Construction W-MA 7/12/2010 \$3,015,950.00 \$. Ensworth Borough Construction S-M 9/26/1990 \$58,922.00 \$. Etna Borough Construction S-M 9/26/1990 \$50,220.00 \$. Fawn Township Construction S-M 4/20/2011 \$50,220.00 \$. Fawn Township Construction S-MA 3/22/1995 \$2,132,750.00 \$250,000.00 Fawn Township Construction S-MA 3/22/1995 \$2,132,750.00 \$332,600.00 \$. Findlay Township Construction S-MA 10/27/2008 \$1,100,000.00 \$. Findlay Township Water Authority Construction S-MA 10/27/2008 \$1,218,611.00		Construction	W-M			
Edgewood Borough Construction S-M 7/17/2002 \$\$\$\$\$89,80.00 \$\$. Edgeword Borough Municipal Authority Construction W-MA 7/17/2002 \$158,520.00 \$\$. Edgeworth Borough Municipal Authority Construction W-MA 7/20/2010 \$\$,015,950.00 \$\$. Ensworth Borough Construction S-M 1/26/2009 \$\$695,000.00 \$\$. Ena Borough Construction S-M 4/20/2011 \$\$50,220.00 \$\$. Fawn Township Construction S-M 4/20/2011 \$\$50,220.00 \$\$250,000.00 Fawn Township Construction S-MA 1/30/191 \$302,500.00 \$\$261,000.00 Fawn Township Construction S-MA 3/22/1995 \$\$21,32,750.00 \$\$22,000.00 Fawn Township Sewage Authority Construction S-MA 1/14/2001 \$324,000.00 \$\$ Findlay Township Mater Authority Construction S-MA 11/14/2001 \$322,203.00 \$\$ Findlay Township Mater Authority Construction S-M 11/19/1995	Edgewater Properties, LP	Construction				\$-
Edgewood Borough Construction F-M 7/17/2002 \$158,520.00 \$- Edgeworth Borough Municipal Authority Construction W-MA 7/14/1999 \$734,785.00 \$- Edgeworth Borough Municipal Authority Construction W-MA 7/26/2019 \$5015,950.00 \$- Ensworth Borough Construction S-M 9/26/1990 \$58,922.00 \$- Ena Borough Construction S-M 4/20/2011 \$550,220.00 \$- Fawn Township Construction S-MA 1/30/1991 \$302,500.00 \$302,500.00 Fawn Township Construction S-MA 3/22/2000 \$2 \$25,000.00 Fawn Township Construction S-MA 10/27/2008 \$1,100,000.00 \$2 Findlay Township Construction S-MA 10/27/2008 \$1,100,000.00 \$2 Findlay Township Mater Authority Construction S-M 10/27/2008 \$1,101,000.00 \$2 Findlay Township Mater Authority Construction S-M 10/27/20193 \$383,540.00 <		Construction	S-M			
Edgeworth Borough Municipal Authority Construction W-MA 7/14/1999 \$734,785.00 \$ Edgeworth Borough Municipal Authority Construction W-MA 7/20/2010 \$3.015,950.00 \$ Emsworth Borough Construction S-M 1/26/2009 \$569,500.00 \$ Etna Borough Construction S-M 4/20/2011 \$550,220.00 \$ Fawn Township Construction S-MA 1/30/1991 \$302,500.00 \$250,000.00 Fawn Township Construction S-MA 3/22/2000 \$1,218,610.00 \$332,000.00 Fawn Township Sewage Authority Construction S-MA 10/27/2008 \$1,100,000.00 \$ Findlay Township Construction S-MA 11/19/1997 \$194,722.00 \$ Findlay Township Water Authority Construction S-M 11/19/1997 \$13,356,256.00 \$ Forward Township Water Authority Construction S-M 1/19/1993 \$388,540.00 \$ Forward Township Construction S-M 3/22/1995 \$13,3		Construction	F-M	7/17/2002		\$-
Edgeworth Borough Municipal Authority Construction W-MA 7/20/2010 \$3,015,950.00 \$s Enna Borough Construction S-M 1/26/2009 \$695,000.00 \$s Enna Borough Construction S-M 9/26/1990 \$58,922.00 \$s Fawn Township Construction S-MA 1/30/1991 \$302,500.00 \$320,500.00 Fawn Township Construction S-MA 3/22/1995 \$2,132,750.00 \$250,000.00 Fawn Township Construction S-MA 3/22/1900 \$1,218,610.00 \$332,000.00 Fawn Township Construction S-MA 10/27/2008 \$1,218,610.00 \$322,800.00 Fawn Township Sewage Authority Construction S-MA 10/27/2008 \$1,218,610.00 \$322,800.00 \$5 Findlay Township Construction S-MA 10/27/2008 \$1,100,000.00 \$5 Findlay Township Water Authority Construction S-M 7/18/2001 \$1,356,256.00 \$5 Forward Township Construction S-M 3/22/1995	Edgeworth Borough Municipal Authority	Construction	W-MA			\$-
Ensworth Borough Construction S-M 1/26/2009 \$695,00.00 \$5 Etna Borough Construction S-M 4/20/2011 \$550,220.00 \$5 Fawn Township Construction S-M 4/20/2011 \$550,220.00 \$302,500.00 Fawn Township Construction S-MA 1/30/1911 \$302,500.00 \$302,500.00 Fawn Township Construction S-MA 3/22/1905 \$2,132,750.00 \$322,000.00 Fawn Township Construction S-MA 11/14/2001 \$324,000.00 \$322,000.00 Fawn Township Construction S-MA 10/27/2008 \$1,100,000.00 \$322,800.00 Fawn Township Sewage Authority Construction S-MA 10/27/2008 \$1,100,000.00 \$322,830.00 \$322,830.00 \$322,830.00 \$322,833.00 \$322,833.00 \$322,830.00 \$322,830.00 \$322,830.00 \$322,830.00 \$322,830.00 \$322,830.00 \$322,830.00 \$322,830.00 \$322,830.00 \$322,832.00 \$322,832.00 \$322,832.00 \$322,832.00 \$322,832.00 \$322,832.00		Construction	W-MA		\$3,015,950.00	\$-
Etna Borough Construction S-M 9/26/1990 \$58,922.00 \$- Fawn Township Construction S-M 4/20/2011 \$550,220.00 \$302,500.00 Fawn Township Construction S-MA 3/22/1995 \$2,132,750.00 \$255,000.00 Fawn Township Construction S-MA 3/22/2000 \$1,218,610.00 \$332,000.00 Fawn Township Construction S-MA 3/22/2000 \$1,218,610.00 \$332,000.00 Fawn Township Construction S-MA 10/27/2008 \$1,100,000.00 \$- Findlay Township Water Authority Construction S-M 11/19/1997 \$194,722.00 \$- Findlay Township Water Authority Construction W-MA 7/21/1993 \$338,540.00 \$- Forward Township Construction S-M 3/22/1995 \$31,35,256.00 \$- Forward Township Construction S-M 3/22/1995 \$343,3900.00 \$- Forward Township Construction S-MA 3/22/1995 \$1,375,941.00 \$- <		Construction	S-M		\$695,000.00	\$-
Etna Borough Construction S-M 4/20/2011 \$550,220.00 \$ Fawn Township Construction S-MA 3/30/1991 \$302,500.00 \$302,500.00 \$302,500.00 Fawn Township Construction S-MA 3/22/1995 \$2,132,760.00 \$250,000.00 Fawn Township Construction S-MA 3/22/1905 \$2,132,760.00 \$332,500.00 Fawn Township Sewage Authority Construction S-MA 11/14/2001 \$332,000.00 \$ Findlay Township Mater Authority Construction S-M 11/19/1997 \$194,722.00 \$ Findlay Township Water Authority Construction W-MA 7/21/1993 \$338,560.00 \$ Forward Township Mater Authority Construction W-MA 7/21/1995 \$337,500.00 \$ Forward Township Construction S-M 3/22/1995 \$31,432,900.00 \$ Fox Chapel Authority Construction W-MA 7/21/209 \$ \$ Fox Chapel Authority Construction S-MA 3/22/1995 <td< td=""><td>Etna Borough</td><td>Construction</td><td>S-M</td><td></td><td></td><td>\$-</td></td<>	Etna Borough	Construction	S-M			\$-
Fawn Township Construction S-MA 1/30/1991 \$302,500.00 \$302,500.00 Fawn Township Construction S-MA 3/22/1995 \$2,132,750.00 \$250,000.00 Fawn Township Construction S-MA 3/22/2000 \$1,128,610.00 \$332,000.00 Fawn Township Construction S-MA 11/14/2001 \$332,400.00 \$ Fawn Township Sewage Authority Construction S-MA 10/27/2008 \$1,100,000.00 \$ Findlay Township Construction S-MA 10/27/2008 \$1,100,000.00 \$ Findlay Township Mater Authority Construction S-MA 1/34/2011 \$1,356,256.00 \$ Findlay Township Water Authority Construction W-MA 9/26/1990 \$322,383.00 \$ Forward Township Construction S-M 3/22/1995 \$\$343,32,900.00 \$ Forward Township Construction S-MA 3/22/1995 \$\$1,432,900.00 \$ Forward Township Construction S-MA 3/22/1995 \$\$1,725,941.00	Etna Borough	Construction	S-M		\$550,220.00	\$-
Fawn Township Construction S-MA 3/22/1995 \$2,132,750.00 \$250,000.00 Fawn Township Construction S-MA 3/22/2000 \$1,218,610.00 \$332,000.00 Fawn Township Construction S-MA 10/27/2008 \$1,218,610.00 \$332,000.00 Fawn Township Swage Authority Construction S-MA 10/27/2008 \$1,00,000.00 \$- Findlay Township Construction S-M 11/14/2001 \$1,356,256.00 \$- Findlay Township Water Authority Construction S-M 7/18/2001 \$1,356,256.00 \$- Findlay Township Water Authority Construction W-MA 9/26/1990 \$322,383.00 \$- Forward Township Construction W-MA 7/17/1995 \$\$37,500.00 \$- Forward Township Construction S-M 3/22/1995 \$\$1,432,900.00 \$- For Chapel Authority Construction S-M 3/22/1995 \$\$1,432,900.00 \$- Fox Chapel Sanitary Authority Construction S-MA 9/26/1990 \$\$1,	Fawn Township	Construction	S-MA			\$302,500.00
Fawn Township Construction S-MA 3/22/2000 \$1,218,610.00 \$332,000.00 Fawn Township Construction S-MA 11/14/2001 \$322,000.00 \$- Fawn Township Sewage Authority Construction S-MA 10/27/2008 \$1,100,000.00 \$- Findlay Township Construction S-M 11/19/1997 \$194,722.00 \$- Findlay Township Water Authority Construction S-M 7/18/2001 \$1,356,256.00 \$- Findlay Township Water Authority Construction W-MA 9/26/1990 \$322,333.00 \$- Forward Township Construction S-M 3/22/1995 \$1,432,900.00 \$- Forward Township Construction S-M 3/22/1995 \$1,432,900.00 \$- Fox Chapel Authority Construction S-MA 9/26/1990 \$1,725,941.00 \$- Fox Chapel Sanitary Authority Construction S-MA 3/22/2006 \$10,721,000.00 \$- Friends of the Pittsburgh Urban Forest Construction S-MA 3/22/2006 <t< td=""><td>Fawn Township</td><td>Construction</td><td>S-MA</td><td></td><td>\$2,132,750.00</td><td>\$250,000.00</td></t<>	Fawn Township	Construction	S-MA		\$2,132,750.00	\$250,000.00
Fawn Township Construction S-MA 11/14/2001 \$324,000.00 \$- Fawn Township Sewage Authority Construction S-MA 10/27/2008 \$1,100,000.00 \$- Findlay Township Construction S-M 11/19/1997 \$194,722.00 \$- Findlay Township Construction S-M 7/18/2001 \$1,356,256.00 \$- Findlay Township Water Authority Construction W-MA 7/26/1993 \$328,330.0 \$- Findlay Township Construction W-MA 7/21/1993 \$338,540.00 \$- Forward Township Construction S-M 3/22/1995 \$1,356,256.00 \$- Forward Township Construction S-M 3/22/1995 \$1,329,00.00 \$- Fox Chapel Sanitary Authority Construction S-MA 9/26/1900 \$1,725,941.00 \$- Friends of the Pittsburgh Urban Forest Construction S-MA 3/25/1998 \$10,721,000.00 \$- Girtys Run Joint Sewer Authority Construction S-MA 3/22/2006 \$917,595.00<	-	Construction				
Fawn Township Sewage Authority Construction S-MA 10/27/2008 \$1,100,000.00 \$- Findlay Township Construction S-M 11/19/1997 \$194,722.00 \$- Findlay Township Water Authority Construction S-M 7/18/2001 \$1,356,256.00 \$- Findlay Township Water Authority Construction W-MA 9/26/1990 \$322,383.00 \$- Forward Township Construction W-MA 7/17/1993 \$388,540.00 \$- Forward Township Construction S-M 3/22/1995 \$1,432,900.00 \$- Forward Township Construction S-MA 9/26/1990 \$1,725,941.00 \$- Fox Chapel Sanitary Authority Construction W-MA 7/17/1996 \$2,780,000.00 \$- Friends of the Pittsburgh Urban Forest Construction W-M 3/15/1989 \$10,721,000.00 \$- Girtys Run Joint Sewer Authority Construction S-MA 3/22/1000 \$- \$274,393.00 Girtys Run Joint Sewer Authority Construction S-MA 3/2						
Findlay Township Construction S-M 11/19/1997 \$194,722.00 \$- Findlay Township Construction S-M 7/18/2001 \$1,356,256.00 \$- Findlay Township Water Authority Construction W-MA 9/26/1990 \$322,383.00 \$- Findlay Township Water Authority Construction W-MA 7/21/1993 \$388,540.00 \$- Forward Township Construction S-M 3/22/1995 \$1,432,900.00 \$- Fox Chapel Authority Construction S-M 3/22/1995 \$1,432,900.00 \$- Fox Chapel Authority Construction S-MA 9/26/1990 \$1,725,941.00 \$- Franklin Park Borough Construction NPA 3/15/1989 \$52,000.00 \$- Friends of the Pittsburgh Urban Forest Construction NPS-PNIO 7/21/2009 \$- \$274,393.00 Girtys Run Joint Sewer Authority Construction S-MA 3/22/1995 \$10,721,000.00 \$- Harmar Township Sanitary Authority Construction S-MA 3/22/1991	-	Construction				\$-
Findlay Township Construction S-M 7/18/2001 \$1,356,256.00 \$- Findlay Township Water Authority Construction W-MA 9/26/1990 \$322,383.00 \$- Findlay Township Water Authority Construction W-MA 7/21/1993 \$388,540.00 \$- Forward Township Construction S-M 3/22/1995 \$1,432,900.00 \$- Forward Township Construction S-M 3/22/1995 \$1,432,900.00 \$- Fox Chapel Authority Construction W-MA 7/17/1996 \$2,780,000.00 \$- Fox Chapel Sanitary Authority Construction W-MA 3/15/1989 \$52,000.00 \$- Friends of the Pittsburgh Urban Forest Construction NPS-PNI0 7/21/2009 \$- \$274,393.00 Girtys Run Joint Sewer Authority Construction S-MA 3/22/1998 \$10,721,000.00 \$- Harmar Township Municipal Authority Construction S-MA 3/22/2006 \$917,595.00 \$1,015,405.00 Harmar Township Municipal Authority Construction S-		Construction	S-M		\$194,722.00	\$-
Findlay Township Water Authority Construction W-MA 9/26/1990 \$322,383.00 \$- Findlay Township Water Authority Construction W-MA 7/21/1993 \$388,540.00 \$- Forward Township Construction S-M 3/22/1995 \$837,500.00 \$- Forward Township Construction S-M 3/22/1995 \$1,432,900.00 \$- Fox Chapel Authority Construction S-MA 9/26/1990 \$1,725,941.00 \$- Fox Chapel Sanitary Authority Construction S-MA 9/26/1990 \$1,725,941.00 \$- Friends of the Pittsburgh Urban Forest Construction W-MA 3/25/1989 \$10,721,000.00 \$- Girtys Run Joint Sewer Authority Construction S-MA 3/22/2006 \$917,595.00 \$1,015,405.00 Glassport Borough Construction S-MA 3/22/2006 \$917,595.00 \$1,015,405.00 Harmar Township Municipal Authority Construction S-MA 3/22/2006 \$1,015,405.00 \$- Harmar Township Municipal Authority Construction		Construction	S-M		\$1,356,256.00	\$-
Findlay Township Water Authority Construction W-MA 7/21/1993 \$388,540.00 \$- Forward Township Construction S-M 3/22/1995 \$837,500.00 \$- Forward Township Construction S-M 3/22/1995 \$1,432,900.00 \$- Fox Chapel Authority Construction W-MA 7/17/1996 \$2,780,000.00 \$- Fox Chapel Sanitary Authority Construction S-MA 9/26/1990 \$1,725,941.00 \$- Franklin Park Borough Construction S-MA 3/15/1989 \$52,000.00 \$- Friends of the Pittsburgh Urban Forest Construction S-MA 3/25/1998 \$10,721,000.00 \$- Girtys Run Joint Sewer Authority Construction S-MA 3/22/2006 \$917,595.00 \$1,015,405.00 Glassport Borough Construction S-MA 3/22/2006 \$917,595.00 \$1,015,405.00 Harmar Township Municipal Authority Construction S-MA 4/24/1991 \$4,634,825.00 \$- Harrison Township Muneripal Authority Construction W-		Construction				
Forward Township Construction S-M 3/22/1995 \$837,500.00 \$- Forward Township Construction S-M 3/22/1995 \$1,432,900.00 \$- Fox Chapel Authority Construction W-MA 7/17/1996 \$2,780,000.00 \$- Fox Chapel Sanitary Authority Construction W-MA 9/26/1990 \$1,725,941.00 \$- Franklin Park Borough Construction W-M 3/15/1989 \$52,000.00 \$- Friends of the Pittsburgh Urban Forest Construction NPS-PNI0 7/21/2009 \$- \$274,393.00 Girtys Run Joint Sewer Authority Construction S-MA 3/22/206 \$917,595.00 \$1,015,405.00 Glassport Borough Construction S-MA 3/22/2016 \$1,015,405.00 \$1 Hampton Township Sanitary Authority Construction S-MA 4/24/1991 \$4,634,825.00 \$2 Harmar Township Municipal Authority Construction S-MA 4/24/1991 \$4,634,825.00 \$2 Harrison Township Water Authority Construction W-MA		Construction	W-MA		\$388,540.00	\$-
Forward TownshipConstructionS-M3/22/1995\$1,432,900.00\$-Fox Chapel AuthorityConstructionW-MA7/17/1996\$2,780,000.00\$-Fox Chapel Sanitary AuthorityConstructionS-MA9/26/1990\$1,725,941.00\$-Franklin Park BoroughConstructionW-M3/15/1989\$52,000.00\$-Friends of the Pittsburgh Urban ForestConstructionNPS-PNIO7/21/2009\$-\$274,393.00Girtys Run Joint Sewer AuthorityConstructionS-MA3/25/1998\$10,721,000.00\$-Girtys Run Joint Sewer AuthorityConstructionS-MA3/22/2006\$917,595.00\$1,015,405.00Glassport BoroughConstructionS-MA3/22/2006\$917,595.00\$1,015,405.00Glassport BoroughConstructionS-MA4/24/1991\$4,634,825.00\$-Harmar Township Sanitary AuthorityConstructionS-MA4/24/1991\$4,634,825.00\$-Harmar Township Municipal AuthorityConstructionW-MA7/18/1990\$376,031.00\$-Harrison Township Water AuthorityConstructionW-MA3/21/2001\$1,020,000.00\$-Harrison Township Water AuthorityConstructionW-MA3/21/2001\$1,020,000.00\$-Harrison Township Water AuthorityConstructionW-MA3/21/2001\$1,020,000.00\$-Harrison Township Mater AuthorityConstructionS-M3/15/1989\$162,000.00\$-Indiana TownshipConstructionS-M </td <td></td> <td>Construction</td> <td>S-M</td> <td></td> <td>\$837,500.00</td> <td>\$-</td>		Construction	S-M		\$837,500.00	\$-
Fox Chapel AuthorityConstructionW-MA7/17/1996\$2,780,000.00\$-Fox Chapel Sanitary AuthorityConstructionS-MA9/26/1990\$1,725,941.00\$-Franklin Park BoroughConstructionW-M3/15/1989\$52,000.00\$-Friends of the Pittsburgh Urban ForestConstructionNPS-PNI07/21/2009\$-\$274,393.00Girtys Run Joint Sewer AuthorityConstructionS-MA3/25/1998\$10,721,000.00\$-Girtys Run Joint Sewer AuthorityConstructionS-MA3/22/2006\$917,595.00\$1,015,405.00Glassport BoroughConstructionS-MA4/24/1991\$4,634,825.00\$-Hampton Township Sanitary AuthorityConstructionS-MA4/24/1991\$4,634,825.00\$-Harmar Township Municipal AuthorityConstructionW-MA6/8/1988\$1,050,000.00\$-Harrison Township Water AuthorityConstructionW-MA1/129/1995\$647,150.00\$-Harrison Township Water AuthorityConstructionW-MA3/21/2011\$1,020,000.00\$-Horestead BoroughConstructionS-M3/21/2013\$1,020,000.00\$-Indiana TownshipConstructionS-M3/21/2019\$208,600.00\$-Indiana TownshipConstructionW-MA12/6/1989\$120,000.00\$-Indiana TownshipConstructionW-M12/6/1989\$120,000.00\$-Indiana TownshipConstructionW-M12/6/1989\$120,000.00\$-	Forward Township	Construction				\$-
Fox Chapel Sanitary AuthorityConstructionS-MA9/26/1990\$1,725,941.00\$-Franklin Park BoroughConstructionW-M3/15/1989\$52,000.00\$-Friends of the Pittsburgh Urban ForestConstructionNPS-PNI07/21/2009\$-\$274,393.00Girtys Run Joint Sewer AuthorityConstructionS-MA3/25/1998\$10,721,000.00\$-Girtys Run Joint Sewer AuthorityConstructionS-MA3/22/2006\$917,595.00\$1,015,405.00Glassport BoroughConstructionS-MA1/19/1997\$819,903.00\$-Hampton Township Sanitary AuthorityConstructionS-MA4/24/1991\$4,634,825.00\$-Harmar Township Municipal AuthorityConstructionW-MA6/8/1988\$1,050,000.00\$-Harrison Township Municipal AuthorityConstructionW-MA1/129/1995\$647,150.00\$-Harrison Township Water AuthorityConstructionW-MA3/21/2001\$1,020,000.00\$-Homestead BoroughConstructionS-M3/15/1989\$162,000.00\$-Indiana TownshipConstructionS-M3/15/1989\$162,000.00\$-Indiana TownshipConstructionW-M12/6/1989\$173,106.00\$2,894.00Kilbuck TownshipConstructionS-M7/20/194\$196,000.00\$-Leetsdale Borough Municipal AuthorityConstructionS-M7/20/194\$196,000.00\$-	-	Construction	W-MA			
Franklin Park BoroughConstructionW-M3/15/1989\$52,000.00\$-Friends of the Pittsburgh Urban ForestConstructionNPS-PNI07/21/2009\$-\$274,393.00Girtys Run Joint Sewer AuthorityConstructionS-MA3/25/1998\$10,721,000.00\$-Girtys Run Joint Sewer AuthorityConstructionS-MA3/22/2006\$917,595.00\$1,015,405.00Glassport BoroughConstructionS-M11/19/1997\$819,903.00\$-Hampton Township Sanitary AuthorityConstructionS-MA4/24/1991\$4,634,825.00\$-Harmar Township Municipal AuthorityConstructionW-MA6/8/1988\$1,050,000.00\$-Harrison Township Municipal AuthorityConstructionW-MA1/129/1995\$647,150.00\$-Harrison Township Water AuthorityConstructionW-MA3/21/2001\$1,020,000.00\$-Homestead BoroughConstructionS-M3/15/1989\$162,000.00\$-Indiana TownshipConstructionS-M3/15/1989\$162,000.00\$-Indiana TownshipConstructionW-M12/6/1989\$208,600.00\$208,600.00Indiana TownshipConstructionW-M12/6/1989\$17,3106.00\$2,894.00Kilbuck TownshipConstructionS-M7/20/1994\$196,000.00\$-Leetsdale Borough Municipal AuthorityConstructionS-M1/17/2004\$860,000.00\$-		Construction				\$-
Friends of the Pittsburgh Urban ForestConstructionNPS-PNI07/21/2009\$-\$274,393.00Girtys Run Joint Sewer AuthorityConstructionS-MA3/25/1998\$10,721,000.00\$-Girtys Run Joint Sewer AuthorityConstructionS-MA3/22/2006\$917,595.00\$1,015,405.00Glassport BoroughConstructionS-MA11/19/1997\$819,903.00\$-Hampton Township Sanitary AuthorityConstructionS-MA4/24/1991\$4,634,825.00\$-Harmar Township Municipal AuthorityConstructionW-MA6/8/1988\$1,050,000.00\$-Harmar Township Municipal AuthorityConstructionW-MA7/18/1990\$376,312.00\$-Harrison Township Water AuthorityConstructionW-MA3/21/2001\$1,020,000.00\$-Homestead BoroughConstructionS-M3/15/1989\$162,000.00\$-Indiana TownshipConstructionS-M3/15/1989\$162,000.00\$-Indiana TownshipConstructionW-M12/6/1989\$208,600.00\$208,600.00Indiana TownshipConstructionW-M12/6/1989\$173,106.00\$2,894.00Kilbuck TownshipConstructionS-M7/20/1994\$196,000.00\$-Leetsdale Borough Municipal AuthorityConstructionS-M11/17/2004\$860,000.00\$-	Franklin Park Borough	Construction	W-M			\$-
Girtys Run Joint Sewer AuthorityConstructionS-MA3/25/1998\$10,721,000.00\$-Girtys Run Joint Sewer AuthorityConstructionS-MA3/22/2006\$917,595.00\$1,015,405.00Glassport BoroughConstructionS-M11/19/1997\$819,903.00\$-Hampton Township Sanitary AuthorityConstructionS-MA4/24/1991\$4,634,825.00\$-Harmar Township Municipal AuthorityConstructionW-MA6/8/1988\$1,050,000.00\$-Harmar Township Municipal AuthorityConstructionW-MA7/18/1990\$376,312.00\$-Harrison Township Water AuthorityConstructionW-MA3/21/2001\$1,020,000.00\$-Harrison Township Water AuthorityConstructionS-M4/4/1990\$59,903.00\$-Homestead BoroughConstructionS-M3/15/1989\$162,000.00\$-Indiana TownshipConstructionS-M3/15/1989\$208,600.00\$208,600.00Indiana TownshipConstructionW-MA12/6/1989\$173,106.00\$2,894.00Kilbuck TownshipConstructionS-M7/20/1994\$196,000.00\$-Leetsdale Borough Municipal AuthorityConstructionS-M11/17/2004\$860,000.00\$-	Friends of the Pittsburgh Urban Forest	Construction	NPS-PNIO		\$-	\$274,393.00
Girtys Run Joint Sewer AuthorityConstructionS-MA3/22/2006\$917,595.00\$1,015,405.00Glassport BoroughConstructionS-M11/19/1997\$819,903.00\$-Hampton Township Sanitary AuthorityConstructionS-MA4/24/1991\$4,634,825.00\$-Harmar Township Municipal AuthorityConstructionW-MA6/8/1988\$1,050,000.00\$-Harmar Township Municipal AuthorityConstructionW-MA7/18/1990\$376,312.00\$-Harrison Township Water AuthorityConstructionW-MA11/29/1995\$647,150.00\$-Harrison Township Water AuthorityConstructionW-MA3/21/2001\$1,020,000.00\$-Homestead BoroughConstructionS-M4/4/1990\$59,903.00\$-Indiana TownshipConstructionS-M3/15/1989\$162,000.00\$-Indiana TownshipConstructionW-M12/6/1989\$208,600.00\$-Indiana TownshipConstructionW-M12/6/1989\$173,106.00\$2,894.00Kilbuck TownshipConstructionS-M7/20/1994\$196,000.00\$-Leetsdale Borough Municipal AuthorityConstructionS-M11/17/2004\$860,000.00\$-Leetsdale Borough Municipal AuthorityConstructionS-M11/17/2004\$860,000.00\$-	Girtys Run Joint Sewer Authority	Construction	S-MA		\$10,721,000.00	\$-
Glassport BoroughConstructionS-M11/19/1997\$819,903.00\$-Hampton Township Sanitary AuthorityConstructionS-MA4/24/1991\$4,634,825.00\$-Harmar Township Municipal AuthorityConstructionW-MA6/8/1988\$1,050,000.00\$-Harmar Township Municipal AuthorityConstructionW-MA7/18/1990\$376,312.00\$-Harrison Township Water AuthorityConstructionW-MA11/29/1995\$647,150.00\$-Harrison Township Water AuthorityConstructionW-MA3/21/2001\$1,020,000.00\$-Homestead BoroughConstructionS-M4/4/1990\$59,903.00\$-Indiana TownshipConstructionS-M3/15/1989\$162,000.00\$-Indiana TownshipConstructionW-M12/6/1989\$103,000.00\$208,600.00Indiana TownshipConstructionS-M7/20/1994\$196,000.00\$2,894.00Kilbuck TownshipConstructionS-M7/20/1994\$196,000.00\$-Leetsdale Borough Municipal AuthorityConstructionS-M11/17/2004\$860,000.00\$-	Girtys Run Joint Sewer Authority	Construction	S-MA		\$917,595.00	\$1,015,405.00
Hampton Township Sanitary AuthorityConstructionS-MA4/24/1991\$4,634,825.00\$-Harmar Township Municipal AuthorityConstructionW-MA6/8/1988\$1,050,000.00\$-Harmar Township Municipal AuthorityConstructionW-MA7/18/1990\$376,312.00\$-Harrison Township Water AuthorityConstructionW-MA11/29/1995\$647,150.00\$-Harrison Township Water AuthorityConstructionW-MA3/21/2001\$1,020,000.00\$-Homestead BoroughConstructionS-M4/4/1990\$59,903.00\$-Indiana TownshipConstructionS-M3/15/1989\$162,000.00\$-Indiana TownshipConstructionW-M12/6/1989\$208,600.00\$208,600.00Indiana TownshipConstructionW-M12/6/1989\$173,106.00\$2,894.00Kilbuck TownshipConstructionS-M7/20/1994\$196,000.00\$-Leetsdale Borough Municipal AuthorityConstructionS-M11/17/2004\$860,000.00\$-	Glassport Borough	Construction	S-M		\$819,903.00	\$-
Harmar Township Municipal AuthorityConstructionW-MA7/18/1990\$376,312.00\$-Harrison Township Water AuthorityConstructionW-MA11/29/1995\$647,150.00\$-Harrison Township Water AuthorityConstructionW-MA3/21/2001\$1,020,000.00\$-Homestead BoroughConstructionS-M4/4/1990\$59,903.00\$-Indiana TownshipConstructionS-M3/15/1989\$162,000.00\$-Indiana TownshipConstructionW-MA12/6/1989\$208,600.00\$-Indiana TownshipConstructionW-M12/6/1989\$173,106.00\$2,894.00Kilbuck TownshipConstructionS-M7/20/1994\$196,000.00\$-Leetsdale Borough Municipal AuthorityConstructionS-MA11/17/2004\$860,000.00\$-	Hampton Township Sanitary Authority	Construction	S-MA		\$4,634,825.00	\$-
Harmar Township Municipal AuthorityConstructionW-MA7/18/1990\$376,312.00\$-Harrison Township Water AuthorityConstructionW-MA11/29/1995\$647,150.00\$-Harrison Township Water AuthorityConstructionW-MA3/21/2001\$1,020,000.00\$-Homestead BoroughConstructionS-M4/4/1990\$59,903.00\$-Indiana TownshipConstructionS-M3/15/1989\$162,000.00\$-Indiana TownshipConstructionW-MA12/6/1989\$208,600.00\$-Indiana TownshipConstructionW-M12/6/1989\$173,106.00\$2,894.00Kilbuck TownshipConstructionS-M7/20/1994\$196,000.00\$-Leetsdale Borough Municipal AuthorityConstructionS-MA11/17/2004\$860,000.00\$-	Harmar Township Municipal Authority	Construction	W-MA	6/8/1988	\$1,050,000.00	\$-
Harrison Township Water Authority Construction W-MA 3/21/2001 \$1,020,000.00 \$- Homestead Borough Construction S-M 4/4/1990 \$59,903.00 \$- Indiana Township Construction S-M 3/15/1989 \$162,000.00 \$- Indiana Township Construction W-M 12/6/1989 \$208,600.00 \$- Indiana Township Construction W-M 12/6/1989 \$173,106.00 \$2,894.00 Indiana Township Construction S-M 7/20/1994 \$196,000.00 \$- Kilbuck Township Construction S-M 7/20/1994 \$196,000.00 \$- Leetsdale Borough Municipal Authority Construction S-MA 11/17/2004 \$860,000.00 \$-	Harmar Township Municipal Authority	Construction	W-MA		\$376,312.00	\$-
Harrison Township Water Authority Construction W-MA 3/21/2001 \$1,020,000.00 \$- Homestead Borough Construction S-M 4/4/1990 \$59,903.00 \$- Indiana Township Construction S-M 3/15/1989 \$162,000.00 \$- Indiana Township Construction W-M 12/6/1989 \$208,600.00 \$208,600.00 Indiana Township Construction W-M 12/6/1989 \$173,106.00 \$2,894.00 Indiana Township Construction S-M 7/20/1994 \$196,000.00 \$2,894.00 Kilbuck Township Construction S-M 7/20/1994 \$196,000.00 \$2,894.00 Leetsdale Borough Municipal Authority Construction S-MA 11/17/2004 \$860,000.00 \$-	Harrison Township Water Authority	Construction	W-MA	11/29/1995	\$647,150.00	\$-
Homestead Borough Construction S-M 4/4/1990 \$59,903.00 \$- Indiana Township Construction S-M 3/15/1989 \$162,000.00 \$- Indiana Township Construction W-M 12/6/1989 \$208,600.00 \$208,600.00 Indiana Township Construction W-M 12/6/1989 \$173,106.00 \$2,894.00 Indiana Township Construction S-M 7/20/1994 \$196,000.00 \$2,894.00 Kilbuck Township Construction S-M 11/17/2004 \$860,000.00 \$-						\$-
Indiana Township Construction S-M 3/15/1989 \$162,000.00 \$- Indiana Township Construction W-M 12/6/1989 \$208,600.00 \$208,600.00 Indiana Township Construction W-M 12/6/1989 \$173,106.00 \$2,894.00 Kilbuck Township Construction S-M 7/20/1994 \$196,000.00 \$- Leetsdale Borough Municipal Authority Construction S-MA 11/17/2004 \$860,000.00 \$-		Construction	S-M			\$-
Indiana Township Construction W-M 12/6/1989 \$208,600.00 \$208,600.00 Indiana Township Construction W-M 12/6/1989 \$173,106.00 \$2,894.00 Kilbuck Township Construction S-M 7/20/1994 \$196,000.00 \$2 Leetsdale Borough Municipal Authority Construction S-MA 11/17/2004 \$860,000.00 \$-						\$-
Indiana Township Construction W-M 12/6/1989 \$173,106.00 \$2,894.00 Kilbuck Township Construction S-M 7/20/1994 \$196,000.00 \$ Leetsdale Borough Municipal Authority Construction S-MA 11/17/2004 \$860,000.00 \$						\$208,600.00
Kilbuck TownshipConstructionS-M7/20/1994\$196,000.00\$-Leetsdale Borough Municipal AuthorityConstructionS-MA11/17/2004\$860,000.00\$-	-	Construction				
Leetsdale Borough Municipal Authority Construction S-MA 11/17/2004 \$860,000.00 \$-	Kilbuck Township	Construction	S-M			
	-					\$-
		Construction	S-MA		\$5,864,000.00	\$-

Project	Purpose	Sewer/Water	Approved	Loan	Grant
Leetsdale Borough Municipal Authority	Construction	S-MA	10/27/2009	\$890,000.00	\$-
Lincoln Borough	Construction	S-M	8/22/1989	\$17,102.00	\$-
Lincoln Borough	Construction	S-M	7/12/2000	\$188,130.00	\$422,870.00
McCandless Township Sewer Authority	Construction	S-MA	7/18/2006	\$10,771,070.00	\$-
McDonald Sewage Authority	Construction	S-MA	10/4/1988	\$1,126,247.00	\$476,493.00
McDonald Sewage Authority	Construction	S-MA	3/15/1989	\$1,743,700.00	\$500,000.00
McDonald Sewage Authority	Construction	S-MA	4/25/2012	\$4,221,746.00	\$958,254.00
McKeesport City Municipal Authority	Construction	S-MA	4/20/2011	\$18,412,500.00	\$18,412,500.00
McKeesport, City of	Construction	S-M	4/22/1992	\$448,753.00	\$-
McKeesport, City of	Construction	S-M	3/24/2004	\$2,000,000.00	\$-
McKeesport, City of	Construction	S-M	5/24/2006	\$1,784,775.00	\$-
Millvale Borough	Construction	NPS-M	1/25/2012	\$-	\$703,525.00
Monroeville Water Authority	Construction	W-MA	12/7/1988	\$1,361,500.00	\$-
Moon Township Municipal Authority	Construction	S-MA	6/8/1988	\$1,000,000.00	\$-
Moon Township Municipal Authority	Construction	S-MA	4/4/1990	\$2,602,500.00	\$-
Moon Township Municipal Authority	Construction	S-MA	10/30/1991	\$575,649.00	\$-
Moon Township Municipal Authority	Construction	S-MA	3/22/1995	\$282,000.00	\$-
Moon Township Municipal Authority	Construction	S-MA	3/22/1995	\$455,000.00	\$-
Moon Township Municipal Authority	Construction	S-MA	7/23/2003	\$4,700,000.00	\$-
Mount Oliver Borough	Construction	S-M	11/15/2000	\$437,650.00	\$-
Mount Oliver Borough	Construction	F-M	11/15/2000	\$982,715.00	\$-
Mount Oliver Borough	Construction	F-M	7/18/2001	\$1,523,260.00	\$-
Mount Oliver Borough	Construction	S-M	4/14/2008	\$763,500.00	\$750,000.00
Mount Oliver Borough	Construction	S-M	7/20/2011	\$575,000.00	\$-
Munhall Sanitary Sewer Municipal Authority	Construction	S-MA	7/21/2009	\$7,109,000.00	\$-
Munhall Sanitary Sewer Municipal Authority	Construction	S-MA	1/21/2014	\$5,835,000.00	\$-
Municipal Authority of the City of New Kensington	Construction	W-MA	10/23/2013	\$6,739,150.00	\$-
Municipal Authority of Westmor	Construction	W-MA	4/20/2011	\$100,000.00	\$-
Neville Township	Construction	S-M	7/21/2009	\$-	\$3,012,900.00
Neville Township	Construction	S-M	1/22/2013	\$997,800.00	\$-
Newbury Development Association	Construction	S-P	10/27/2008	\$11,000,000.00	\$-
North Fayette Township	Construction	S-M	10/4/1988	\$3,218,685.00	\$-
North Fayette Township	Construction	S-M	3/15/1989	\$363,300.00	\$-
North Fayette Township	Construction	S-M	7/18/1990	\$582,030.00	\$-
North Fayette Township	Construction	S-M	11/13/1996	\$780,000.00	\$-
North Fayette Township	Construction	S-M	7/18/2001	\$1,413,600.00	\$-
O'Hara Township	Construction	S-M	3/22/2006	\$255,079.00	\$282,269.00
O'Hara Township	Construction	S-M	7/14/2008	\$678,000.00	\$-
O'Hara Township	Construction	S-M	7/21/2009	\$745,000.00	\$-
Oakdale Borough	Construction	W-M	12/7/1988	\$350,000.00	\$350,000.00
Oakdale Municipal Authority	Construction	S-MA	10/4/1988	\$1,242,911.00	\$288,709.00
Oakmont Borough	Construction	S-M	9/26/1990	\$1,664,857.00	\$-
Oakmont Municipal Authority	Construction	W-MA	8/22/1989	\$2,150,000.00	\$-
Ohio Township Sewer Authority	Construction	S-MA	4/4/1990	\$256,500.00	\$-
Penn Hills Municipality	Construction	S-M	3/24/1993	\$4,618,750.00	\$-
Pennsylvania American Water Company	Construction	W-PIO	4/14/2008	\$2,449,689.00	\$-
Pennsylvania American Water Company	Construction	W-PIO	4/20/2009	\$2,125,000.00	\$-
Pittsburgh Water and Sewer Authority	Construction	S-MA	11/15/2000	\$200,000.00	\$-
Pittsburgh Water and Sewer Authority	Construction	F-MA	11/15/2000	\$1,606,605.00	\$-
Pittsburgh Water and Sewer Authority	Construction	W-MA	3/21/2001	\$4,300,200.00	\$-
Pittsburgh Water and Sewer Authority	Construction	S-MA	7/18/2001	\$3,805,100.00	\$-
Pittsburgh Water and Sewer Authority	Construction	W-MA	3/20/2002	\$5,998,000.00	\$-
Pittsburgh Water and Sewer Authority	Construction	W-MA	7/17/2002	\$4,821,500.00	\$-
Pittsburgh Water and Sewer Authority	Construction	F-MA	11/19/2003	\$4,678,535.00	\$-
Pittsburgh Water and Sewer Authority	Construction	W-MA	11/19/2003	\$3,472,500.00	\$-
Pittsburgh Water and Sewer Authority	Construction	S-MA	10/27/2008	\$5,772,500.00	\$-

Project	Purpose	Sewer/Water	Approved	Loan	Grant
Pittsburgh Water and Sewer Authority	Construction	S-MA	4/20/2009	\$10,264,250.00	\$-
Pittsburgh Water and Sewer Authority	Construction	W-MA	4/20/2009	\$10,750,800.00	\$-
Pittsburgh Water and Sewer Authority	Construction	S-MA	7/21/2009	\$7,216,500.00	\$-
Pittsburgh Water and Sewer Authority	Construction	W-MA	7/21/2009	\$11,655,000.00	\$-
Pittsburgh Water and Sewer Authority	Construction	S-MA	1/22/2013	\$4,145,000.00	\$-
Pittsburgh Water and Sewer Authority	Construction	W-MA	1/22/2013	\$2,890,000.00	\$-
Pittsburgh Water and Sewer Authority	Construction	W-MA	4/24/2013	\$4,960,000.00	\$-
Pittsburgh Water and Sewer Authority	Construction	S-MA	10/23/2013	\$2,300,000.00	\$-
Pittsburgh Water and Sewer Authority	Construction	NPS-MA	10/23/2013	\$2,720,000.00	\$-
Pleasant Hills Borough	Construction	S-M	3/24/1999	\$448,054.00	\$-
Pleasant Hills Borough	Construction	F-M	3/24/1999	\$561,195.00	\$-
Pleasant Hills Borough	Construction	S-M	3/22/2000	\$2,424,592.00	\$-
Plum Borough Municipal Authority	Construction	S-M	10/4/1988	\$11,000,000.00	\$-
Plum Borough Municipal Authority	Construction	S-MA	3/20/2002	\$551,155.00	\$-
Reserve Township	Construction	W-M	10/4/1988	\$175,000.00	\$-
Reserve Township	Construction	S-M	12/6/1989	\$264,000.00	\$-
Reserve Township	Construction	W-M	7/17/2002	\$423,593.00	\$-
Reserve Township	Construction	S-M	3/22/2006	\$246,084.00	\$272,316.00
Richland Township	Construction	S-M	4/24/1991	\$1,451,942.00	\$-
Richland Township Municipal Authority	Construction	W-MA	11/29/1995	\$377,394.00	\$-
Scott Township	Construction	F-M	3/23/1994	\$364,300.00	\$-
Scott Township	Construction	S-M	7/12/2000	\$5,949,317.00	\$-
Sewickley Borough	Construction	S-M	7/21/2009	\$6,626,100.00	\$-
Sewickley Borough Water Authority	Construction	W-MA	3/22/2000	\$1,544,327.00	\$-
Sewickley Borough Water Authority	Construction	W-MA	11/9/2005	\$4,587,663.00	\$-
Sewickley Hills Borough	Construction	W-M	11/29/1995	\$160,750.00	↓ \$-
Shaler Township	Construction	W-M	4/4/1990	\$294,257.00	\$-
Shaler Township	Construction	W-M	11/17/2004	\$3,355,500.00	\$-
Sharpsburg Borough	Construction	W-M	10/4/1988	\$1,460,000.00	\$-
South Fayette Township Municipal Authority	Construction	S-MA	10/4/1988	\$1,036,955.00	\$-
South Fayette Township Municipal Authority	Construction	S-MA	3/15/1989	\$346,000.00	\$-
South Fayette Township Municipal Authority	Construction	S-MA	4/4/1990	\$972,000.00	\$-
South Fayette Township Municipal Authority	Construction	S-MA	11/10/1993	\$361,000.00	\$-
South Fayette Township Municipal Authority	Construction	S-MA	11/10/1993	\$1,415,500.00	\$-
South Fayette Township Municipal Authority	Construction	S-MA	11/10/1993	\$962,083.00	\$-
South Versailles Township	Construction	S-MA S-M	11/29/1995		¢
South Versailles Township	Construction	S-M	7/7/2004	\$115,650.00 \$103,720.00	¢-
Springdale Borough	Construction	W-M	9/26/1990		\$- ¢
	Construction	S-M	4/22/1990	\$326,787.00	\$- ¢
Springdale Borough	Construction			\$228,035.00	\$- ¢
Springdale Borough Township of Wilkins		NPS-M	4/25/2012	\$745,305.00	\$-
-	Construction	S-M	4/22/2014	\$537,000.00	\$-
Urban Redevelopment Authority of Pittsburgh	Construction	NPS-MA	11/9/2010	\$11,000,000.00	\$-
Versailles Borough	Construction	S-M	7/18/2006	\$195,500.00	\$-
West Deer Township	Construction	W-M	12/6/1989	\$282,500.00	\$-
West Deer Township	Construction	W-M	9/26/1990	\$112,950.00	\$112,950.00
West Deer Township	Construction	W-M	7/21/1993	\$227,045.00	\$29,367.00
West Elizabeth Sanitary Authority	D&E	S-MA	3/22/2006	\$46,995.00	\$52,005.00
West Elizabeth Sanitary Authority	Construction	S-MA	7/14/2008	\$1,744,737.00	\$259,013.00
West Mifflin Sanitary Sewer Municipal Authority	Construction	S-M	4/4/1990	\$216,630.00	\$-
West Mifflin Sanitary Sewer Municipal Authority	Construction	S-MA	3/22/2006	\$799,157.00	\$884,343.00
West Mifflin Sanitary Sewer Municipal Authority	Construction	S-MA	7/20/2010	\$1,237,000.00	\$-
Western Allegheny County Municipal Authority	Construction	W-MA	4/4/1990	\$510,000.00	\$-
Western Allegheny County Municipal Authority	Construction	W-MA	3/25/1998	\$400,000.00	\$-
Western PA Conservancy	Construction	NPS-PNIO	7/21/2009	\$-	\$2,400,000.00
Westmoreland County Municipal Authority	Construction	W-MA	11/20/2002	\$5,397,911.00	\$-
Wilkinsburg Borough	Construction	NPS-M	11/9/2010	\$-	\$500,000.00

Project	Purpose	Sewer/Water	Approved	Loan	Grant
Wilkinsburg-Penn Joint Water Authority	Construction	W-MA	11/30/1994	\$1,598,750.00	\$-
5			, ,	\$394,180,960.00	\$40,375,919.00
					\$434,556,879.00
ARMSTRONG					
Apollo Borough	Construction	S-M	7/18/2001	\$3,402,393.00	\$547,732.00
Apollo Borough	Construction	S-M	4/20/2009	\$-	\$7,016,230.00
Armstrong Conservation District	Construction	NPS-PNIO	7/21/2009	\$-	\$1,676,800.00
Brady's Bend Township Water and Sewer Authority	Construction	W-MA	7/20/2011	\$1,575,388.00	\$643,787.00
Buffalo Township Municipal Authority	Construction	W-MA	3/24/2004	\$2,426,400.00	\$-
Buffalo Township Municipal Authority	Construction	W-MA	4/20/2009	\$7,200,000.00	\$-
Cadogan Township	Construction	S-MA	11/14/2001	\$344,179.00	\$2,557,242.00
Dayton Borough	Construction	W-M	3/24/1999	\$260,332.00	\$-
East Franklin Township	Construction	S-M	4/20/2009	\$1,084,569.00	\$9,396,646.00
Eastern Armstrong County Municipal Authority	Construction	W-MA	7/18/1990	\$131,765.00	\$105,615.00
Eastern Armstrong County Municipal Authority	Construction	W-MA	3/22/1995	\$1,630,250.00	\$-
Ford City Borough	Construction	W-M	10/4/1988	\$242,000.00	\$250,000.00
Ford City Borough	Construction	W-M	7/12/1995	\$186,126.00	\$-
Ford City Borough	Construction	W-M	4/22/2015	\$3,196,800.00	\$
Ford City Borough Sewage Disposal Authority	Construction	S-MA	9/26/1990	\$742,160.00	\$-
Ford City Borough Sewage Disposal Authority	Construction	S-MA	4/20/2009	\$1,570,000.00	\$
Freeport Borough	Construction	S-M	7/12/1995	\$253,948.00	\$
Gilpin Township Municipal Authority	Construction	W-MA	11/12/1992	\$225,000.00	\$
Gilpin Township Municipal Authority	Construction	W-MA	3/23/1994	\$270,000.00	\$
Kiski Valley Water Pollution Control Authority	Construction	S-MA	3/20/2002	\$2,173,200.00	\$
Kittanning Borough Municipal Authority	Construction	S-MA	9/26/1990	\$823,002.00	\$
Kittanning Borough Municipal Authority	Construction	S-MA	7/14/1999	\$6,669,300.00	\$
Kittanning Borough Municipal Authority	Construction	S-MA	9/14/2005	\$1,217,452.00	\$772,548.00
Kittanning Borough Municipal Authority	Construction	S-MA	10/24/2006	\$4,332,187.00	\$929,153.00
Kittanning Borough Municipal Authority	Construction	S-MA	4/20/2009	\$1,375,000.00	\$5,525,000.00
Kittanning Suburban Joint Water Authority	D&E	W-MA	12/6/1989	\$291,700.00	\$
Kittanning Suburban Joint Water Authority	Construction	W-MA	4/24/1991	\$3,998,900.00	\$-
Kittanning Suburban Joint Water Authority	Construction	W-MA	3/20/1996	\$2,216,251.00	\$-
Kittanning Suburban Joint Water Authority	Construction	W-MA	3/21/2001	\$2,265,500.00	\$2,265,500.00
Kittanning Suburban Joint Water Authority	Construction	W-MA	4/25/2012	\$3,211,117.00	\$
Kittanning-Plumcreek Water Authority	Construction	W-MA	7/18/2001	\$1,742,000.00	\$
Kittanning-Plumcreek Water Authority	D&E	W-MA	7/16/2013	\$-	\$150,000.00
Leechburg Borough	Construction	S-M	7/17/1996	\$79,198.00	\$
Leechburg Borough	D&E	S-M	7/18/2001	\$227,581.00	\$
Leechburg Borough	Construction	S-M	11/20/2002	\$2,172,419.00	\$
Leechburg Borough	Construction	S-M	7/22/2014	\$4,311,862.00	\$6,658,709.00
Mahoning Township	Construction	S-M	11/19/2003	\$2,197,150.00	\$1,978,000.00
Mahoning Township	Construction	S-M	10/27/2008	\$1,085,122.00	\$
Mahoning Township	Construction	S-M	10/26/2011	\$775,000.00	\$597,346.00
Manor Township Joint Municipal Authority	D&E	S-MA	4/4/1990	\$85,000.00	\$-
Manor Township Joint Municipal Authority	Construction	S-MA	4/24/1991	\$3,724,000.00	\$500,000.00
Manor Township Joint Municipal Authority	Construction	W-MA	7/16/1997	\$389,000.00	\$
Manor Township Joint Municipal Authority	Construction	S-MA	11/14/2001	\$2,872,000.00	\$
North Apollo Borough	Construction	S-M	3/20/2002	\$1,488,907.00	\$
Parker Area Water Authority	Construction	W-MA	7/12/1995	\$458,100.00	\$
Pine Township	Construction	S-M	10/24/2006	\$4,094,334.00	\$1,201,999.00
Rayburn Township Joint Municipal Authority	D&E	S-MA	10/4/2000	\$325,000.00	\$
Rayburn Township Joint Municipal Authority	Construction	S-MA	5/7/2003	\$172,325.00	\$2,649,700.00
Rural Valley Borough	Construction	W-M	3/20/2002	\$1,381,967.00	\$1,020,033.00
Rural Valley Borough	Construction	W-M	7/20/2011	\$432,698.00	\$227,302.00
Shannock Valley General Services Authority	D&E	S-MA	10/30/1991	\$285,562.00	\$-
South Bethlehem Borough	Construction	S-M	10/4/2000	\$329,196.00	\$380,454.00

Project	Purpose	Sewer/Water	Approved	Loan	Grant
South Buffalo Township Municipal Authority	Construction	W-MA	7/18/1990	\$2,299,726.00	\$11,334.00
West Hills Area Water Pollution Control Authority	Construction	S-MA	7/18/2012	\$10,435,500.00	\$-
West Kittanning Municipal Authority	Construction	W-MA	3/23/1994	\$300,000.00	\$-
Westmoreland County Municipal Authority	Construction	W-MA	3/21/2001	\$337,000.00	\$399,800.00
Westmoreland County Municipal Authority	Construction	W-MA	3/20/2002	\$651,850.00	\$-
Westmoreland County Municipal Authority	Construction	W-MA	7/6/2005	\$2,443,000.00	\$-
Worthington-West Franklin Joint Municipal Authority	D&E	S-MA	3/24/1999	\$350,000.00	\$-
Worthington-West Franklin Joint Municipal Authority	Construction	S-MA	11/9/2005	\$1,899,656.00	\$1,025,344.00
5 1 5			, ,	\$100,660,072.00	\$48,486,274.00
					\$149,146,346.00
BEAVER					
Aliquippa Municipal Water Authority	Construction	W-MA	10/4/1988	\$900,000.00	\$
Aliquippa Municipal Water Authority	Construction	S-MA	10/30/1991	\$452,475.00	\$
Aliquippa Municipal Water Authority	Construction	W-MA	3/23/1994	\$300,000.00	\$
Aliquippa Municipal Water Authority	Construction	S-MA	11/30/1994	\$941,350.00	\$
Aliquippa Municipal Water Authority	Construction	W-MA	7/12/2000	\$4,393,092.00	\$
Ambridge Borough Municipal Authority	Construction	S-MA	7/17/2002	\$2,000,000.00	\$
Ambridge Borough Municipal Authority	Construction	S-MA	10/24/2006	\$1,355,000.00	\$
Ambridge Borough Municipal Authority	Construction	S-MA	4/20/2009	\$-	\$5,657,800.0
Baden Borough	Construction	W-M	12/6/1989	\$275,660.00	\$
Baden Borough	Construction	W-M	7/12/1995	\$1,392,600.00	\$
Baden Borough	Construction	W-M	7/6/2005	\$1,450,000.00	\$
Baden Borough	Construction	W-M	4/20/2009	\$2,441,000.00	\$
Baden Borough MABB	Construction	S-MA	10/26/2011	\$9,915,500.00	\$
Baden Borough Municipal Authority	Construction	S-MA	3/24/1993	\$4,586,500.00	4
Beaver Falls City	Construction		10/30/1991	\$452,475.00	\$
Beaver Falls City	Construction	S-M	11/29/1995	\$5,932,745.00	\$
Beaver Falls Municipal Authority	Construction		7/18/1990	\$336,172.00	\$
Beaver Falls Municipal Authority	Construction	W-MA	1/30/1991	\$2,880,700.00	\$
Beaver Falls Municipal Authority	Construction		11/12/1992	\$1,256,500.00	\$
Beaver Falls Municipal Authority	Construction	W-MA	3/25/1998	\$2,514,475.00	\$
Beaver Falls Municipal Authority	Construction	W-MA	4/20/2009	\$9,167,940.00	\$
Big Beaver Municipal Authority	D&E	S-MA	3/26/1997	\$208,370.00	\$
Big Beaver Municipal Authority	Construction	S-MA	7/15/1998	\$729,150.00	\$
Big Beaver Municipal Authority	Construction	S-MA	7/15/1998	\$809,492.00	\$454,528.0
Big Beaver Municipal Authority	Construction	S-MA	7/7/2004	\$647,481.00	\$151,52000
Center Township Sewer Authority	Construction	S-MA	3/15/1989	\$700,000.00	4
Center Township Sewer Authority	Construction	S-MA	11/10/1993	\$206,000.00	4
Center Township Sewer Authority	Construction	S-MA	7/17/1996	\$302,100.00	4
Center Township Sewer Authority	Construction	S-MA	3/20/2002	\$801,400.00	4
Chippewa Township Sanitary Authority	Construction	S-MA	8/22/1989	\$265,300.00	4
Chippewa Township Sanitary Authority	Construction	S-MA	11/10/1993	\$20,000,000.00	1 2
Chippewa Township Sanitary Authority	Construction	S-MA	11/10/1993	\$4,432,437.00	1
Conway Borough	Construction	W-M			د \$
East Rochester Borough	Construction	S-M	4/17/2007	\$2,955,035.00	
East Rochester Borough	Construction		3/24/1993	\$159,568.00	\$155,932.0
5		S-M	11/9/2010	\$532,000.00	\$
Economy Borough	Construction	W-M	7/18/1990	\$180,205.00	\$
Economy Borough Municipal Authority	Construction	S-MA	3/23/1994	\$2,823,342.00	\$
Economy Borough Municipal Authority	Construction	S-MA	3/23/1994	\$976,500.00	\$
Economy Borough Municipal Authority	Construction	S-MA	3/21/2001	\$15,702,645.00	\$
Freedom Borough Conveyance Collection Authority	Construction	S-MA	1/26/2009	\$980,000.00	9
Hopewell Township	Construction	S-M	11/12/1992	\$946,543.00	4
Hopewell Township	Construction	S-M	11/15/2000	\$1,147,000.00	1
Hopewell Township	Construction	S-M	7/18/2001	\$6,000,000.00	\$
Hopewell Township	Construction	S-M	11/19/2003	\$770,000.00	\$
Industry Borough	Construction	S-M	3/24/1993	\$2,618,800.00	\$

Project	Purpose	Sewer/Water	Approved	Loan	Grant
Industry Borough	Construction	S-M	3/24/1993	\$743,000.00	\$-
Koppel Borough	Construction	S-MA	11/14/2001	\$2,058,570.00	\$-
Mary A. & Wayne M. Parish	Construction	S-P	7/16/1997	\$224,550.00	\$-
Midland Borough	Construction	S-M	4/4/1990	\$70,672.00	\$-
Monaca Borough	Construction	W-M	10/4/1988	\$1,841,283.00	\$-
Monaca Borough	Construction	F-M	3/23/1994	\$501,218.00	\$-
Monaca Borough	Construction	W-M	11/19/2003	\$1,997,800.00	\$-
Monaca Borough	Construction	W-M	10/27/2009	\$4,200,000.00	\$-
New Sewickley Township Municipal Authority	Construction	S-MA	3/15/1989	\$1,162,750.00	\$500,000.00
New Sewickley Township Municipal Authority	Construction	S-MA	7/14/1999	\$727,900.00	\$-
New Sewickley Township Municipal Authority	Construction	W-MA	7/7/2004	\$872,250.00	\$-
North Sewickley Township Sewer Authority	Construction	W-MA	9/26/1990	\$396,167.00	\$-
North Sewickley Township Sewer Authority	D&E	S-MA	10/30/1991	\$350,000.00	\$-
North Sewickley Township Sewer Authority	Construction	S-MA	7/21/1993	\$2,728,200.00	\$250,000.00
North Sewickley Township Sewer Authority	Construction	S-MA	7/21/1993	\$1,768,500.00	\$-
North Sewickley Township Sewer Authority	D&E	S-MA	7/18/2001	\$996,900.00	\$-
North Sewickley Township Sewer Authority	Construction	S-MA	7/23/2003	\$10,003,100.00	\$-
North Sewickley Township Sewer Authority	Construction	S-MA	4/24/2013	\$1,495,803.00	\$590,394.00
Patterson Township	Construction	S-M	12/6/1989	\$1,250,000.00	\$-
Patterson Township Municipal Authority	Construction	S-MA	1/30/1991	\$651,841.00	\$-
Pennsylvania American Water Company	Construction	W-P	3/22/2000	\$4,500,000.00	\$-
Pennsylvania American Water Company	Construction	W-P	7/17/2002	\$5,995,000.00	\$-
Potter Township	Construction	W-M	4/4/1990	\$1,105,000.00	\$-
Rochester Borough Sewer & Maintenance Authority	Construction	S-MA	7/18/2012	\$1,147,283.00	\$1,379,717.00
Rochester Borough Sewer & Maintenance Authority	Construction	S-MA	7/21/2009	\$-	\$2,295,000.00
Rochester Township Sewer Authority	Construction	S-MA	7/12/1995	\$202,400.00	\$-
Vanport Township Municipal Authority	Construction	S-MA	6/8/1988	\$154,170.00	\$-
Vanport Township Municipal Authority	Construction	W-MA	3/15/1989	\$1,396,400.00	\$-
				\$166,378,309.00	\$11,283,371.00

\$177,661,680.00

BEDFORD					
BCRD	Construction	S-PIO	11/9/2010	\$10,000,000.00	\$-
Bedford Borough Municipal Authority	D&E	S-MA	7/14/1999	\$300,000.00	\$-
Bedford Borough Municipal Authority	Construction	S-MA	3/21/2001	\$5,100,000.00	\$1,000,000.00
Bedford Borough Municipal Authority	Construction	S-MA	7/21/2009	\$4,900,000.00	\$-
Bedford Borough Water Authority	Construction	W-MA	10/30/1991	\$6,191,500.00	\$-
Bedford Township Municipal Authority	Construction	S-MA	7/17/1996	\$846,000.00	\$-
Bedford Township Municipal Authority	Construction	W-MA	7/17/1996	\$348,000.00	\$-
Bedford Township Municipal Authority	Construction	S-MA	11/17/2004	\$1,330,000.00	\$-
Bedford Township Municipal Authority	Construction	W-MA	11/17/2004	\$450,000.00	\$-
Bedford Township Municipal Authority	Construction	W-MA	1/22/2008	\$1,680,000.00	\$-
Bedford Township Municipal Authority	Construction	S-MA	1/26/2009	\$1,052,000.00	\$-
Bedford Township Municipal Authority	Construction	W-MA	1/26/2009	\$980,000.00	\$-
Bedford Township Municipal Authority	Construction	S-MA	7/20/2010	\$833,308.00	\$-
Bedford Township Municipal Authority	Construction	W-MA	7/21/2009	\$3,785,000.00	\$-
Broad Top Township	Construction	NPS-M	7/21/2009	\$-	\$35,070.00
Chestnut Ridge Area Joint Municipal Authority	Construction	S-MA	3/26/1997	\$5,328,300.00	\$-
Chestnut Ridge Area Joint Municipal Authority	Construction	S-MA	7/15/1998	\$7,581,400.00	\$-
Chestnut Ridge Area Joint Municipal Authority	Construction	S-MA	7/14/1999	\$2,432,600.00	\$-
Chestnut Ridge Area Joint Municipal Authority	Construction	S-MA	5/7/2003	\$3,918,000.00	\$-
Chestnut Ridge Area Joint Municipal Authority	Construction	S-MA	3/23/2005	\$2,267,400.00	\$-
East Providence Township Municipal Authority	Construction	S-MA	8/22/1989	\$1,763,100.00	\$-
East Providence Township Municipal Authority	Construction	S-MA	7/12/2000	\$1,029,000.00	\$-
East Providence Township Municipal Authority	Construction	S-MA	7/23/2003	\$806,667.00	\$693,333.00
East St. Clair Township Municipal Authority	Construction	S-MA	4/4/1990	\$729,047.00	\$268,744.00

Project	Purpose	Sewer/Water	Approved	Loan	Grant
Everett Borough	Construction	F-M	11/17/2004	\$297,350.00	\$-
Everett Borough	Construction	NPS-M	7/21/2009	\$-	\$137,802.00
Everett Borough Area Municipal Authority	Construction	S-MA	3/22/2006	\$773,761.00	\$856,239.00
Everett Borough Area Municipal Authority	Construction	W-MA	7/21/2009	\$522,500.00	\$-
Hopewell Township	Construction	S-M	3/23/2005	\$2,892,620.00	\$-
Hyndman Borough	Construction	W-M	8/22/1989	\$200,000.00	\$-
Hyndman Borough	D&E	W-M	4/4/1990	\$33,718.00	\$-
Hyndman Borough	Construction	W-M	3/24/1993	\$580,282.00	\$250,000.00
New Enterprise Water Association	Construction	W-P	7/17/2002	\$1,200,000.00	\$-
Saxton Borough Municipal Authority	Construction	W-MA	3/24/1993	\$529,000.00	\$-
Saxton Borough Municipal Authority	Construction	S-MA	11/20/2002	\$410,000.00	\$-
Saxton Borough Municipal Authority	Construction	W-MA	3/24/2004	\$2,250,000.00	\$-
Saxton Borough Municipal Authority	Construction	S-MA	1/23/2007	\$1,464,000.00	\$3,766,000.00
Schellsburg Municipal Authority	D&E	S-M	4/4/1990	\$92,500.00	\$-
Schellsburg Municipal Authority	Construction	S-MA	4/24/1991	\$710,871.00	\$500,000.00
Snake Spring Township Municipal Authority	Construction	S-MA	3/20/1996	\$588,000.00	\$-
Snake Spring Township Municipal Authority	D&E	W-MA	7/12/2000	\$250,000.00	\$-
Snake Spring Township Municipal Authority	Construction	S-MA	11/20/2002	\$193,700.00	\$-
Snake Spring Township Municipal Authority	Construction	W-MA	1/25/2006	\$3,000,000.00	\$-
West Providence Township Municipal Authority	Construction	S-MA	4/22/2014	\$5,500,000.00	\$-
Woodbury Water Authority	Construction	W-MA	3/20/2002	\$492,000.00	\$-
				\$85,631,624.00	\$7,507,188.00
					\$93,138,812.00
BERKS					
Alsace Township	D&E	S-M	11/20/2002	\$450,310.00	\$-
Alsace Township	Construction	S-M	7/18/2006	\$3,221,293.00	\$242,297.00
Amity Township	Construction	S-M	1/30/1991	\$686,019.00	\$-
Berks County Conservation District	Construction	NPS-MA	10/26/2011	\$764,980.00	\$-
Berks County Conservation District	Construction		10/26/2011	\$300,514.00	\$-
Berks County Conservation District	Construction		4/25/2012	\$-	\$1,985,032.00
Bern Township Municipal Authority	Construction		3/23/1994	\$2,750,135.00	\$-
Bern Township Municipal Authority	Construction		7/6/2005	\$742,265.00	\$-
Bern Township Municipal Authority	Construction	S-MA	11/9/2005	\$4,849,578.00	\$-
Bernville Borough	Construction	S-M	3/24/1999	\$3,491,498.00	\$175,000.00
Bethel Township Municipal Authority	Construction	S-MA	4/17/2007	\$5,724,558.00	\$715,768.00
Boyertown Borough	Construction	S-M	10/30/1991	\$361,980.00	\$-
Christman Lake	Construction		7/12/2000	\$1,693,000.00	\$-
Colebrookdale Township	Construction		7/16/1997	\$187,482.00	\$-
Colebrookdale Township	Construction		7/7/2004	\$630,000.00	\$-
Colebrookdale Township	Construction		3/23/2005	\$310,000.00	\$-
Douglas Township	Construction		11/19/1997	\$2,159,000.00	\$-
East Penn Manufacturing Co., Inc.	Construction		10/24/2006	\$6,416,800.00	\$-
Exeter Township	Construction		7/7/2004	\$299,193.00	\$-
Fisherman's Paradise (Wm. E. Brady dba Castle Lake)	Construction		11/29/1995	\$50,000.00	\$-
Fleetwood Borough Authority	Construction		12/7/1988	\$1,472,671.00	\$-
Fleetwood Borough Authority	Construction		4/4/1990	\$841,663.00	\$-
Geigertown Area Joint Authorit	Construction	S-MA	4/22/2015	\$1,997,810.00	\$3,335,428.00
Concertaine Mator Commons	Comptonet		7/1//1000	£170 007 00	*

Construction

Construction

Construction

Construction

Construction

Construction

Construction

Construction

Construction

W-P

S-M

S-M

W-MA

S-P

S-MA

S-MA

W-MA

W-MA

7/14/1999

11/20/2002

3/24/2004

8/22/1989

7/17/2002

11/19/1997

7/20/2010

12/7/1988

4/4/1990

\$170,997.00

\$516,764.00

\$636,514.00

\$624,750.00

\$267,693.00

\$1,311,910.00

\$3,359,551.00

\$200,000.00

\$190,000.00

\$-

\$-

\$-

\$-

\$-

\$-

\$-

\$789,691.00

\$1,214,091.00

Geigertown Water Company

Maidencreek Township Water Authority

Maxatawny Township Municipal Authority

Maxatawny Township Municipal Authority

Oley Township Municipal Authority

Oley Township Municipal Authority

Lenhartsville Borough

Lenhartsville Borough

Martin Retirement Village

Project	Purpose	Sewer/Water	Approved	Loan	Grant
Perry Township Municipal Authority	Construction	S-MA	3/23/1994	\$3,579,239.00	\$250,000.00
Perry Township Municipal Authority	Construction	S-MA	11/9/2010	\$1,825,378.00	\$-
Reading Area Water Authority	Construction	W-MA	7/18/1990	\$20,000,000.00	\$-
Reading Area Water Authority	Construction	W-MA	7/16/1997	\$2,819,500.00	\$-
Reading Area Water Authority	Construction	W-MA	7/21/2009	\$6,550,000.00	\$-
Reading City	Construction	S-M	4/25/2012	\$10,013,950.00	\$-
Reading City	Construction	S-M	4/22/2015	\$84,586,034.00	\$-
Richmond Township	Construction	S-M	3/23/2005	\$3,156,762.00	\$673,238.00
Richmond Township	Construction	S-M	10/27/2008	\$1,600,200.00	\$-
Richmond Township	Construction	S-M	10/26/2011	\$631,849.00	\$1,095,351.00
Shoemakersville Borough	Construction	W-M	3/15/1989	\$189,000.00	\$-
Shoemakersville Borough	Construction	W-M	11/17/1999	\$1,600,000.00	\$-
Sinking Springs Borough	Construction	F-M	7/6/2005	\$740,500.00	\$-
Sinking Springs Borough	Construction	S-M	4/20/2009	\$5,500,000.00	\$-
Strausstown Borough	D&E	S-M	3/20/2002	\$268,500.00	\$-
Strausstown Borough	Construction	S-M	10/23/2007	\$3,153,018.00	\$464,724.00
Tilden Township	Construction	S-M	4/14/2008	\$5,345,000.00	\$-
Topton Borough	Construction	S-M	7/12/2000	\$2,114,000.00	\$-
Tulpehocken Township	D&E	S-M	11/15/2000	\$468,000.00	\$-
Western Berks Water Authority	Construction	W-MA	7/14/2008	\$3,123,918.00	\$-
Womelsdorf-Robesonia Joint Authority	Construction	W-MA	7/18/1990	\$752,625.00	\$-
				\$204,696,401.00	\$10,940,620.00

\$215,637,021.00

BLAIR					\$215,057,021.00
Allegheny Township Sewer and Water Authority	Construction	S-MA	7/16/1997	\$4,819,000.00	\$-
Allegheny Township Sewer and Water Authority	Construction	S-MA	11/15/2000	\$675,250.00	\$2,025,750.00
Altoona City Authority	Construction	S-MA	6/8/1988	\$9,476,225.00	\$-
Altoona City Authority	Construction	W-MA	10/4/1988	\$2,700,000.00	\$-
Altoona City Authority	Construction	S-MA	3/15/1989	\$11,209,400.00	\$-
Altoona City Authority	Construction	W-MA	7/18/1990	\$3,520,000.00	\$250,000.00
Altoona City Authority	Construction	W-MA	7/8/1992	\$9,018,400.00	\$-
Altoona City Authority	Construction	W-MA	3/24/1993	\$5,000,000.00	\$-
Altoona City Authority	Construction	W-MA	3/23/1994	\$20,000,000.00	\$-
Altoona City Authority	Construction	W-MA	3/20/2002	\$5,850,000.00	\$-
Altoona City Authority	Construction	W-MA	3/23/2005	\$1,500,000.00	\$-
Altoona Water Authority	Construction	S-MA	4/20/2011	\$10,000,000.00	\$10,000,000.00
Altoona Water Authority	Construction	W-MA	1/22/2013	\$6,631,965.00	\$-
Altoona Water Authority	Construction	S-MA	10/23/2013	\$6,525,000.00	\$-
Bellwood Borough	Construction	W-M	11/12/1992	\$640,200.00	\$-
Bellwood Borough Authority	Construction	S-MA	7/18/2006	\$3,500,000.00	\$-
Blair County Conservation District	Construction	NPS-MA	10/23/2012	\$318,506.00	\$-
Blair County Conservation District	Construction	NPS-MA	10/23/2012	\$366,993.00	\$-
Blair Township Water and Sewer Authority	Construction	S-MA	4/4/1990	\$55,000.00	\$-
Duncansville Municipal Authority	Construction	W-MA	11/12/1992	\$452,400.00	\$-
Duncansville Municipal Authority	Construction	S-MA	10/27/2008	\$4,228,654.00	\$1,015,199.00
Duncansville Municipal Authority	Construction	W-MA	7/16/2013	\$2,500,000.00	\$-
Frankstown Township	Construction	S-M	3/22/2000	\$490,500.00	\$-
Freedom Township Water and Sewer Authority	D&E	S-MA	7/18/1990	\$81,284.00	\$-
Freedom Township Water and Sewer Authority	Construction	S-MA	7/8/1992	\$1,474,016.00	\$-
Freedom Township Water and Sewer Authority	Construction	S-MA	11/17/1999	\$971,000.00	\$-
Freedom Township Water and Sewer Authority	Construction	W-MA	7/7/2004	\$960,624.00	\$1,509,876.00
Freedom Township Water and Sewer Authority	Construction	S-MA	10/26/2011	\$13,158,354.00	\$1,915,042.00
Greenfield Township Municipal Authority	D&E	W-MA	8/22/1989	\$50,300.00	\$-
Greenfield Township Municipal Authority	Construction	W-MA	9/26/1990	\$620,979.00	\$193,171.00
Greenfield Township Municipal Authority	Construction	S-MA	3/26/1997	\$9,407,960.00	\$-
Greenfield Township Municipal Authority	Construction	W-MA	7/18/2001	\$6,430,260.00	\$833,740.00

Project	Purpose	Sewer/Water	Approved	Loan	Grant
Hollidaysburg Borough Authority	Construction	W-MA	11/10/1993	\$730,000.00	\$-
Hollidaysburg Borough Authority	Construction	W-MA	11/9/2010	\$1,615,000.00	\$-
Hollidaysburg Sewer Authority	Construction	S-MA	11/19/2003	\$2,308,965.00	\$-
Martinsburg Municipal Authority	Construction	W-MA	4/4/1990	\$370,143.00	\$-
Martinsburg Municipal Authority	Construction	S-MA	3/24/1993	\$4,792,135.00	\$-
Martinsburg Municipal Authority	Construction	W-MA	7/21/2009	\$2,362,749.00	\$-
Newry Borough	Construction	F-M	7/12/1995	\$40,000.00	\$-
Northern Blair County Regional Sewer Authority	Construction	S-MA	11/10/1993	\$1,720,787.00	\$-
Northern Blair County Regional Sewer Authority	Construction	S-MA	3/20/1996	\$741,378.00	\$-
Northern Blair County Regional Sewer Authority	Construction	S-MA	3/20/1996	\$381,422.00	\$-
Northern Blair County Regional Sewer Authority	Construction	S-MA	7/14/1999	\$200,000.00	\$-
Northern Blair County Regional Sewer Authority	Construction	S-MA	7/14/1999	\$600,000.00	\$-
Northern Blair County Regional Sewer Authority	Construction	S-MA	11/17/1999	\$1,509,100.00	\$-
Northern Blair County Regional Sewer Authority	Construction	S-MA	7/17/2002	\$1,682,000.00	\$-
Northern Blair County Regional Sewer Authority	Construction	S-MA	7/23/2003	\$1,054,000.00	\$-
Roaring Spring Municipal Authority	Construction	S-MA	10/4/1988	\$2,317,019.00	\$-
Roaring Spring Municipal Authority	Construction	W-MA	11/30/1994	\$3,321,483.00	\$-
Tyrone Borough	Construction	W-M	11/12/1992	\$5,006,000.00	\$-
Williamsburg Municipal Authority	D&E	W-MA	7/12/1995	\$258,000.00	\$-
Williamsburg Municipal Authority	Construction	W-MA	11/13/1996	\$3,942,000.00	\$-
Williamsburg Municipal Authority	Construction	S-MA	3/22/2006	\$536,411.00	\$593,589.00
Williamsburg Municipal Authority	Construction	S-MA	10/23/2012	\$11,189,406.00	\$1,622,088.00
				\$189,310,268.00	\$19,958,455.00
					\$209,268,723.00
BRADFORD					

Aqua PA	Construction	W-P	3/22/2000	\$270,177.00	\$-
Aqua PA	Construction	W-P	3/22/2000	\$302,942.00	\$-
Aqua PA	Construction	W-P	7/18/2001	\$843,227.00	\$-
Athens Township Authority	Construction	S-MA	12/7/1988	\$1,095,000.00	\$-
Athens Township Authority	Construction	S-MA	9/26/1990	\$4,371,000.00	\$500,000.00
Athens Township Authority	Construction	S-MA	11/29/1995	\$1,077,600.00	\$-
Athens Township Authority	Construction	S-MA	7/15/1998	\$1,056,035.00	\$-
Athens Township Authority	Construction	W-MA	7/15/1998	\$480,710.00	\$-
Bradford County	Construction	S-M	11/15/2000	\$895,352.00	\$-
Canton Borough Authority	Construction	S-MA	7/7/2004	\$3,633,012.00	\$-
Canton Borough Authority	Construction	S-MA	4/22/2014	\$5,318,670.00	\$4,012,330.00
Claymac Equities, LLC	Construction	W-P	3/22/2006	\$237,315.00	\$-
DeMorgan Acres Mobile Home Park	Construction	S-P	9/26/1990	\$121,968.00	\$-
GTE Products Corporation	Construction	S-P	7/18/1990	\$6,352,000.00	\$-
Herrick Township	D&E	S-M	12/6/1989	\$29,150.00	\$29,150.00
Herrick Township	Construction	S-M	1/30/1991	\$239,314.00	\$130,613.00
New Albany Borough	Construction	W-M	7/17/2002	\$30,888.00	\$1,172,412.00
Sayre Borough	Construction	S-M	9/26/1990	\$2,561,000.00	\$500,000.00
Sayre Borough	Construction	F-M	11/10/1993	\$1,475,000.00	\$-
Smithfield Township Authority	D&E	S-MA	11/14/2001	\$203,660.00	\$-
Smithfield Township Authority	Construction	S-MA	11/20/2002	\$396,778.00	\$1,879,527.00
South Creek Township	Construction	S-M	7/21/2009	\$-	\$1,175,937.00
South Creek Township	D&E	S-M	11/9/2005	\$404,300.00	\$-
Standing Stone Township	Construction	NPS-M	7/21/2009	\$-	\$220,000.00
Standing Stone Township	Construction	NPS-M	7/21/2009	\$-	\$120,000.00
Terrace Hills Mobile Home Park	Construction	S-P	11/29/1995	\$65,000.00	\$-
Towanda Municipal Authority	Construction	S-MA	12/6/1989	\$2,795,000.00	\$500,000.00
Towanda Municipal Authority	Construction	W-MA	3/22/1995	\$517,150.00	\$-
Towanda Municipal Authority	Construction	W-MA	7/12/1995	\$796,300.00	\$-
Towanda Municipal Authority	Construction	S-MA	7/18/2006	\$3,800,950.00	\$-
Troy Borough	Construction	W-M	3/20/2002	\$1,528,048.00	\$467,540.00

Project	Purpose	Sewer/Water	Approved	Loan	Grant
Troy Township Sewer & Water Authority	Construction	S-MA	7/12/2000	\$468,004.00	\$341,414.0
Ulster Municipal Authority	Construction	W-MA	4/20/2009	\$2,066,757.00	\$1,524,243.0
				\$43,432,307.00	\$12,573,166.0
					\$56,005,473.0
BUCKS					
Aqua PA	Construction	W-P	3/24/1999	\$5,501,660.00	1
Aqua PA	Construction	W-P	7/17/2002	\$4,562,625.00	4
Aqua PA	Construction	W-P	1/26/2009	\$2,443,000.00	
Aqua PA	Construction	W-PIO	11/9/2010	\$9,955,500.00	
Bensalem Redevelopment, LP	Construction	S-P	11/17/2004	\$5,331,650.00	:
Bristol Township	Construction	S-M	10/27/2009	\$9,000,000.00	
Bristol Township Authority	Construction	S-MA	7/7/2004	\$5,500,000.00	:
Bucks County Conservation District	Construction	NPS-MA	4/20/2011	\$129,406.00	:
Bucks County Conservation District	Construction	NPS-MA	7/18/2012	\$157,627.00	\$122,078.0
Bucks County Water and Sewer Authority	Construction	S-M	12/6/1989	\$3,865,000.00	\$500,000.0
Chalfont Borough	Construction	W-M	3/24/1999	\$259,300.00	
Doylestown Commons Condo Authority	Construction	W-P	7/18/1990	\$14,049.00	
Dublin Borough	D&E	W-M	12/6/1989	\$54,000.00	\$30,000.0
Dublin Borough	Construction	S-M	11/9/2005	\$548,250.00	
Durham Village Residents Association	Construction	W-P	6/8/1988	\$30,000.00	
Greentop Park, Inc.	Construction	S-P	7/20/1994	\$264,500.00	
Hulmeville Municipal Authority	Construction	W-MA	9/26/1990	\$1,011,181.00	
Ivyland Borough	Construction	F-M	3/20/2002	\$187,771.00	
Langhorne Manor Borough	Construction	S-M	12/6/1989	\$3,400,000.00	\$500,000.0
Lower Bucks County Joint Municipal Authority	Construction	S-MA	3/24/1999	\$787,594.00	
Lower Bucks County Joint Municipal Authority	Construction	S-MA	3/22/2000	\$822,826.00	
Middletown Township	Construction	F-M	3/24/1999	\$542,500.00	
Morrisville Borough Municipal Authority	Construction	S-MA	4/24/1991	\$9,553,275.00	
Perkasie Borough Authority	Construction	W-MA	12/6/1989	\$720,000.00	
Quakertown Borough	Construction	S-M	5/7/2003	\$3,712,608.00	
Quakertown Borough	Construction	W-M	5/7/2003	\$5,974,300.00	
Richlandtown Borough	Construction	W-M	4/20/2009	\$884,324.00	
Sellersville Borough	Construction	F-M	7/12/1995	\$150,000.00	
Sellersville Borough	Construction	W-M	3/23/2005	\$1,453,000.00	
Sellersville Borough	Construction	W-M	4/20/2009	\$377,119.00	
Sellersville Borough	Construction	NPS-M	4/24/2013	\$157,245.00	\$157,245.0
Tinicum Township	Construction	NPS-M	7/21/2009	\$-	\$600,000.0
Warminster Township Municipal Authority	Construction	S-MA	3/20/1996	\$410,625.00	
West Rockhill Township	Construction	NPS-M	7/21/2009	\$-	\$51,075.0
-				\$77,760,935.00	\$1,960,398.0
					\$79,721,333.0
BUTLER					
Adams Township Municipal Water Authority	Construction	W-MA	10/4/2000	\$5,962,000.00	
Adams Township Municipal Water Authority	Construction	W-MA	1/23/2007	\$2,446,407.00	\$53,593.0
Bonnie Brook Homes, Inc.	Construction	S-P	7/12/2000	\$100,000.00	455,555.
Breakneck Creek Regional Authority	Construction	S-MA	4/24/1991	\$8,390,000.00	
Breakneck Creek Regional Authority	Construction	S-MA	4/24/1991	\$3,000,000.00	
Bruin Borough	D&E	W-M	7/20/1994	\$127,500.00	
Bruin Borough	Construction	W-M W-M	11/29/1995	\$922,613.00	\$175,000.0
Buffalo Township Municipal Authority	Construction	S-MA	8/22/1989	\$922,013.00	
	Construction	S-MA	0/22/1909	\$103,500.00	\$163,500.0

Construction S-MA 11/13/1996 \$10,171,920.00 Construction W-MA 11/18/1998 Construction S-MA

S-MA

W-MA

12/6/1989

4/24/1991

9/26/1990

\$1,053,882.00

\$554,911.00

\$283,675.00

\$888,561.00

\$-

\$-\$-

\$-

\$-

Construction

Construction

Buffalo Township Municipal Authority

Buffalo Township Municipal Authority

Buffalo Township Municipal Authority

Buffalo Township Municipal Authority

Butler Area Sewer Authority

Project	Purpose	Sewer/Water	Approved	Loan	Grant
Butler Area Sewer Authority	Construction	S-MA	7/6/2005	\$5,930,400.00	\$-
Butler Area Sewer Authority	Construction	S-MA	1/26/2009	\$7,301,800.00	\$-
Butler Area Sewer Authority	Construction	S-MA	3/23/2010	\$5,137,285.00	\$-
Butler Area Sewer Authority	Construction	S-MA	7/20/2010	\$13,087,500.00	\$-
Chicora Borough Sewer Authority	D&E	S-MA	7/20/1994	\$300,900.00	\$-
Connoquenessing Borough Authority	Construction	W-MA	7/15/1998	\$140,700.00	\$-
Connoquenessing Borough Authority	Construction	S-M	11/15/2000	\$1,000,739.00	\$451,121.00
Cranberry Township Municipal Sewer & Water Authority	Construction	W-MA	10/4/1988	\$444,000.00	\$-
E.J. Gulick Mobile Home Park	Construction	W-P	7/15/1998	\$60,000.00	\$-
Evans City Borough	Construction	W-M	12/7/1988	\$200,000.00	\$-
Evans City Borough	Construction	W-M	3/20/1996	\$708,000.00	\$-
Evans City Borough	Construction	W-M	11/19/1997	\$400,000.00	\$-
Evans City Borough	Construction	S-M	7/14/2008	\$1,929,200.00	\$-
Grove City Borough	Construction	S-M	4/14/2008	\$4,500,000.00	\$-
Harmony Borough Water Authority	Construction	W-MA	5/7/2003	\$140,000.00	\$-
Kennedy Mobile Home Park	Construction	W-P	7/17/2002	\$43,812.00	\$-
Mars Borough	Construction	W-M	7/14/1999	\$650,000.00	\$-
Middlesex Township	D&E	S-M	3/21/2001	\$804,000.00	\$-
Middlesex Township	Construction	S-M	5/7/2003	\$10,196,000.00	\$-
Municipal Auth. of Buffalo Twp., Butler County, Pa.	Construction	S-MA	7/18/2012	\$1,560,670.00	\$-
Pennsylvania American Water Company	Construction	W-P	10/4/2000	\$6,435,000.00	\$-
Petrolia Water and Sewer Authority	D&E	W-MA	4/4/1990	\$40,000.00	\$-
Petrolia Water and Sewer Authority	Construction	W-MA	10/4/1988	\$1,700,000.00	\$-
Port O' Call Recreation Club	Construction	S-P	3/24/1999	\$355,032.00	\$-
Prospect Borough	Construction	S-M	3/21/2001	\$575,000.00	\$575,000.00
Prospect Borough	Construction	S-M	4/25/2012	\$1,000,000.00	\$-
Saxonburg Area Authority	Construction	W-MA	11/30/1994	\$686,000.00	\$-
Saxonburg Area Authority	Construction	S-MA	3/23/2005	\$24,949,610.00	\$-
Winfield Township	Construction	S-M	11/9/2010	\$4,639,530.00	\$671,645.00
Zelienople Borough	Construction	W-M	7/17/1996	\$2,016,500.00	\$-
				\$130,996,647.00	\$2,089,859.00

CAMBRIA					
Adams Township Municipal Authority	Construction	S-MA	7/18/2001	\$400,143.00	\$-
Adams Township Municipal Authority	Construction	S-MA	3/20/2002	\$452,271.00	\$-
Adams Township Water Authority	Construction	W-M	10/26/2011	\$700,000.00	\$-
Adams Township Water Authority	Construction	W-MA	6/8/1988	\$400,000.00	\$-
Adams Township Water Authority	Construction	W-MA	3/24/2004	\$649,500.00	\$-
Blacklick Valley Municipal Authority	Construction	W-MA	10/22/2014	\$1,998,000.00	\$-
Blacklick Valley Municipal Authority	D&E	W-MA	8/22/1989	\$19,300.00	\$-
Blacklick Valley Municipal Authority	Construction	W-MA	4/4/1990	\$421,800.00	\$250,000.00
Blacklick Valley Municipal Authority	Construction	W-MA	7/15/1998	\$1,261,000.00	\$-
Blacklick Valley Municipal Authority	Construction	W-MA	7/17/2002	\$2,938,000.00	\$-
Borough of Westmont	Construction	S-M	1/15/2015	\$9,322,400.00	\$-
Borough of Westmont	Construction	S-M	4/22/2015	\$6,380,000.00	\$-
Brownstown Borough	Construction	S-M	1/25/2012	\$1,975,504.00	\$2,624,496.00
Cambria Somerset Authority	Construction	W-MA	3/21/2001	\$250,000.00	\$-
Cambria Somerset Authority	Construction	W-MA	7/17/2002	\$1,767,285.00	\$-
Cambria Township	Construction	F-M	3/20/2002	\$368,243.00	\$-
Cambria Township Sewer Authority	Construction	S-MA	10/30/1991	\$2,925,000.00	\$-
Cambria Township Sewer Authority	Construction	S-MA	7/7/2004	\$1,800,000.00	\$-
Cambria Township Sewer Authority	Construction	S-MA	7/14/2008	\$1,300,000.00	\$-
Carrolltown Borough Municipal Authority	Construction	W-MA	9/26/1990	\$1,141,545.00	\$-
Carrolltown Borough Municipal Authority	Construction	W-MA	11/19/1997	\$1,645,888.00	\$-
City of Johnstown	Construction	S-M	7/18/2012	\$10,898,000.00	\$-

Project	Purpose	Sewer/Water	Approved	Loan	Grant
City of Johnstown	Construction	S-M	4/24/2013	\$10,900,000.00	\$-
City of Johnstown	Construction	S-M	1/21/2014	\$10,900,000.00	\$-
City of Johnstown	Construction	S-M	7/22/2014	\$10,900,000.00	\$-
City of Johnstown	Construction	S-M	1/15/2015	\$10,900,000.00	\$-
City of Johnstown	Construction	S-M	4/22/2015	\$1,860,500.00	\$-
City of Johnstown	Construction	S-M	10/4/1988	\$29,500,000.00	\$500,000.00
City of Johnstown	Construction	S-M	11/9/2010	\$3,011,305.00	\$-
Cresson Borough	Construction	S-M	3/22/1995	\$531,500.00	\$-
Cresson Borough Municipal Authority	Construction	W-MA	3/22/1995	\$636,500.00	\$250,000.00
Cresson Borough Municipal Authority	Construction	S-MA	7/18/2001	\$3,323,745.00	\$576,255.00
Cresson Borough Municipal Authority	Construction	W-MA	10/23/2007	\$2,370,000.00	\$-
Cresson Borough Municipal Authority	Construction	S-MA	4/20/2009	\$1,270,973.00	\$2,299,780.00
Cresson Borough Municipal Authority	Construction	S-MA	7/21/2009	\$-	\$4,399,000.00
Cresson Township Municipal Authority	Construction	W-MA	4/14/2008	\$800,000.00	\$-
Cresson Township Municipal Authority	Construction	W-MA	4/24/2013	\$1,335,000.00	\$-
Cresson Township Municipal Authority	Construction	W-MA	10/23/2012	\$602,321.00	\$897,679.00
Croyle Township Water Authority	Construction	W-MA	5/24/2006	\$418,800.00	\$-
Daisytown Borough	Construction	S-M	8/22/1989	\$685,568.00	\$173,278.00
Dale Borough	Construction	S-M	4/20/2009	\$660,000.00	\$5,275,000.00
East Carroll Township	Construction	S-M	10/4/2000	\$167,890.00	\$340,410.00
East Conemaugh Borough	Construction	S-M	7/21/2009	\$1,030,623.00	\$5,369,377.00
East Taylor Municipal Authority	Construction	W-MA	3/25/1998	\$790,000.00	\$-
Ebensburg Borough Municipal Authority	Construction	S-MA	12/6/1989	\$4,400,000.00	\$-
Ebensburg Borough Municipal Authority	Construction	W-MA	11/10/1993	\$320,000.00	\$-
Ebensburg Borough Municipal Authority	Construction	W-MA	11/19/2003	\$4,300,000.00	\$-
Ebensburg Borough Municipal Authority	Construction	S-MA	7/18/2006	\$2,300,000.00	\$-
Ebensburg Borough Municipal Authority	Construction	S-MA	10/23/2007	\$900,000.00	\$-
Ebensburg Borough Municipal Authority	Construction	W-MA	4/25/2012	\$5,050,000.00	\$-
Ferndale Borough	Construction	S-M	7/20/2010	\$2,787,990.00	\$-
Forest Hills Municipal Authority	D&E	S-MA	7/18/1990	\$81,284.00	\$-
Forest Hills Municipal Authority	Construction	S-MA	10/30/1991	\$1,149,716.00	\$500,000.00
Forest Hills Municipal Authority	D&E	S-MA	3/22/1995	\$350,000.00	\$-
Forest Hills Municipal Authority	Construction	S-MA	7/16/1997	\$19,650,000.00	\$-
Franklin Borough	Construction	S-M	4/20/2011	\$65,045.00	\$2,819,955.00
Gallitzin Borough	Construction	W-M	8/22/1989	\$2,250,000.00	\$250,000.00
Gallitzin Borough Sewer and Disposal Authority	Construction	S-MA	10/22/2014	\$11,939,936.00	\$5,351,064.00
Gallitzin Water Authority	Construction	W-MA	7/18/2001	\$2,929,094.00	\$1,570,906.00
Glendale Valley Municipal Authority	Construction	W-MA	4/25/2012	\$850,000.00	\$-
Glendale Valley Municipal Authority	Construction	S-MA	4/22/2014	\$695,400.00	\$524,600.00
Glendale Valley Municipal Authority	Construction	W-MA	4/22/2014	\$-	\$1,290,000.00
Greater Johnstown Water Authority	Construction	W-MA	7/18/1990	\$4,740,000.00	\$250,000.00
Greater Johnstown Water Authority	Construction	W-MA	1/30/1991	\$8,115,000.00	\$-
Greater Johnstown Water Authority	Construction	W-MA	11/12/1992	\$5,500,000.00	\$-
Greater Johnstown Water Authority	Construction	W-MA	11/18/1998	\$4,073,563.00	\$-
Greater Johnstown Water Authority	Construction	W-MA	11/14/2001	\$5,998,500.00	\$-
Greater Johnstown Water Authority	Construction	W-MA	7/20/2010	\$9,815,750.00	\$-
Hastings Area Sewer Authority	Construction	S-MA	7/14/1999	\$3,852,147.00	\$250,000.00
Hastings Municipal Authority	Construction	W-MA	3/20/1996	\$1,301,000.00	\$-
Hastings Municipal Authority	Construction	W-MA	7/22/2014	\$3,879,859.00	\$1,353,305.00
Highland Sewer and Water Authority	Construction	W-MA	7/18/1990	\$1,582,520.00	\$-
Highland Sewer and Water Authority	Construction	W-MA	7/17/2002	\$1,436,374.00	\$1,063,626.00
Highridge Water Authority	Construction	W-MA	7/21/2009	\$2,439,315.00	\$-
Indiana County Municipal Services Authority	Construction	S-MA	3/24/2004	\$1,757,800.00	\$1,757,800.00
Jackson East Taylor Sewer Authority	D&E	S-MA	7/21/1993	\$350,000.00	\$-
Jackson East Taylor Sewer Authority	Construction	S-MA	3/22/1995	\$10,087,365.00	\$-
Jackson East Taylor Sewer Authority	Construction	S-MA	11/13/1996	\$12,701,365.00	\$-

Project	Purpose	Sewer/Water	Approved	Loan	Grant
Jackson East Taylor Sewer Authority	Construction	S-MA	4/14/2008	\$3,447,747.00	\$632,253.00
Jackson Township Water Authority	Construction	W-MA	10/4/1988	\$2,500,000.00	\$-
Jackson Township Water Authority	Construction	W-MA	3/22/2000	\$2,256,669.00	\$-
Jackson Township Water Authority	Construction	W-MA	7/21/2009	\$1,700,000.00	\$-
Johnstown Redevelopment Authority	Construction	S-MA	4/22/2015	\$6,717,000.00	\$-
Johnstown Redevelopment Authority	Construction	S-MA	7/18/2012	\$9,052,570.00	\$-
Johnstown Redevelopment Authority	Construction	S-MA	7/16/2013	\$2,480,500.00	\$-
Johnstown Redevelopment Authority	Construction	S-MA	11/9/2010	\$9,557,000.00	\$-
Lilly Borough	Construction	W-M	10/23/2007	\$895,000.00	\$-
Lilly Borough	D&E	W-M	8/22/1989	\$70,800.00	\$-
Lilly Borough	Construction	W-M	11/12/1992	\$929,200.00	\$-
Lilly Borough Sewer Authority	Construction	S-MA	11/12/1992	\$3,395,000.00	\$- \$-
Loretto Borough	Construction	W-M	5/24/2006	\$564,927.00	\$450,073.00
-					
Loretto Borough	Construction Construction	S-M	7/18/2006	\$375,000.00	\$-
Lower Yoder Township	Construction	F-M	3/23/1994	\$329,052.00	\$- \$-
Nanty Glo Sanitary Sewer Authority		S-MA	3/24/1999	\$1,283,750.00	
Nanty Glo Sanitary Sewer Authority	Construction	S-MA	3/22/2006	\$1,237,543.00	\$1,369,457.00
Nanty Glo Water Authority	Construction	W-MA	3/15/1989	\$3,500,000.00	\$-
Nanty Glo Water Authority	Construction	W-MA	3/23/2010	\$3,988,204.00	\$-
Northern Cambria Municipal Authority	Construction	W-MA	11/19/2003	\$8,500,000.00	\$-
Northern Cambria Municipal Authority	Construction	W-MA	7/6/2005	\$382,000.00	\$-
Northern Cambria Municipal Authority	Construction	W-MA	10/23/2013	\$3,458,776.00	\$-
Patton Borough	Construction	W-M	10/4/1988	\$75,000.00	\$75,000.00
Patton Borough	Construction	W-M	3/15/1989	\$241,500.00	\$241,500.00
Patton Municipal Authority	Construction	S-MA	11/20/2002	\$3,277,900.00	\$1,000,000.00
Patton Municipal Authority	Construction	W-MA	11/19/2003	\$2,760,000.00	\$-
Patton Municipal Authority	Construction	W-MA	10/22/2014	\$1,783,150.00	\$716,850.00
Pegasus Sewer Authority	Construction	S-MA	7/16/1997	\$3,260,000.00	\$-
Portage Area Sewer Authority	Construction	S-MA	3/20/1996	\$1,579,654.00	\$-
Portage Area Sewer Authority	Construction	S-MA	7/18/2001	\$975,250.00	\$-
Portage Area Sewer Authority	Construction	S-MA	7/17/2007	\$9,826,500.00	\$-
Portage Area Sewer Authority	Construction	S-MA	1/15/2015	\$5,090,484.00	\$3,082,716.00
Portage Borough Municipal Authority	Construction	W-MA	6/8/1988	\$2,742,496.00	\$-
Portage Borough Municipal Authority	Construction	W-MA	3/22/2000	\$1,500,000.00	\$-
Portage Borough Municipal Authority	Construction	W-MA	3/24/2004	\$750,000.00	\$-
RJ Davis Farm	Construction	NPS-PNIO	7/22/2014	\$-	\$100,000.00
Reade Township Municipal Authority	D&E	W-MA	9/26/1990	\$281,540.00	\$-
Saint Francis College	D&E	W-P	7/18/1990	\$120,420.00	\$-
Saint Francis College	Construction	W-P	3/25/1998	\$307,850.00	\$-
Saint Francis College	Construction	W-P	3/25/1998	\$2,194,897.00	\$-
Sankertown Sewer Authority	Construction	S-MA	3/21/2001	\$762,387.00	\$762,387.00
Southwestern Cambria County Water Authority	Construction	W-MA	10/4/1988	\$395,500.00	\$-
Spangler Municipal Authority	Construction	W-MA	7/18/2006	\$2,714,533.00	\$585,467.00
Stonycreek Township	Construction	S-M	11/17/2004	\$875,000.00	\$-
Stonycreek Township	Construction	S-M	10/22/2014	\$8,813,670.09	\$4,106,329.91
Upper Yoder Township Authority	Construction	S-MA	11/10/1993	\$226,670.00	\$-
Upper Yoder Township Authority	Construction	S-MA	3/22/2000	\$800,000.00	\$-
Upper Yoder Township Authority	Construction	S-MA	4/22/2014	\$7,831,615.00	\$668,385.00
West Branch Sewer Authority	D&E	S-MA	7/8/1992	\$350,000.00	\$-
West Carroll Township Water and Sewer Authority	Construction	W-M	8/22/1989	\$896,550.00	\$-
Westmont Borough	Construction	S-M	11/15/2000	\$666,500.00	\$-
Westmont Borough	Construction		11/15/2000	\$231,000.00	-\$-
westillolle Dolough	CONSTRUCTION	1-11	11/13/2000		
				\$439,388,431.09	\$53,726,948.91 \$603,115,380,00
					\$493,115,380.00
CAMERON					

W-P 7/20/1994

\$2,104,100.00

Construction

Project	Purpose	Sewer/Water	Approved	Loan	Grant
Emporium Water Company	D&E	W-P	11/9/2005	\$305,780.00	\$-
Emporium Water Company	Construction	W-PIO	10/23/2013	\$2,500,000.00	\$
Mid-Cameron Authority	Construction	S-MA	7/7/2004	\$8,111,500.00	\$
Mid-Cameron Authority	Construction	S-MA	3/22/2006	\$4,405,085.00	\$2,636,615.0
				\$17,426,465.00	\$2,636,615.00
					\$20,063,080.00
CARBON					
Banks Township Municipal Authority	D&E	S-MA	3/22/2000	\$160,000.00	\$
Banks Township Municipal Authority	Construction	S-MA	11/14/2001	\$1,825,336.00	\$193,436.0
Bowmanstown Borough	D&E	S-M	4/22/1992	\$126,000.00	\$
Bowmanstown Borough Authority	Construction	W-MA	3/21/2001	\$950,188.00	\$349,812.0
Central Carbon Municipal Authority	Construction	S-MA	11/17/1999	\$16,234,562.00	\$
East Penn Township	Construction	S-M	4/20/2009	\$36,000.00	\$3,773,800.0
East Side Borough	Construction	S-M	3/24/1999	\$512,050.00	\$
East Side Borough	Construction	S-M	3/24/1999	\$267,900.00	\$175,000.0
Franklin Township	Construction	S-M	11/17/1999	\$1,556,250.00	\$
Franklin Township	Construction	S-M	11/17/1999	\$2,603,729.00	\$250,000.0
Jim Thorpe Borough	Construction	W-M	10/4/1988	\$1,734,225.00	\$
Jim Thorpe Borough	Construction	S-M	3/20/1996	\$1,041,300.00	\$
Jim Thorpe Borough	Construction	W-M	3/20/1996	\$617,300.00	\$
Jim Thorpe Borough	Construction	W-M	7/16/1997	\$1,594,590.00	\$
Jim Thorpe Borough	Construction	S-M	7/18/2001	\$2,242,100.00	\$
Jim Thorpe Borough	Construction	S-M	7/18/2001	\$185,000.00	9
Jim Thorpe Borough	Construction	W-M	3/23/2005	\$5,034,400.00	9
Jim Thorpe Borough	Construction	S-M	1/22/2008	\$1,700,950.00	\$
Jim Thorpe Borough	Construction	W-M	7/21/2009	\$-	\$1,470,000.0
Kidder Township	Construction	S-M	3/20/2002	\$11,000,000.00	\$
Kline Banks McAdoo Regional Authority	D&E	S-MA	7/12/2000	\$294,000.00	\$
Kline Banks McAdoo Regional Authority	Construction	S-MA	7/18/2001	\$4,245,000.00	\$
Kline Township Municipal Authority	Construction	W-MA	7/18/2001	\$4,245,000.00	\$
Kline Township Municipal Authority	Construction	S-MA	11/14/2001	\$4,015,090.00	\$296,810.0
Lansford Borough	Construction	F-M	11/29/1995	\$604,290.00	1
Lansford-Coaldale Joint Water Authority	D&E	W-MA	11/10/1993	\$350,000.00	9
Lansford-Coaldale Joint Water Authority	Construction	W-MA	3/22/1995	\$3,349,930.00	5
Lansford-Coaldale Joint Water Authority	Construction	W-MA	7/21/2009	\$2,101,267.00	4
Lehighton Sewage Authority	Construction	S-M	3/22/2000	\$1,750,000.00	5
Lehighton Water Authority	Construction	W-MA	11/12/1992	\$4,745,340.00	9
Lehighton Water Authority	Construction		11/10/1993	\$1,430,320.00	5
Lehighton Water Authority	Construction	W-MA	11/19/1997	\$2,157,871.00	4
Little Washington Wastewater Company	Construction		3/24/1999	\$3,251,000.00	\$
Mahoning Township Municipal Authority	Construction	S-MA	11/17/1999	\$1,037,500.00	4
Mahoning Township Municipal Authority	Construction		11/17/1999	\$2,088,000.00	\$250,000.0
Meadowcrest Estates, Inc.	Construction	W-P	4/22/1992	\$39,000.00	\$39,000.0
Nesquehoning Borough	Construction		1/30/1991	\$5,184,725.00	4
Nesquehoning Borough Authority	Construction	W-MA	7/20/1994	\$3,864,000.00	9
Weatherly Municipal Authority	Construction	W-MA	7/18/1990	\$62,719.00	\$62,719.0
Weatherly Municipal Authority	Construction	S-MA	11/10/1993	\$2,284,500.00	40-,0-200
Weissport Municipal Authority	Construction		3/22/2000	\$20,754.00	\$1,000,000.0
F F we received	Construction		-,, 2000	\$96,542,186.00	\$7,860,577.0
					\$104,402,763.0
CENTRE					
Aaronsburg Water Pipes, Inc.	Construction	W-P	3/22/2000	\$778,050.00	1
Boggs Township	Construction	W-M	3/24/1999	\$710,000.00	\$
Centre County Conservation District	Construction	NPS-MA	4/25/2012	\$-	\$431,465.0
Centre County Conservation District	Construction	NPS-MA	4/25/2012	\$-	\$636,842.0

Project	Purpose	Sewer/Water	Approved	Loan	Grant
Centre County Conservation District	Construction	NPS-MA	4/25/2012	\$-	\$486,577.00
Centre County Conservation District	Construction	NPS-MA	4/25/2012	\$-	\$638,697.00
Centre Hall Potter Sewer Authority	Construction	S-MA	7/12/1995	\$4,844,620.00	\$-
Ferguson Township Authority	Construction	S-MA	4/4/1990	\$1,301,800.00	\$-
Gregg Township Sewer Authority	D&E	S-MA	9/26/1990	\$142,178.00	\$-
Gregg Township Water Authority	Construction	W-MA	4/17/2007	\$1,755,000.00	\$-
Gregg Township Water Authority	Construction	W-MA	10/23/2007	\$1,654,364.00	\$100,636.00
Haines-Woodward Municipal Authority	Construction	W-MA	4/14/2008	\$536,188.00	\$143,812.00
Howard Borough Council	Construction	W-M	11/12/1992	\$441,873.00	\$-
Huston Township Authority	D&E	S-MA	3/21/2001	\$172,650.00	\$-
Huston Township Authority	Construction	S-MA	5/7/2003	\$469,723.00	\$1,723,627.00
Lemont Water Company	Construction	W-P	3/15/1989	\$1,035,200.00	\$-
Lock Haven City	Construction	S-M	7/17/2002	\$2,638,730.00	\$-
Madisonburg Water Works	Construction	W-P	10/23/2007	\$624,954.00	\$125,046.00
Mid-Centre County Authority	Construction	S-MA	7/18/2001	\$6,700,000.00	\$-
Millheim Borough	Construction	W-M	1/25/2012	\$240,016.00	\$1,638,984.00
Mountaintop Area Municipal Authority	D&E	S-MA	7/8/1992	\$350,000.00	\$-
Mountaintop Area Municipal Authority	Construction	S-MA	3/23/1994	\$6,359,810.00	\$250,000.00
Nittany Water Company	Construction	W-P	4/22/1992	\$358,487.00	\$-
Penn Township	D&E	S-M	3/20/2002	\$117,000.00	\$-
Penn Township	Construction	S-M	3/24/2004	\$474,506.00	\$872,044.00
Pennsylvania American Water Company	Construction	W-P	3/21/2001	\$6,650,000.00	\$-
Philipsburg Borough	Construction	S-M	3/20/2002	\$1,030,980.00	\$-
Philipsburg Borough	Construction	S-M	5/24/2006	\$2,100,000.00	\$-
Philipsburg Borough	Construction	S-M	4/14/2008	\$6,048,629.00	\$4,925,508.00
Philipsburg Borough	Construction	S-M	7/14/2008	\$6,385,468.00	\$-
Port Matilda Borough Authority	Construction	S-MA	8/22/1989	\$545,800.00	\$500,000.00
Port Matilda Borough Authority	Construction	S-MA	7/20/2010	\$-	\$1,500,000.00
Potter Township (Centre County)	Construction	S-M	7/20/2010	\$423,661.00	\$-
Rush Township	Construction	S-M	8/22/1989	\$194,000.00	\$-
Rush Township	Construction	W-M	11/20/2002	\$-	\$526,763.00
Rush Township	Construction	S-M	3/24/2004	\$1,414,400.00	\$-
Rush Township	Construction	S-M	4/17/2007	\$1,891,650.00	\$-
South Philipsburg Borough	D&E	S-M	3/24/1993	\$100,600.00	\$-
Spring Township Authority	Construction	W-MA	11/19/2003	\$2,305,355.00	\$-
Spring-Benner-Walker Joint Authority	Construction	S-MA	7/18/1990	\$1,483,034.00	\$-
Spring-Benner-Walker Joint Authority	Construction	S-MA	3/24/1999	\$4,192,879.00	\$-
Walker Township Water Association	Construction	W-P	8/22/1989	\$409,000.00	\$-
				\$66,880,605.00	\$14,500,001.00

\$81,380,606.00

					+//
CHESTER					
Aqua PA	Construction	W-P	3/22/2000	\$415,250.00	\$-
Aqua PA	Construction	W-P	3/22/2000	\$791,483.00	\$-
Aqua PA	Construction	W-P	7/12/2000	\$920,802.00	\$-
Aqua PA	Construction	W-P	7/12/2000	\$1,174,916.00	\$-
Aqua PA	Construction	W-P	11/15/2000	\$1,395,973.00	\$-
Aqua PA	Construction	W-P	11/14/2001	\$9,582,806.00	\$-
Aqua PA	Construction	W-P	1/25/2006	\$2,225,000.00	\$-
Avondale Borough	Construction	W-M	3/21/2001	\$89,485.00	\$-
Avondale Borough	Construction	S-M	7/23/2003	\$4,480,000.00	\$-
Chester County Conservation District	Construction	NPS-MA	7/21/2009	\$-	\$1,832,839.00
Chester County Conservation District	Construction	NPS-MA	7/21/2009	\$-	\$339,245.00
Chester County Conservation District	Construction	NPS-MA	11/9/2010	\$-	\$1,001,843.00
Chester County Conservation District	Construction	NPS-MA	1/25/2012	\$-	\$1,274,595.00
Chester County Conservation District	Construction	NPS-MA	10/23/2012	\$100,287.00	\$-
Chester County Conservation District	Construction	NPS-MA	10/23/2012	\$95,572.00	\$22,509.00

Project	Purpose	Sewer/Water	Approved	Loan	Grant
Chester County Conservation District	Construction	NPS-MA	10/23/2012	\$186,095.00	\$-
Chester County Conservation District	Construction	NPS-MA	10/23/2012	\$1,522,052.00	\$-
Chester County Conservation District	Construction	NPS-MA	4/20/2011	\$-	\$1,505,664.00
Coatesville City Authority	Construction	S-MA	3/22/1995	\$1,935,663.00	\$-
Delaware Valley Regional Planning Commission	Construction	NPS-MA	10/23/2012	\$154,188.00	\$-
Dilworthtown Partners, LLC	Construction	S-P	11/20/2002	\$619,000.00	\$-
Downingtown Municipal Water Authority	Construction	W-MA	7/8/1992	\$4,189,500.00	\$-
East Vincent Municipal Authority	D&E	S-MA	11/12/1992	\$350,000.00	\$-
East Vincent Municipal Authority	Construction	S-MA	11/10/1993	\$3,775,200.00	\$-
Franklin Water Company	Construction	W-P	12/7/1988	\$106,050.00	\$-
Historic Yellow Springs, Inc.	Construction	S-P	7/14/1999	\$99,985.00	\$-
Kennett Square Borough	Construction	W-M	7/17/1996	\$500,000.00	\$-
Malvern Hill Associates, LP	Construction	S-P	1/22/2008	\$11,000,000.00	\$-
New Garden Township Sewer Authority	Construction	S-MA	4/4/1990	\$1,078,000.00	\$-
North Coventry Municipal Authority	Construction	S-MA	11/19/1997	\$5,407,585.00	\$-
Oxford Area Sewer Authority	Construction	S-MA S-M	10/27/2009	\$4,339,073.00	\$-
Oxford Borough	Construction	W-M	11/29/1995	\$2,255,000.00	\$-
Pennsylvania American Water Company	Construction	W-PIO	3/23/2010	\$9,936,500.00	\$-
Phoenixville Borough	Construction	W-FIO W-M			3- \$-
Poe's Mobile Home Park	Construction	S-P	8/22/1989	\$5,253,027.00	\$- \$-
South Coatesville Borough	Construction		3/24/1999	\$111,500.00	5- \$-
•	Construction	S-M	7/15/1998	\$2,238,000.00	3- \$-
Thomas L. Frederick dba The Coventry Trammel Crow Northeast Metro, Inc.		S-P	3/21/2001	\$51,201.00	\$- \$-
· ·	Construction	S-P	3/20/2002	\$1,493,763.00	
Trammel Crow Northeast Metro, Inc.	Construction	W-P	3/20/2002	\$912,500.00	\$-
Tredyffrin Township	Construction	NPS-M	7/21/2009	\$-	\$523,974.00
West Dairies, Inc.	Construction	S-P	9/26/1990	\$257,389.00	\$-
				\$79,042,845.00	\$6,500,669.00 \$85,543,514.00
					JOJ, JTJ, JIT.00
CLARION					
CLARION Armstrong Conservation District	Construction	NPS-PNIO	4/25/2012	\$-	
	Construction Construction	NPS-PNIO S-MA	4/25/2012 10/22/2014	\$- \$1,712,050.52	\$1,870,671.00 \$787,949.48
Armstrong Conservation District Beaver Township Sewage Authori		S-MA	10/22/2014	\$1,712,050.52	\$1,870,671.00 \$787,949.48
Armstrong Conservation District Beaver Township Sewage Authori Beaver Township Sewage Authori	Construction	S-MA S-MA	10/22/2014 1/15/2015	\$1,712,050.52 \$274,154.00	\$1,870,671.00
Armstrong Conservation District Beaver Township Sewage Authori Beaver Township Sewage Authori Clarion Area Authority	Construction Construction	S-MA	10/22/2014 1/15/2015 4/22/1992	\$1,712,050.52 \$274,154.00 \$784,780.00	\$1,870,671.00 \$787,949.48 \$2,225,846.00 \$-
Armstrong Conservation District Beaver Township Sewage Authori Beaver Township Sewage Authori	Construction Construction Construction	S-MA S-MA S-MA	10/22/2014 1/15/2015 4/22/1992 4/24/1991	\$1,712,050.52 \$274,154.00 \$784,780.00 \$433,974.00	\$1,870,671.00 \$787,949.48 \$2,225,846.00
Armstrong Conservation District Beaver Township Sewage Authori Beaver Township Sewage Authori Clarion Area Authority Clarion Township General Authority East Brady Borough	Construction Construction Construction Construction	S-MA S-MA S-MA W-MA	10/22/2014 1/15/2015 4/22/1992 4/24/1991 7/17/2002	\$1,712,050.52 \$274,154.00 \$784,780.00	\$1,870,671.00 \$787,949.48 \$2,225,846.00 \$- \$- \$-
Armstrong Conservation District Beaver Township Sewage Authori Beaver Township Sewage Authori Clarion Area Authority Clarion Township General Authority East Brady Borough East Brady Borough	Construction Construction Construction Construction	S-MA S-MA S-MA W-MA S-M	10/22/2014 1/15/2015 4/22/1992 4/24/1991 7/17/2002 4/20/2011	\$1,712,050.52 \$274,154.00 \$784,780.00 \$433,974.00 \$451,500.00 \$-	\$1,870,671.00 \$787,949.48 \$2,225,846.00 \$- \$- \$- \$- \$3,510,135.00
Armstrong Conservation District Beaver Township Sewage Authori Beaver Township Sewage Authori Clarion Area Authority Clarion Township General Authority East Brady Borough East Brady Borough Foxburg Area Water and Sewer Authority	Construction Construction Construction Construction Construction Construction	S-MA S-MA S-MA W-MA S-M S-M S-MA	10/22/2014 1/15/2015 4/22/1992 4/24/1991 7/17/2002 4/20/2011 4/22/1992	\$1,712,050.52 \$274,154.00 \$784,780.00 \$433,974.00 \$451,500.00 \$- \$150,000.00	\$1,870,671.00 \$787,949.48 \$2,225,846.00 \$- \$- \$-
Armstrong Conservation District Beaver Township Sewage Authori Beaver Township Sewage Authori Clarion Area Authority Clarion Township General Authority East Brady Borough East Brady Borough Foxburg Area Water and Sewer Authority Foxburg Area Water and Sewer Authority	Construction Construction Construction Construction Construction Construction Construction	S-MA S-MA W-MA S-M S-M S-MA S-MA	10/22/2014 1/15/2015 4/22/1992 4/24/1991 7/17/2002 4/20/2011 4/22/1992 7/7/2004	\$1,712,050.52 \$274,154.00 \$784,780.00 \$433,974.00 \$451,500.00 \$- \$150,000.00 \$241,800.00	\$1,870,671.00 \$787,949.48 \$2,225,846.00 \$- \$- \$- \$3,510,135.00 \$- \$- \$-
Armstrong Conservation District Beaver Township Sewage Authori Beaver Township Sewage Authori Clarion Area Authority Clarion Township General Authority East Brady Borough East Brady Borough Foxburg Area Water and Sewer Authority Foxburg Area Water and Sewer Authority Foxburg Area Water and Sewer Authority	Construction Construction Construction Construction Construction Construction Construction Construction	S-MA S-MA W-MA S-M S-M S-MA S-MA S-MA	10/22/2014 1/15/2015 4/22/1992 4/24/1991 7/17/2002 4/20/2011 4/22/1992 7/7/2004 7/21/2009	\$1,712,050.52 \$274,154.00 \$784,780.00 \$433,974.00 \$451,500.00 \$- \$150,000.00 \$241,800.00 \$-	\$1,870,671.00 \$787,949.48 \$2,225,846.00 \$- \$- \$- \$3,510,135.00 \$- \$- \$2,200,000.00
Armstrong Conservation District Beaver Township Sewage Authori Beaver Township Sewage Authori Clarion Area Authority Clarion Township General Authority East Brady Borough East Brady Borough Foxburg Area Water and Sewer Authority Foxburg Area Water and Sewer Authority Foxburg Area Water and Sewer Authority Hawthorn Redbank Redbank Municipal Authority	Construction Construction Construction Construction Construction Construction Construction Construction Construction	S-MA S-MA W-MA S-M S-M S-MA S-MA S-MA S-MA W-MA	10/22/2014 1/15/2015 4/22/1992 4/24/1991 7/17/2002 4/20/2011 4/22/1992 7/7/2004 7/21/2009 4/22/2015	\$1,712,050.52 \$274,154.00 \$784,780.00 \$433,974.00 \$451,500.00 \$- \$150,000.00 \$241,800.00 \$- \$1,184,254.00	\$1,870,671.00 \$787,949.48 \$2,225,846.00 \$- \$- \$3,510,135.00 \$- \$2,200,000.00 \$2,835,596.00
Armstrong Conservation DistrictBeaver Township Sewage AuthoriBeaver Township Sewage AuthoriClarion Area AuthorityClarion Township General AuthorityEast Brady BoroughEast Brady BoroughFoxburg Area Water and Sewer AuthorityFoxburg Area Water and Sewer AuthorityFoxburg Area Water and Sewer AuthorityHawthorn Redbank Redbank Municipal Authority	Construction Construction Construction Construction Construction Construction Construction Construction Construction Construction	S-MA S-MA W-MA S-M S-M S-MA S-MA S-MA S-MA W-MA	10/22/2014 1/15/2015 4/22/1992 4/24/1991 7/17/2002 4/20/2011 4/22/1992 7/7/2004 7/21/2009 4/22/2015 4/20/2009	\$1,712,050.52 \$274,154.00 \$784,780.00 \$433,974.00 \$451,500.00 \$150,000.00 \$241,800.00 \$241,800.00 \$1,184,254.00 \$1,069,359.00	\$1,870,671.00 \$787,949.48 \$2,225,846.00 \$- \$- \$- \$3,510,135.00 \$- \$2,200,000.00 \$2,835,596.00 \$1,388,846.00
Armstrong Conservation DistrictBeaver Township Sewage AuthoriBeaver Township Sewage AuthoriClarion Area AuthorityClarion Township General AuthorityEast Brady BoroughEast Brady BoroughFoxburg Area Water and Sewer AuthorityFoxburg Area Water and Sewer AuthorityFoxburg Area Water and Sewer AuthorityHawthorn Redbank Redbank Municipal AuthorityHawthorn Redbank Redbank Municipal AuthorityHawthorn Redbank Redbank Municipal Authority	Construction Construction Construction Construction Construction Construction Construction Construction Construction Construction Construction	S-MA S-MA W-MA S-M S-M S-MA S-MA S-MA W-MA W-MA S-MA	10/22/2014 1/15/2015 4/22/1992 4/24/1991 7/17/2002 4/20/2011 4/22/1992 7/7/2004 7/21/2009 4/22/2015 4/20/2009 4/24/2013	\$1,712,050.52 \$274,154.00 \$784,780.00 \$433,974.00 \$451,500.00 \$150,000.00 \$241,800.00 \$241,800.00 \$1,184,254.00 \$1,069,359.00 \$5,317,558.00	\$1,870,671.00 \$787,949.48 \$2,225,846.00 \$- \$- \$- \$3,510,135.00 \$- \$2,835,596.00 \$1,388,846.00 \$1,748,422.00
Armstrong Conservation DistrictBeaver Township Sewage AuthoriBeaver Township Sewage AuthoriClarion Area AuthorityClarion Township General AuthorityEast Brady BoroughEast Brady BoroughFoxburg Area Water and Sewer AuthorityFoxburg Area Water and Sewer AuthorityFoxburg Area Water and Sewer AuthorityHawthorn Redbank Redbank Municipal Authority	 Construction 	S-MA S-MA W-MA S-M S-M S-MA S-MA S-MA W-MA W-MA W-MA S-MA S-MA S-MA	10/22/2014 1/15/2015 4/22/1992 4/24/1991 7/17/2002 4/20/2011 4/22/1992 7/7/2004 7/21/2009 4/22/2015 4/20/2009 4/24/2013 10/23/2013	\$1,712,050.52 \$274,154.00 \$784,780.00 \$433,974.00 \$451,500.00 \$150,000.00 \$241,800.00 \$1,184,254.00 \$1,069,359.00 \$5,317,558.00 \$739,251.00	\$1,870,671.00 \$787,949.48 \$2,225,846.00 \$- \$- \$- \$3,510,135.00 \$- \$2,200,000.00 \$2,835,596.00 \$1,388,846.00 \$1,748,422.00 \$2,642,499.00
Armstrong Conservation DistrictBeaver Township Sewage AuthoriBeaver Township Sewage AuthoriClarion Area AuthorityClarion Township General AuthorityEast Brady BoroughEast Brady BoroughFoxburg Area Water and Sewer AuthorityFoxburg Area Water and Sewer AuthorityFoxburg Area Water and Sewer AuthorityHawthorn Redbank Redbank Municipal Authority	 Construction 	S-MA S-MA W-MA S-M S-M S-MA S-MA S-MA W-MA W-MA S-MA S-MA S-MA S-MA	10/22/2014 1/15/2015 4/22/1992 4/24/1991 7/17/2002 4/20/2011 4/22/1992 7/7/2004 7/21/2009 4/22/2015 4/20/2009 4/24/2013 10/23/2013 4/22/2014	\$1,712,050.52 \$274,154.00 \$784,780.00 \$433,974.00 \$451,500.00 \$150,000.00 \$241,800.00 \$241,800.00 \$1,184,254.00 \$1,069,359.00 \$5,317,558.00 \$739,251.00 \$1,905,795.00	\$1,870,671.00 \$787,949.48 \$2,225,846.00 \$- \$- \$- \$3,510,135.00 \$- \$2,200,000.00 \$2,835,596.00 \$1,388,846.00 \$1,748,422.00 \$2,642,499.00 \$1,437,705.00
Armstrong Conservation DistrictBeaver Township Sewage AuthoriBeaver Township Sewage AuthoriClarion Area AuthorityClarion Township General AuthorityEast Brady BoroughEast Brady BoroughFoxburg Area Water and Sewer AuthorityFoxburg Area Water and Sewer AuthorityFoxburg Area Water and Sewer AuthorityHawthorn Redbank Redbank Municipal Authority	 Construction 	S-MA S-MA W-MA S-M S-M S-MA S-MA S-MA W-MA W-MA S-MA S-MA S-MA S-MA S-MA W-M	10/22/2014 1/15/2015 4/22/1992 4/24/1991 7/17/2002 4/20/2011 4/22/1992 7/7/2004 7/21/2009 4/22/2015 4/20/2009 4/24/2013 10/23/2013 4/22/2014 7/20/1994	\$1,712,050.52 \$274,154.00 \$784,780.00 \$433,974.00 \$451,500.00 \$150,000.00 \$241,800.00 \$241,800.00 \$1,184,254.00 \$1,069,359.00 \$5,317,558.00 \$739,251.00 \$1,905,795.00	\$1,870,671.00 \$787,949.48 \$2,225,846.00 \$- \$- \$- \$3,510,135.00 \$- \$- \$2,200,000.00 \$2,835,596.00 \$1,388,846.00 \$1,748,422.00 \$1,748,422.00 \$2,642,499.00 \$1,437,705.00 \$-
Armstrong Conservation DistrictBeaver Township Sewage AuthoriBeaver Township Sewage AuthoriClarion Area AuthorityClarion Township General AuthorityEast Brady BoroughEast Brady BoroughFoxburg Area Water and Sewer AuthorityFoxburg Area Water and Sewer AuthorityFoxburg Area Water and Sewer AuthorityHawthorn Redbank Redbank Municipal AuthorityKnox BoroughKnox Borough	 Construction 	S-MA S-MA W-MA S-M S-M S-MA S-MA S-MA W-MA W-MA S-MA S-MA S-MA S-MA S-MA S-MA S-MA S	10/22/2014 1/15/2015 4/22/1992 4/24/1991 7/17/2002 4/20/2011 4/22/1992 7/7/2004 7/21/2009 4/22/2015 4/20/2009 4/24/2013 10/23/2013 4/22/2014 7/20/1994 10/27/2009	\$1,712,050.52 \$274,154.00 \$784,780.00 \$433,974.00 \$451,500.00 \$241,800.00 \$241,800.00 \$1,184,254.00 \$1,184,254.00 \$1,069,359.00 \$5,317,558.00 \$739,251.00 \$1,905,795.00 \$478,000.00	\$1,870,671.00 \$787,949.48 \$2,225,846.00 \$- \$- \$- \$3,510,135.00 \$- \$2,200,000.00 \$2,835,596.00 \$1,388,846.00 \$1,748,422.00 \$1,748,422.00 \$1,437,705.00 \$- \$- \$-
Armstrong Conservation DistrictBeaver Township Sewage AuthoriBeaver Township Sewage AuthoriClarion Area AuthorityClarion Township General AuthorityEast Brady BoroughEast Brady BoroughFoxburg Area Water and Sewer AuthorityFoxburg Area Water and Sewer AuthorityFoxburg Area Water and Sewer AuthorityHawthorn Redbank Redbank Municipal AuthorityKnox BoroughKnox BoroughKnox Borough	 Construction 	S-MA S-MA S-MA S-M S-M S-MA S-MA S-MA W-MA W-MA S-MA S-MA S-MA S-MA S-MA S-MA S-MA S	10/22/2014 1/15/2015 4/22/1992 4/24/1991 7/17/2002 4/20/2011 4/22/1992 7/7/2004 7/21/2009 4/22/2015 4/20/2009 4/24/2013 10/23/2013 4/22/2014 7/20/1994 10/27/2009 4/22/2015	\$1,712,050.52 \$274,154.00 \$784,780.00 \$433,974.00 \$451,500.00 \$241,800.00 \$241,800.00 \$241,800.00 \$5,317,558.00 \$1,069,359.00 \$5,317,558.00 \$1,905,795.00 \$478,000.00 \$2,285,000.00	\$1,870,671.00 \$787,949.48 \$2,225,846.00 \$- \$- \$- \$3,510,135.00 \$3,510,135.00 \$2,835,596.00 \$1,388,846.00 \$1,748,422.00 \$2,642,499.00 \$1,437,705.00 \$1,437,705.00 \$- \$- \$- \$- \$-
Armstrong Conservation DistrictBeaver Township Sewage AuthoriBeaver Township Sewage AuthoriClarion Area AuthorityClarion Township General AuthorityEast Brady BoroughEast Brady BoroughFoxburg Area Water and Sewer AuthorityFoxburg Area Water and Sewer AuthorityFoxburg Area Water and Sewer AuthorityHawthorn Redbank Redbank Municipal AuthorityKnox BoroughKnox BoroughKnox BoroughLake Lucy Sewage Association	 Construction 	S-MA S-MA S-MA S-M S-M S-MA S-MA S-MA W-MA S-MA S-MA S-MA S-MA S-MA S-MA S-MA S	10/22/2014 1/15/2015 4/22/1992 4/24/1991 7/17/2002 4/20/2011 4/22/1992 7/7/2004 7/21/2009 4/22/2015 4/20/2009 4/24/2013 10/23/2013 4/22/2014 7/20/1994 10/27/2009 4/22/2015 4/22/2013	\$1,712,050.52 \$274,154.00 \$784,780.00 \$433,974.00 \$451,500.00 \$241,800.00 \$241,800.00 \$241,800.00 \$1,184,254.00 \$1,069,359.00 \$5,317,558.00 \$739,251.00 \$1,905,795.00 \$478,000.00 \$2,285,000.00 \$2,285,000.00	\$1,870,671.00 \$787,949.48 \$2,225,846.00 \$- \$- \$- \$3,510,135.00 \$- \$2,200,000.00 \$2,835,596.00 \$1,388,846.00 \$1,748,422.00 \$2,642,499.00 \$1,437,705.00 \$- \$- \$- \$- \$- \$- \$- \$- \$- \$-
Armstrong Conservation DistrictBeaver Township Sewage AuthoriBeaver Township Sewage AuthoriClarion Area AuthorityClarion Township General AuthorityEast Brady BoroughEast Brady BoroughFoxburg Area Water and Sewer AuthorityFoxburg Area Water and Sewer AuthorityFoxburg Area Water and Sewer AuthorityFoxburg Area Water and Sewer AuthorityHawthorn Redbank Redbank Municipal AuthorityLawthorn Redbank Redbank Municipal AuthorityLake Lucy Sewage AssociationLimestone Township General Municipal Authority	Construction Construction	S-MA S-MA W-MA S-M S-M S-MA S-MA S-MA W-MA S-MA S-MA S-MA S-MA S-MA S-MA S-MA S	10/22/2014 1/15/2015 4/22/1992 4/24/1991 7/17/2002 4/20/2011 4/22/1992 7/7/2004 7/21/2009 4/22/2015 4/20/2009 4/24/2013 10/23/2013 4/22/2014 7/20/1994 10/27/2009 4/22/2015 4/22/2015	\$1,712,050.52 \$274,154.00 \$784,780.00 \$433,974.00 \$451,500.00 \$241,800.00 \$241,800.00 \$1,184,254.00 \$1,069,359.00 \$1,069,359.00 \$5,317,558.00 \$739,251.00 \$1,905,795.00 \$478,000.00 \$2,285,000.00 \$2,285,000.00 \$571,500.00	\$1,870,671.00 \$787,949.48 \$2,225,846.00 \$- \$- \$- \$3,510,135.00 \$- \$2,200,000.00 \$2,835,596.00 \$1,388,846.00 \$1,748,422.00 \$2,642,499.00 \$1,437,705.00 \$- \$- \$- \$- \$- \$- \$- \$- \$- \$-
Armstrong Conservation DistrictBeaver Township Sewage AuthoriBeaver Township Sewage AuthoriClarion Area AuthorityClarion Township General AuthorityEast Brady BoroughEast Brady BoroughFoxburg Area Water and Sewer AuthorityFoxburg Area Water and Sewer AuthorityFoxburg Area Water and Sewer AuthorityHawthorn Redbank Redbank Municipal AuthorityLimestone Township General Municipal AuthorityLimestone Township General Municipal Authority	 Construction 	S-MA S-MA S-MA S-MA S-M S-MA S-MA S-MA W-MA S-MA S-MA S-MA S-MA S-MA S-MA S-MA S	10/22/2014 1/15/2015 4/22/1992 4/24/1991 7/17/2002 4/20/2011 4/22/1992 7/7/2004 7/21/2009 4/22/2015 4/20/2009 4/22/2013 10/23/2013 4/22/2014 7/20/1994 10/27/2009 4/22/2015 4/22/2015 5/7/2003 7/7/2004	\$1,712,050.52 \$274,154.00 \$784,780.00 \$433,974.00 \$451,500.00 \$241,800.00 \$241,800.00 \$1,184,254.00 \$1,069,359.00 \$5,317,558.00 \$739,251.00 \$1,905,795.00 \$478,000.00 \$2,285,000.00 \$2,285,000.00 \$2,71,500.00 \$7,488,000.00	\$1,870,671.00 \$787,949.48 \$2,225,846.00 \$- \$- \$- \$3,510,135.00 \$2,835,596.00 \$1,388,846.00 \$1,748,422.00 \$2,642,499.00 \$1,437,705.00 \$2,642,499.00 \$1,437,705.00 \$2,642,499.00 \$1,437,705.00 \$2,642,499.00 \$1,437,705.00 \$2,642,499.00 \$1,437,705.00 \$2,642,499.00 \$1,437,705.00 \$2,642,499.00 \$1,437,705.00 \$2,642,499.00 \$1,437,705.00 \$2,642,499.00 \$1,437,705.00 \$2,642,499.00 \$1,437,705.00 \$2,642,499.00 \$2,642,490.
Armstrong Conservation DistrictBeaver Township Sewage AuthoriBeaver Township Sewage AuthoriClarion Area AuthorityClarion Township General AuthorityEast Brady BoroughEast Brady BoroughFoxburg Area Water and Sewer AuthorityFoxburg Area Water and Sewer AuthorityFoxburg Area Water and Sewer AuthorityHawthorn Redbank Redbank Municipal AuthorityLake Lucy Sewage AssociationLimestone Township General Municipal AuthorityLimestone Township General Municipal AuthorityNew Bethlehem Borough	 Construction 	S-MA S-MA S-MA S-MA S-M S-MA S-MA S-MA W-MA S-MA S-MA S-MA S-MA S-MA S-MA S-MA S	10/22/2014 1/15/2015 4/22/1992 4/24/1991 7/17/2002 4/20/2011 4/22/1992 7/7/2004 7/21/2009 4/22/2015 4/20/2009 4/22/2013 10/23/2013 10/23/2013 4/22/2014 10/27/2009 4/22/2015 4/22/2015 4/22/2013 5/7/2003 7/7/2004 3/24/1999	\$1,712,050.52 \$274,154.00 \$784,780.00 \$433,974.00 \$451,500.00 \$241,800.00 \$241,800.00 \$1,184,254.00 \$1,069,359.00 \$5,317,558.00 \$739,251.00 \$1,905,795.00 \$1,905,795.00 \$478,000.00 \$2,285,000.00 \$2,285,000.00 \$571,500.00 \$571,500.00 \$7,488,000.00	\$1,870,671.00 \$787,949.48 \$2,225,846.00 \$- \$- \$- \$3,510,135.00 \$2,835,596.00 \$1,388,846.00 \$1,748,422.00 \$2,642,499.00 \$1,437,705.00 \$1,437,705.00 \$1,437,705.00 \$1,437,705.00 \$1,437,705.00 \$1,437,705.00
Armstrong Conservation DistrictBeaver Township Sewage AuthoriBeaver Township Sewage AuthoriClarion Area AuthorityClarion Township General AuthorityEast Brady BoroughEast Brady BoroughFoxburg Area Water and Sewer AuthorityFoxburg Area Water and Sewer AuthorityFoxburg Area Water and Sewer AuthorityHawthorn Redbank Redbank Municipal AuthorityLake Lucy Sewage AssociationLimestone Township General Municipal AuthorityLimestone Township General Municipal AuthorityNew Bethlehem BoroughNew Bethlehem Borough	 Construction D&E Construction D&E 	S-MA S-MA S-MA S-MA S-M S-MA S-MA S-MA W-MA S-MA S-MA S-MA S-MA S-MA S-MA S-MA S	10/22/2014 1/15/2015 4/22/1992 4/24/1991 7/17/2002 4/20/2011 4/22/1992 7/7/2004 7/21/2009 4/22/2015 4/20/2009 4/22/2013 10/23/2013 10/23/2013 4/22/2014 7/20/1994 10/27/2009 4/22/2015 4/22/2015 4/22/2015 5/7/2003 7/7/2004 3/24/1999 7/12/2000	\$1,712,050.52 \$274,154.00 \$784,780.00 \$433,974.00 \$451,500.00 \$150,000.00 \$241,800.00 \$1,184,254.00 \$1,184,254.00 \$1,069,359.00 \$5,317,558.00 \$739,251.00 \$1,905,795.00 \$1,905,795.00 \$478,000.00 \$2,285,000.00 \$2,285,000.00 \$2,285,000.00 \$2,285,000.00 \$2,285,000.00 \$2,285,000.00 \$2,285,000.00 \$2,285,000.00 \$5,1,500.00 \$7,488,000.00 \$1,75,000.00	\$1,870,671.00 \$787,949.48 \$2,225,846.00 \$- \$- \$- \$3,510,135.00 \$2,835,596.00 \$1,388,846.00 \$1,748,422.00 \$1,748,422.00 \$1,437,705.00 \$1,437,705.00 \$1,437,705.00 \$1,437,705.00 \$- \$- \$7,891,800.00 \$74,036.00 \$- \$- \$175,000.00
Armstrong Conservation DistrictBeaver Township Sewage AuthoriBeaver Township Sewage AuthoriClarion Area AuthorityClarion Township General AuthorityEast Brady BoroughEast Brady BoroughFoxburg Area Water and Sewer AuthorityFoxburg Area Water and Sewer AuthorityFoxburg Area Water and Sewer AuthorityHawthorn Redbank Redbank Municipal AuthorityLake Lucy Sewage AssociationLimestone Township General Municipal AuthorityLimestone Township General Municipal AuthorityNew Bethlehem BoroughNew Bethlehem BoroughNew Bethlehem Borough	 Construction D&E Construction D&E Construction 	S-MA S-MA S-MA S-MA S-M S-MA S-MA S-MA W-MA W-MA S-MA S-MA S-MA S-MA S-MA S-M S-M S-M S-M S-M S-M S-M S-M S-M S-M	10/22/2014 1/15/2015 4/22/1992 4/24/1991 7/17/2002 4/20/2011 4/22/1992 7/7/2004 7/21/2009 4/22/2015 4/20/2009 4/24/2013 10/23/2013 4/22/2014 7/20/1994 10/27/2009 4/22/2015 4/22/2015 4/22/2015 5/7/2003 7/7/2004 3/24/1999 7/12/2000 7/18/2001	<pre>\$1,712,050.52 \$274,154.00 \$784,780.00 \$433,974.00 \$451,500.00 \$241,800.00 \$241,800.00 \$1,184,254.00 \$1,184,254.00 \$1,069,359.00 \$5,317,558.00 \$739,251.00 \$739,251.00 \$1,905,795.00 \$478,000.00 \$2,285,000.00 \$2,285,000.00 \$2,285,000.00 \$571,500.00 \$7,488,000.00 \$7,488,000.00 \$175,000.00</pre>	\$1,870,671.00 \$787,949.48 \$2,225,846.00 \$- \$- \$- \$3,510,135.00 \$2,835,596.00 \$1,388,846.00 \$1,748,422.00 \$2,642,499.00 \$1,437,705.
Armstrong Conservation DistrictBeaver Township Sewage AuthoriBeaver Township Sewage AuthoriClarion Area AuthorityClarion Township General AuthorityEast Brady BoroughEast Brady BoroughFoxburg Area Water and Sewer AuthorityFoxburg Area Water and Sewer AuthorityFoxburg Area Water and Sewer AuthorityHawthorn Redbank Redbank Municipal AuthorityLake Lucy Sewage AssociationLimestone Township General Municipal AuthorityLimestone Township General Municipal AuthorityNew Bethlehem BoroughNew Bethlehem BoroughPaint Elk Joint Sewer Authority	 Construction D&E Construction D&E Construction 	S-MA S-MA S-MA S-MA S-M S-MA S-MA S-MA W-MA S-MA S-MA S-MA S-MA S-MA S-M S-M S-M S-M S-M S-M S-M S-M S-M S-M	10/22/2014 1/15/2015 4/22/1992 4/24/1991 7/17/2002 4/20/2011 4/22/1992 7/7/2004 7/21/2009 4/22/2015 4/20/2009 4/22/2013 10/23/2013 4/22/2014 7/20/1994 10/27/2009 4/22/2015 4/22/2015 4/22/2015 4/22/2013 5/7/2003 7/7/2004 3/24/1999 7/12/2000 7/18/2001 1/26/2009	\$1,712,050.52 \$274,154.00 \$784,780.00 \$433,974.00 \$451,500.00 \$241,800.00 \$241,800.00 \$241,800.00 \$1,184,254.00 \$1,069,359.00 \$1,069,359.00 \$5,317,558.00 \$739,251.00 \$1,905,795.00 \$478,000.00 \$2,285,000.00 \$2,285,000.00 \$2,285,000.00 \$7,488,000.00 \$7,488,000.00 \$7,488,000.00 \$477,235.00 \$175,000.00 \$971,164.00	\$1,870,671.00 \$787,949.48 \$2,225,846.00 \$- \$- \$- \$3,510,135.00 \$2,835,596.00 \$1,388,846.00 \$1,748,422.00 \$2,642,499.00 \$1,437,705.
Armstrong Conservation DistrictBeaver Township Sewage AuthoriBeaver Township Sewage AuthoriClarion Area AuthorityClarion Township General AuthorityEast Brady BoroughEast Brady BoroughFoxburg Area Water and Sewer AuthorityFoxburg Area Water and Sewer AuthorityFoxburg Area Water and Sewer AuthorityHawthorn Redbank Redbank Municipal AuthorityLake Lucy Sewage AssociationLimestone Township General Municipal AuthorityLimestone Township General Municipal AuthorityNew Bethlehem BoroughNew Bethlehem Borough	 Construction D&E Construction D&E Construction 	S-MA S-MA S-MA S-MA S-M S-MA S-MA S-MA W-MA W-MA S-MA S-MA S-MA S-MA S-MA S-M S-M S-M S-M S-M S-M S-M S-M S-M S-M	10/22/2014 1/15/2015 4/22/1992 4/24/1991 7/17/2002 4/20/2011 4/22/1992 7/7/2004 7/21/2009 4/22/2015 4/20/2009 4/24/2013 10/23/2013 4/22/2014 7/20/1994 10/27/2009 4/22/2015 4/22/2015 4/22/2015 5/7/2003 7/7/2004 3/24/1999 7/12/2000 7/18/2001	<pre>\$1,712,050.52 \$274,154.00 \$784,780.00 \$433,974.00 \$451,500.00 \$241,800.00 \$241,800.00 \$1,184,254.00 \$1,184,254.00 \$1,069,359.00 \$5,317,558.00 \$739,251.00 \$739,251.00 \$1,905,795.00 \$478,000.00 \$2,285,000.00 \$2,285,000.00 \$2,285,000.00 \$571,500.00 \$7,488,000.00 \$7,488,000.00 \$175,000.00</pre>	\$1,870,671.00 \$787,949.48 \$2,225,846.00 \$- \$- \$- \$3,510,135.00 \$2,835,596.00 \$1,388,846.00 \$1,748,422.00 \$2,642,499.00 \$1,437,705.

Project	Purpose	Sewer/Water	Approved	Loan	Grant
Paint Township Municipal Water Authority	Construction	W-MA	7/14/2008	\$1,238,990.00	\$151,310.00
Pennsylvania American Water Company	Construction	W-P	7/16/1997	\$2,200,000.00	\$-
Pennsylvania American Water Company	Construction	W-P	11/17/1999	\$4,300,000.00	\$-
Pennsylvania American Water Company	Construction	W-P	11/14/2001	\$9,335,500.00	\$-
Pennsylvania American Water Company	Construction	W-P	11/20/2002	\$2,860,000.00	\$-
Pennsylvania American Water Company	Construction	S-PIO	7/16/2013	\$19,000,000.00	\$-
Redbank Valley Municipal Authority	D&E	W-MA	3/21/2001	\$50,000.00	\$-
Redbank Valley Municipal Authority	D&E	S-MA	7/18/2001	\$540,000.00	\$-
Redbank Valley Municipal Authority	Construction	W-MA	5/7/2003	\$576,500.00	\$-
Redbank Valley Municipal Authority	D&E	W-MA	1/25/2006	\$612,450.00	\$-
Redbank Valley Municipal Authority	Construction	W-MA	7/17/2007	\$7,688,089.00	\$1,069,911.00
Redbank Valley Municipal Authority	Construction	W-MA	4/20/2009	\$-	\$2,799,550.00
Redbank Valley Municipal Authority	Construction	S-MA	3/23/2010	\$1,142,592.00	\$3,187,408.00
Redbank Valley Municipal Authority	Construction	W-MA	1/25/2012	\$-	\$1,360,000.00
Redbank Valley Municipal Authority	Construction	W-MA	7/18/2012	\$346,000.00	\$-
Redbank Valley Municipal Authority	Construction	S-MA	4/20/2011	\$-	\$6,200,000.00
Rimersburg Borough Municipal Authority	Construction	S-MA	9/26/1990	\$755,594.00	\$-
Rimersburg Borough Municipal Authority	Construction	W-MA	1/25/2012	\$1,458,825.00	\$-
Rimersburg Borough Municipal Authority	Construction	W-MA	4/24/2013	\$1,468,825.00	\$-
Sligo Borough Authority	D&E	S-MA	3/22/1995	\$118,000.00	\$-
Washington Township Municipal Authority	Construction	S-MA	8/22/1989	\$115,000.00	\$115,000.00
Washington Township Municipal Authority (Clarion Co.)	Construction	S-MA	10/23/2012	\$1,780,634.00	\$419,366.00
West Freedom Water Association	Construction	W-P	11/18/1998	\$171,000.00	\$-
West Freedom Water Association	Construction	W-P	7/12/2000	\$69,761.00	\$302,839.00
				\$85,333,488.52	\$45,041,512.48

\$130,375,001.00

CLEARFIELD					
Ansonville Water Authority	D&E	W-MA	5/7/2003	\$-	\$152,100.00
Ansonville Water Authority	D&E	W-MA	11/9/2005	\$194,063.00	\$159,937.00
BCI Municipal Authority	D&E	S-MA	1/30/1991	\$350,000.00	\$-
BCI Municipal Authority	Construction	S-MA	3/24/1993	\$1,150,000.00	\$-
BCI Municipal Authority	Construction	W-MA	7/7/2004	\$293,200.00	\$-
BCI Municipal Authority	Construction	W-MA	1/26/2009	\$576,762.00	\$298,238.00
Boggs Township	D&E	S-M	3/22/1995	\$270,920.00	\$-
Boggs Township	Construction	W-M	1/21/2014	\$-	\$2,645,758.00
Bradford Township	D&E	W-M	4/17/2007	\$185,000.00	\$-
Bradford Township	Construction	W-M	1/26/2009	\$1,210,646.00	\$751,681.00
Burnside Borough	Construction	S-M	5/24/2006	\$1,239,750.00	\$1,660,250.00
Chester Hill Borough	Construction	S-M	7/6/2005	\$1,209,071.00	\$790,929.00
Clearfield Borough	Construction	S-M	7/7/2004	\$10,880,000.00	\$-
Clearfield Borough	Construction	S-M	7/6/2005	\$2,600,000.00	\$1,000,000.00
Clearfield Borough	Construction	S-M	5/24/2006	\$11,000,000.00	\$-
Clearfield Borough	Construction	S-M	7/17/2007	\$5,500,000.00	\$-
Clearfield Municipal Authority	Construction	W-MA	4/14/2008	\$3,003,000.00	\$-
Clearfield Municipal Authority	Construction	W-MA	10/4/1988	\$10,670,000.00	\$-
Clearfield Municipal Authority	Construction	W-MA	4/4/1990	\$6,163,331.00	\$-
Clearfield Municipal Authority	Construction	W-MA	4/4/1990	\$4,506,669.00	\$-
Clearfield Municipal Authority	Construction	S-MA	11/19/2003	\$2,120,000.00	\$-
Clearfield Municipal Authority	Construction	W-MA	11/17/2004	\$21,046.00	\$703,954.00
Clearfield Municipal Authority	Construction	W-MA	4/24/2013	\$10,994,600.00	\$-
Clearfield Municipal Authority	Construction	S-MA	7/16/2013	\$16,128,455.00	\$3,871,545.00
Cooper Township Municipal Authority	Construction	W-MA	4/20/2009	\$2,225,046.00	\$-
Cooper Township Municipal Authority	Construction	W-MA	7/20/1994	\$989,300.00	\$-
Cooper Township Municipal Authority	D&E	S-MA	11/19/1997	\$350,000.00	\$-
Cooper Township Municipal Authority	Construction	S-MA	3/22/2000	\$2,520,000.00	\$1,000,000.00
Cooper Township Municipal Authority	Construction	S-MA	3/22/2000	\$1,355,000.00	\$-

Project	Purpose	Sewer/Water	Approved	Loan	Grant
Curwensville Municipal Authority	Construction	S-MA	6/8/1988	\$1,000,000.00	\$-
Curwensville Municipal Authority	Construction	S-MA	4/4/1990	\$905,000.00	\$-
Curwensville Municipal Authority	Construction	S-MA	11/20/2002	\$1,465,000.00	÷ \$-
Decatur Township	Construction	S-M	7/16/1997	\$2,961,600.00	\$215,400.00
DuBois, City of	Construction	S-M	6/8/1988	\$2,830,000.00	\$-
DuBois, City of	Construction	S-M	3/20/1996	\$799,350.00	\$-
DuBois, City of	Construction	F-M	3/20/1996	\$147,717.00	\$-
DuBois, City of	Construction	S-M	11/15/2000	\$300,000.00	\$-
DuBois, City of	Construction	W-M	11/9/2005	\$434,723.00	\$-
DuBois, City of	Construction	S-M	3/22/2006	\$1,484,050.00	\$1,642,241.00
Ferguson Township	Construction	NPS-M	7/21/2009	\$-	\$142,380.00
Girard Township	D&E	S-MA	3/22/1995	\$71,100.00	\$-
Girard Township Municipal Authority	Construction	S-MA	7/15/1998	\$492,440.00	\$454,528.00
Graham Township	Construction	W-M	11/17/2004	\$170,699.00	\$124,301.00
Houtzdale Borough	Construction	S-M	7/18/2006	\$2,050,200.00	\$374,800.00
Houtzdale Municipal Authority	Construction	W-MA	11/30/1994	\$6,172,562.00	\$-
Houtzdale Municipal Authority	D&E	W-MA	4/22/1992	\$147,000.00	\$-
Houtzdale Municipal Authority	Construction	W-MA	10/24/2006	\$9,311,500.00	÷ \$-
Huston Township Water Authority	Construction	W-M	11/29/1995	\$482,100.00	\$175,000.00
Huston Township Water Authority	Construction	W-MA	10/23/2013	\$645,000.00	\$175,000.00
Irvona Municipal Authority	Construction	W-MA	3/24/1993	\$560,000.00	\$-
Irvona Municipal Authority	Construction	W-MA	5/7/2003	\$1,022,805.00	\$889,195.00
Karthaus-Burnside Joint Sewer Authority	Construction	S-MA	1/26/2009	\$5,753,704.00	\$3,446,296.00
Lawrence Township	Construction	S-MA S-M	7/18/2001	\$3,399,737.00	\$3,440,290.00
Lawrence Township	Construction	S-M	7/21/2009	\$3,855,000.00	\$- \$-
Mahaffey Borough Municipal Authority	D&E	S-MA	4/14/2008	\$2,200,000.00	\$- \$-
Morris Township Municipal Authority	D&E	S-MA	7/21/1993	\$229,475.00	3- \$-
Morris Township Municipal Authority	Construction	S-MA	3/20/2002	\$1,216,000.00	\$1,274,364.00
Moshannon Valley Joint Sewer Authority	Construction	S-MA	3/24/2002	\$4,860,000.00	\$1,274,304.00
Moshannon Valley Joint Sewer Authority	Construction	S-MA	4/24/2013	\$1,400,000.00	\$- \$-
Muddy Run Regional Authority	Construction	S-MA	7/23/2003	\$398,334.00	\$1,126,666.00
Ord Sewer Authority	Construction	S-MA	3/22/2005	\$10,645,000.00	\$6,355,000.00
Penn Township	D&E	S-MA	7/8/1992		\$0,333,000.00
Penn Township	Construction	S-M	11/10/1992	\$68,900.00 \$656,330.00	\$250,000.00
Pike Township Municipal Authority	Construction	W-MA	4/4/1990	\$209,884.00	\$209,884.00
Pike Township Municipal Authority	Construction	W-MA W-MA	4/22/1990	\$4,000,000.00	\$209,884.00
Sandy Township Municipal Authority	Construction	S-MA	11/20/2002	\$970,000.00	\$- \$-
Sandy Township Municipal Authority	Construction	S-MA	7/7/2002	\$970,000.00	3- \$-
Total Environmental Solutions, Inc.	Construction	S-PA	3/20/2002	\$3,108,000.00	\$- \$-
Wallaceton Boggs Municipal Authority	D&E	S-MA	7/15/1998		\$- \$-
Wallaceton Boggs Municipal Authority	Construction	S-MA S-MA	3/22/2000	\$277,960.00	
Wallaceton Municipal Authority	Construction			\$907,540.00 \$2,819,283.00	\$1,000,000.00
	Construction	W-MA S-M	10/23/2007		\$769,417.00
Westover Borough			11/19/2003	\$1,002,000.00	\$1,548,000.00
Westover Municipal Authority	Construction	W-MA	3/20/2002	\$-	\$900,000.00
Woodland Bigler Area Authority	Construction	S-M	11/12/1992	\$3,091,949.00	\$250,000.00
Woodward Township Sewer and Water Authority	Construction	S-MA	4/25/2012	\$4,165,635.00	\$3,984,365.00
				\$191,193,436.00	\$38,166,229.00 \$229,359,665.00
CLINTON					
64 Water Company	Construction	W-P	7/12/1995	\$485,500.00	\$-
Avis Borough	Construction	F-M	3/21/2001	\$439,225.00	\$-
Castanea Township	Construction	S-M	7/18/2006	\$844,841.00	\$-
Central Clinton County Water	Construction	W-MA	3/24/1993	\$15,826,872.00	\$-
Chapman Township Water Authority	D&E	W-MA	5/24/2006	\$125,000.00	\$-
Clinton County	Construction	S-M	10/27/2008	\$1,716,446.00	\$-
Crawford Township Authority	Construction	W-MA	11/19/1997	\$569,843.00	\$-
	Jon Struction			40007010100	4

Project	Purpose	Sewer/Water	Approved	Loan	Grant
Lock Haven City	Construction	W-M	7/18/2006	\$1,222,000.00	\$-
Lock Haven City	Construction	W-M	4/17/2007	\$6,122,000.00	\$-
Lock Haven City	Construction	S-M	1/25/2012	\$18,074,732.00	\$10,000,000.00
Loganton Borough	Construction	W-M	3/15/1989	\$255,800.00	\$-
Loganton Borough	Construction	W-M	11/14/2001	\$185,100.00	\$-
Loganton Borough Authority	D&E	S-MA	7/21/1993	\$169,300.00	\$-
Mill Hall Borough	Construction	S-M	10/24/2006	\$3,618,440.00	\$-
Pine Creek Municipal Authority	Construction	S-MA	7/20/2010	\$6,411,442.00	\$-
Porter Township Municipal Authority	Construction	W-MA	3/20/2002	\$724,000.00	\$-
Renovo Borough Water Authority	Construction	W-MA	4/22/2015	\$366,071.00	\$3,679,687.00
Suburban Lock Haven Water Authority	Construction	W-MA	10/22/2014	\$1,658,000.00	\$-
Suburban Lock Haven Water Authority	Construction	W-MA	7/12/1995	\$699,875.00	\$150,125.00
Suburban Lock Haven Water Authority	Construction	W-MA	7/20/2011	\$418,832.00	\$381,168.00
Suburban Lock Haven Water Authority	Construction	W-MA	7/14/2008	\$3,469,000.00	\$-
Wayne Township	Construction	F-M	7/18/2001	\$360,519.00	\$-
Western Clinton County Municipal Authority	Construction	S-MA	11/15/2000	\$1,325,000.00	\$930,000.00
Western Clinton County Municipal Authority	Construction	S-MA	7/20/2010	\$788,685.00	\$-
				\$65,876,523.00	\$15,140,980.00

COLUMBIA W-P Aqua PA Construction 7/14/2008 \$2,042,000.00 \$-W-MA Benton Municipal Water and Sewer Authority Construction 11/17/1999 \$427,147.00 \$-Berwick Area Joint Sewer Authority Construction S-MA 9/26/1990 \$211,324.00 \$-Berwick Area Joint Sewer Authority Construction S-MA \$-4/22/1992 \$4,914,950.00 Berwick Area Joint Sewer Authority Construction S-MA \$250,000.00 3/24/1993 \$1,637,382.00 Berwick Area Joint Sewer Authority Construction S-MA 7/23/2003 \$1,201,710.00 \$-Berwick Area Joint Sewer Authority Construction S-MA 3/22/2006 \$2,040,551.00 \$2,258,060.00 Berwick Area Joint Sewer Authority S-MA \$-Construction 3/23/2010 \$4,852,780.00 Berwick Area Joint Sewer Authority Construction NPS-MA 1/25/2012 \$5,337,749.00 \$-Berwick Area Joint Sewer Authority Construction F-MA 7/20/2010 \$2,287,174.00 \$4,576,313.00 Berwick Area Joint Sewer Authority Construction NPS-MA 4/20/2011 \$5,593,226.00 \$-Conyngham Township Construction S-M 10/27/2008 \$7,004,374.00 \$1,681,584.00 Mifflin Township F-M Construction 7/16/1997 \$407,419.00 \$-Mifflin Township Water Authority Construction W-MA 4/20/2011 \$1,246,350.00 \$-W-MA Millville Borough Municipal Authority Construction 4/22/1992 \$-\$483,000.00 Millville Borough Municipal Authority Construction S-MA \$894,000.00 11/15/2000 \$894,000.00 Millville Borough Municipal Authority Construction W-MA 3/23/2005 \$321,489.00 \$1,213,311.00 D&E W-MA Millville Borough Municipal Authority 3/23/2005 \$570,900.00 \$-Millville Borough Municipal Authority Construction W-MA 10/24/2006 \$517,892.00 \$1,354,458.00 Scott Township Authority Construction S-MA 4/4/1990 \$6,913,229.00 \$-\$50,633,034.00 \$10,499,338.00

\$61,132,372.00

\$81,017,503.00

Cambridge Area Joint Authority	Construction	S-MA	3/24/2004	\$550,200.00	\$-
Cambridge Area Joint Authority	Construction	S-MA	1/22/2008	\$6,439,150.00	\$-
Cambridge Springs, Borough of	Construction	W-M	4/22/1992	\$1,374,587.00	\$-
Cambridge Springs, Borough of	Construction	W-M	11/18/1998	\$1,062,500.00	\$-
Cochranton Borough	Construction	W-M	9/26/1990	\$987,200.00	\$250,000.00
Cochranton Borough	Construction	W-M	3/25/1998	\$268,000.00	\$-
Cochranton Borough	D&E	S-M	7/6/2005	\$526,500.00	\$-
Cochranton Borough	Construction	S-M	10/23/2007	\$7,586,099.00	\$1,759,701.00
Conneaut Lake Borough Municipal Authority	Construction	W-MA	3/20/2002	\$1,371,539.00	\$988,461.00
Conneaut Lake Joint Municipal Authority	Construction	S-MA	9/26/1990	\$188,280.00	\$-
Conneaut Lake Joint Municipal Authority	Construction	S-MA	7/12/1995	\$710,180.00	\$-
Conneaut Lake Joint Municipal Authority	Construction	S-MA	7/17/2002	\$572,490.00	\$-

CRAWFORD

Project	Purpose	Sewer/Water	Approved	Loan	Grant
Conneautville Borough	Construction	W-M	6/8/1988	\$200,000.00	\$-
Conneautville Borough	Construction	W-M	7/18/2006	\$1,275,000.00	\$-
Conneautville Borough	Construction	W-M	1/26/2009	\$125,000.00	\$-
Conneautville Borough	Construction	W-M	7/20/2011	\$940,000.00	\$-
Linesville Municipal Authority	Construction	S-MA	9/26/1990	\$242,625.00	\$242,625.00
Linesville Pine Joint Municipal Authority	D&E	S-MA	5/24/2006	\$877,300.00	\$-
Linesville Pine Joint Municipal Authority	Construction	S-MA	10/27/2009	\$4,796,459.00	\$5,886,241.00
Meadville Area Sewer Authority	Construction	S-MA	11/13/1996	\$16,632,700.00	\$-
Meadville Area Sewer Authority	Construction	W-MA	7/21/2009	\$4,820,000.00	\$-
North & South Shenango Joint Municipal Authority	Construction	S-MA	3/24/1993	\$1,500,000.00	\$-
Northwest Crawford County Sewer Authority	Construction	S-MA	9/26/1990	\$393,500.00	\$393,500.00
Northwest Crawford County Sewer Authority	Construction	S-MA	7/20/2011	\$373,334.00	\$-
Oil Creek Township	Construction	S-M	9/26/1990	\$270,381.00	\$49,913.00
Sadsbury Township	Construction	NPS-M	7/21/2009	\$-	\$98,000.00
Saegertown Borough	Construction	W-M	11/13/1996	\$725,000.00	\$-
Titusville Municipal Authority	Construction	W-MA	12/6/1989	\$2,100,000.00	\$-
Titusville, City of	Construction	S-M	3/22/2000	\$330,000.00	\$-
Titusville, City of	Construction	F-M	3/22/2000	\$3,345,360.00	\$-
Titusville, City of	Construction	F-M	10/4/2000	\$2,545,360.00	\$1,000,000.00
Titusville, City of	Construction	S-M	7/17/2002	\$3,082,695.00	\$-
Titusville, City of	Construction	S-M	4/20/2011	\$845,000.00	\$-
Vernon Township Sanitary Authority	Construction	S-MA	3/22/1995	\$313,090.00	\$-
Vernon Township Sanitary Authority	Construction	S-MA	11/19/1997	\$755,000.00	\$-
Vernon Township Sanitary Authority	Construction	S-MA	7/23/2003	\$3,470,100.00	\$-
Vernon Township Water Authority	Construction	W-MA	4/4/1990	\$3,190,000.00	\$-
Vernon Township Water Authority	Construction	W-MA	10/30/1991	\$189,092.00	\$-
Vernon Township Water Authority	Construction	W-MA	10/30/1991	\$65,300.00	\$-
				\$75,039,021.00	\$10,668,441.00

\$85,707,462.00

CUMBERLAND					
Aqua PA	Construction	W-P	11/17/2004	\$677,839.00	\$-
Huckleberry Land Water Association	Construction	W-P	10/4/2000	\$91,928.00	\$-
Middlesex Township Municipal Authority	D&E	S-M	10/4/2000	\$49,320.00	\$-
Middlesex Township Municipal Authority	D&E	W-M	10/4/2000	\$5,480.00	\$-
Monroe Township Municipal Authority	Construction	S-MA	11/30/1994	\$3,687,800.00	\$-
Mount Holly Springs Borough Authority	Construction	W-MA	8/22/1989	\$4,154,000.00	\$-
Municipal Authority of the Borough of Lemoyne	Construction	S-MA	4/24/2013	\$11,000,000.00	\$-
Newville Borough Water and Sewer Authority	D&E	W-MA	7/18/1990	\$198,868.00	\$50,000.00
Newville Borough Water and Sewer Authority	Construction	W-MA	3/23/1994	\$3,964,000.00	\$-
Pennsylvania American Water Company	Construction	W-PIO	10/27/2009	\$2,170,000.00	\$-
Shippensburg Borough Authority	Construction	S-MA	3/22/2006	\$2,373,500.00	\$2,626,500.00
Shippensburg Borough Authority	Construction	S-MA	3/23/2010	\$2,791,850.00	\$-
Southern Cumberland Water Association	Construction	W-P	12/6/1989	\$50,000.00	\$-
Upper Mifflin Township	Construction	NPS-M	7/21/2009	\$-	\$248,600.00
West Pennsboro Township Municipal Authority	Construction	S-MA	11/14/2001	\$1,744,759.00	\$1,949,241.00
				\$32,959,344.00	\$4,874,341.00
					\$37,833,685.00

DAUPHIN					
Capital Region Water	Construction	W-MA	7/20/2011	\$5,668,000.00	\$-
Capital Region Water	Construction	S-MA	7/16/2013	\$26,000,000.00	\$-
Chesapeake Bay Foundation	Construction	NPS-PNIO	7/21/2009	\$-	\$14,966,444.00
City of Harrisburg	Construction	S-M	7/16/2013	\$900,000.00	\$-
Conewago Municipal Authority	Construction	S-MA	7/18/2006	\$6,623,782.00	\$618,782.00
Conewago Township	Construction	S-M	7/23/2003	\$2,843,334.00	\$1,906,666.00
Dauphin Borough Municipal Authority	Construction	S-MA	4/4/1990	\$1,937,000.00	\$-

Project	Purpose	Sewer/Water	Approved	Loan	Grant
East Hanover Township	Construction	S-M	11/12/1992	\$2,083,500.00	\$-
East Hanover Township	Construction	S-M	11/17/2004	\$5,300,000.00	\$-
Elizabethville Area Authority	Construction	W-MA	7/21/1993	\$639,835.00	\$-
Elizabethville Area Authority	Construction	S-MA	11/17/1999	\$2,540,420.00	\$-
Elizabethville Area Authority	Construction	W-MA	7/17/2002	\$600,000.00	\$-
Gratz Borough Municipal Authority	D&E	S-MA	7/15/1998	\$291,000.00	\$-
Gratz Borough Municipal Authority	Construction	S-MA	4/20/2009	\$-	\$1,000,000.00
Halifax Area Water Authority	Construction	W-MA	4/4/1990	\$985,750.00	\$-
Halifax Area Water Authority	Construction	W-MA	4/4/1990	\$201,415.00	\$-
Harrisburg Authority	Construction	S-MA	11/30/1994	\$7,501,500.00	\$-
Harrisburg Authority	Construction	F-MA	3/22/1995	\$3,000,000.00	\$-
Harrisburg Authority	Construction	F-MA	7/12/1995	\$214,000.00	\$-
Harrisburg Authority	Construction	S-MA	3/20/1996	\$1,893,000.00	\$-
Harrisburg Authority	Construction	S-MA	7/21/2009	\$1,880,000.00	\$-
Harrisburg City	Construction	S-M	7/21/2009	\$1,227,860.00	\$-
Hegins-Hubley Authority	Construction	W-MA	7/23/2003	\$1,188,763.00	\$-
Lower Paxton Township	Construction	S-M	7/21/2009	\$16,630,000.00	\$-
Lykens Borough Authority	Construction	W-MA	4/22/1992	\$2,498,260.00	\$-
Middletown Borough Authority	Construction	W-MA	1/21/2014	\$1,275,000.00	\$-
Middletown Borough Authority	Construction	S-MA	10/22/2014	\$1,475,000.00	\$-
Middletown Borough Authority	Construction	W-MA	10/22/2014	\$1,970,000.00	\$-
Millersburg Area Authority	Construction	W-MA	7/21/1993	\$1,098,000.00	\$-
Porter-Tower Joint Municipal Authority	Construction	S-MA	4/25/2012	\$6,855,220.00	\$4,698,780.00
Royalton Borough	Construction	W-M	11/15/2000	\$900,000.00	\$-
Steelton Borough	Construction	F-M	11/9/2005	\$1,259,000.00	\$-
Steelton Borough	Construction	S-M	7/21/2009	\$11,492,870.00	\$-
Steelton Borough Authority	Construction	W-MA	7/20/2010	\$3,944,190.00	\$-
Susquehanna Township Authority	Construction	S-MA	11/14/2001	\$284,000.00	\$-
Susquehanna Valley Organics Corp.	Construction	S-P	11/19/2003	\$4,950,000.00	\$-
Washington Township Authority	Construction	S-MA	7/20/1994	\$1,274,423.00	\$250,000.00
West Hanover Township Water and Sewer Authority	Construction	S-MA	11/30/1994	\$280,000.00	\$-
West Hanover Township Water and Sewer Authority	Construction	S-MA	11/30/1994	\$9,547,500.00	\$-
West Hanover Township Water and Sewer Authority	Construction	S-MA	11/30/1994	\$2,475,000.00	\$-
Wiconisco Township	D&E	S-M	9/26/1990	\$75,463.00	\$-
Wiconisco Township	Construction	S-M	10/30/1991	\$3,404,807.00	\$500,000.00
Williamstown Borough Water Authority	D&E	W-MA	8/22/1989	\$33,700.00	\$-
				\$145,241,592.00	\$23,940,672.00

					\$169,182,264.00
DELAWARE					
Aqua PA	Construction	W-P	11/15/2000	\$2,025,180.00	\$-
Aqua PA	Construction	W-P	3/21/2001	\$1,019,877.00	\$-
Aqua PA	Construction	W-P	11/20/2002	\$9,785,463.00	\$-
Aqua PA	Construction	W-P	4/14/2008	\$1,924,000.00	\$-
Brookhaven Borough	Construction	F-M	3/23/1994	\$195,460.00	\$-
Chadds Ford Township Sewer Authority	Construction	S-MA	1/22/2008	\$1,600,000.00	\$-
Chester County Conservation District	Construction	NPS-MA	1/25/2012	\$-	\$986,671.00
City of Chester	Construction	NPS-MA	4/24/2013	\$-	\$407,704.00
Concord Township Sewer Authority	Construction	S-MA	3/24/1999	\$600,000.00	\$-
Delaware County Reg. Water Quality Control Authority	Construction	S-MA	7/21/2009	\$23,090,260.00	\$-
Delaware Valley Regional PC/PHS	Construction	NPS-MA	7/20/2011	\$-	\$2,294,902.00
Delaware County Regional Water Authority	Construction	S-MA	11/17/1999	\$5,009,000.00	\$-
Delaware Valley Regional Planning Commission	Construction	NPS-MA	10/23/2012	\$549,761.00	\$57,918.00
Delaware Valley Regional Planning Commission	Construction	NPS-MA	10/23/2012	\$284,516.00	\$29,974.00
Delaware Valley Regional Planning Commission	Construction	NPS-MA	10/23/2012	\$368,846.00	\$38,858.00
Delaware Valley Regional Planning Commission	Construction	NPS-MA	10/23/2012	\$212,310.00	\$22,367.00
Eagle Management Group, Inc.	Construction	S-P	11/15/2000	\$395,735.00	\$-

Project	Purpose	Sewer/Water	Approved	Loan	Grant
Eddystone Borough	Construction	F-M	3/23/1994	\$1,500,000.00	\$-
FC Pennsylvania Stadium	Construction	S-PIO	10/27/2009	\$1,636,084.00	\$-
Folcroft Borough	Construction	F-M	3/20/1996	\$1,062,000.00	\$-
Lansdowne Borough	Construction	S-M	7/12/2000	\$2,412,500.00	\$-
Lansdowne Borough	Construction	F-M	7/12/2000	\$1,483,500.00	\$-
Lower Chichester Township	Construction	F-M	11/29/1995	\$1,166,000.00	\$-
Lower Chichester Township	Construction	F-M	11/13/1996	\$590,000.00	\$-
Morton Borough	Construction	S-M	3/20/2002	\$407,675.00	\$-
Prospect Park Borough	Construction	S-M	4/4/1990	\$115,000.00	\$-
Prospect Park Borough	Construction	F-M	11/30/1994	\$163,350.00	\$-
Ridley Park Borough	Construction	F-M	11/30/1994	\$400,000.00	\$-
Ridley Park Borough	Construction	F-M	11/30/1994	\$650,000.00	\$-
Ridley Township	Construction	S-M	9/26/1990	\$138,407.00	\$-
Ridley Township	Construction	F-M	11/30/1994	\$1,242,500.00	\$-
Ridley Township	Construction	F-M	7/16/1997	\$1,250,000.00	\$-
Southern Delaware County Authority	Construction	S-MA	3/20/1996	\$510,535.00	\$-
Southern Delaware County Authority	Construction	S-MA	7/15/1998	\$681,266.00	\$-
Southern Delaware County Authority	Construction	S-MA	3/24/1999	\$1,621,250.00	\$-
Southern Delaware County Authority	Construction	S-MA	7/18/2001	\$4,888,000.00	\$-
Southern Delaware County Authority	Construction	S-MA	7/18/2006	\$4,646,580.00	\$-
Southern Delaware County Authority	Construction	S-MA	4/20/2009	\$598,200.00	\$-
Southern Delaware County Authority	Construction	S-MA	1/25/2012	\$500,000.00	\$-
Southwest Delaware County Municipal Authority	Construction	S-MA	7/15/1998	\$567,289.00	\$-
Southwest Delaware County Municipal Authority	Construction	S-MA	3/24/1999	\$758,733.00	\$-
Upland Borough	Construction	F-M	11/18/1998	\$184,950.00	\$-
Upper Chichester Township	Construction	F-M	3/25/1998	\$900,000.00	\$-
Upper Chichester Township	Construction	F-M	3/22/2000	\$559,000.00	\$-
Villanova University	Construction	NPS-PNIO	7/21/2009	\$-	\$134,750.00
				\$77,693,227.00	\$3,973,144.00

\$81,666,371.00

ELK					
Fox Township Sewer Authority	Construction	S-MA	7/17/2002	\$5,667,694.00	\$-
Fox Township Water and Sewer Authority	Construction	S-MA	10/4/1988	\$626,000.00	\$-
Horton Township Municipal Authority	Construction	W-MA	4/24/1991	\$76,418.00	\$-
Jay Township	D&E	S-M	4/4/1990	\$194,000.00	\$-
Jay Township Authority	Construction	S-MA	10/30/1991	\$298,757.00	\$488,416.00
Jay Township Authority	D&E	S-MA	7/16/1997	\$246,629.00	\$-
Jay Township Authority	Construction	S-MA	3/25/1998	\$2,271,229.00	\$-
Jay Township Authority	Construction	S-MA	9/14/2005	\$2,687,479.00	\$1,519,095.00
Jay Township Water Authority	Construction	W-MA	10/30/1991	\$461,073.00	\$188,877.00
Jay Township Water Authority	Construction	W-MA	3/24/1993	\$589,500.00	\$-
Johnsonburg Municipal Authority	Construction	W-MA	4/4/1990	\$355,000.00	\$-
Johnsonburg Municipal Authority	Construction	S-MA	7/17/2002	\$3,879,446.00	\$-
Johnsonburg Municipal Authority	Construction	W-MA	7/17/2002	\$647,870.00	\$-
Johnsonburg Municipal Authority	Construction	S-MA	10/23/2007	\$2,551,000.00	\$-
Johnsonburg Municipal Authority	Construction	S-MA	4/20/2009	\$-	\$12,611,000.00
Jones Township Municipal Authority	D&E	S-MA	11/30/1994	\$175,000.00	\$-
Ridgway Municipal Authority	Construction	W-MA	4/24/1991	\$4,389,000.00	\$-
Ridgway Municipal Authority	Construction	S-MA	7/21/1993	\$7,170,000.00	\$-
Ridgway Township Municipal Authority	Construction	S-MA	7/8/1992	\$40,000.00	\$-
Ridgway Township Municipal Authority	Construction	W-MA	11/17/1999	\$255,000.00	\$-
Ridgway Township Municipal Authority	Construction	W-MA	3/21/2001	\$1,190,000.00	\$-
Ridgway Township Municipal Authority	Construction	W-MA	3/24/2004	\$3,415,000.00	\$-
Ridgway Township Municipal Authority	Construction	W-MA	5/24/2006	\$2,889,000.00	\$-
Saint Mary's Joint Water Authority	Construction	W-MA	12/6/1989	\$144,675.00	\$-
Saint Mary's Municipal Authority	Construction	S-MA	4/4/1990	\$260,000.00	\$-

Project	Purpose	Sewer/Water	Approved	Loan	Grant
Saint Mary's Municipal Authority	Construction	S-MA	7/18/2001	\$5,908,255.00	
				\$46,388,025.00	\$14,807,388.
					\$61,195,413.
RIE			_ / /		
Albion Borough	Construction	S-M	7/21/2009	\$3,867,200.00	
Corry City Municipal Authority	Construction	S-MA	3/21/2001	\$2,880,330.00	
Corry City Municipal Authority	Construction	S-MA	7/23/2003	\$7,189,512.00	
Edinboro Borough Municipal Authority	Construction	S-MA	7/18/2006	\$565,500.00	
Edinboro Water Authority	Construction	W-MA	3/26/1997	\$425,000.00	
crie City Water Authority	Construction	W-MA	4/4/1990	\$16,800,000.00	
Erie City Water Authority	Construction	W-MA	1/30/1991	\$2,952,000.00	
rie City Water Authority	Construction	W-MA	10/30/1991	\$2,498,688.00	
rie City Water Authority	Construction	W-MA	11/15/2000	\$6,000,000.00	
rie City Water Authority	Construction	W-MA	3/23/2005	\$1,634,000.00	
rie City Water Authority	Construction	W-MA	4/20/2009	\$713,161.00	\$4,736,829
rie City Water Authority	Construction	W-MA	1/25/2012	\$8,915,618.00	
rie County Conservation District	Construction	NPS-MA	7/21/2009	\$-	\$1,637,505
rie Sewer Authority	Construction	S-M	12/6/1989	\$337,500.00	
rie Sewer Authority	Construction	S-M	3/25/1998	\$4,804,871.00	
Erie Sewer Authority	Construction	S-M	3/25/1998	\$2,156,877.00	
Fairview Township	Construction	F-M	3/20/2002	\$110,000.00	
Freligh's Whispering Pines Mobile Home Park	Construction	S-P	5/7/2003	\$161,000.00	
Girard Borough	Construction	S-M	10/24/2006	\$1,007,000.00	
Girard Borough	Construction	S-M	10/27/2008	\$861,380.00	
Firard Borough	Construction	S-M	10/23/2013	\$6,100,000.00	
ake City Municipal Sewer Authority	Construction	F-MA	3/22/1995	\$85,000.00	
Lake City Municipal Sewer Authority	Construction	S-MA	7/14/1999	\$550,000.00	
Lawrence Park Township	Construction	S-M	3/20/1996	\$492,169.00	
Lawrence Park Township	Construction	F-M	3/20/1996	\$103,980.00	
Lawrence Park Township	Construction	F-M	3/20/2002	\$300,000.00	
McKean Borough	D&E	W-M	11/13/1996	\$50,000.00	
McKean Township Sewer Authority	D&E	S-MA	11/19/1997	\$303,600.00	
McKean Township Sewer Authority	Construction	S-MA	7/14/1999	\$3,885,770.00	\$250,000
McKean Township Sewer Authority	Construction	S-MA	7/18/2001	\$2,167,296.00	\$347,687
McKean Township Water Authority	Construction	W-MA	3/23/2005	\$830,375.00	\$22,185
Middleboro Municipal Authority	Construction	S-MA	11/17/2004	\$602,400.00	
Millcreek Township	Construction	F-M	3/20/1996	\$669,550.00	
Millcreek Township Water Authority	Construction	W-MA	6/8/1988	\$249,750.00	
Millcreek Township Water Authority	D&E	W-MA	3/22/2000	\$674,645.00	
North East Borough	Construction	W-M	10/4/1988	\$200,000.00	
North East Borough	Construction	S-M	11/19/1997	\$2,233,000.00	
North East Borough Sewer Authority	D&E	S-MA	11/19/2003	\$635,000.00	
North East Borough Sewer Authority	Construction	S-MA	7/21/2009	\$13,620,000.00	
North East Borough Water Authority	D&E	W-MA	11/15/2000	\$595,000.00	
North East Borough Water Authority	Construction	W-MA	5/7/2003	\$8,655,000.00	
North East Township Water & Sewer Authority	Construction	S-MA	4/4/1990	\$1,632,300.00	
North East Township Water & Sewer Authority	D&E	S-MA	9/14/2005	\$560,000.00	
North East Township Water & Sewer Authority	Construction	S-MA	11/9/2010	\$8,491,750.00	
Ridgeville Water Company/P. Di Franco	Construction	W-P	10/4/1988	\$24,500.00	
Ridgeville Water Company/P. Di Franco	Construction	W-P	4/4/1990	\$14,400.00	
Ridgeville Water Company/P. Di Franco	Construction	W-P	4/24/1991	\$13,349.00	
Ridgeville Water Company/P. Di Franco	Construction	W-P	3/23/1994	\$25,300.00	
Summit Township	Construction	F-M	7/12/1995	\$613,750.00	
Summit Township Water Authority	Construction	W-MA	8/22/1989	\$1,500,000.00	
Summit Township Water Authority	Construction	W-MA	7/12/1995	\$880,000.00	
Union City Borough Municipal Authority	Construction	W-MA	10/22/2014	\$1,737,740.00	\$952,260

Project	Purpose	Sewer/Water	Approved	Loan	Grant
Union City Borough Municipal Authority	Construction	W-MA	10/23/2013	\$3,094,763.00	\$4,405,237.00
Union City Borough Municipal Authority	Construction	S-MA	6/8/1988	\$1,400,000.00	\$-
Union City Borough Municipal Authority	Construction	W-MA	4/4/1990	\$140,338.00	\$-
Washington Township Sewer Authority	Construction	S-MA	4/14/2008	\$6,152,689.00	\$-
Wayne Township Sewer Authority	Construction	S-MA	11/30/1994	\$463,835.00	\$-
Wesleyville Borough	Construction	S-M	3/20/1996	\$528,400.00	\$-
Wesleyville Borough	Construction	F-M	3/20/1996	\$117,100.00	\$-
				\$134,272,386.00	\$12,351,703.00
					\$146,624,089.00

FAYETTE					140,024,009.00
Albert Gallatin Municipal Authority	Construction	W-MA	11/12/1992	\$1,237,400.00	\$-
Belle Vernon Borough	Construction	S-M	3/22/2006	\$880,450.00	\$974,300.00
Belle Vernon Borough Municipal Authority	Construction	S-MA	10/23/2007	\$3,447,462.00	\$-
Brownsville Municipal Authority	Construction	S-MA	7/7/2004	\$7,515,500.00	\$-
Brownsville Municipal Authority	Construction	S-MA	3/23/2005	\$3,560,000.00	\$-
Bullskin Township/Connellsville Township Joint Auth.	D&E	S-MA	11/18/1998	\$350,000.00	\$-
Bullskin Township/Connellsville Township Joint Auth.	Construction	S-MA	3/21/2001	\$250,000.00	\$1,000,000.00
Bullskin Township/Connellsville Township Joint Auth.	Construction	S-MA	3/21/2001	\$1,281,900.00	\$-
Colonial Joint Sewage Authority	D&E	S-MA	11/15/2000	\$350,000.00	\$-
Colonial Joint Sewage Authority	Construction	S-MA	5/7/2003	\$2,817,998.00	\$1,984,542.00
Connellsville City	Construction	F-M	11/18/1998	\$167,500.00	\$-
Connellsville Municipal Authority	Construction	S-MA	12/7/1988	\$5,100,000.00	\$500,000.00
Connellsville Municipal Authority	Construction	S-MA	7/21/2009	\$2,590,000.00	\$-
Fairchance Borough	Construction	W-M	10/4/1988	\$115,500.00	\$115,500.00
Fairchance Borough	Construction	W-M	3/15/1989	\$247,650.00	\$247,650.00
Fairchance Borough	Construction	W-M	11/20/2002	\$1,024,312.00	\$-
Fairchance Georges Joint Municipal Sewage Authority	Construction	S-MA	7/16/1997	\$762,000.00	\$-
Fairchance Georges Joint Municipal Sewage Authority	Construction	S-MA	7/12/2000	\$501,893.00	\$-
Fairchance Georges Joint Municipal Sewage Authority	Construction	S-MA	11/17/2004	\$7,599,272.00	\$1,000,000.00
Franklin Fayette Sewer Authority	Construction	S-MA	11/14/2001	\$897,190.00	\$1,543,285.00
Georges Creek Municipal Authority	Construction	S-MA	3/22/2000	\$1,200,000.00	\$1,000,000.00
Greater Uniontown Joint Sewage Plant Authority	Construction	S-MA	4/4/1990	\$789,000.00	\$-
Greater Uniontown Joint Sewage Plant Authority	Construction	S-MA	9/26/1990	\$3,384,000.00	\$-
Greater Uniontown Joint Sewage Plant Authority	Construction	S-MA	7/17/2002	\$14,807,670.00	\$-
Indian Creek Valley Water Authority	Construction	W-MA	12/6/1989	\$815,000.00	\$250,000.00
Indian Creek Valley Water Authority	Construction	W-MA	11/10/1993	\$2,701,100.00	\$-
Indian Creek Valley Water Authority	Construction	W-MA	7/18/2001	\$1,100,000.00	\$1,962,000.00
Indian Creek Valley Water Authority	Construction	W-MA	5/24/2006	\$3,200,000.00	\$-
Jefferson Township Authority	Construction	W-MA	7/18/2001	\$605,300.00	\$-
Markleysburg Borough	Construction	S-M	5/7/2003	\$41,403.00	\$2,467,597.00
Masontown Municipal Authority	Construction	S-MA	11/15/2000	\$907,604.00	\$2,722,812.00
Menallen Township Sewer Authority	Construction	S-MA	12/6/1989	\$1,271,500.00	\$500,000.00
Menallen Township Sewer Authority	Construction	S-MA	7/20/1994	\$2,069,585.00	\$250,000.00
Menallen Township Sewer Authority	Construction	S-MA	7/17/1996	\$592,280.00	\$-
Mountain Water Association	Construction	W-P	7/15/1998	\$482,000.00	\$-
Nicholson Township	Construction	W-M	7/14/1999	\$70,300.00	\$70,300.00
North Fayette County Municipal Authority	Construction	W-MA	8/22/1989	\$1,500,000.00	\$-
North Fayette County Municipal Authority	Construction	W-MA	11/30/1994	\$3,804,039.00	\$-
North Fayette County Municipal Authority	Construction	W-MA	3/26/1997	\$1,150,000.00	\$-
North Union Township Municipal Services Authority	Construction	S-MA	3/23/1994	\$436,500.00	\$- ¢
North Union Township Municipal Services Authority	Construction	S-MA	3/22/1995	\$1,552,581.00	\$-
North Union Township Municipal Services Authority	Construction	S-MA	5/7/2003	\$5,925,000.00	\$-
Ohiopyle Borough	Construction	S-M	4/25/2012	\$-	\$1,106,080.00
PA Environmental Council	Construction	NPS-PNIO	7/21/2009	\$- \$521.240.00	\$1,312,718.00
Perry Township	Construction	W-M	9/26/1990	\$521,240.00	\$250,000.00
Perry Township	Construction	W-M	7/16/1997	\$396,510.00	\$215,400.00

Project	Purpose	Sewer/Water	Approved	Loan	Grant
Perry Township Municipal Authority	Construction	S-MA	3/24/2004	\$1,120,298.00	\$2,124,137.00
Perryopolis Area Joint Authority	Construction	S-MA	4/22/1992	\$3,120,000.00	\$-
Perryopolis Area Joint Authority	Construction	S-MA	11/12/1992	\$1,651,150.00	\$-
Pleasant Valley Water Authority	Construction	W-MA	12/6/1989	\$690,627.00	\$-
Point Marion Borough	Construction	W-M	12/7/1988	\$500,000.00	\$900,000.00
R. Bruce Fike Sons Dairy, Inc.	Construction	S-P	7/16/1997	\$850,000.00	\$-
South Connellsville Borough Municipal Authority	Construction	S-MA	8/22/1989	\$100,000.00	\$-
South Connellsville Borough Municipal Authority	Construction	S-MA	7/12/2000	\$209,000.00	\$-
Southwestern Pennsylvania Water Authority	Construction	W-MA	3/15/1989	\$6,500,000.00	\$-
Southwestern Pennsylvania Water Authority	Construction	W-MA	3/20/2002	\$5,923,000.00	\$-
Southwestern Pennsylvania Water Authority	Construction	W-MA	4/20/2009	\$2,521,900.00	\$-
Southwestern Pennsylvania Water Authority	Construction	W-MA	4/20/2011	\$6,659,920.00	\$-
Southwestern Pennsylvania Water Authority	Construction	W-MA	7/18/2012	\$8,660,300.00	\$-
Uniontown, City	Construction	S-M	10/23/2012	\$500,000.00	\$-
Uniontown, City	Construction	S-M	3/20/2002	\$4,311,600.00	\$-
Uniontown, City	Construction	F-M	3/20/2002	\$1,464,000.00	\$-
Upper Tyrone Township Sewage Authtority	Construction	S-MA	10/22/2014	\$7,016,865.30	\$2,333,134.70
Washington Township Municipal Authority	Construction	W-MA	12/7/1988	\$675,000.00	\$-
Washington Township Municipal Authority	Construction	W-MA	11/17/1999	\$2,400,000.00	\$-
Washington Township Municipal Authority	D&E	S-MA	11/20/2002	\$712,000.00	\$-
Washington Township Municipal Authority	Construction	S-MA	10/23/2007	\$9,111,053.00	\$1,176,947.00
Westmoreland County Municipal Authority	Construction	W-MA	4/4/1990	\$7,000,000.00	\$-
Yough Sanitary Authority	Construction	S-MA	1/25/2006	\$928,550.00	\$623,950.00
				\$162,643,902.30	\$26,630,352.70
					\$189,274,255.00
FOREST					
Hickory Township, Forest County	Construction	S-M	1/21/2014	\$-	\$575,000.00
Hickory Township, Forest County	Construction	S-M	4/22/2014	\$370,500.00	\$279,500.00
Jenks Township Municipal Authority	D&E	S-MA	4/24/1991	\$41,804.00	\$-
Jenks Township Municipal Authority	Construction	S-MA	4/22/1992	\$1,298,767.00	\$250,000.00
				\$1,711,071.00	\$1,104,500.00
					\$2,815,571.00
FRANKLIN					
Antrim Township Municipal Authority	Construction	W-MA	7/18/2001	\$265,000.00	\$-
Antrim Township Municipal Authority	Construction	W-MA	1/22/2008	\$1,863,430.00	\$-
Bear Valley Franklin County Joint Authority	Construction	W-MA	1/15/2015	\$11,500,000.00	\$-
Bear Valley Joint Authority	D&E	W-MA	11/15/2000	\$450,000.00	\$-
Chambersburg Borough	Construction	W-MA	7/18/2001	\$4,400,000.00	\$-
Dry Run Water Association	Construction	W-P	11/19/1997	\$148,281.00	\$72,219.00
Greencastle Area, Franklin County Water Authority	Construction	W-MA	11/10/1993	\$3,680,000.00	\$-
Greencastle Area, Franklin County Water Authority	Construction	W-MA	7/12/2000	\$1,255,000.00	\$-
Greencastle Authority	Construction	S-MA	12/7/1988	\$2,200,000.00	\$-
Guilford Water Authority	Construction	W-MA	12/7/1988	\$10,000,000.00	\$-
Mercersburg Borough	Construction	S-M	7/17/1996	\$1,160,225.00	\$-
Metal Township Municipal Authority	D&E	S-MA	7/17/1996	\$147,100.00	\$-
Metal Township Municipal Authority	Construction	S-MA	7/15/1998	\$1,351,396.00	\$175,000.00
Metal Township Municipal Authority	Construction	S-MA	3/21/2001	\$290,487.00	\$1,457,000.00
Metal Township Municipal Authority	Construction	S-MA	4/14/2008	\$612,500.00	\$-
Peters Township Municipal Auth. of Franklin County	Construction	S-MA	1/30/1991	\$1,913,667.00	\$-
Saint Thomas Township Municipal Authority	Construction	S-M	8/22/1989	\$1,532,615.00	\$500,000.00
Saint Thomas Township Municipal Authority	Construction	S-MA	11/30/1994	\$95,542.00	\$-
Shippensburg Borough Authority	Construction	W-MA	8/22/1989	\$4,875,000.00	\$250,000.00
Washington Township Municipal Authority	Construction	S-MA	11/29/1995	\$2,614,690.00	\$-
Waynesboro Borough Authority	Construction	S-MA	6/8/1988	\$3,349,300.00	\$-
Waynesboro Borough Authority	Construction	W-MA	10/30/1991	\$3,552,000.00	\$-

roject	Purpose	Sewer/Water	Approved	Loan	Grant
Waynesboro Borough Authority	Construction	W-MA	1/22/2008	\$2,600,000.00	\$-
Waynesboro Borough Authority	Construction	F-M	7/20/2010	\$6,300,000.00	\$-
Waynesboro Borough Authority	Construction	S-MA	7/20/2011	\$11,164,910.00	\$-
Women In Need, Inc.	Construction	NPS-PNIO	1/15/2015	\$231,320.00	\$-
				\$77,552,463.00	\$2,454,219.00
					\$80,006,682.00
ULTON					
Bethel Township	D&E	S-M	3/24/1993	\$75,000.00	\$
Bethel Township	Construction	S-M	11/10/1993	\$305,502.00	\$96,898.00
Fulton County Conservation District	Construction	NPS-MA	7/20/2010	\$-	\$837,131.00
Harvey C. Souders	Construction	NPS-PNIO	10/22/2014	\$-	\$383,030.00
Hustontown Joint Sewage Authority	Construction	S-MA	3/21/2001	\$304,622.00	\$1,335,378.00
Hustontown Joint Sewage Authority	Construction	S-MA	3/22/2006	\$636,646.00	\$704,509.00
McConnellsburg Borough Municipal Authority	Construction	W-MA	8/22/1989	\$90,300.00	\$
Todd Township	Construction	S-M	7/17/2002	\$196,775.00	\$
	0011011 40011011	• • •	,, _, _, _, _, _,	\$1,608,845.00	\$3,356,946.0
				+_,5,0,5,50	\$4,965,791.0
REENE					¢ 1/3 03/13 110
AMD Reclamation, Inc.	Construction	S-P	7/23/2003	\$4,324,645.00	\$
AMD Reclamation, Inc.	Construction	S-P	11/17/2004	\$9,500,000.00	\$
Blacksville Area Water and Sewer Authority	Construction	S-MA	7/8/1992	\$98,258.00	, \$98,258.0
Brave Water and Sewer Authority	Construction	W-MA	12/7/1988	\$30,000.00	\$500,000.00
Brave Water and Sewer Authority	Construction	S-MA	11/30/1994	\$232,970.00	\$
Brave Water and Sewer Authority	Construction	S-MA	11/18/1998	\$57,500.00	\$57,500.0
Carmichaels Borough Municipal Authority	Construction	W-MA	6/8/1988	\$499,800.00	\$57,500.0
Carmichaels Borough Municipal Authority	Construction	W-MA	3/20/1996	\$475,000.00	\$
Carmichaels Borough Municipal Authority	Construction	W-MA	3/22/2000	\$321,500.00	\$
Carmichaels Borough Municipal Authority	Construction	W-MA	1/21/2014	\$610,000.00	\$
Center Township	D&E	S-M	5/7/2003	\$122,500.00	\$
Center Township	Construction	S-M	11/17/2004	\$122,500.00	\$1,300,000.0
Dry Tavern Sewer Authority	Construction	S-MA	12/7/1988	\$97,798.00	\$352,202.0
Dry Tavern Sewer Authority	Construction	S-MA	12/7/1988	\$150,000.00	\$150,000.0
Dry Tavern Sewer Authority	Construction	S-MA S-MA	3/23/2005	\$1,868,986.00	\$1,131,014.0
Dry Tavern Sewer Authority	Construction	S-MA	4/22/2015	\$741,500.00	\$2,710,000.0
East Dunkard Water Association	Construction	W-PNIO	3/23/2010	\$3,956,997.00	\$2,204,025.0
East Dunkard Water Authority	Construction	W-MA	7/22/2014	\$4,443,755.00	\$5,040,141.0
Franklin Township Sewer Authority	Construction		11/20/2002		
Greene Cove Enterprises, Inc.	Construction	S-MA S-P		\$1,300,000.00	\$
Greene Cove Enterprises, Inc.	Construction		3/24/2004	\$155,500.00	\$
Greensboro Monongahela Township Joint Sewer Authority		S-P	11/9/2005	\$330,000.00	
	Construction	S-MA	11/30/1994	\$895,000.00	\$250,000.0
Greensboro Monongahela Township Joint Sewer Authority	Construction	S-MA	4/20/2009	\$1,350,261.00	\$4,255,922.0
Lower Ten Mile Joint Sewer Authority	Construction	S-MA	11/30/1994	\$1,546,500.00	\$
Mount Morris Water and Sewage Authority	Construction	W-MA	3/23/1994	\$344,095.00	\$
Rices Landing Borough	D&E	S-M	11/19/1997	\$170,000.00	\$
Rices Landing Borough	Construction	S-M	11/18/1998	\$1,314,500.00	\$802,670.00
Southwestern PA Water Authority	Construction	W-MA	1/30/1991	\$804,400.00	\$
Southwestern PA Water Authority	Construction	W-MA	4/22/1992	\$10,627,000.00	\$
Southwestern PA Water Authority	Construction	W-MA	3/26/1997	\$3,320,312.00	¢ 5 2 5 6 0 0
Southwestern PA Water Authority	Construction	W-MA	7/18/2001	\$71,250.00	\$535,600.0
Southwestern PA Water Authority	Construction	W-MA	11/19/2003	\$1,836,000.00	\$2,150,000.0
Southwestern PA Water Authority	Construction	W-MA S-M	10/23/2007 12/7/1988	\$5,216,000.00 \$1,524,734.00	\$ \$865,266.0
Waynesburg Borough	Construction				

\$80,739,359.00

Dec la cit	Dumana	Carrier /Martan	A	L	Current
Project	Purpose	Sewer/Water	Approved	Loan	Grant
HUNTINGDON					
Alexandria Borough Porter Twp. Joint Sewer Authority	Construction	S-MA	3/24/1993	\$1,351,000.00	\$-
Alexandria Borough Porter Twp. Joint Sewer Authority	Construction	S-MA	11/19/2003	\$9,070,000.00	\$-
Alexandria Borough Porter Twp. Joint Sewer Authority	Construction	S-MA	10/27/2009	\$4,752,081.00	\$2,617,919.00
Alexandria Borough Porter Twp. Joint Sewer Authority	Construction	S-MA	7/20/2010	\$1,087,889.00	\$3,104,311.00
Alexandria Borough Water Authority	Construction	W-MA	8/22/1989	\$355,000.00	\$250,000.00
Alexandria Borough Water Authority	Construction	W-MA	5/7/2003	\$995,422.00	\$454,578.00
Berg Electronics	Construction	S-P	3/22/1995	\$1,425,875.00	\$-
Borough of Huntingdon	Construction	M-M	1/22/2013	\$12,275,475.00	\$2,779,525.00
Broad Top City Water Authority	Construction	W-MA	12/6/1989	\$122,130.00	\$122,130.00
Broad Top City Water Authority	Construction	W-MA	4/20/2009	\$1,150,953.00	\$1,949,047.00
Cromwell Township	D&E	S-M	7/18/2001	\$138,000.00	\$-
Dudley-Carbon TwpCoalmont Joint Mun. Authority	D&E	S-MA	3/21/2001	\$296,000.00	\$-
Dudley-Carbon TwpCoalmont Joint Mun. Authority	D&E	S-MA	7/17/2002	\$65,000.00	\$-
Dudley-Carbon TwpCoalmont Joint Mun. Authority	Construction	S-MA	3/22/2006	\$1,464,000.00	\$-
Dudley-Carbon TwpCoalmont Joint Mun. Authority	Construction	S-MA	3/22/2006	\$130,109.00	\$3,262,891.00
Hopewell Township	D&E	S-M	3/24/2004	\$94,400.00	\$-
Hopewell Township	Construction	S-M	3/23/2005	\$375,394.00	\$514,481.00
Huntingdon Borough	Construction	W-M	10/30/1991	\$6,014,750.00	\$-
Huntingdon Borough	Construction	S-M	11/30/1994	\$773,200.00	\$250,000.00
Huntingdon Borough	Construction	S-M	11/17/2004	\$984,000.00	\$-
Huntingdon Borough	Construction	S-M	7/21/2009	\$-	\$5,975,000.00
Mapleton Area Joint Municipal Authority	D&E	S-MA	3/20/1996	\$95,619.00	\$90,881.00
Mapleton Municipal Authority	Construction	W-MA	7/12/1995	\$431,875.00	\$124,925.00
Marklesburg Volunteer Fire Company	Construction	NPS-PNIO	10/22/2014	\$-	\$370,050.00
Mount Union Municipal Authority	D&E	S-MA	7/12/1995	\$350,000.00	\$-
Mount Union Municipal Authority	Construction	S-MA	3/22/2000	\$2,655,700.00	\$1,000,000.00
Mount Union Municipal Authority	Construction	S-MA	7/21/2009	\$972,591.00	\$-
Oneida Township	Construction	S-M	7/18/1990	\$549,603.00	\$500,000.00
Orbisonia-Rockhill Joint Municipal Authority	Construction	S-MA	7/15/1998	\$290,695.00	\$-
Orbisonia-Rockhill Joint Municipal Authority	Construction	W-MA	7/15/1998	\$1,008,574.00	\$-
Orbisonia-Rockhill Joint Municipal Authority	Construction	S-MA	3/24/2004	\$900,899.00	\$1,691,767.00
Orbisonia-Rockhill Joint Municipal Authority	Construction	S-MA	4/20/2009	\$-	\$2,781,912.00
Petersburg Borough Authority	Construction	W-MA	7/21/1993	\$1,200,000.00	\$2,701,912.00
Petersburg Borough Authority	Construction	W-MA	11/17/2004	\$919,855.00	\$280,145.00
Shirley Township General Authority	Construction	S-MA	7/12/2000	\$729,318.00	\$499,982.00
Spring Creek Joint Sewer Authority	Construction	S-MA	4/20/2009	\$729,518.00	\$2,120,000.00
Three Springs Borough	Construction	W-M	11/12/1992	\$237,475.00	\$2,120,000.00
Township of Cromwell	Construction	S-M	7/16/2013		\$298,390.00
Walker Township Municipal Authority	Construction	W-MA	8/22/1989	\$1,118,277.00	
Warriors Mark General Authority				\$1,877,023.00	\$- ¢
5	Construction	W-MA	3/23/2005	\$245,000.00	\$-
Wood-Broad Top-Wells Joint Municipal Authority	Construction	W-MA	3/20/1996	\$781,550.00	\$243,650.00
Wood-Broad Top-Wells Joint Municipal Authority	Construction	S-MA	7/17/1996	\$203,765.00	\$180,515.00
				\$57,488,497.00	\$31,462,099.00
					\$88,950,596.00
INDIANA					
Blairsville Municipal Authority	Construction	W-MA	8/22/1989	\$850,000.00	\$250,000.00
Blairsville Municipal Authority	Construction	S-MA	10/30/1991	\$4,165,000.00	\$-
Blairsville Municipal Authority	Construction	W-MA	3/24/2004	\$947,900.00	\$-
Blairsville Municipal Authority	Construction	S-MA	7/21/2009	\$3,000,000.00	\$10,455,044.00
Burrell Township Sewer Authority	D&E	S-MA	4/4/1990	\$220,400.00	\$-

2	6	
5	U	

Construction

Construction

D&E

Construction

S-MA

S-MA

S-MA

W-MA

3/22/1995

3/22/1995

1/30/1991

4/4/1990

\$598,600.00

\$350,000.00

\$365,500.00

\$3,098,246.00

\$-

\$-

\$-

\$-

Burrell Township Sewer Authority

Burrell Township Sewer Authority

Central Indiana County Joint Sewer Authority

Central Indiana County Water Authority

Project	Purpose	Sewer/Water	Approved	Loan	Grant
Central Indiana County Water Authority	Construction	W-MA	7/20/2010	\$2,030,000.00	\$-
Glen Campbell Borough	Construction	S-M	7/17/2002	\$72,508.00	\$1,460,192.00
Green Township Municipal Authority	Construction	W-MA	4/25/2012	\$1,912,391.00	\$2,170,609.00
Highridge Water Authority	Construction	W-MA	11/10/1993	\$6,715,890.00	\$-
Highridge Water Authority	Construction	W-MA	10/27/2008	\$7,043,900.00	\$-
Indiana Borough	Construction	S-M	3/22/2000	\$8,828,500.00	\$-
Indiana County Municipal Services Authority	Construction	S-MA	11/20/2002	\$166,867.00	\$3,984,133.00
Indiana County Municipal Services Authority	Construction	W-MA	7/8/1992	\$1,267,878.00	\$-
Indiana County Municipal Services Authority	Construction	W-MA	11/30/1994	\$1,131,264.00	\$-
Indiana County Municipal Services Authority	Construction	W-MA	11/29/1995	\$850,000.00	\$-
Indiana County Municipal Services Authority	Construction	S-MA	11/18/1998	\$425,000.00	\$-
Indiana County Municipal Services Authority	Construction	W-MA	7/12/2000	\$455,500.00	\$-
Indiana County Municipal Services Authority	D&E	S-MA	11/15/2000	\$2,770,000.00	\$2,770,000.00
Indiana County Municipal Services Authority	Construction	W-MA	11/17/2004	\$11,714,350.00	\$-
Indiana County Municipal Services Authority	Construction	W-MA	10/27/2008	\$3,952,496.00	\$-
Indiana County Municipal Services Authority	Construction	W-MA	1/26/2009	\$4,385,244.00	\$1,389,938.00
Indiana County Municipal Services Authority	Construction	W-MA	7/20/2010	\$-	\$3,480,000.00
Indiana County Municipal Services Authority	Construction	W-MA	11/9/2010	\$6,108,654.00	\$1,997,346.00
Indiana County Municipal Services Authority	Construction	W-MA	7/16/2013	\$2,230,054.00	\$2,169,946.00
Indiana County Municipal Services Authority	Construction	W-MA	7/16/2013	\$1,031,145.00	\$1,508,855.00
Indiana County Municipal Services Authority	Construction	S-MA	7/23/2003	\$51,667.00	\$2,253,333.00
Indiana County Municipal Services Authority	Construction	S-MA	7/20/2010	\$-	\$1,952,000.00
Indiana County Municipal Services Authority	Construction	S-MA	7/20/2011	\$2,539,500.00	\$-
Indiana County Municipal Services Authority	Construction	S-MA	11/9/2010	\$1,325,000.00	\$1,955,500.00
Indiana County Municipal Services Authority	Construction	W-MA	11/17/2004	\$254,227.00	\$901,643.00
John F. Kuntz	D&E	W-P	12/6/1989	\$10,000.00	\$-
John F. Kuntz	Construction	W-P	7/18/1990	\$90,217.00	\$-
Lower Indiana County Municipal Authority	Construction	W-MA	12/6/1989	\$475,000.00	\$-
Lower Indiana County Municipal Authority	Construction	W-MA	3/20/2002	\$680,500.00	\$-
Pine Tree Mobile Home Park	Construction	W-P	8/22/1989	\$140,000.00	\$-
Saltsburg Borough	Construction	S-M	7/18/2006	\$260,000.00	\$-
Saltsburg Borough	Construction	S-M	10/23/2013	\$1,602,665.00	\$1,582,335.00
Westmoreland County Municipal Authority	Construction	W-MA	7/21/1993	\$204,000.00	\$-
Westmoreland County Municipal Authority	Construction	W-MA	3/25/1998	\$568,325.00	\$-
Westmoreland County Municipal Authority	Construction	W-MA	3/22/2000	\$2,595,325.00	\$-
Westmoreland County Municipal Authority	Construction	W-MA	5/24/2006	\$363,652.00	\$318,348.00
				\$87,847,365.00	\$40,599,222.00

^{\$87,847,365.00 \$40,599,222.00}

^{\$128,446,587.00}

JEFFERSON					,,.
	0 1 11	717 36 4	0/15/1000	to (5,000,00	*
Brockway Borough Municipal Authority	Construction	W-MA	3/15/1989	\$945,000.00	\$-
Brockway Area Sewage Authority	Construction	S-MA	3/24/2004	\$16,246,020.00	\$-
Brookville Municipal Authority	Construction	W-MA	9/26/1990	\$238,807.00	\$-
Brookville Municipal Authority	Construction	W-MA	7/21/2009	\$10,855,000.00	\$-
Corsica Borough	D&E	S-M	7/17/1996	\$125,000.00	\$-
Corsica Borough	Construction	S-M	11/19/1997	\$636,800.00	\$632,800.00
Falls Creek Borough Municipal Authority	Construction	S-MA	3/25/1998	\$2,038,237.00	\$286,123.00
Falls Creek Borough Municipal Authority	D&E	S-MA	3/20/2002	\$95,650.00	\$-
Falls Creek Borough Municipal Authority	D&E	W-MA	3/20/2002	\$100,000.00	\$-
Falls Creek Borough Municipal Authority	Construction	S-MA	11/20/2002	\$1,863,000.00	\$-
Falls Creek Borough Municipal Authority	Construction	W-MA	11/20/2002	\$1,660,500.00	\$1,000,000.00
Falls Creek Borough Municipal Authority	Construction	S-MA	7/23/2003	\$1,940,000.00	\$-
Jefferson County Conservation District	Construction	NPS-MA	7/20/2011	\$-	\$750,000.00
Knox Township Municipal Authority	Construction	W-MA	10/30/1991	\$190,000.00	\$190,000.00
Reynoldsville Borough Municipal Authority	D&E	W-MA	7/18/1990	\$91,319.00	\$-
Reynoldsville Borough Municipal Authority	Construction	W-MA	11/12/1992	\$2,436,400.00	\$-
Reynoldsville Borough Municipal Authority	Construction	F-M	3/23/1994	\$230,000.00	\$-

Project	Purpose	Sewer/Water	Approved	Loan	Grant
Reynoldsville Sewage Authority	Construction	S-MA	3/23/2005	\$2,200,000.00	\$-
Rose Township Municipal Authority	Construction	S-MA	3/23/2005	\$1,768,660.00	\$1,060,588.00
Summerville Borough Municipal Authority	D&E	S-MA	7/17/1996	\$175,000.00	\$-
Summerville Borough Municipal Authority	Construction	S-MA	3/25/1998	\$1,499,377.00	\$286,123.00
Summerville Borough Municipal Authority	Construction	S-MA	3/22/2000	\$1,067,000.00	\$1,000,000.00
Sykesville Borough Council	Construction	S-M	3/24/1999	\$4,098,364.00	\$727,671.00
Winslow Township	Construction	S-M	7/14/2008	\$2,331,817.00	\$265,483.00
Winslow Township	Construction	W-M	7/14/2008	\$2,178,691.00	\$255,809.00
Winslow Township	Construction	W-M	1/26/2009	\$1,675,496.00	\$759,004.00
•			, ,	\$56,686,138.00	\$7,213,601.00
					\$63,899,739.00
JUNIATA	0	C M	1/05/0000	¢(00.001.00	¢
Delaware Township	Construction	S-M	1/25/2006	\$422,331.00	\$-
East Waterford Sewer Authority	Construction	S-MA	5/24/2006	\$563,733.00	\$444,136.00
Empire Kosher Poultry, Inc.	Construction	S-P	7/12/1995	\$1,600,000.00	\$-
McAlisterville Area Joint Authority	Construction	W-MA	1/22/2008	\$593,384.00	\$-
Mifflintown Municipal Authority	Construction	W-MA	7/17/2007	\$7,137,000.00	\$-
Milford Township	D&E	S-M	7/7/2004	\$122,500.00	\$-
Milford Township	Construction	S-M	10/24/2006	\$1,640,146.00	\$470,854.00
Richfield Area Joint Authority	Construction	S-MA	11/19/1997	\$2,785,832.00	\$395,668.00
Twin Boroughs Sanitary Authority	Construction	S-MA	3/24/1999	\$476,000.00	\$-
Walker Township Municipal Authority	Construction	S-MA	8/22/1989	\$692,745.00	\$-
				\$16,033,671.00	\$1,310,658.00
LACKAWANNA					\$17,344,329.00
Abington Regional Wastewater Authority	Construction	S-MA	10/23/2012	\$9,735,970.00	\$-
Aqua PA	Construction	W-P	7/18/2001	\$5,538,900.00	\$-
Aqua PA	Construction	W-P	11/19/2003	\$1,901,700.00	\$-
Aqua PA	Construction	W-P	3/23/2005	\$1,151,300.00	\$-
Aqua PA	Construction	W-PIO	10/27/2009	\$3,856,510.00	\$-
Covington Township Sewer Authority	D&E	S-MA	7/18/1990	\$351,225.00	\$-
Covington Township Sewer Authority	Construction	S-MA	4/22/1992	\$5,778,415.00	\$250,000.00
Covington Township Sewer Authority	Construction	S-MA	4/22/1992	\$1,187,500.00	\$-
Dempsey Uniform and Linen Supply, Inc.	Construction	S-P	9/14/2005	\$661,000.00	\$-
East Benton Packing Company	Construction	S-P	7/21/1993	\$153,000.00	\$-
Fell Township	Construction	S-M	10/30/1991	\$2,315,000.00	\$500,000.00
Jefferson Township	D&E	S-M	11/12/1992	\$350,000.00	\$-
Jefferson Township Sewer Authority	Construction	S-MA	7/17/1996	\$10,650,000.00	\$-
Jefferson Township Sewer Authority	Construction	S-MA	7/18/2001	\$11,000,000.00	\$-
Lackawanna County	Construction	F-M	7/16/1997	\$244,008.00	\$-
Lackawanna River Basin Sewer Authority	Construction	S-MA	9/26/1990	\$3,584,383.00	\$500,000.00
Lackawanna River Basin Sewer Authority	Construction	S-MA	3/23/1994	\$4,680,000.00	\$-
Lackawanna River Basin Sewer Authority	Construction	S-MA	7/21/2009	\$1,808,288.00	\$-
Lackawanna River Basin Sewer Authority	Construction	S-MA	7/21/2009	\$30,673,263.00	\$-
-	Construction	S-MA	7/21/2009	\$985,501.00	\$-
Lower Lackawanna Valley Sanitary Authority			.,,	4	
Lower Lackawanna Valley Sanitary Authority		S-MA	7/21/2009	\$3,142,940,00	S-
Lower Lackawanna Valley Sanitary Authority	Construction	S-MA S-M	7/21/2009	\$3,142,940.00 \$1,181,480.00	\$- \$-
Lower Lackawanna Valley Sanitary Authority Moosic Borough	Construction Construction	S-M	7/18/1990	\$1,181,480.00	\$-
Lower Lackawanna Valley Sanitary Authority Moosic Borough Moscow Water Company	Construction Construction Construction	S-M W-P	7/18/1990 12/6/1989	\$1,181,480.00 \$225,000.00	\$- \$225,000.00
Lower Lackawanna Valley Sanitary Authority Moosic Borough Moscow Water Company Olwen Heights	Construction Construction Construction Construction	S-M W-P W-P	7/18/1990 12/6/1989 6/8/1988	\$1,181,480.00 \$225,000.00 \$225,000.00	\$- \$225,000.00 \$-
Lower Lackawanna Valley Sanitary Authority Moosic Borough Moscow Water Company Olwen Heights Olyphant Borough	Construction Construction Construction Construction Construction	S-M W-P W-P S-M	7/18/1990 12/6/1989 6/8/1988 7/21/2009	\$1,181,480.00 \$225,000.00 \$225,000.00 \$2,715,000.00	\$- \$225,000.00 \$- \$-
Lower Lackawanna Valley Sanitary Authority Moosic Borough Moscow Water Company Olwen Heights Olyphant Borough PA Urban & Community Forestry Council	Construction Construction Construction Construction Construction Construction	S-M W-P W-P S-M NPS-PNIO	7/18/1990 12/6/1989 6/8/1988 7/21/2009 7/21/2009	\$1,181,480.00 \$225,000.00 \$225,000.00 \$2,715,000.00 \$-	\$- \$225,000.00 \$- \$300,000.00
Lower Lackawanna Valley Sanitary Authority Moosic Borough Moscow Water Company Olwen Heights Olyphant Borough PA Urban & Community Forestry Council Pennsylvania American Water Company	Construction Construction Construction Construction Construction Construction Construction	S-M W-P W-P S-M NPS-PNIO W-P	7/18/1990 12/6/1989 6/8/1988 7/21/2009 7/21/2009 10/4/1988	\$1,181,480.00 \$225,000.00 \$225,000.00 \$2,715,000.00 \$- \$3,000,000.00	\$- \$225,000.00 \$- \$300,000.00 \$-
Lower Lackawanna Valley Sanitary Authority Moosic Borough Moscow Water Company Olwen Heights Olyphant Borough PA Urban & Community Forestry Council	Construction Construction Construction Construction Construction Construction	S-M W-P W-P S-M NPS-PNIO	7/18/1990 12/6/1989 6/8/1988 7/21/2009 7/21/2009	\$1,181,480.00 \$225,000.00 \$225,000.00 \$2,715,000.00 \$-	\$- \$225,000.00 \$- \$300,000.00

Project	Purpose	Sewer/Water	Approved	Loan	Grant
Roaring Brook Township Sewer Authority	D&E	S-MA	3/22/2000	\$350,000.00	\$-
Scott Township Sewer and Water Authority	D&E	S-MA	11/30/1994	\$350,000.00	\$-
Scranton City Sewer Authority	Construction	S-MA	11/15/2000	\$5,314,000.00	\$-
Scranton City Sewer Authority	Construction	S-MA	7/18/2001	\$4,947,000.00	\$-
Scranton City Sewer Authority	Construction	S-MA	11/20/2002	\$2,874,649.00	\$-
Scranton City Sewer Authority	Construction	S-MA	3/24/2004	\$3,944,160.00	\$-
Scranton City Sewer Authority	Construction	S-MA	4/17/2007	\$4,703,000.00	\$-
Scranton City Sewer Authority	Construction	S-MA	11/9/2010	\$17,697,528.00	\$-
South Abington Sewer Authority	Construction	S-MA	12/7/1988	\$370,000.00	\$-
Spring Brook Township Sewer Authority	Construction	S-MA	7/8/1992	\$399,655.00	\$-
Taylor Borough	Construction	S-M	4/4/1990	\$263,725.00	\$-
Thornhurst Country Club Estates	Construction	W-P	8/22/1989	\$315,000.00	\$-
				\$157,111,750.00	\$1,775,000.00
					\$158,886,750.00

^{\$158,886,750.00}

LANCASTER					190,000,790.00
Akron Borough	Construction	W-M	7/7/2004	\$600,000.00	\$-
Benuel P. King	Construction	NPS-PNIO	1/21/2014	\$-	\$327,147.00
Bion PA	Construction	S-P	1/26/2009	\$7,754,000.00	\$-
Christiana Borough Authority	Construction	S-MA	9/26/1990	\$1,357,488.00	\$500,000.00
Columbia Water Company	Construction	W-P	9/26/1990	\$5,198,000.00	\$-
Columbia Water Company	Construction	W-M	10/26/2011	\$15,250,000.00	\$-
Conoy Township	Construction	S-M	7/8/1992	\$4,263,000.00	\$250,000.00
Daniel B. Stoltzfus	Construction	NPS-PNIO	1/15/2015	\$-	\$597,455.00
DMJ Partners, LLC	Construction	S-P	1/23/2007	\$2,900,000.00	\$-
East Cocalico Township Authority	Construction	W-MA	8/22/1989	\$2,300,000.00	\$-
East Donegal Township Municipal Authority	Construction	W-MA	8/22/1989	\$371,000.00	\$-
East Donegal Township Municipal Authority	Construction	W-MA	4/22/1992	\$267,899.00	\$-
East Earl Sewer Authority	Construction	S-M	11/20/2002	\$2,388,200.00	\$-
East Hempfield Township	Construction	F-M	3/23/1994	\$1,229,000.00	\$-
East Hempfield Township	Construction	F-M	5/7/2003	\$750,000.00	\$-
Ephrata Borough Authority	Construction	S-MA	7/17/1996	\$7,897,800.00	\$-
Georgetown Area Sewer Authority	D&E	S-MA	11/12/1992	\$128,000.00	\$-
Georgetown Area Sewer Authority	Construction	S-MA	3/23/1994	\$1,157,000.00	\$250,000.00
Horst Ventures, LLP	Construction	S-P	1/23/2007	\$6,500,000.00	\$-
Joseph S. Smucker, Jr.	Construction	NPS-PNIO	7/22/2014	\$-	\$208,842.00
Lancaster City	Construction	W-M	3/21/2001	\$960,000.00	\$-
Lancaster City	Construction	S-M	5/24/2006	\$1,558,289.00	\$-
Lancaster City	Construction	S-M	7/21/2009	\$2,000,000.00	\$-
Lancaster City	Construction	NPS-M	4/20/2011	\$7,000,000.00	\$-
Lancaster City	Construction	S-M	1/21/2014	\$5,500,000.00	\$-
Lancaster County Conservation District	Construction	NPS-MA	7/20/2010	\$213,000.00	\$-
Lancaster County Conservation District	Construction	NPS-MA	7/20/2010	\$-	\$495,000.00
Lancaster County Conservation District	Construction	NPS-MA	7/20/2011	\$-	\$176,210.00
Lancaster County Conservation District	Construction	NPS-MA	7/20/2011	\$-	\$163,213.00
Lancaster County Conservation District	Construction	NPS-MA	7/20/2011	\$-	\$657,050.00
Lancaster County Conservation District	Construction	NPS-MA	7/20/2011	\$-	\$573,188.00
Lancaster County Conservation District	Construction	NPS-MA	7/20/2011	\$-	\$157,534.00
Lancaster County Conservation District	Construction	NPS-MA	7/20/2011	\$-	\$212,056.00
Lancaster County Conservation District	Construction	NPS-MA	10/26/2011	\$-	\$518,855.00
Lancaster County Conservation District	Construction	NPS-MA	1/25/2012	\$-	\$579,775.00
Lancaster County Conservation District	Construction	NPS-MA	1/25/2012	\$-	\$176,563.00
Lancaster County Conservation District	Construction	NPS-MA	4/25/2012	\$-	\$296,360.00
Lancaster County Conservation District	Construction	NPS-MA	4/25/2012	\$-	\$353,820.00
Lancaster County Conservation District	Construction	NPS-MA	4/25/2012	\$-	\$1,002,715.00
Lancaster County Conservation District	Construction	NPS-MA	4/25/2012	\$-	\$265,580.00

Project	Purpose	Sewer/Water	Approved	Loan	Grant
Lancaster County Conservation District	Construction	NPS-MA	7/18/2012	\$470,542.00	\$-
Lancaster County Conservation District	Construction	NPS-MA	7/18/2012	\$-	\$131,613.00
Lancaster County Conservation District	Construction	NPS-MA	7/18/2012	\$-	\$221,905.00
Lancaster County Conservation District	Construction	NPS-MA	10/23/2012	\$213,590.00	\$50,304.00
Lancaster County Conservation District	Construction	NPS-MA	7/20/2010	\$291,100.00	\$-
Lancaster County Conservation District	Construction	NPS-MA	11/9/2010	\$-	\$240,594.00
Lancaster County Conservation District	Construction	NPS-MA	4/20/2011	\$-	\$425,397.00
Lancaster County Conservation District	Construction	NPS-MA	4/20/2011	\$-	\$148,802.00
Leacock Township Sewer Authority	Construction	S-MA	1/30/1991	\$1,296,400.00	\$500,000.00
Manheim Borough Authority	Construction	W-M	3/20/2002	\$100,000.00	\$-
Manheim Borough Authority	Construction	W-M	11/20/2002	\$1,300,000.00	\$-
Marietta Gravity Water Company	D&E	W-P	1/30/1991	\$263,049.00	\$-
Marietta Gravity Water Company	Construction	W-P	3/23/1994	\$1,027,306.00	\$-
Marlin Becker	Construction	NPS-PNIO	4/22/2014	\$-	\$619,208.00
Mount Hope Nazarene Retirement Community	Construction	S-PNIO	4/22/2014	\$883,659.00	\$-
New Holland Borough Authority	Construction	W-MA	4/24/1991	\$3,166,500.00	\$-
Paradise Township Sewer Authority	Construction	S-MA	11/10/1993	\$758,350.00	\$-
Ridgewood Manor Inc.	Construction	S-PIO	10/22/2014	\$1,000,000.00	\$-
Salisbury Township	Construction	S-M	11/17/1999	\$1,873,897.00	\$-
Salisbury Township	Construction	S-M	3/22/2006	\$1,898,800.00	\$2,101,200.00
Samuel K. Glick	Construction	NPS-PNIO	10/23/2013	\$-	\$270,188.00
Strasburg Township	Construction	S-M	7/22/2014	\$1,405,997.00	\$1,639,003.00
Terre Hill Borough	Construction	S-M	12/7/1988	\$355,000.00	\$-
West Cocalico Township Authority	Construction	W-MA	7/17/2002	\$834,820.00	\$-
West Donegal Township Authority	Construction	W-MA	4/22/1992	\$755,000.00	\$-
				\$95,436,686.00	\$14,109,577.00 \$109,546,263.00
LAWRENCE					2007010720000
LAWRENCE Aqua PA	Construction	W-P	10/4/2000	\$1,815,000.00	\$-
	Construction Construction	W-P W-P	10/4/2000 10/23/2007		
Aqua PA				\$1,815,000.00	\$-
Aqua PA Aqua PA	Construction	W-P	10/23/2007	\$1,815,000.00 \$1,283,150.00	\$- \$-
Aqua PA Aqua PA Bessemer Borough	Construction D&E	W-P S-M	10/23/2007 10/30/1991	\$1,815,000.00 \$1,283,150.00 \$350,000.00	\$- \$- \$-
Aqua PA Aqua PA Bessemer Borough Bessemer Municipal Authority	Construction D&E Construction	W-P S-M S-M	10/23/2007 10/30/1991 3/24/1993	\$1,815,000.00 \$1,283,150.00 \$350,000.00 \$6,126,000.00	\$- \$- \$- \$250,000.00
Aqua PA Aqua PA Bessemer Borough Bessemer Municipal Authority Ellport Borough/Lawrence County Sewer Authority	Construction D&E Construction Construction	W-P S-M S-M S-MA	10/23/2007 10/30/1991 3/24/1993 3/23/2005	\$1,815,000.00 \$1,283,150.00 \$350,000.00 \$6,126,000.00 \$3,150,000.00	\$- \$- \$- \$250,000.00 \$-
Aqua PA Aqua PA Bessemer Borough Bessemer Municipal Authority Ellport Borough/Lawrence County Sewer Authority Ellwood City Borough	Construction D&E Construction Construction D&E	W-P S-M S-M S-MA S-MA S-M	10/23/2007 10/30/1991 3/24/1993 3/23/2005 7/23/2003	\$1,815,000.00 \$1,283,150.00 \$350,000.00 \$6,126,000.00 \$3,150,000.00 \$970,500.00	\$- \$- \$- \$250,000.00 \$- \$-
Aqua PA Aqua PA Bessemer Borough Bessemer Municipal Authority Ellport Borough/Lawrence County Sewer Authority Ellwood City Borough Ellwood City Borough	Construction D&E Construction Construction D&E Construction	W-P S-M S-M S-MA S-M S-M	10/23/2007 10/30/1991 3/24/1993 3/23/2005 7/23/2003 9/14/2005	\$1,815,000.00 \$1,283,150.00 \$350,000.00 \$6,126,000.00 \$3,150,000.00 \$970,500.00 \$19,029,500.00	\$- \$- \$- \$250,000.00 \$- \$- \$-
Aqua PAAqua PABessemer BoroughBessemer Municipal AuthorityEllport Borough/Lawrence County Sewer AuthorityEllwood City BoroughEllwood City BoroughLawrence Hickory Municipal Authority	Construction D&E Construction Construction D&E Construction Construction	W-P S-M S-M S-MA S-M S-M S-MA	10/23/2007 10/30/1991 3/24/1993 3/23/2005 7/23/2003 9/14/2005 4/24/2013	\$1,815,000.00 \$1,283,150.00 \$350,000.00 \$6,126,000.00 \$3,150,000.00 \$970,500.00 \$19,029,500.00 \$4,333,700.00	\$- \$- \$250,000.00 \$- \$- \$- \$- \$-
Aqua PAAqua PABessemer BoroughBessemer Municipal AuthorityEllport Borough/Lawrence County Sewer AuthorityEllwood City BoroughEllwood City BoroughLawrence Hickory Municipal AuthorityMahoning TownshipMahoning TownshipMahoning Township	 Construction D&E Construction Construction D&E Construction Construction D&E 	W-P S-M S-M S-MA S-M S-M S-M S-M S-M S-M S-M	10/23/2007 10/30/1991 3/24/1993 3/23/2005 7/23/2003 9/14/2005 4/24/2013 5/24/2006	\$1,815,000.00 \$1,283,150.00 \$350,000.00 \$6,126,000.00 \$3,150,000.00 \$970,500.00 \$19,029,500.00 \$4,333,700.00 \$1,680,000.00	\$- \$- \$250,000.00 \$- \$- \$- \$- \$- \$-
Aqua PAAqua PABessemer BoroughBessemer Municipal AuthorityEllport Borough/Lawrence County Sewer AuthorityEllwood City BoroughEllwood City BoroughLawrence Hickory Municipal AuthorityMahoning TownshipMahoning TownshipMahoning TownshipNeshannock Township	 Construction D&E Construction Construction D&E Construction Construction D&E Construction 	W-P S-M S-M S-MA S-M S-M S-M S-M S-M	10/23/2007 10/30/1991 3/24/1993 3/23/2005 7/23/2003 9/14/2005 4/24/2013 5/24/2006 4/25/2012 7/14/2008 4/4/1990	\$1,815,000.00 \$1,283,150.00 \$350,000.00 \$6,126,000.00 \$3,150,000.00 \$970,500.00 \$19,029,500.00 \$4,333,700.00 \$1,680,000.00 \$-	\$- \$- \$250,000.00 \$- \$- \$- \$- \$- \$- \$- \$- \$- \$-
Aqua PAAqua PABessemer BoroughBessemer Municipal AuthorityEllport Borough/Lawrence County Sewer AuthorityEllwood City BoroughEllwood City BoroughLawrence Hickory Municipal AuthorityMahoning TownshipMahoning TownshipMahoning TownshipNeshannock TownshipNew Castle Sanitary Authority	 Construction D&E Construction Construction D&E Construction Construction D&E Construction Construction Construction Construction Construction Construction Construction 	W-P S-M S-M S-MA S-M S-M S-M S-M S-M S-M S-M S-M	10/23/2007 10/30/1991 3/24/1993 3/23/2005 7/23/2003 9/14/2005 4/24/2013 5/24/2006 4/25/2012 7/14/2008 4/4/1990 4/4/1990	\$1,815,000.00 \$1,283,150.00 \$6,126,000.00 \$3,150,000.00 \$970,500.00 \$19,029,500.00 \$4,333,700.00 \$1,680,000.00 \$- \$8,382,787.00	\$- \$- \$250,000.00 \$- \$- \$- \$- \$7,556,690.00 \$1,024,713.00 \$- \$- \$-
Aqua PAAqua PABessemer BoroughBessemer Municipal AuthorityEllport Borough/Lawrence County Sewer AuthorityEllwood City BoroughEllwood City BoroughLawrence Hickory Municipal AuthorityMahoning TownshipMahoning TownshipMahoning TownshipNeshannock TownshipNew Castle Sanitary AuthorityNorth Beaver Township	 Construction D&E Construction Construction D&E Construction Construction D&E Construction Construction Construction Construction Construction Construction Construction Construction 	W-P S-M S-M S-MA S-M S-M S-M S-M S-M S-M S-M S-MA S-M	10/23/2007 10/30/1991 3/24/1993 3/23/2005 7/23/2003 9/14/2005 4/24/2013 5/24/2006 4/25/2012 7/14/2008 4/4/1990 4/4/1990 7/18/1990	\$1,815,000.00 \$1,283,150.00 \$6,126,000.00 \$3,150,000.00 \$970,500.00 \$19,029,500.00 \$4,333,700.00 \$1,680,000.00 \$1,680,000.00 \$1,680,000.00 \$1,680,000.00 \$1,67,135.00 \$563,675.00 \$534,600.00	\$- \$- \$250,000.00 \$- \$- \$- \$- \$7,556,690.00 \$1,024,713.00 \$-
Aqua PAAqua PABessemer BoroughBessemer Municipal AuthorityEllport Borough/Lawrence County Sewer AuthorityEllwood City BoroughEllwood City BoroughLawrence Hickory Municipal AuthorityMahoning TownshipMahoning TownshipMahoning TownshipNeshannock TownshipNew Castle Sanitary AuthorityNorth Beaver TownshipNorth Beaver TownshipNorth Beaver Township Municipal Authority	 Construction D&E Construction D&E Construction 	W-P S-M S-MA S-M S-M S-MA S-M S-MA	10/23/2007 10/30/1991 3/24/1993 3/23/2005 7/23/2003 9/14/2005 4/24/2013 5/24/2006 4/25/2012 7/14/2008 4/4/1990 4/4/1990 7/18/1990 7/14/1999	\$1,815,000.00 \$1,283,150.00 \$350,000.00 \$6,126,000.00 \$3,150,000.00 \$970,500.00 \$19,029,500.00 \$19,029,500.00 \$11,680,000.00 \$1,680,000.00 \$1,680,000.00 \$1,680,000.00 \$157,135.00 \$563,675.00 \$534,600.00 \$175,000.00	\$- \$- \$250,000.00 \$- \$- \$- \$- \$- \$7,556,690.00 \$1,024,713.00 \$1,024,713.00 \$- \$- \$500,000.00
Aqua PAAqua PABessemer BoroughBessemer Municipal AuthorityEllport Borough/Lawrence County Sewer AuthorityEllwood City BoroughEllwood City BoroughLawrence Hickory Municipal AuthorityMahoning TownshipMahoning TownshipMahoning TownshipNeshannock TownshipNew Castle Sanitary AuthorityNorth Beaver TownshipNorth Beaver Township Municipal AuthorityNorth Beaver Township Municipal Authority	 Construction D&E Construction Construction D&E Construction 	W-P S-M S-M S-MA S-M S-M S-M S-M S-M S-M S-M S-MA S-MA	10/23/2007 10/30/1991 3/24/1993 3/23/2005 7/23/2003 9/14/2005 4/24/2013 5/24/2006 4/25/2012 7/14/2008 4/4/1990 4/4/1990 7/18/1990 7/18/1990 3/21/2001	\$1,815,000.00 \$1,283,150.00 \$350,000.00 \$6,126,000.00 \$3,150,000.00 \$970,500.00 \$19,029,500.00 \$19,029,500.00 \$19,029,500.00 \$4,333,700.00 \$1,680,000.00 \$1,680,000.00 \$1,57,135.00 \$534,600.00 \$534,600.00 \$175,000.00	\$- \$- \$250,000.00 \$- \$- \$- \$- \$- \$7,556,690.00 \$1,024,713.00 \$1,024,713.00 \$- \$- \$- \$- \$- \$- \$- \$- \$- \$- \$- \$- \$-
Aqua PAAqua PABessemer BoroughBessemer Municipal AuthorityEllport Borough/Lawrence County Sewer AuthorityEllwood City BoroughEllwood City BoroughLawrence Hickory Municipal AuthorityMahoning TownshipMahoning TownshipMahoning TownshipNeshannock TownshipNestal Sanitary AuthorityNorth Beaver TownshipNorth Beaver Township Municipal AuthorityNorth Beaver Township Municipal AuthorityPennsylvania American Water Company	 Construction D&E Construction Construction D&E Construction 	W-P S-M S-MA S-MA S-MA S-MA S-M S-MA	10/23/2007 10/30/1991 3/24/1993 3/23/2005 7/23/2003 9/14/2005 4/24/2013 5/24/2006 4/25/2012 7/14/2008 4/4/1990 4/4/1990 7/18/1990 7/18/1999 3/21/2001 3/20/2002	\$1,815,000.00 \$1,283,150.00 \$350,000.00 \$6,126,000.00 \$3,150,000.00 \$19,029,500.00 \$19,029,500.00 \$1,680,000.00 \$1,680,000.00 \$1,680,000.00 \$1,57,135.00 \$553,675.00 \$534,600.00 \$175,000.00 \$4,290,602.00 \$4,741,000.00	\$- \$- \$250,000.00 \$- \$- \$- \$- \$- \$7,556,690.00 \$1,024,713.00 \$1,024,713.00 \$- \$500,000.00 \$175,000.00 \$175,000.00
Aqua PAAqua PABessemer BoroughBessemer Municipal AuthorityEllport Borough/Lawrence County Sewer AuthorityEllwood City BoroughEllwood City BoroughLawrence Hickory Municipal AuthorityMahoning TownshipMahoning TownshipMahoning TownshipNeshannock TownshipNestal Sanitary AuthorityNorth Beaver Township Municipal AuthorityNorth Beaver Township Municipal AuthorityPennsylvania American Water CompanyPulaski Township	 Construction D&E Construction D&E Construction D&E Construction D&E 	W-P S-M S-MA S-MA S-MA S-MA S-MA S-M S-MA	10/23/2007 10/30/1991 3/24/1993 3/23/2005 7/23/2003 9/14/2005 4/24/2013 5/24/2006 4/25/2012 7/14/2008 4/4/1990 4/4/1990 7/18/1990 7/18/1999 3/21/2001 3/20/2002 11/17/1999	\$1,815,000.00 \$1,283,150.00 \$350,000.00 \$6,126,000.00 \$3,150,000.00 \$19,029,500.00 \$19,029,500.00 \$1,680,000.00 \$1,680,000.00 \$1,680,000.00 \$1,57,135.00 \$534,600.00 \$175,000.00 \$4,290,602.00 \$4,741,000.00	\$- \$- \$250,000.00 \$- \$- \$- \$- \$- \$- \$- \$- \$- \$- \$- \$- \$-
Aqua PAAqua PABessemer BoroughBessemer Municipal AuthorityEllport Borough/Lawrence County Sewer AuthorityEllwood City BoroughEllwood City BoroughLawrence Hickory Municipal AuthorityMahoning TownshipMahoning TownshipMahoning TownshipNeshannock TownshipNew Castle Sanitary AuthorityNorth Beaver Township Municipal AuthorityNorth Beaver Township Municipal AuthorityPennsylvania American Water CompanyPulaski Township Municipal Authority	 Construction D&E Construction Construction D&E Construction D&E Construction D&E D&E D&E D&E 	W-P S-M S-MA S-MA S-MA S-MA S-MA S-M S-MA	10/23/2007 10/30/1991 3/24/1993 3/23/2005 7/23/2003 9/14/2005 4/24/2013 5/24/2006 4/25/2012 7/14/2008 4/4/1990 4/4/1990 7/18/1990 7/18/1999 3/21/2001 3/20/2002 11/17/1999 7/18/2001	\$1,815,000.00 \$1,283,150.00 \$6,126,000.00 \$3,150,000.00 \$970,500.00 \$19,029,500.00 \$19,029,500.00 \$1,680,000.00 \$1,680,000.00 \$1,680,000.00 \$1,680,000.00 \$563,675.00 \$534,600.00 \$175,000.00 \$4,741,000.00 \$4,741,000.00 \$605,917.00	\$- \$- \$250,000.00 \$- \$- \$- \$- \$- \$- \$- \$- \$- \$- \$- \$- \$-
Aqua PAAqua PABessemer BoroughBessemer Municipal AuthorityEllport Borough/Lawrence County Sewer AuthorityEllwood City BoroughEllwood City BoroughLawrence Hickory Municipal AuthorityMahoning TownshipMahoning TownshipMahoning TownshipNeshannock TownshipNestal Sanitary AuthorityNorth Beaver TownshipNorth Beaver Township Municipal AuthorityPorth Beaver Township Municipal AuthorityPulaski TownshipPulaski Township Municipal AuthorityPulaski Township Municipal AuthorityPulaski Township Municipal AuthorityPulaski Township Municipal AuthorityPulaski Township Municipal Authority	 Construction D&E Construction D&E Construction D&E Construction D&E D&E D&E D&E D&E D&E D&E Construction 	W-P S-M S-MA S-MA S-M S-MA S-M S-MA	10/23/2007 10/30/1991 3/24/1993 3/23/2005 7/23/2003 9/14/2005 4/24/2013 5/24/2006 4/25/2012 7/14/2008 4/4/1990 4/4/1990 7/18/1990 7/18/1990 3/21/2001 3/20/2002 11/17/1999 7/18/2001 11/20/2002	\$1,815,000.00 \$1,283,150.00 \$350,000.00 \$6,126,000.00 \$970,500.00 \$19,029,500.00 \$19,029,500.00 \$19,029,500.00 \$4,333,700.00 \$1,680,000.00 \$1,680,000.00 \$1,680,000.00 \$534,600.00 \$175,000.00 \$4,290,602.00 \$4,290,602.00 \$4,741,000.00 \$350,000.00 \$605,917.00 \$8,325,303.00	\$- \$- \$250,000.00 \$- \$- \$- \$- \$- \$- \$7,556,690.00 \$1,024,713.00 \$1,024,713.00 \$1,024,713.00 \$1,024,713.00 \$1,000,000.00 \$175,000.00 \$175,000.00 \$1,000,000.00
Aqua PAAqua PABessemer BoroughBessemer Municipal AuthorityEllport Borough/Lawrence County Sewer AuthorityEllwood City BoroughEllwood City BoroughLawrence Hickory Municipal AuthorityMahoning TownshipMahoning TownshipMahoning TownshipNeshannock TownshipNeshannock TownshipNorth Beaver TownshipNorth Beaver TownshipNorth Beaver Township Municipal AuthorityPulaski TownshipPulaski Township Municipal AuthorityPulaski Township Municipal AuthorityShenango Township Municipal Authority	 Construction D&E Construction D&E Construction 	W-P S-M S-MA S-MA S-MA S-MA S-M S-MA W-P S-M S-MA W-P S-MA W-P S-MA W-P S-MA W-M	10/23/2007 10/30/1991 3/24/1993 3/23/2005 7/23/2003 9/14/2005 4/24/2013 5/24/2006 4/25/2012 7/14/2008 4/4/1990 7/18/1990 7/18/1990 3/21/2001 3/20/2002 11/17/1999 7/18/2001 11/20/2002 8/22/1989	\$1,815,000.00 \$1,283,150.00 \$350,000.00 \$6,126,000.00 \$3,150,000.00 \$19,029,500.00 \$19,029,500.00 \$19,029,500.00 \$4,333,700.00 \$4,333,700.00 \$4,333,700.00 \$157,135.00 \$553,675.00 \$553,675.00 \$553,675.00 \$553,675.00 \$534,600.00 \$4,290,602.00 \$4,290,602.00 \$4,741,000.00 \$4,290,602.00 \$4,741,000.00 \$4,290,002.00 \$4,741,000.00 \$4,295,00.00	\$- \$- \$250,000.00 \$- \$- \$- \$- \$- \$- \$7,556,690.00 \$1,024,713.00 \$1,024,713.00 \$1,024,713.00 \$1,024,713.00 \$1,000,000.00 \$175,000.00 \$1,000,000.00 \$1,000,000.00 \$1,000,000.00 \$- \$- \$- \$- \$- \$- \$- \$- \$- \$- \$- \$- \$-
Aqua PAAqua PABessemer BoroughBessemer Municipal AuthorityEllport Borough/Lawrence County Sewer AuthorityEllwood City BoroughEllwood City BoroughLawrence Hickory Municipal AuthorityMahoning TownshipMahoning TownshipMahoning TownshipNeshannock TownshipNew Castle Sanitary AuthorityNorth Beaver Township Municipal AuthorityNorth Beaver Township Municipal AuthorityPulaski TownshipPulaski TownshipPulaski Township Municipal AuthorityShenango TownshipShenango Township	 Construction D&E Construction Construction D&E Construction 	W-P S-M S-MA S-MA S-MA S-MA S-M S-M S-M S-M S-M S-M S-M S-M S-M S-MA W-P S-M S-MA W-P S-MA W-P S-MA W-P S-MA S-MA W-P S-MA W-M F-M	10/23/2007 10/30/1991 3/24/1993 3/23/2005 7/23/2003 9/14/2005 4/24/2013 5/24/2006 4/25/2012 7/14/2008 4/4/1990 7/18/1990 7/18/1990 3/21/2001 3/20/2002 11/17/1999 7/18/2001 11/20/2002 8/22/1989 11/30/1994	\$1,815,000.00 \$1,283,150.00 \$350,000.00 \$6,126,000.00 \$970,500.00 \$19,029,500.00 \$19,029,500.00 \$19,029,500.00 \$4,333,700.00 \$4,333,700.00 \$4,333,700.00 \$563,675.00 \$563,675.00 \$5534,600.00 \$5534,600.00 \$4,290,602.00 \$4,290,602.00 \$4,741,000.00 \$4,290,602.00 \$4,741,000.00 \$4,290,602.00 \$4,741,000.00 \$4,290,602.00 \$4,741,000.00 \$4,290,602.00 \$4,741,000.00 \$4,290,602.00 \$4,741,000.00	\$- \$250,000.00 \$- \$250,000.00 \$- \$- \$- \$- \$- \$- \$500,000.00 \$1,024,713.00 \$1,024,713.00 \$1,024,713.00 \$1,000,000.00 \$175,000.00 \$175,000.00 \$1,000,000.00 \$1,000,000.00 \$1,000,000.00 \$1,000,000.00 \$- \$- \$- \$- \$- \$- \$- \$- \$- \$- \$- \$- \$-
Aqua PAAqua PABessemer BoroughBessemer Municipal AuthorityEllport Borough/Lawrence County Sewer AuthorityEllwood City BoroughEllwood City BoroughLawrence Hickory Municipal AuthorityMahoning TownshipMahoning TownshipMahoning TownshipNeshannock TownshipNew Castle Sanitary AuthorityNorth Beaver Township Municipal AuthorityNorth Beaver Township Municipal AuthorityPennsylvania American Water CompanyPulaski Township Municipal AuthorityPulaski Township Municipal AuthorityShenango TownshipShenango TownshipSouth New Castle Borough	 Construction D&E Construction Construction D&E Construction 	W-P S-M S-MA S-MA S-MA S-MA S-M S-M S-M S-M S-M S-M S-M S-M S-M S-MA S-MA S-MA S-MA S-MA S-MA S-MA S-MA S-MA W-P S-M S-MA W-P S-MA W-P S-MA W-P S-MA W-P S-MA	10/23/2007 10/30/1991 3/24/1993 3/23/2005 7/23/2003 9/14/2005 4/24/2013 5/24/2006 4/25/2012 7/14/2008 4/4/1990 7/14/1990 7/14/1999 3/21/2001 3/20/2002 11/17/1999 7/18/2001 11/20/2002 8/22/1989 11/30/1994 11/20/2002	\$1,815,000.00 \$1,283,150.00 \$350,000.00 \$6,126,000.00 \$970,500.00 \$19,029,500.00 \$19,029,500.00 \$19,029,500.00 \$4,333,700.00 \$4,333,700.00 \$4,333,700.00 \$53,675.00 \$534,600.00 \$553,675.00 \$534,600.00 \$553,675.00 \$534,600.00 \$4,290,602.00 \$4,290,602.00 \$4,741,000.00 \$4,290,602.00 \$4,741,000.00 \$4,290,602.00 \$4,741,000.00 \$4,290,602.00 \$4,741,000.00 \$4,290,602.00 \$4,741,000.00 \$4,295,418.00 \$97,091.00	\$- \$250,000.00 \$- \$250,000.00 \$- \$- \$- \$- \$- \$- \$500,000 \$1,024,713.00 \$1,024,713.00 \$1,024,713.00 \$1,000,000.00 \$175,000.00 \$1,000,000.00 \$1,000,000.00 \$1,000,000.00 \$1,000,000.00 \$1,000,000.00 \$1,000,000.00 \$1,000,000.00 \$- \$- \$- \$- \$- \$- \$- \$- \$- \$- \$- \$- \$-
Aqua PAAqua PABessemer BoroughBessemer Municipal AuthorityEllport Borough/Lawrence County Sewer AuthorityEllwood City BoroughEllwood City BoroughLawrence Hickory Municipal AuthorityMahoning TownshipMahoning TownshipMahoning TownshipNeshannock TownshipNee Castle Sanitary AuthorityNorth Beaver Township Municipal AuthorityNorth Beaver Township Municipal AuthorityPennsylvania American Water CompanyPulaski Township Municipal AuthorityPulaski Township Municipal AuthorityShenango TownshipShenango TownshipSouth New Castle BoroughUnion Sewer & Disposal Authority	 Construction D&E Construction D&E Construction 	W-P S-M S-MA S-MA S-MA S-MA S-MA S-M S-M S-M S-M S-M S-M S-M S-M S-MA S-MA S-MA S-MA S-MA S-MA S-MA W-P S-MA S-MA W-P S-MA W-P S-MA W-P S-MA W-P S-MA S-MA S	10/23/2007 10/30/1991 3/24/1993 3/23/2005 7/23/2003 9/14/2005 4/24/2013 5/24/2006 4/25/2012 7/14/2008 4/4/1990 4/4/1990 7/18/1990 7/18/1990 3/21/2001 3/20/2002 11/17/1999 7/18/2001 11/20/2002 8/22/1989 11/30/1994	\$1,815,000.00 \$1,283,150.00 \$3,150,000.00 \$6,126,000.00 \$970,500.00 \$970,500.00 \$19,029,500.00 \$4,333,700.00 \$1,680,000.00 \$1,680,000.00 \$1,680,000.00 \$534,600.00 \$534,600.00 \$175,000.00 \$4,290,602.00 \$4,741,000.00 \$4,741,000.00 \$4,741,000.00 \$605,917.00 \$8,325,303.00 \$942,950.00 \$97,091.00 \$1,890,000.00	Solution
Aqua PAAqua PABessemer BoroughBessemer Municipal AuthorityEllport Borough/Lawrence County Sewer AuthorityEllwood City BoroughEllwood City BoroughLawrence Hickory Municipal AuthorityMahoning TownshipMahoning TownshipMahoning TownshipNeshannock TownshipNew Castle Sanitary AuthorityNorth Beaver Township Municipal AuthorityNorth Beaver Township Municipal AuthorityPennsylvania American Water CompanyPulaski Township Municipal AuthorityPulaski Township Municipal AuthorityShenango TownshipShenango TownshipSouth New Castle BoroughUnion Sewer & Disposal AuthorityUnion Sewer & Disposal Authority	 Construction D&E Construction Construction D&E Construction 	W-P S-M S-MA S-MA S-MA S-MA S-MA S-M S-M S-M S-M S-M S-M S-M S-M S-MA S-MA S-MA S-MA S-MA S-MA S-MA S-MA S-MA W-P S-MA S-MA <	10/23/2007 10/30/1991 3/24/1993 3/23/2005 7/23/2003 9/14/2005 4/24/2013 5/24/2006 4/25/2012 7/14/2008 4/4/1990 4/4/1990 4/4/1990 7/18/1990 7/18/1990 3/21/2001 3/20/2002 11/17/1999 7/18/2001 11/20/2002 8/22/1989 11/30/1994 11/30/1994	\$1,815,000.00 \$1,283,150.00 \$350,000.00 \$6,126,000.00 \$970,500.00 \$970,500.00 \$19,029,500.00 \$4,333,700.00 \$1,680,000.00 \$1,680,000.00 \$1,680,000.00 \$157,135.00 \$563,675.00 \$534,600.00 \$175,000.00 \$4,741,000.00 \$4,741,000.00 \$4,741,000.00 \$4,741,000.00 \$4,741,000.00 \$4,295,000 \$942,950.00 \$942,950.00 \$97,091.00 \$1,890,000.00 \$1,200,000.00	Solution
Aqua PAAqua PABessemer BoroughBessemer Municipal AuthorityEllport Borough/Lawrence County Sewer AuthorityEllwood City BoroughEllwood City BoroughLawrence Hickory Municipal AuthorityMahoning TownshipMahoning TownshipMahoning TownshipNeshannock TownshipNee Castle Sanitary AuthorityNorth Beaver Township Municipal AuthorityNorth Beaver Township Municipal AuthorityPennsylvania American Water CompanyPulaski Township Municipal AuthorityPulaski Township Municipal AuthorityShenango TownshipShenango TownshipSouth New Castle BoroughUnion Sewer & Disposal Authority	 Construction D&E Construction D&E Construction 	W-P S-M S-MA S-MA S-MA S-MA S-MA S-M S-M S-M S-M S-M S-M S-M S-M S-MA S-MA S-MA S-MA S-MA S-MA S-MA W-P S-MA S-MA W-P S-MA W-P S-MA W-P S-MA W-P S-MA S-MA S	10/23/2007 10/30/1991 3/24/1993 3/23/2005 7/23/2003 9/14/2005 4/24/2013 5/24/2006 4/25/2012 7/14/2008 4/4/1990 4/4/1990 7/18/1990 7/18/1990 3/21/2001 3/20/2002 11/17/1999 7/18/2001 11/20/2002 8/22/1989 11/30/1994	\$1,815,000.00 \$1,283,150.00 \$3,150,000.00 \$6,126,000.00 \$970,500.00 \$970,500.00 \$19,029,500.00 \$4,333,700.00 \$1,680,000.00 \$1,680,000.00 \$1,680,000.00 \$534,600.00 \$534,600.00 \$175,000.00 \$4,290,602.00 \$4,741,000.00 \$4,741,000.00 \$4,741,000.00 \$605,917.00 \$8,325,303.00 \$942,950.00 \$97,091.00 \$1,890,000.00	Solution

Project	Purpose	Sewer/Water	Approved	Loan	Grant
Wayne Township Municipal Authority	Construction	S-MA	7/18/1990	\$240,406.00	\$242,094.00
Wayne Township Municipal Authority	Construction	S-MA	11/17/2004	\$3,429,850.00	\$-
Wayne Township Municipal Authority	Construction	S-MA	1/22/2008	\$5,637,337.00	\$-
Wilmington Township Sewer Authority	Construction	S-MA	7/18/1990	\$499,819.00	\$499,818.00
Wilmington Township Sewer Authority	Construction	S-MA	3/26/1997	\$26,973.00	\$26,972.00
Wilmington Township Sewer Authority	D&E	S-MA	7/18/2001	\$113,000.00	\$131,250.00
Wilmington Township Sewer Authority	Construction	S-MA	5/7/2003	\$1,854,801.00	\$930,014.00
				\$84,012,647.00	\$14,480,075.00
					\$98,492,722.00
LEBANON					
Annville Township	Construction	S-M	10/26/2011	\$14,200,000.00	\$-
CHP Acquisition	Construction	S-P	11/17/2004	\$1,000,000.00	\$-
Cornwall Borough Lebanon County Municipal Authority	Construction	S-MA	4/4/1990	\$4,270,000.00	\$500,000.00
Cornwall Borough Lebanon County Municipal Authority	Construction	S-MA	7/21/1993	\$1,798,627.00	\$-
Farmers Pride, Inc.	Construction	S-P	4/4/1990	\$1,205,000.00	\$-
Farmers Pride, Inc.	Construction	S-P	3/24/1999	\$1,300,000.00	\$-
Fredericksburg Sewer and Water Authority	Construction	W-MA	4/24/1991	\$1,873,313.00	\$250,000.00
Fredericksburg Sewer and Water Authority	Construction	W-MA	3/26/1997	\$631,042.00	\$-
Fredericksburg Sewer and Water Authority	Construction	S-MA	3/23/2005	\$2,918,558.00	\$288,628.00
Fredericksburg Sewer and Water Authority	Construction	S-MA	4/25/2012	\$11,000,000.00	\$-
G&H 49ers, Inc. dba Keystone Protein	Construction	S-P	1/30/1991	\$1,508,250.00	\$-
G&H 49ers, Inc. dba Keystone Protein	Construction	S-PIO	4/24/2013	\$6,433,176.00	\$-
Heidelburg Township Municipal Authority	Construction	W-MA	7/8/1992	\$230,000.00	\$-
Lebanon City	Construction	NPS-M	4/25/2012	\$-	\$576,450.00
Lebanon City Authority	Construction	W-MA	3/15/1989	\$10,500,000.00	\$-
North Lebanon Township Municipal Authority	Construction	S-MA	7/12/1995	\$2,029,795.00	\$-
North Lebanon Township Municipal Authority	Construction	S-MA	1/25/2012	\$566,018.00	\$1,645,893.00
Northern Lebanon County Authority	Construction	S-MA	7/20/2011	\$600,023.00	\$-
Pennfield Corporation	Construction	S-P	11/29/1995	\$469,000.00	\$-
Pennfield Corporation	Construction	S-P	3/20/1996	\$748,350.00	\$-
South Annville Township Authority	Construction	S-MA	7/20/2010	\$3,795,679.00	\$1,328,066.00
South Londonderry Township Municipal Authority	Construction	S-MA	3/24/1999	\$2,281,250.00	\$-
West Cornwall Township Municipal Authority	Construction	S-MA	4/22/1992	\$1,010,552.00	\$250,000.00
West Lebanon Township	Construction	W-M	3/23/2005	\$3,542,000.00	\$-
				\$73,910,633.00	\$4,839,037.00
					\$78,749,670.00
LEHIGH	C	TAT 3.6	10///1000	¢0,000,000,00	¢
Allentown City	Construction	W-M	10/4/1988	\$2,090,000.00	\$-
Allentown City	Construction	W-M	11/9/2010	\$672,000.00	\$-
Allentown City	Construction	W-M	11/9/2010	\$8,612,681.00	\$-
Aqua PA	Construction	W-PIO	7/21/2009	\$1,226,000.00	\$-
Catasauqua Borough	Construction	W-M	6/8/1988	\$425,000.00	\$-
Catasauqua Borough	Construction	W-M	3/21/2001	\$420,000.00	\$-
Coplay Borough	Construction	F-M	7/17/2002	\$120,685.00	\$-
Coplay Whitehall Sewer Authority	Construction	S-MA	1/25/2012	\$9,973,000.00	\$-
Emmaus Borough	Construction	W-M	8/22/1989	\$334,450.00	\$-
Eugene H. Wolfgang Enterprises, Inc.	Construction	W-PNIO	7/21/2009	\$195,000.00	\$-
Hanover Township	Construction	W-M	12/7/1988	\$198,280.00	\$-
Heidelberg Heights Sewage Company	D&E	S-P	1/30/1991	\$57,314.00	\$-
Lehigh County	Construction	NPS-MA	7/21/2009	\$-	\$40,000.00
Lehigh County Authority	Construction	S-MA	10/4/1988	\$1,157,400.00	\$-
Lehigh County Authority	Construction	S-MA	11/30/1994	\$647,709.00	\$-
Lehigh County Authority	Construction	S-MA	11/29/1995	\$3,809,593.00	\$-
Lehigh County Authority	Construction	S-MA	11/13/1996	\$2,679,000.00	\$-
Lehigh County Authority	Construction	W-MA	3/21/2001	\$3,300,000.00	\$-

Project	Purpose	Sewer/Water	Approved	Loan	Grant
Lehigh County Authority	Construction	S-MA	7/21/2009	\$6,000,000.00	\$-
Lehigh County Authority	Construction	S-MA	7/20/2010	\$2,931,170.00	\$-
Lehigh County Authority	Construction	W-MA	11/9/2010	\$1,784,750.00	\$-
Lehigh County Authority	Construction	S-MA	10/22/2014	\$1,000,000.00	\$-
Lehigh County Conservation District	Construction	NPS-MA	7/21/2009	\$-	\$100,000.00
Lower Milford Township	Construction	S-M	10/27/2009	\$530,304.00	\$1,308,040.00
Macungie Borough Authority	Construction	W-MA	8/22/1989	\$170,910.00	\$-
Northampton Borough Municipal Authority	Construction	W-MA	11/14/2001	\$890,000.00	\$-
Northampton Borough Municipal Authority	Construction	W-MA	7/17/2002	\$1,520,000.00	\$-
Slatington Borough	Construction	W-M	12/6/1989	\$609,627.00	\$-
Slatington Borough Authority	Construction	S-M	7/21/2009	\$2,329,820.00	\$4,721,780.00
South Whitehall Township	Construction	W-M	8/22/1989	\$1,284,000.00	\$-
South Whitehall Township Authority	Construction	W-MA	7/6/2005	\$481,750.00	\$-
Upper Saucon Sewer Treatment Authority	Construction	S-MA	12/7/1988	\$8,713,484.00	\$-
Washington Township	Construction	S-M	11/19/1997	\$5,787,305.00	\$-
Whitehall Township Authority	Construction	W-MA	4/4/1990	\$431,000.00	\$-
				\$70,382,232.00	\$6,169,820.00

\$76,552,052.00

LUZERNE					
Aqua PA	Construction	W-P	12/7/1988	\$156,000.00	\$52,000.00
Aqua PA	Construction	W-P	10/30/1991	\$2,245,000.00	\$250,000.00
Aqua PA	Construction	W-P	11/20/2002	\$321,522.00	\$-
Aqua PA	Construction	W-P	11/20/2002	\$333,878.00	\$-
Aqua PA	Construction	W-P	11/17/2004	\$2,611,380.00	\$-
Aqua PA	Construction	W-P	3/23/2005	\$2,311,200.00	\$-
Aqua PA	Construction	W-P	5/24/2006	\$1,253,000.00	\$-
Aqua PA	Construction	W-P	5/24/2006	\$1,395,800.00	\$-
Aqua PA	Construction	W-P	1/22/2008	\$1,078,000.00	\$-
Aqua PA	Construction	W-P	10/27/2008	\$1,132,200.00	\$-
Aqua PA	Construction	W-P	1/26/2009	\$882,000.00	\$-
Bear Creek Village Borough	Construction	F-M	5/24/2006	\$199,000.00	\$-
Butler Township	Construction	S-M	3/24/2004	\$455,000.00	\$-
Butler Township	Construction	S-M	11/17/2004	\$347,000.00	\$-
Butler Township	Construction	S-M	1/22/2008	\$5,500,000.00	\$-
Butler Township	Construction	S-M	4/20/2009	\$406,260.00	\$-
Butler Township Authority	Construction	S-MA	6/8/1988	\$250,000.00	\$-
Conyngham Borough Authority	Construction	W-MA	3/22/1995	\$645,300.00	\$-
Conyngham Borough Authority	Construction	S-MA	7/15/1998	\$448,549.00	\$-
Conyngham Borough Authority	Construction	W-MA	4/17/2007	\$1,268,500.00	\$-
Conyngham Twp./Luzerne Co. Redevelopment Authority	D&E	S-M	8/22/1989	\$180,000.00	\$-
Conyngham Twp./Luzerne Co. Redevelopment Authority	Construction	S-M	1/30/1991	\$1,334,800.00	\$500,000.00
Courtdale Borough	D&E	S-M	4/4/1990	\$160,000.00	\$-
Courtdale Borough	Construction	S-M	4/22/1992	\$1,835,000.00	\$250,000.00
Edwardsville Borough	Construction	F-M	7/15/1998	\$129,822.00	\$-
Exeter Borough	Construction	S-M	12/6/1989	\$3,647,000.00	\$500,000.00
Fairchild Semiconductor Corporation	Construction	S-P	3/20/1996	\$1,000,000.00	\$-
Forty-Fort Borough	Construction	S-M	3/20/1996	\$125,150.00	\$-
Foster Township	Construction	S-M	1/23/2007	\$6,790,012.00	\$-
Foster Township	Construction	S-M	10/23/2007	\$7,684,348.00	\$-
Freeland Borough	Construction	F-M	7/15/1998	\$1,364,244.00	\$-
Freeland Borough	Construction	F-M	3/24/2004	\$1,335,285.00	\$-
Freeland Borough	Construction	F-M	4/14/2008	\$651,100.00	\$-
Freeland Borough Municipal Authority	Construction	W-MA	6/8/1988	\$996,610.00	\$-
Freeland Borough Municipal Authority	Construction	W-MA	11/30/1994	\$1,358,221.00	\$-
Freeland Borough Municipal Authority	Construction	W-MA	11/18/1998	\$47,550.00	\$47,550.00

Project	Purpose	Sewer/Water	Approved	Loan	Grant
Freeland Borough Municipal Authority	Construction		7/14/1999	\$650,000.00	\$-
Freeland Borough Municipal Authority	Construction	W-MA	7/18/2001	\$1,562,000.00	\$-
Greater Hazleton CAN DO, Inc.	Construction	S-P	3/22/1995	\$900,000.00	\$-
Greater Hazleton CAN DO, Inc.	Construction	W-P	3/22/1995	\$1,100,000.00	\$-
Greater Hazleton CAN DO, Inc.	Construction	S-P	11/18/1998	\$1,000,000.00	\$-
Greater Hazleton CAN DO, Inc.	Construction	S-P	11/15/2000	\$1,772,500.00	\$-
Greater Hazleton CAN DO, Inc.	Construction	W-P	3/21/2001	\$1,717,000.00	\$-
Greater Hazleton CAN DO, Inc.	Construction	S-P	7/6/2005	\$459,669.00	\$-
Greater Hazleton CAN DO, Inc.	Construction	S-P	3/22/2006	\$2,943,140.00	\$3,256,860.00
Greater Hazleton CAN DO, Inc.	Construction	W-P	5/24/2006	\$427,900.00	\$-
Greater Hazleton Community Area New Dev. Org., Inc.	Construction	S-PNIO	10/22/2014	\$450,000.00	\$-
Greater Hazleton Joint Sewer Authority	Construction	S-MA	3/22/2006	\$284,820.00	\$315,180.00
Greater Hazleton Joint Sewer Authority	Construction	S-MA	4/20/2009	\$33,600,000.00	\$-
Hanover Township (Luzerne County)	Construction	S-M	10/26/2011	\$1,200,000.00	\$-
Hazle Township	Construction	F-M	7/17/2002	\$1,274,040.00	\$-
Hazle Township Municipal Authority	Construction	S-MA	4/17/2007	\$7,976,530.00	\$-
Hazleton City	Construction	S-M	9/26/1990	\$1,298,017.00	\$-
Hazleton City	Construction	S-M	10/30/1991	\$1,530,426.00	\$-
Hazleton City	Construction	S-M	11/30/1994	\$1,445,586.00	\$-
Hazleton City Authority	Construction	W-MA	11/15/2000	\$2,890,000.00	\$-
Hazleton City Authority	Construction	W-MA	7/21/2009	\$-	\$2,828,000.00
Hazleton City Authority	Construction	W-MA	7/18/2012	\$5,917,075.00	\$-
Hazleton City Authority	Construction	W-MA	10/23/2012	\$-	\$6,501,292.00
Hazleton City Authority	Construction	W-MA	10/22/2014	\$2,671,500.00	\$-
Hazleton City Authority	Construction	W-MA	4/20/2009	\$-	\$12,508,600.00
Hazleton City Authority	Construction	W-MA	3/15/1989	\$650,000.00	\$-
Hazleton City Authority	D&E	W-MA	4/4/1990	\$350,000.00	\$-
Hazleton City Authority	Construction	W-MA	4/24/1991	\$19,650,000.00	\$-
Hazleton City Authority	Construction	W-MA	7/8/1992	\$19,226,150.00	\$-
Hazleton City Authority	Construction	W-MA	11/13/1996	\$189,700.00	\$38,400.00
Hazleton City Authority	Construction	W-MA	7/12/2000	\$328,869.00	\$1,000,000.00
Jackson Township General Municipal Authority	Construction	S-MA	6/8/1988	\$600,000.00	\$-
Jackson Township General Municipal Authority	Construction	S-MA	7/6/2005	\$500,000.00	\$-
Laflin Borough	Construction	S-M	3/15/1989	\$196,655.00	\$-
Laflin Borough	Construction	F-M	11/30/1994	\$153,790.00	\$-
Lake Township	Construction	NPS-M	7/21/2009	\$-	\$131,044.00
Little Washington Wastewater Company	Construction	S-P	7/21/1993	\$3,441,000.00	\$250,000.00
Lower Lackawanna Valley Sanitary Authority	Construction	S-MA	3/24/1993	\$2,003,150.00	\$-
Lower Lackawanna Valley Sanitary Authority	Construction	S-MA	7/20/1994	\$222,500.00	\$-
Luzerne Conservation District	Construction	NPS-PNIO	7/21/2009	\$-	\$185,000.00
Luzerne County Redevelopment Authority	Construction	S-MA	7/7/2004	\$794,650.00	\$-
Milnesville Water Association	Construction	W-MA	4/4/1990	\$10,000.00	\$-
Mountaintop Area Joint Sanitary Authority	Construction	S-MA	3/22/2006	\$2,472,238.00	\$2,735,762.00
National Utilities, Inc.	Construction	W-P	3/15/1989	\$225,000.00	\$225,000.00
Nescopeck Borough Authority	D&E	S-MA	7/12/1995	\$257,314.00	\$-
Nescopeck Borough Authority	Construction	S-MA	3/22/2000	\$2,365,587.00	\$1,000,000.00
Penn Lake Park Borough	Construction	S-M	5/7/2003	\$2,021,700.00	\$-
Pennsylvania American Water Company	Construction	W-P	4/4/1990	\$2,590,900.00	\$-
Pittston City	Construction	S-M	4/20/2009	\$9,200,000.00	\$-
Pittston Township Sewer Authority	Construction	S-MA	7/8/1992	\$242,500.00	\$-
Pittston Township Sewer Authority	Construction	S-MA	3/22/2000	\$119,600.00	\$-
Plains Township Sewer Authority	Construction	S-MA	6/8/1988	\$2,350,000.00	\$-
Plymouth Township	D&E	S-M	3/23/2005	\$331,000.00	\$-
Salem Township	Construction	S-M	10/24/2006	\$9,315,522.00	\$-
Shavertown Water Company	Construction	W-P	10/4/1988	\$197,599.00	\$50,000.00
			11/29/1995		

Shickhing Borough Construction S-MA [1/20/2002] [1/30/2000] [Sigar Noth Borough Construction S-M B/22/1989 [Sigar Noth Borough Sigar Noth Birough Sigar Noth Birough <t< th=""><th>Project</th><th>Purpose</th><th>Sewer/Water</th><th>Approved</th><th>Loan</th><th>Grant</th></t<>	Project	Purpose	Sewer/Water	Approved	Loan	Grant
Sugar North Borough Construction S-M 6/22/198 550,882.00 550,0						
Sugnata Township Construction S-M 8/22/1989 1264/197.50 5264/197.50 5264/197.50 Warrior KM Borough Construction S-M 8/22/1989 51.302.623.00 5500.000.00 West Pittston Borough Construction S-M 10/23/2012 \$1,650.000.00 \$5 West Piyoning Borough Construction S-M 10/23/2012 \$1,650.000.00 \$5 West Piyoning Borough Construction R-M 71/4/1999 \$5,097.000 \$500.000.00 White Haven Municipal Authority DBE S-MA 12/6/1989 \$150.000.00 \$5 Wihte Haven Municipal Authority DBE Construction W-MA 12/6/1989 \$150.000.00 \$5 Wyoning Valley Sanitary Authority Construction S-M 11/15/2000 \$1,475.000.00 \$5 Wyoning Valley Sanitary Authority Construction S-MA 12/6/1989 \$13,204.00 \$3,143.00 Yatewille Borough DE S-MA 71/2/2010 \$21,324.30 \$3,31,320.00 \$2 \$243,249.00 \$3,143.00 <						
Warris Run Borough Construction S-M 8/22/1989 51,302,230.00 \$500,000.00 West Ritston Borough Construction S-M 10/23/2012 \$1,650,000.00 \$ West Wyoning Borough D&E S-M 6/22/1989 \$560,000.00 \$ West Wyoning Borough Construction S-M 7/18/1999 \$520,000.00 \$ White Haven Borough Construction F-M 7/18/1999 \$125,000.00 \$ White Haven Municipal Authority D&E S-MA 12/6/1989 \$155,000.00 \$ Winite Haven Municipal Authority D&E S-MA 12/6/1989 \$13,01,260.00 \$ Wyoning Valley Sanitary Authority Construction F-M 11/11/1970 \$1,475,000.00 \$ Wyoning Valley Sanitary Authority Construction S-MA 3/22/2006 \$ \$ Wyoning Valley Sanitary Authority Construction S-MA 3/22/2006 \$ \$ Wyoning Valley Sanitary Authority Construction S-M 3/22/2006 \$ \$						
West Pittston Borough Construction F.M. 5/22/2000 S196.600.00 S- West Wyoning Borough Construction S-M 10/23/2012 S1.96.00.00 S- West Wyoning Borough Construction S-M 7/18/1990 S.90.70.00 S50.000.00 S- West Wyoning Borough Construction RF-M 7/18/1990 S.90.70.00 S50.000.00 S- Wite Haves Municipal Authority DBE S-MA 7/18/1990 S125.000.00 S- With Haves Municipal Authority DBE S-MA 12/6/1991 S1.31.500.00 S- Wite Mark Municipal Authority DBE S-MA 12/6/1991 S1.31.500.00 S- Wite Mite Mark Municipal Authority Construction S-MA 12/11/19/1997 S249.550.00 S- Wyoning Valley Sanitary Authority Construction S-MA 3/22/2005 S21.33.330 S2.39.97.50.00 S- Wyoning Valley Sanitary Authority Construction S-MA 3/22/2005 S21.33.300 S3.34.24.61.00 S3.34.24.61.00 S3.34.24.61.00 S3.34.24.61.00 S3.34.24.61.00 S3.34.24.61.00 S3.34.24.61.00 S3.34.24.61.00 S4.34.24.00 S3.34.24.61.20 S7.34.24.61.20 S7.34.24.61.20 S7.34.24.61.20	•					
West Hyoming Brough Construction S-M 10/27/2012 \$1,450,00.00 \$- West Wyoming Brough D&E S-M 6/22/199 \$650,00.00 \$ West Wyoming Brough Construction NF-M 11/9/2010 \$	5					
West Wyoning Borough DEE S-M #/22/198 544.000.000 S- West Wyoning Borough Construction NPS-M 11/4/2010 S 5500.000.00 With Haven Borough Construction NPS-M 11/4/2010 S 5216.609.00 White Haven Municipal Authority D&E N-M 12/6/1989 5136.000.00 S- Wither Haven Municipal Authority D&E W-MA 12/6/1989 5136.000.00 S- Wyoning Valley Sanitary Authority Construction S-MA 11/15/2000 \$1.475.000.00 S- Wyoning Valley Sanitary Authority Construction S-MA 3/24/2004 \$73.000.00 S- Wyoning Valley Sanitary Authority Construction S-MA 3/24/2004 \$73.000.00 S- Yusening Valley Sanitary Authority Construction S-MA 3/24/2004 \$73.000.00 S- Yusening Valley Sanitary Authority Construction S-M 7/18/2010 \$11.24.230.00 \$72.271.00 Yatesville Borough Construction S-M 7/18/2001	•					
West Wyoning Borough Construction S.M. 7/18/1900 56,907,607.00 5500,000.00 West Wyoning Borough Construction NPS-M 11/9/2010 S. S216,609.00 White Haven Borough Construction P.M. 7/14/1909 S125,000.00 S. White Haven Municipal Authority D&E S-MA 12/6/1989 S155,000.00 S. Wihte Realty, Inc. Construction F-M 7/14/1991 S1,115,600.00 S. Wyoning Valley Sanitary Authority Construction S-MA 12/2/0199 S124,560.00 S. Wyoning Valley Sanitary Authority Construction S-MA 12/2/2006 S2,163,373.00 S. Wyoning Valley Sanitary Authority Construction S-MA 12/2/2006 S2,02,00.00 S. Yatesville Borough Construction F-M 7/20/2010 S500,000.00 S. Teady Township Construction F-M 7/18/2001 S1,124,236.00 S702,064.00 Brady Township Construction S-M 7/18/2001 S2,42,040	•					
West Myoning Borough Construction NPS-M 11/9/2010 S. \$216,699.00 White Haven Municipal Authority D&E S-MA 12/6/1989 \$315,000.00 S. White Haven Municipal Authority D&E W.MA 12/6/1989 \$315,000.00 S. Wihar Realty, Inc. Construction F-M 12/6/1989 \$315,000.00 S. Wyoming Valley Sanitary Authority Construction S-MA 12/2/0199 \$32,373.00 S. Wyoming Valley Sanitary Authority Construction S-MA 3/24/2006 \$2,373.00 S. Yusening Valley Sanitary Authority Construction S-MA 3/24/2006 \$2,373.00 S. Yusening Valley Sanitary Authority Construction S-MA 4/22/1902 \$20,020.00 S. Yatesville Borough DEE S-M 7/18/2001 \$1,124,236.00 \$30,040.00 S. Brady Tornship Construction S-M 7/18/2001 \$1,124,236.00 \$5 Hughevalle Borough Construction S-M 7/18/2001						
White Haven Municipal Authority Construction F-M 7/14/1999 \$125,000.00 \$- White Haven Municipal Authority D&E S-MA 12/6/1989 \$135,000.00 \$- Wihar Realty, Inc. Construction W-P 4/2/1/191 \$11,1542.00 \$25,000.00 \$- Winght Township Construction S-MA 11/15/1200 \$1,475,000.00 \$- Wyoming Valley Sanitary Authority Construction S-MA 3/24/2006 \$2,163,373.00 \$- Yatesville Borough Date S-M 3/24/2006 \$22,163,373.00 \$- Yatesville Borough Construction S-M 4/22/1991 \$57,342,612.50 \$23,37,342,612.50 Yatesville Borough Construction S-M 1/12/0201 \$51,425,000.00 \$25,500.000.00 \$25,500.000.00 \$25,500.000.00 \$2,57,342,612.50 \$23,306,600.00 \$2,679,000.00 \$2,679,000.00 \$2,679,000.00 \$2,679,000.00 \$2,679,000.00 \$2,679,000.00 \$2,679,000.00 \$2,679,000.00 \$3,000.00 \$2,679,000.00 \$2,679,000.00 \$2,679,000.00						
White Haven Municipal Authority DBE S-MA 12/6/1989 \$196,000.00 \$ White Haven Municipal Authority DBE W-MA 12/6/1989 \$135,000.00 \$ Wilbar Realty Inc. Construction F-M 11/19/1997 \$224,550.00 \$ Wyoning Valley Sanitary Authority Construction S-MA 11/15/2000 \$12,453,000.00 \$ Wyoning Valley Sanitary Authority Construction S-MA 3/24/2004 \$730,000.00 \$ Wyoning Valley Sanitary Authority Construction S-MA 3/22/2006 \$22,733,075.00 \$ Yatesville Borough D&E S-M 7/18/1990 \$22,718.00 \$ Yatesville Borough Construction S-M 7/18/2001 \$1,124,236.00 \$ Ibudistary Construction S-M 7/18/2001 \$1,124,236.00 \$ \$ UCOMING Construction S-M 7/18/2001 \$1,124,236.00 \$ \$ \$ \$ \$ \$ \$ \$ \$ \$ <td< td=""><td></td><td></td><td></td><td></td><td></td><td></td></td<>						
White Haven Municipal Authority DEE W-HA 12/(1/189 35,000.00 \$ Wilbar Realty, Inc. Construction W-P 4/24/1991 \$1,131,549.00 \$250,000.00 \$ Wyoning Valley Sanitary Authority Construction S-MA 11/15/2000 \$1,475,000.00 \$ Wyoning Valley Sanitary Authority Construction S-MA 3/22/2005 \$2,163,373.00 \$2,393,975.00 Yatesville Brough D&E S-M 3/22/2005 \$2,163,373.00 \$2,393,975.00 Yatesville Brough Construction S-MA 3/22/2005 \$23,002.00 \$ Working Valley Sanitary Authority Construction S-M 3/22/1992 \$70,424.00 \$31,42.00 Yatesville Brough Construction S-M 7/18/2001 \$1,124,236.00 \$70,264.00 \$261,224,037.00 Erddy Township Construction S-M 7/18/2001 \$1,124,236.00 \$70,264.00 \$261,224,037.00 \$261,224,037.00 \$261,224,037.00 \$261,224,037.00 \$271,242,612.50 \$271,242,612.50 \$271,242,612.50 \$271,242,612.50	5					
Wile Realty, Inc. Construction W.P.P 4/24/1991 51.31,54.90.01 5250,000.00 Wight Township Construction F-M 11/19/1997 \$249,560.00 \$ Wyoning Valley Sanitary Authority Construction S-MA 3/24/2004 \$2,703,000.00 \$ Wyoning Valley Sanitary Authority Construction S-MA 3/24/2006 \$2,70,000.00 \$ Yatesville Borough D&E S-M 7/18/1990 \$22,718.00 \$33,3475.00 Yatesville Borough Construction S-M 4/22/1992 \$70,424.00 \$31,424.01 Yatesville Borough Construction S-M 1/12/1901 \$11,124,235.00 \$02,060.00 LVCOMING S-M 1/12/1001 \$11,124,235.00 \$572,060.00 \$ Brady Township Construction S-M 1/12/1001 \$11,124,235.00 \$572,060.00 \$ Hughesville Borough Construction S-M 1/12/1001 \$14,100.00 \$ \$ Hughesville Borough Construction S-MA 11/12/1992						
Wight Township Construction F-M 11/19/199 5249,560.00 S- Wyoming Valley Sanitary Authority Construction S-MA 3/22/2006 \$730,000.00 S- Wyoming Valley Sanitary Authority Construction S-MA 3/22/2006 \$2.163,373.00 \$2.393,975.00 Yatesville Borough D&E S-M 7/18/1990 \$22.178.00 \$2.33,775.00 Yatesville Borough Construction S-M 7/18/2001 \$51,223,265.20 \$223,067.423.00 \$223,076.423.00 \$221,249,037.00 VPCMING Seconstruction S-M 7/18/2001 \$11,24,236.00 \$702,064.00 \$261,249,037.00 DuBoistown Borough Construction S-M 7/18/2001 \$21,42,350.00 \$702,064.00 Brady Township Construction S-M 7/18/2001 \$241,400.00.00 \$2 \$251,000.00 \$5 DuBoistown Borough Construction S-M 7/20/2010 \$2,679,000.00 \$5 Hughesville Borough Authority Construction S-MA 11/21/1992 \$2,670,000.00 \$5	- ·					
Wyoning Valley Sanitary Authority Construction S-MA 11/15/2000 \$1,475,000.00 \$. Wyoning Valley Sanitary Authority Construction S-MA 3/24/2004 \$2,103,373.00 \$2,393,975.00 Yatesville Borough DEE S-M 7/18/1990 \$22,718.00 \$5 Yatesville Borough Construction S-M 4/22/1992 \$70,424.00 \$53,143.00 Yatesville Borough Construction S-M 4/22/1992 \$570,424.00 \$5223,906,424.50 \$5221,906,424.50 \$5221,906,700.00 \$5 UPCOMING Endry Township Construction S-M 1/11/2001 \$414,000.00 \$5 DuBoistown Borough Construction S-M 1/12/2001 \$2,679,000.00 \$5 Hughesville Borough Construction W-M 11/30/199 \$535,500.00 \$5 Hughesville Borough Construction S-M 1/12/1992 \$2,828,705.00 \$5 Hughesville Borough Construction S-MA 1/12/1992 \$2,826,600.00 \$5 \$5 Juep	•					
Wyoning Valley Sanitary Authority Construction S-MA 3/24/2006 \$730,000.00 \$\$. Wyoning Valley Sanitary Authority Construction S-MA 3/22/2006 \$\$2,193,373.00 \$\$2,393,975.00 Yatesville Borough Construction S-M 4/22/1992 \$\$70,424.00 \$\$93,143.00 Yatesville Borough Construction S-M 4/22/1992 \$\$70,424.00 \$\$37,342,612.50 Social Social S-M 7/18/2001 \$\$1,124,236.00 \$\$02,064.00 Brady Township Construction S-M 7/18/2001 \$\$1,124,236.00 \$\$02,064.00 DuBoistown Borough Construction S-M 17/14/2001 \$\$1,124,236.00 \$\$02,064.00 Brady Township Construction S-M 17/14/2001 \$\$1,124,236.00 \$\$02,066.00 \$\$ Hughesville Borough Construction S-M 11/14/2001 \$\$1,262,000 \$\$ Hughesville-Wolf Township Joint Municipal Authority Construction S-M 11/12/1992 \$\$2,470,000.00 \$\$ Jersey Shore Borough Construction						
Wyoning Valley Sanitary Authority Construction S-MA 3/22/2006 S2,153,373.00 S2,339,975.00 Yatesville Borough D&E S-M 7/18/1990 S22.718.00 S- Yatesville Borough Construction S-M 7/20/2010 \$600,000.00 S- Size3,906,424.50 S37,342,612.50 Size1,249,037.00 Se21,249,037.00 Se21,249,037.00 UCOMING S-MA 7/18/2001 \$1,124,236.00 \$702,064.00 S Brady Township Construction S-M 7/18/2001 \$2,679,000.00 S Budistown Borough Construction S-M 7/20/2010 \$2,679,000.00 S Hughesville Borough Authority Construction W-M 11/22/1992 \$2,882,705.00 S Hughesville Wolf Township Joint Municipal Authority Construction S-MA 11/12/1992 \$2,882,705.00 S Limestone Township Joint Municipal Authority Construction S-MA 11/22/1992 \$2,70,000.00 S Loyalsock Township Construction S-MA 11/22/1993 \$						
Yatesville Borough D&E S-M 7/18/1990 522,718.00 S- Yatesville Borough Construction S-M 4/22/1992 570,424.00 593,143.00 Yatesville Borough Construction F-M 7/20/2010 5500,000.00 S- S223,906,424.50 537,342,612.50 5223,906,424.50 521,2240,037.00 IVCOMING S-M 7/18/2001 \$1,124,236.00 \$70,020.00 \$ Brady Township Construction S-M 17/42/2010 \$2,679,000.00 \$ DuBoistom Borough Construction S-M 17/42/2010 \$2,679,000.00 \$ Hughesville Borough Authority Construction W-M 11/22/1992 \$2,82,705.00 \$ Hughesville-Wolf Township Joint Municipal Authority Construction S-M 3/22/2006 \$1,743,740.00 \$2,205,600.00 Jersey Shore Borough Construction S-M 3/22/2006 \$1,743,740.00 \$2,206,600.00 Jersey Shore Borough Construction S-M 11/21/1992 \$50,600.00 \$2						
Yatesville Borough Construction S-M 4/22/1992 570.424.00 \$93,143.00 Yatesville Borough Construction F-M 7/20/2010 \$600,000.00 \$5 V2COMING Second \$223,906,624.50 \$373,342,612.50 \$261,249,037.00 IYCOMING Sendy Township Construction S-M 7/18/2001 \$1,124,236.00 \$702,064.00 \$5 DuBoistown Borough Construction S-M 11/14/2001 \$414,000.00 \$5 Hughesville Borough Authority Construction S-M 1/22/2008 \$1,680,000.00 \$5 Hughesville Borough Joint Municipal Authority Construction W-MA 1/22/2008 \$1,680,000.00 \$5 Hughesville-Borough Joint Municipal Authority Construction S-M 3/22/2006 \$1,743,740.00 \$2,206,260.00 Jersey Shore Borough Construction S-M 3/22/2006 \$1,743,740.00 \$2,206,260.00 \$2 Loyalsock Township Construction S-M 7/8/1991 \$37,938,839.00 \$2,206,260.00 \$2 Loyal						
Yatesville Borough Construction F-M 7/20/2010 \$600,000,00 \$5223,906,424,50 \$37,342,612.50 LYCOMING Endy Township Construction S-M 7/18/2001 \$1,124,236.00 \$702,064.00 \$501,249,007,000 Brady Township Construction S-M 11/14/2001 \$1,124,236.00 \$702,064.00 \$5 Hughesville Borough Construction S-M 11/12/1992 \$2,679,000.00 \$5 Hughesville-Wolf Township Joint Municipal Authority Construction W-M 11/30/1994 \$535,000.00 \$5 Jersey Shore Borough Construction S-MA 11/12/1992 \$2,882,705.00 \$5 Loyaloock Township Joint Municipal Authority Construction S-MA 11/12/1992 \$2,862,705.00 \$5 Loyaloock Township Construction S-MA 11/12/1992 \$2,862,705.00 \$5 Loyaloock Township Construction S-M 3/22/2006 \$1,743,740.00 \$5 Loyaloock Township Construction S-M 11/19/1997 \$501,650.00 \$5	-					
S223.906,424.50 \$37,342,612.50 S261,249,037.00 Erdy Township Construction S-M 7/18/2001 \$1,124,236.00 \$702,064.00 Brady Township Construction S-M 11/14/2001 \$414,000.00 \$- DuBoistown Borough Construction S-M 7/20/2010 \$2,679,000.00 \$- Hughesville Borough Construction W-M 11/22/2008 \$1,680,000.00 \$- Hughesville Wolf Township Joint Municipal Authority Construction S-MA 11/12/1992 \$2,882,705.00 \$- Jersey Shore Dorough Construction S-MA 11/12/1992 \$2,824,700.00.00 \$- Loyalsock Township Juni Municipal Authority Construction S-M 11/12/1992 \$2,828,705.00 \$- Loyalsock Township Construction S-M 11/12/1992 \$2,828,705.00 \$- Loyalsock Township Construction S-M 11/12/1992 \$3,979,230.00 \$- Loyalsock Township Construction S-M 10/26/2011 <						
Status Status<	Tutesville Dolougil	Gonstruction	1 11	77 207 2010		
LYCOMING Brady Township Construction S-M 7/18/2001 \$1,124,236.00 \$702,064.00 Brady Township Construction S-M 1/1/4/2001 \$2,679,000.00 \$ DuBoistown Borough Construction S-M 7/20/2010 \$2,679,000.00 \$ Hughesville Borough Authority Construction W-M 11/30/1994 \$535,000.00 \$ Hughesville-Wolf Township Joint Municipal Authority Construction S-MA 11/12/1992 \$2,2470,000.00 \$ Jersey Shore Borough Construction S-MA 11/12/1992 \$2,2470,000.00 \$ Loyalsock Township Joint Municipal Authority Construction S-MA 11/12/1992 \$2,2470,000.00 \$ Jersey Shore Borough Construction W-MA 11/24/1991 \$501,650.00 \$ Loyalsock Township Construction S-M 7/8/1992 \$959,493.00 \$ Loyalsock Township Construction S-M 7/16/2001 \$3,379,736.00 \$ Loyalsock Township Construction						
Brady Township Construction S-M 11/14/2001 \$414,000.00 \$ DuBoistown Borough Construction S-M 7/20/2010 \$2,679,000.00 \$ Hughesville Borough Construction W-M 11/30/1994 \$535,000.00 \$ Hughesville Wolf Township Joint Municipal Authority Construction W-M 11/22/192 \$2,882,705.00 \$ Jarsey Shore Borough Construction S-M 11/12/192 \$2,470,000.00 \$ \$ Jarsey Shore Borough Construction S-M 3/22/206 \$1,743,740.00 \$2,206,260.00 \$ Loyalsock Township Construction W-MA 11/19/1997 \$501,650.00 \$ \$ Loyalsock Township Construction S-M 11/26/201 \$3,061,161.00 \$7,938,839.00 \$ \$ Uycoming County Water and Sever Authority Construction S-M 11/26/2009 \$3,979,230.00 \$17,900.00 \$ Montgomery Water and Sever Authority Construction S-M 3/22/2000 \$17,900.00 \$ <td>LYCOMING</td> <td></td> <td></td> <td></td> <td></td> <td> , ,</td>	LYCOMING					, ,
Brady Township Construction S-M 11/14/2001 \$414,000.00 \$- DuBoistown Borough Construction S-M 7/20/2010 \$2,679,000.00 \$- Hughesville Borough Construction W-M 11/30/1994 \$535,000.00 \$- Hughesville Wolf Township Joint Municipal Authority Construction W-M 11/22/192 \$2,882,705.00 \$- Jarsey Shore Borough Construction S-MA 11/12/192 \$2,470,000.00 \$- Jarsey Shore Borough Construction S-MA 3/22/2006 \$1,743,740.00 \$2,206,260.00 Jersey Shore Borough Construction W-MA 4/24/1991 \$79,786.00 \$- Loyalsock Township Construction S-M 3/22/2006 \$1,743,740.00 \$2,206,260.00 Loyalsock Township Construction S-M 11/26/201 \$3,061,161.00 \$7,938,839.00 Loyalsock Township Construction S-M 11/26/2019 \$3,979,230.00 \$1,297,069.00 Lycoming County Water and Sever Authority Construction S-M	Brady Township	Construction	S-M	7/18/2001	\$1,124,236.00	\$702,064.00
DuBoistown Borough Construction S-M 7/20/2010 \$2,679,000.00 \$- Hughesville Borough Construction W-M 11/30/1994 \$535,000.00 \$- Hughesville Borough Authority Construction W-M 11/22/2008 \$1,680,000.00 \$- Hughesville-Wolf Township Joint Municipal Authority Construction S-MA 11/12/1992 \$2,2470,000.00 \$- Jersey Shore Borough Construction S-MA 11/12/1992 \$2,2470,000.00 \$- Limestone Township Municipal Water Authority Construction W-MA 11/19/1997 \$501,650.00 \$- Loyalsock Township Construction W-MA 11/19/1997 \$501,650.00 \$- Loyalsock Township Construction S-M 7/8/1992 \$959,493.00 \$- Lycosing County Water and Sewer Authority Construction S-M 1/26/2009 \$3,797,230.00 \$1,297,069.00 Lycosing County Water and Sewer Authority Construction S-MA 7/15/1998 \$644,629.00 \$- Montgomery Water and Sewer Authority <						
Hughesville Borough Construction W-M 11/30/1994 \$535,000.00 \$ Hughesville Borough Authority Construction W-MA 1/22/2008 \$1,680,000.00 \$ Hughesville-Wolf Township Joint Municipal Authority Construction S-MA 11/12/1992 \$2,282,705.00 \$ Jersey Shore Borough Construction S-MA 11/12/1992 \$2,206,260.00 \$ Jersey Shore Joint Water Authority Construction W-MA 4/24/1991 \$79,786.00 \$ Loyalsock Township Construction W-MA 11/12/1992 \$501,650.00 \$ Loyalsock Township Construction S-M 10/26/2011 \$3,061,161.00 \$7,938,839.00 Loyalsock Township Construction S-M 1/26/2009 \$3,979,230.00 \$1,297,069.00 Lycoming County Water and Sewer Authority Construction S-MA 7/15/1998 \$644,629.00 \$17,500.00 \$ Montgomery Water and Sewer Authority Construction S-MA 3/20/2002 \$1,35,500.00 \$ Muncy Grouph Municipal Authority <td></td> <td>Construction</td> <td></td> <td></td> <td></td> <td></td>		Construction				
Hughesville Borough Authority Construction W-MA 1/22/2008 \$1,680,000.00 \$- Hughesville-Wolf Township Joint Municipal Authority Construction S-MA 11/12/1992 \$2,882,705.00 \$- Jersey Shore Borough Construction S-MA 11/12/1992 \$2,470,000.00 \$5 Limestone Township Junicipal Authority Construction S-M 3/22/2006 \$1,743,740.00 \$52,206,260.00 Jersey Shore Borough Construction W-MA 4/24/1991 \$79,786.00 \$- Loyalsock Township Municipal Water Authority Construction W-MA 11/19/1997 \$501,650.00 \$- Loyalsock Township Construction S-M 10/26/2011 \$3,061,161.00 \$7,938,839.00 \$- Lycoming County Water and Sever Authority Construction S-MA 7/15/1998 \$644,629.00 \$175,000.00 Lycoming County Water and Sever Authority Construction W-MA 4/24/1991 \$261,430.00 \$- Montgomery Water and Sever Authority Construction S-MA 7/17/2002 \$2,235,158.00 \$-	-					
Hughesville-Wolf Township Joint Municipal AuthorityConstructionS-MA11/12/1992\$2,882,705.00\$-Hughesville-Wolf Township Joint Municipal AuthorityConstructionS-MA11/12/1992\$2,470,000.00\$-Jersey Shore BoroughConstructionS-MA3/22/2006\$1,743,740.00\$2,206,260.00Jersey Shore Joint Water AuthorityConstructionW-MA4/24/1991\$79,786.00\$-Limestone Township Municipal Water AuthorityConstructionW-MA11/12/1992\$959,493.00\$-Loyalsock TownshipConstructionS-M10/26/2011\$3,061,161.00\$7,938,839.00Loyalsock TownshipConstructionS-MA11/26/2009\$3,979,230.00\$1,297,069.00Lycoming County Water and Sewer AuthorityConstructionS-MA7/15/1998\$644,629.00\$17,500.00Lycoming County Water and Sewer AuthorityConstructionS-MA11/29/1991\$261,430.00\$-Montgomery Water and Sewer AuthorityConstructionS-MA11/29/1995\$1,385,500.00\$-Muncy Borough Municipal AuthorityConstructionS-MA11/29/1995\$1,260,000.00\$-Muncy Greek Township Sewer AuthorityConstructionS-MA11/29/1995\$1,582,400.00\$-Muncy Greek Township Sewer AuthorityConstructionS-MA11/29/1995\$1,582,400.00\$-Muncy Greek Township Sewer AuthorityConstructionS-MA11/29/1995\$1,582,400.00\$-Old Lycoming Township AuthorityConstructio		Construction				
Hughesville-Wolf Township Joint Municipal Authority Construction S-MA 11/12/1992 \$2,470,000.00 \$- Jersey Shore Borough Construction S-M 3/22/2006 \$1,743,740.00 \$2,206,260.00 Jersey Shore Joint Water Authority Construction W-MA 4/24/1991 \$79,786.00 \$- Limestone Township Municipal Water Authority Construction W-MA 11/19/1997 \$501,650.00 \$- Loyalsock Township Construction S-M 11/26/2001 \$3,979,230.00 \$1,297,069.00 Loyalsock Township Construction S-MA 7/15/1998 \$644,629.00 \$17,500.00 Lycoming County Water and Sewer Authority Construction S-MA 3/20/2002 \$1,335,500.00 \$- Montgomery Water and Sewer Authority Construction S-MA 4/24/1991 \$261,430.00 \$- Muncy Borough Municipal Authority Construction S-MA 11/29/1995 \$1,582,400.00 \$- Muncy Creek Township Sewer Authority Construction S-MA 7/18/2006 \$3,826,634.00 \$457,523.00						
Jersey Shore BoroughConstructionS-M3/22/2006\$1,743,740.00\$2,206,260.00Jersey Shore Joint Water AuthorityConstructionW-MA4/24/1991\$79,786.00\$-Limestone Township Municipal Water AuthorityConstructionW-MA11/19/1997\$501,650.00\$-Loyalsock TownshipConstructionS-M7/8/1992\$959,493.00\$-Loyalsock TownshipConstructionS-M10/26/2011\$3,061,161.00\$7,938,839.00Loyalsock TownshipConstructionS-M1/26/2009\$3,397,230.00\$1,297,069.00Lycoming County Water and Sewer AuthorityConstructionS-MA3/20/2002\$1,335,500.00\$-Montgomery Water and Sewer AuthorityConstructionS-MA3/20/2002\$1,335,500.00\$-Montgomery Water and Sewer AuthorityConstructionW-MA4/24/1991\$261,430.00\$-Muncy Borough Municipal AuthorityConstructionS-MA7/11/2002\$1,282,400.00\$-Muncy Greek Township Sever AuthorityConstructionS-MA7/11/2002\$3,826,634.00\$-Nippenose Township AuthorityConstructionS-MA3/25/1998\$1,688,784.00\$-Old Lycoming Township AuthorityConstructionS-MA3/25/1998\$1,680,700.00\$-Old Lycoming Township AuthorityConstructionS-MA3/25/1998\$1,680,700.00\$-Old Lycoming Township AuthorityConstructionS-MA3/25/1998\$1,680,800.00\$-Old Lycom		Construction	S-MA			
Jersey Shore Joint Water AuthorityConstructionW-MA4/24/1991\$79,786.00\$-Limestone Township Municipal Water AuthorityConstructionW-MA11/19/1997\$501,650.00\$-Loyalsock TownshipConstructionS-M7/8/1992\$959,493.00\$-Loyalsock TownshipConstructionS-M10/26/2011\$3,061,161.00\$7,938,839.00Loyalsock TownshipConstructionS-M10/26/2011\$3,061,161.00\$7,938,839.00Lycoming County Water and Sewer AuthorityConstructionS-MA3/20/2002\$1,297,069.00Lycoming County Water and Sewer AuthorityConstructionS-MA3/20/2002\$1,355,00.00\$-Montgomery Water and Sewer AuthorityConstructionW-MA4/24/1991\$261,430.00\$-Montgomery Water and Sewer AuthorityConstructionW-MA4/20/2009\$1,260,000.00\$-Muncy Borough Municipal AuthorityConstructionS-MA1/1/29/1995\$1,582,400.00\$-Muncy Creek Township Sewer AuthorityConstructionS-MA7/11/2002\$2,235,158.00\$-Old Lycoming Township AuthorityConstructionS-MA3/25/1998\$1,698,784.00\$-Old Lycoming Township AuthorityConstructionS-MA3/22/1998\$1,698,784.00\$-Old Lycoming Township AuthorityConstructionS-MA7/14/1999\$120,000.00\$-Old Lycoming Township AuthorityConstructionS-MA7/12/2001\$5,968,428.00\$1,567,572.00 <tr< td=""><td></td><td>Construction</td><td>S-M</td><td></td><td></td><td>\$2,206,260.00</td></tr<>		Construction	S-M			\$2,206,260.00
Limestone Township Municipal Water Authority Construction W-MA 11/19/1997 \$501,650.00 \$- Loyalsock Township Construction S-M 7/8/1992 \$959,493.00 \$- Loyalsock Township Construction S-M 10/26/2011 \$3,061,161.00 \$7,938,839.00 Loyalsock Township Construction S-M 1/26/2009 \$3,979,230.00 \$1,297,069.00 Lycoming County Water and Sewer Authority Construction S-MA 3/20/2002 \$1,335,500.00 \$- Montgomery Water and Sewer Authority Construction W-MA 4/24/1991 \$261,430.00 \$- Montgomery Water and Sewer Authority Construction W-MA 4/20/2009 \$1,260,000.00 \$- Muncy Borough Municipal Authority Construction S-MA 11/29/1995 \$1,582,400.00 \$- Muncy Creek Township Sewer Authority Construction S-MA 7/17/2002 \$2,235,158.00 \$- Nippenose Township Authority Construction S-MA 3/25/1998 \$1,698,784.00 \$- Old Lycoming Township Authorit		Construction	W-MA			
Loyalsock Township Construction S-M 7/8/1992 \$959,493.00 \$- Loyalsock Township Construction S-M 10/26/2011 \$3,061,161.00 \$7,938,839.00 Loyalsock Township Construction S-M 1/26/2009 \$3,979,230.00 \$1,297,069.00 Lycoming County Water and Sewer Authority Construction S-MA 7/15/1998 \$644,629.00 \$175,000.00 Lycoming County Water and Sewer Authority Construction S-MA 3/20/2002 \$1,335,500.00 \$- Montgomery Water and Sewer Authority Construction W-MA 4/24/1991 \$261,430.00 \$- Muncy Borough Municipal Authority Construction W-MA 4/20/2009 \$1,280,000.00 \$- Muncy Creek Township Sewer Authority Construction S-MA 7/17/2002 \$2,235,158.00 \$- Nippenose Township Construction S-MA 7/12/2006 \$3,826,634.00 \$457,523.00 Old Lycoming Township Authority Construction S-MA 3/25/1998 \$1,698,784.00 \$- Old Lycoming Township Authority<	•	Construction				\$-
Loyalsock Township Construction S-M 10/26/2011 \$3,061,161.00 \$7,938,839.00 Loyalsock Township Construction S-M 1/26/2009 \$3,979,230.00 \$1,297,069.00 Lycoming County Water and Sewer Authority Construction S-MA 7/15/1998 \$644,629.00 \$175,000.00 Lycoming County Water and Sewer Authority Construction S-MA 3/20/2002 \$1,335,500.00 \$- Montgomery Water and Sewer Authority Construction W-MA 4/24/1991 \$261,430.00 \$- Montgomery Water and Sewer Authority Construction W-MA 4/20/2009 \$1,260,000.00 \$- Muncy Brough Municipal Authority Construction S-MA 1/29/1995 \$1,582,400.00 \$- Muncy Creek Township Sewer Authority Construction S-MA 7/18/2006 \$3,826,634.00 \$457,523.00 Old Lycoming Township Authority Construction S-MA 3/25/1998 \$1,080,000.00 \$- Old Lycoming Township Authority Construction S-MA 3/25/1998 \$1,080,000.00 \$- <t< td=""><td></td><td>Construction</td><td>S-M</td><td></td><td></td><td></td></t<>		Construction	S-M			
Loyalsock TownshipConstructionS-M1/26/2009\$3,979,230.00\$1,297,069.00Lycoming County Water and Sewer AuthorityConstructionS-MA7/15/1998\$644,629.00\$175,000.00Lycoming County Water and Sewer AuthorityConstructionS-MA3/20/2002\$1,335,500.00\$-Montgomery Water and Sewer AuthorityConstructionW-MA4/24/1991\$261,430.00\$-Montgomery Water and Sewer AuthorityConstructionW-MA4/20/2009\$1,260,000.00\$-Muncy Borough Municipal AuthorityConstructionS-MA11/29/1995\$1,582,400.00\$-Muncy Creek Township Sewer AuthorityConstructionS-MA7/17/2002\$2,235,158.00\$-Nippenose TownshipConstructionS-MA3/25/1998\$1,698,784.00\$-Old Lycoming Township AuthorityConstructionS-MA3/25/1998\$1,698,784.00\$-Old Lycoming Township AuthorityConstructionS-MA3/12/2000\$839,000.00\$-Old Lycoming Township AuthorityConstructionS-MA7/12/2000\$839,000.00\$-Old Lycoming Township AuthorityConstructionS-MA7/12/2000\$839,000.00\$-Old Lycoming Township AuthorityConstructionS-MA7/12/2000\$839,000.00\$-Old Lycoming Township AuthorityConstructionS-MA7/12/2000\$839,000.00\$-Out Hycoming Township AuthorityConstructionS-MA7/12/2000\$1,567,572.00Tiadaghton Val	Loyalsock Township	Construction	S-M		\$3,061,161.00	\$7,938,839.00
Lycoming County Water and Sewer AuthorityConstructionS-MA7/15/1998\$644,629.00\$175,000.00Lycoming County Water and Sewer AuthorityConstructionS-MA3/20/2002\$1,335,500.00\$-Montgomery Water and Sewer AuthorityConstructionW-MA4/24/1991\$261,430.00\$-Montgomery Water and Sewer AuthorityConstructionW-MA4/20/2009\$1,260,000.00\$-Muncy Borough Municipal AuthorityConstructionS-MA11/29/1995\$1,582,400.00\$-Muncy Creek Township Sewer AuthorityConstructionS-MA7/17/2002\$2,235,158.00\$-Nippenose TownshipConstructionS-MA3/25/1998\$1,698,784.00\$-Old Lycoming Township AuthorityConstructionS-MA3/25/1998\$1,080,000.00\$-Old Lycoming Township AuthorityConstructionS-MA3/25/1998\$1,080,000.00\$-Old Lycoming Township AuthorityConstructionS-MA7/12/2000\$839,000.00\$-Old Lycoming Township AuthorityConstructionS-MA7/20/2011\$5,968,428.00\$1,567,572.00Old Lycoming Township AuthorityConstructionS-M7/20/2011\$5,968,428.00\$1,567,572.00Orter TownshipSouth Williamsport BoroughConstructionS-MA7/18/2012\$1,416,008.00\$3,717,312.00Waterville Water AssociationConstructionS-MA1/22/2013\$22,969,626.00\$5,491,723.00West Branch Regional AuthorityConstructionS-MA <td>Loyalsock Township</td> <td>Construction</td> <td>S-M</td> <td></td> <td>\$3,979,230.00</td> <td>\$1,297,069.00</td>	Loyalsock Township	Construction	S-M		\$3,979,230.00	\$1,297,069.00
Lycoming County Water and Sewer AuthorityConstructionS-MA3/20/2002\$1,335,500.00\$-Montgomery Water and Sewer AuthorityConstructionW-MA4/24/1991\$261,430.00\$-Montgomery Water and Sewer AuthorityConstructionW-MA4/20/2009\$1,260,000.00\$-Muncy Borough Municipal AuthorityConstructionS-MA11/29/1995\$1,582,400.00\$-Muncy Creek Township Sewer AuthorityConstructionS-MA7/17/2002\$2,235,158.00\$-Nippenose TownshipConstructionS-MA3/25/1998\$1,698,784.00\$-Old Lycoming Township AuthorityConstructionS-MA3/25/1998\$1,698,784.00\$-Old Lycoming Township AuthorityConstructionS-MA3/25/1998\$1,080,000.00\$-Old Lycoming Township AuthorityConstructionS-MA7/12/2000\$839,000.00\$-Picture Rocks BoroughConstructionS-M7/14/1999\$120,000.00\$-Porter TownshipConstructionS-M7/20/2011\$5,968,428.00\$1,567,572.00Tiadaghton Valley Municipal AuthorityConstructionS-MA7/18/2012\$14,146,008.00\$3,717,312.00Waterville Water AssociationConstructionS-MA1/22/2013\$22,969,626.00\$5,491,723.00West Branch Regional AuthorityConstructionS-MA1/22/2013\$3,924,600.00\$-Williamsport Municipal Water AuthorityConstructionS-MA1/22/2014\$9,000,000.00\$- <tr< td=""><td>Lycoming County Water and Sewer Authority</td><td>Construction</td><td>S-MA</td><td></td><td></td><td></td></tr<>	Lycoming County Water and Sewer Authority	Construction	S-MA			
Montgomery Water and Sewer AuthorityConstructionW-MA4/24/1991\$261,430.00\$-Montgomery Water and Sewer AuthorityConstructionW-MA4/20/2009\$1,260,000.00\$-Muncy Borough Municipal AuthorityConstructionS-MA11/29/1995\$1,582,400.00\$-Muncy Creek Township Sewer AuthorityConstructionS-MA7/17/2002\$2,235,158.00\$-Nippenose TownshipConstructionS-M7/18/2006\$3,826,634.00\$457,523.00Old Lycoming Township AuthorityConstructionS-MA3/25/1998\$1,698,784.00\$-Old Lycoming Township AuthorityConstructionS-MA3/25/1998\$1,080,000.00\$-Old Lycoming Township AuthorityConstructionS-MA7/12/2000\$839,000.00\$-Old Lycoming Township AuthorityConstructionS-MA7/12/2000\$839,000.00\$-Picture Rocks BoroughConstructionS-M7/14/1999\$120,000.00\$-Porter TownshipConstructionS-M7/20/2011\$5,968,428.00\$1,567,572.00Tiadaghton Valley Municipal AuthorityConstructionS-MA7/18/2012\$14,146,008.00\$3,717,312.00Waterville Water AssociationConstructionS-MA1/22/2013\$22,969,626.00\$5,491,723.00West Branch Regional AuthorityConstructionS-MA1/22/2013\$22,969,626.00\$5,491,723.00West Branch Regional AuthorityConstructionS-MA1/22/2013\$3,924,600.00\$- <tr< td=""><td></td><td>Construction</td><td>S-MA</td><td></td><td></td><td></td></tr<>		Construction	S-MA			
Muncy Borough Municipal AuthorityConstructionS-MA11/29/1995\$1,582,400.00\$-Muncy Creek Township Sewer AuthorityConstructionS-MA7/17/2002\$2,235,158.00\$-Nippenose TownshipConstructionS-M7/18/2006\$3,826,634.00\$457,523.00Old Lycoming Township AuthorityConstructionS-MA3/25/1998\$1,698,784.00\$-Old Lycoming Township AuthorityConstructionS-MA3/25/1998\$1,080,000.00\$-Old Lycoming Township AuthorityConstructionS-MA3/25/1998\$1,080,000.00\$-Old Lycoming Township AuthorityConstructionS-MA7/12/2000\$839,000.00\$-Old Lycoming Township AuthorityConstructionS-MA7/14/1999\$120,000.00\$-Picture Rocks BoroughConstructionS-M4/4/1990\$80,000.00\$-Porter TownshipConstructionS-M7/20/2011\$5,968,428.00\$1,567,572.00South Williamsport BoroughConstructionS-MA7/18/2012\$14,146,008.00\$3,717,312.00Waterville Water AssociationConstructionS-MA1/22/2013\$22,969,626.00\$-West Branch Regional AuthorityConstructionS-MA1/22/2013\$3,924,600.00\$-Williamsport Municipal Water AuthorityConstructionS-MA10/23/2013\$3,924,600.00\$-Williamsport Municipal Water AuthorityConstructionW-MA7/22/2014\$9,000,000.00\$-	Montgomery Water and Sewer Authority	Construction	W-MA			\$-
Muncy Borough Municipal AuthorityConstructionS-MA11/29/1995\$1,582,400.00\$-Muncy Creek Township Sewer AuthorityConstructionS-MA7/17/2002\$2,235,158.00\$-Nippenose TownshipConstructionS-M7/18/2006\$3,826,634.00\$457,523.00Old Lycoming Township AuthorityConstructionS-MA3/25/1998\$1,698,784.00\$-Old Lycoming Township AuthorityConstructionS-MA3/25/1998\$1,080,000.00\$-Old Lycoming Township AuthorityConstructionS-MA7/12/2000\$839,000.00\$-Old Lycoming Township AuthorityConstructionS-MA7/12/2000\$839,000.00\$-Old Lycoming Township AuthorityConstructionS-MA7/12/2000\$839,000.00\$-Picture Rocks BoroughConstructionS-M7/14/1999\$120,000.00\$-Porter TownshipConstructionS-M7/20/2011\$5,968,428.00\$1,567,572.00South Williamsport BoroughConstructionS-MA7/18/2012\$14,146,008.00\$3,717,312.00Waterville Water AssociationConstructionS-MA1/22/2013\$22,969,626.00\$5,491,723.00West Branch Regional AuthorityConstructionS-MA1/22/2013\$3,924,600.00\$-Williamsport Municipal Water AuthorityConstructionS-MA1/22/2014\$9,000,000.00\$-Williamsport Municipal Water AuthorityConstructionS-MA1/22/2014\$9,000,000.00\$-	Montgomery Water and Sewer Authority	Construction	W-MA	4/20/2009	\$1,260,000.00	\$-
Nippenose TownshipConstructionS-M7/18/2006\$3,826,634.00\$457,523.00Old Lycoming Township AuthorityConstructionS-MA3/25/1998\$1,698,784.00\$-Old Lycoming Township AuthorityConstructionS-MA3/25/1998\$1,080,000.00\$-Old Lycoming Township AuthorityConstructionS-MA7/12/2000\$839,000.00\$-Old Lycoming Township AuthorityConstructionS-MA7/14/1999\$120,000.00\$-Picture Rocks BoroughConstructionF-M7/14/1999\$120,000.00\$-Porter TownshipConstructionS-M4/4/1990\$80,000.00\$-South Williamsport BoroughConstructionS-MA7/18/2012\$14,146,008.00\$3,717,312.00Tiadaghton Valley Municipal AuthorityConstructionS-MA1/22/2013\$22,969,626.00\$5,491,723.00Waterville Water AssociationConstructionS-MA1/22/2013\$3,924,600.00\$-West Branch Regional AuthorityConstructionS-MA10/23/2013\$3,924,600.00\$-Williamsport Municipal Water AuthorityConstructionW-MA7/22/2014\$9,000,000.00\$-	Muncy Borough Municipal Authority	Construction	S-MA		\$1,582,400.00	\$-
Old Lycoming Township AuthorityConstructionS-MA3/25/1998\$1,698,784.00\$-Old Lycoming Township AuthorityConstructionS-MA3/25/1998\$1,080,000.00\$-Old Lycoming Township AuthorityConstructionS-MA3/25/1998\$1,080,000.00\$-Old Lycoming Township AuthorityConstructionS-MA7/12/2000\$839,000.00\$-Picture Rocks BoroughConstructionF-M7/14/1999\$120,000.00\$-Porter TownshipConstructionS-M4/4/1990\$80,000.00\$-South Williamsport BoroughConstructionS-M7/20/2011\$5,968,428.00\$1,567,572.00Tiadaghton Valley Municipal AuthorityConstructionS-MA7/18/2012\$14,146,008.00\$3,717,312.00Waterville Water AssociationConstructionS-MA1/22/2013\$22,969,626.00\$5,491,723.00West Branch Regional AuthorityConstructionS-MA10/23/2013\$3,924,600.00\$-Williamsport Municipal Water AuthorityConstructionW-MA7/22/2014\$9,000,000.00\$-	Muncy Creek Township Sewer Authority	Construction	S-MA	7/17/2002	\$2,235,158.00	\$-
Old Lycoming Township AuthorityConstructionS-MA3/25/1998\$1,080,000.00\$-Old Lycoming Township AuthorityConstructionS-MA7/12/2000\$839,000.00\$-Picture Rocks BoroughConstructionF-M7/14/1999\$120,000.00\$-Porter TownshipConstructionS-M4/4/1990\$80,000.00\$-South Williamsport BoroughConstructionS-M7/20/2011\$5,968,428.00\$1,567,572.00Tiadaghton Valley Municipal AuthorityConstructionS-MA7/18/2012\$14,146,008.00\$3,717,312.00Waterville Water AssociationConstructionW-P4/24/1991\$63,908.00\$-West Branch Regional AuthorityConstructionS-MA1/22/2013\$22,969,626.00\$5,491,723.00West Branch Regional AuthorityConstructionS-MA10/23/2013\$3,924,600.00\$-Williamsport Municipal Water AuthorityConstructionW-MA7/22/2014\$9,000,000.00\$-	Nippenose Township	Construction	S-M	7/18/2006	\$3,826,634.00	\$457,523.00
Old Lycoming Township AuthorityConstructionS-MA7/12/2000\$839,000.00\$-Picture Rocks BoroughConstructionF-M7/14/1999\$120,000.00\$-Porter TownshipConstructionS-M4/4/1990\$80,000.00\$-South Williamsport BoroughConstructionS-M7/20/2011\$5,968,428.00\$1,567,572.00Tiadaghton Valley Municipal AuthorityConstructionS-MA7/18/2012\$14,146,008.00\$3,717,312.00Waterville Water AssociationConstructionW-P4/24/1991\$63,908.00\$-West Branch Regional AuthorityConstructionS-MA1/22/2013\$22,969,626.00\$5,491,723.00West Branch Regional AuthorityConstructionS-MA10/23/2013\$3,924,600.00\$-Williamsport Municipal Water AuthorityConstructionW-MA7/22/2014\$9,000,000.00\$-	Old Lycoming Township Authority	Construction	S-MA	3/25/1998	\$1,698,784.00	\$-
Picture Rocks BoroughConstructionF-M7/14/1999\$120,000.00\$-Porter TownshipConstructionS-M4/4/1990\$80,000.00\$-South Williamsport BoroughConstructionS-M7/20/2011\$5,968,428.00\$1,567,572.00Tiadaghton Valley Municipal AuthorityConstructionS-MA7/18/2012\$14,146,008.00\$3,717,312.00Waterville Water AssociationConstructionW-P4/24/1991\$63,908.00\$-West Branch Regional AuthorityConstructionS-MA1/22/2013\$22,969,626.00\$5,491,723.00West Branch Regional AuthorityConstructionS-MA10/23/2013\$3,924,600.00\$-Williamsport Municipal Water AuthorityConstructionW-MA7/22/2014\$9,000,000.00\$-	Old Lycoming Township Authority	Construction	S-MA	3/25/1998	\$1,080,000.00	\$-
Porter TownshipConstructionS-M4/4/1990\$80,000.00\$-South Williamsport BoroughConstructionS-M7/20/2011\$5,968,428.00\$1,567,572.00Tiadaghton Valley Municipal AuthorityConstructionS-MA7/18/2012\$14,146,008.00\$3,717,312.00Waterville Water AssociationConstructionW-P4/24/1991\$63,908.00\$-West Branch Regional AuthorityConstructionS-MA1/22/2013\$22,969,626.00\$5,491,723.00West Branch Regional AuthorityConstructionS-MA10/23/2013\$3,924,600.00\$-Williamsport Municipal Water AuthorityConstructionW-MA7/22/2014\$9,000,000.00\$-	Old Lycoming Township Authority	Construction	S-MA	7/12/2000	\$839,000.00	\$-
South Williamsport BoroughConstructionS-M7/20/2011\$5,968,428.00\$1,567,572.00Tiadaghton Valley Municipal AuthorityConstructionS-MA7/18/2012\$14,146,008.00\$3,717,312.00Waterville Water AssociationConstructionW-P4/24/1991\$63,908.00\$-West Branch Regional AuthorityConstructionS-MA1/22/2013\$22,969,626.00\$5,491,723.00West Branch Regional AuthorityConstructionS-MA10/23/2013\$3,924,600.00\$-Williamsport Municipal Water AuthorityConstructionW-MA7/22/2014\$9,000,000.00\$-	Picture Rocks Borough	Construction	F-M	7/14/1999	\$120,000.00	\$-
Tiadaghton Valley Municipal AuthorityConstructionS-MA7/18/2012\$14,146,008.00\$3,717,312.00Waterville Water AssociationConstructionW-P4/24/1991\$63,908.00\$-West Branch Regional AuthorityConstructionS-MA1/22/2013\$22,969,626.00\$5,491,723.00West Branch Regional AuthorityConstructionS-MA10/23/2013\$3,924,600.00\$-Williamsport Municipal Water AuthorityConstructionW-MA7/22/2014\$9,000,000.00\$-	Porter Township	Construction	S-M	4/4/1990	\$80,000.00	\$-
Waterville Water AssociationConstructionW-P4/24/1991\$63,908.00\$-West Branch Regional AuthorityConstructionS-MA1/22/2013\$22,969,626.00\$5,491,723.00West Branch Regional AuthorityConstructionS-MA10/23/2013\$3,924,600.00\$-Williamsport Municipal Water AuthorityConstructionW-MA7/22/2014\$9,000,000.00\$-	South Williamsport Borough	Construction	S-M	7/20/2011	\$5,968,428.00	\$1,567,572.00
Waterville Water AssociationConstructionW-P4/24/1991\$63,908.00\$-West Branch Regional AuthorityConstructionS-MA1/22/2013\$22,969,626.00\$5,491,723.00West Branch Regional AuthorityConstructionS-MA10/23/2013\$3,924,600.00\$-Williamsport Municipal Water AuthorityConstructionW-MA7/22/2014\$9,000,000.00\$-		Construction				
West Branch Regional AuthorityConstructionS-MA1/22/2013\$22,969,626.00\$5,491,723.00West Branch Regional AuthorityConstructionS-MA10/23/2013\$3,924,600.00\$-Williamsport Municipal Water AuthorityConstructionW-MA7/22/2014\$9,000,000.00\$-		Construction				
West Branch Regional AuthorityConstructionS-MA10/23/2013\$3,924,600.00\$-Williamsport Municipal Water AuthorityConstructionW-MA7/22/2014\$9,000,000.00\$-	West Branch Regional Authority					\$5,491,723.00
Williamsport Municipal Water Authority Construction W-MA 7/22/2014 \$9,000,000.00 \$-						
						\$-
	Williamsport Municipal Water Authority	Construction	W-MA	12/6/1989	\$20,000,000.00	\$-

Project	Purpose	Sewer/Water	Approved	Loan	Grant
Williamsport Sanitary Authority	Construction	S-MA	6/8/1988	\$7,617,920.00	
Williamsport Sanitary Authority	Construction	S-MA	11/17/1999	\$6,167,000.00	
Williamsport Sanitary Authority	Construction	S-MA	4/20/2009	\$10,500,000.00	
Williamsport Sanitary Authority	Construction	S-MA	7/20/2010	\$4,471,000.00	
Williamsport Sanitary Authority	Construction	S-MA	11/9/2010	\$30,000,000.00	
				\$171,902,026.00	\$23,553,362.
					\$195,455,388.
Aileen Weter Compose	Construction	TAT D	7/10/1000	¢ (6 6 6 2 0 0	¢16.660
Aiken Water Company	Construction		7/18/1990	\$46,663.00	\$46,663.
Borough of Smethport Authority	Construction	S-MA	4/22/2014	\$805,000.00	
Bradford City	Construction	F-M	11/18/1998	\$2,200,235.00	¢010.100
Bradford Sanitation Authority	Construction	S-MA	3/22/2006	\$189,880.00	\$210,120
Bradford Sanitation Authority	Construction	S-MA	4/25/2012	\$15,598,357.00	\$3,146,643
Bradford Township Sewer Authority	Construction	S-MA	4/4/1990	\$202,500.00	
oster Township	Construction	S-M	7/20/2010	\$916,500.00	
oster Township	Construction	S-M	1/21/2014	\$4,808,300.00	¢046.050
Iamilton Township	Construction	S-M	8/22/1989	\$481,950.00	\$216,950
Iamlin Township	D&E	S-M	10/30/1991	\$115,790.00	\$24,210
Iamlin Township	Construction	S-M	7/18/2012	\$2,424,173.00	\$2,383,827
Iazel Hurst Water Company	Construction	W-P	7/12/1995	\$360,998.00	\$150,125
lazel Hurst Water Company	Construction	W-P	11/20/2002	\$-	\$300,000
ane Borough Authority	Construction	S-MA	4/22/1992	\$5,000,000.00	
afayette Township Sewer Authority	Construction	S-MA	3/15/1989	\$1,523,000.00	
ewis Run Borough	Construction	W-M	10/4/1988	\$350,000.00	
ewis Run Borough	Construction	W-M	7/16/1997	\$194,744.00	\$147,391
lorwich Township	Construction	S-M	10/27/2008	\$4,256,078.00	\$341,707
forwich Township	Construction	S-M	7/21/2009	\$2,030,634.00	\$1,010,504
tto Township	D&E	S-M	3/23/1994	\$350,000.00	
honts Mobile Home Court	Construction	S-P	11/17/2004	\$45,000.00	
methport Borough Authority	Construction	W-M	12/6/1989	\$500,000.00	
methport Borough Authority	Construction	S-MA	3/22/1995	\$712,000.00	
methport Borough Authority	D&E	S-MA	3/20/1996	\$172,000.00	
methport Borough Authority	Construction	S-MA	7/14/1999	\$3,245,000.00	AT 070 4 //
				\$46,528,802.00	\$7,978,140 \$54,506,942
ERCER					¥54,500,542
qua PA	Construction	W-P	4/4/1990	\$1,255,000.00	\$250,000
.qua PA	Construction	W-P	3/23/1994	\$604,500.00	
qua PA	Construction	W-PIO	7/20/2010	\$1,506,569.00	
orough of Greenville	Construction	NPS-M	4/22/2015	\$497,500.00	\$497,500
uhl Community Water Company	Construction	W-P	7/15/1998	\$530,825.00	
arrell City	D&E	S-M	4/24/1991	\$60,330.00	
arrell City	Construction	S-M	10/30/1991	\$794,345.00	
arrell City	Construction	S-M	11/10/1993	\$94,600.00	
arrell City	Construction	S-M	11/19/1997	\$2,100,000.00	
arrell City	Construction	S-M	7/6/2005	\$735,000.00	
reenville Borough Municipal Authority	Construction		12/7/1988	\$1,500,000.00	
reenville Borough Municipal Authority	Construction		7/21/2009	\$1,073,700.00	
reenville Borough Municipal Authority	Construction		11/9/2010	\$4,501,000.00	
Greenville Sanitary Authority	Construction	S-M	7/8/1992	\$3,699,605.00	
Grove City Borough	Construction		9/26/1990	\$523,866.00	
Grove City Borough	Construction		4/20/2009	\$1,267,000.00	
Iazleton City Authority	Construction		4/22/2015	\$-	\$2,210,181
Hormitago Municipal Authority	Construction	S.M.	0/26/1000	\$426 720 00	, , ,,,,,,,,,,,,,,,,,,,,,,,,,,,,,,,,,,,

S-M

S-M

9/26/1990

3/24/1993

\$436,739.00

\$1,321,950.00

\$-

\$-

Construction

Construction

Hermitage Municipal Authority

Hermitage Municipal Authority

Project	Purpose	Sewer/Water	Approved	Loan	Grant
Hermitage Municipal Authority	Construction	Sewer/ Water S-M	3/23/2010	\$13,788,203.00	Siant \$-
Jackson Center Borough	Construction	S-M S-M	9/26/1990	\$60,640.00	\$30,070.00
Jamestown Municipal Authority	Construction	S-M	9/20/1990 11/10/1993	\$973,665.00	\$250,000.00
Jamestown Municipal Authority	Construction	W-M	3/21/2001		\$1,000,000.00
John Koller & Son, Inc.	Construction	S-P	4/24/1991	\$2,690,976.00 \$201,100.00	
Living Word Christian Center	Construction	S-P			\$- \$-
Mercer Borough	Construction	S-P S-M	7/14/2008	\$67,415.00	\$- \$-
-			3/24/1999	\$258,315.00	\$- \$-
Mercer Water Company	Construction Construction	W-P	6/8/1988	\$870,000.00	\$- \$-
Mercer Water Company		W-P	7/18/1990	\$250,875.00	\$- \$-
Reynolds Disposal Company	Construction	S-P	4/4/1990	\$350,000.00	
Reynolds Disposal Company	Construction	S-P	3/23/2005	\$1,600,000.00	\$-
Rustic Acres Mobile Home Park	Construction	W-P	7/18/1990	\$35,254.00	\$-
Sandy Lake Borough	Construction	W-M	10/4/1988	\$330,500.00	\$-
Sandy Lake Borough	Construction	W-M	1/25/2012	\$712,260.00	\$-
Sandy Lake Township	Construction	S-M	4/24/2013	\$361,629.00	\$138,371.00
Sharon Tube Company	Construction	S-P	11/12/1992	\$2,074,178.00	\$-
Sharon, City of	D&E	S-M	8/22/1989	\$848,100.00	\$-
Sharon, City of	Construction	S-M	4/4/1990	\$2,031,722.00	\$-
Sharon, City of	Construction	S-M	4/24/1991	\$9,797,395.00	\$-
Sharon, City of	Construction	S-M	7/12/2000	\$1,127,401.00	\$-
Sharon, City of	Construction	F-M	7/12/2000	\$291,000.00	\$-
Sharon, City of	Construction	S-M	1/23/2007	\$15,000,000.00	\$-
Sharpsville Borough	Construction	W-M	7/21/2009	\$4,054,599.00	\$484,156.00
Shenango Township Municipal Authority	Construction	S-MA	8/22/1989	\$12,009,000.00	\$500,000.00
Shenango Township Municipal Authority	D&E	S-MA	10/23/2013	\$1,275,000.00	\$-
Stoneboro Borough	Construction	S-M	4/17/2007	\$694,300.00	\$-
				\$94,256,056.00	\$5,360,278.00
					\$99,616,334.00
MIFFLIN					
Brown Township Municipal Authority	Construction	S-MA	6/8/1988	\$359,800.00	\$-
Burnham Borough	Construction	F-M	7/12/1995	\$247,000.00	\$-
Burnham Borough Authority	Construction	S-MA	7/18/2012	\$8,679,268.00	\$1,492,732.00
Derry Township Sanitary Sewer Authority	Construction	S-MA	11/18/1998	\$420,000.00	\$-
Derry Township Sanitary Sewer Authority	Construction	S-MA	1/22/2008	\$4,605,672.00	\$-
Granville Township	Construction	S-M	10/4/2000	\$500,000.00	\$-
Granville Township Municipal Authority	Construction	S-MA	10/30/1991	\$185,074.00	\$185,073.00
Juniata Terrace Borough	Construction	S-M	3/22/2000	\$176,308.00	\$176,308.00
Lewistown Borough	Construction	S-M	4/20/2011	\$8,730,500.00	\$8,730,500.00
Lewistown Borough Municipal Authority	Construction	W-MA	11/19/1997	\$7,875,000.00	\$-
Lewistown Borough Municipal Authority	Construction	W-MA	7/22/2014	\$4,000,000.00	\$-
Newton-Wayne Joint Municipal Authority	D&E	S-MA	9/14/2005	\$402,555.00	\$255,445.00
Newton-Wayne Joint Municipal Authority	Construction	S-MA	7/14/2008	\$8,370,053.00	\$1,121,967.00
Newton-Wayne Joint Municipal Authority	Construction	S-MA	1/26/2009	\$6,165,466.00	\$3,326,554.00
Oliver Township	Construction	S-M	10/27/2009	\$535,171.00	\$1,824,329.00
Union Township Municipal Authority	Construction	W-MA	9/26/1990	\$203,363.00	\$-
Union Township Municipal Authority	Construction	W-MA	11/12/1992	\$2,015,000.00	\$-
Union Township Municipal Authority	Construction	S-MA	3/20/1996	\$489,781.00	\$-
to montp - tunity put the first of the	construction	5111	0/ 20/ 1000	\$53,960,011.00	° \$17,112,908.00
					\$71,072,919.00
MONROE					<i>,,,,,,,,,,,,,,,,,,,,,,,,,,,,,,,,,,,,,</i>
					•

Aqua PA	Construction	W-PIO	10/23/2007	\$2,045,000.00	\$-
Brodhead Creek Regional Authority	Construction	W-MA	10/30/1991	\$10,170,000.00	\$-
Brodhead Creek Regional Authority	Construction	W-MA	3/25/1998	\$1,531,175.00	\$-
Brodhead Creek Regional Authority	Construction	W-MA	7/17/2002	\$3,568,017.00	\$-
Brodhead Creek Regional Authority	Construction	W-MA	11/20/2002	\$5,995,000.00	\$-

Project	Purpose	Sewer/Water	Approved	Loan	Grant
Brodhead Creek Regional Authority	Construction	S-MA	7/20/2010	\$10,000,000.00	\$-
Coolbaugh Township	Construction	S-M	11/30/1994	\$10,414,800.00	\$-
Coolbaugh Township	Construction	S-M	11/30/1994	\$585,200.00	\$-
Coolbaugh Township	Construction	S-M	1/22/2008	\$1,831,383.00	\$415,406.00
Delaware Water Gap Borough	Construction	W-M	3/26/1997	\$738,000.00	\$-
Delaware Water Gap Borough	Construction	W-M	7/21/2009	\$180,000.00	\$-
East Stroudsburg Borough	Construction	S-M	12/7/1988	\$5,519,600.00	\$-
East Stroudsburg Borough	Construction	W-M	4/20/2009	\$1,214,000.00	\$-
East Stroudsburg Borough	Construction	W-M	10/26/2011	\$943,000.00	\$-
Hector & Angela Marrero	Construction	S-P	7/18/1990	\$367,650.00	\$-
Hector & Angela Marrero	Construction	W-P	9/26/1990	\$140,192.00	\$-
Le Chateau Mont de Ville Residents Association	Construction	S-P	7/17/2002	\$120,000.00	\$-
Manwalamink Water Company	Construction	W-P	10/4/1988	\$200,000.00	\$-
Mount Pocono Municipal Authority	D&E	S-MA	9/26/1990	\$133,732.00	\$-
Mount Pocono Municipal Authority	Construction	S-MA	4/24/1991	\$2,020,600.00	\$500,000.00
Mountain Top East Property Owners Association	Construction	W-P	11/30/1994	\$423,519.00	\$-
Mushroom Farms Property Owners Association	Construction	W-P	10/4/1988	\$60,000.00	\$-
Pennsylvania American Water Company	Construction	W-P	6/8/1988	\$463,000.00	\$-
Pennsylvania American Water Company	Construction	W-P	9/26/1990	\$263,441.00	\$-
Pennsylvania American Water Company	Construction	W-P	11/13/1996	\$8,863,441.00	\$-
Pennsylvania American Water Company	Construction	S-P	7/14/1999	\$4,187,500.00	\$-
Pleasant View Lake Property Owners Association	Construction	W-P	3/15/1989	\$44,000.00	\$-
Pocono Township	D&E	S-M	10/30/1991	\$350,000.00	\$-
Pocono Township	Construction	S-M	3/23/2010	\$-	\$11,700,000.00
Pocono Township	Construction	S-M	11/9/2010	\$8,300,000.00	\$-
Robinwood Village Recreation & Maintenance Fund, Inc.	Construction	W-P	9/14/2005	\$270,300.00	\$-
Stillwater Sewer Corporation	Construction	S-P	11/15/2000	\$1,343,000.00	\$-
Stroud Township	Construction	S-M	10/4/1988	\$8,300,000.00	\$-
Stroudsburg Borough	Construction	S-M	6/8/1988	\$1,162,800.00	\$-
Tobyhanna Township Municipal Sewer Authority	Construction	S-M	3/20/1996	\$7,824,805.00	\$243,650.00
				\$99,573,155.00	\$12,859,056.00
					\$112,432,211.00

MONTGOMERY					
Aqua PA	Construction	W-P	7/23/2003	\$883,025.00	\$-
Audubon Water Company	Construction	W-P	3/22/1995	\$86,500.00	\$-
East Greenville Borough	Construction	W-M	12/7/1988	\$200,000.00	\$-
East Greenville Borough	Construction	W-M	11/19/2003	\$5,232,700.00	\$-
Hatfield Borough	Construction	S-M	12/7/1988	\$1,277,176.00	\$472,824.00
Lower Moreland Township Authority	Construction	S-MA	6/8/1988	\$2,164,930.00	\$-
Lower Perkiomen Valley Regional Sewer Authority	Construction	S-MA	9/14/2005	\$25,000,000.00	\$-
Lower Pottsgrove Township Authority	Construction	S-MA	5/24/2006	\$1,300,000.00	\$-
Molly's Run Country Kennels	Construction	S-P	3/24/2004	\$189,650.00	\$-
Montgomery County Redevelopment Authority	Construction	S-MA	7/7/2004	\$1,900,000.00	\$-
Norristown Municipal Waste Authority	Construction	S-MA	4/17/2007	\$4,962,907.00	\$-
Pottstown Borough Authority	Construction	S-MA	3/22/1995	\$1,957,500.00	\$-
Schwenksville Borough Authority	Construction	W-M	7/18/2001	\$609,117.00	\$-
Schwenksville Borough Authority	Construction	F-M	5/7/2003	\$80,000.00	\$-
Souderton Borough	Construction	S-M	6/8/1988	\$10,900,000.00	\$-
Telford Borough Authority	Construction	W-MA	3/15/1989	\$300,000.00	\$-
Towamencin Township	Construction	NPS-M	7/21/2009	\$-	\$281,964.00
Upper Hanover Township Sewer Authority	Construction	S-MA	5/7/2003	\$1,538,191.00	\$-
Upper Pottsgrove Township	Construction	S-M	11/12/1992	\$915,950.00	\$-
Upper Pottsgrove Township	Construction	S-M	11/30/1994	\$259,550.00	\$-
Upper Pottsgrove Township	Construction	S-M	11/30/1994	\$160,450.00	\$-
Upper Pottsgrove Township	Construction	W-M	7/17/2002	\$450,000.00	\$-

Project	Purpose	Sewer/Water	Approved	Loan	Grant
Upper Pottsgrove Township	Construction	S-M	4/20/2009	\$5,028,780.00	\$-
West Conshohocken Municipal Authority	Construction	S-MA	7/6/2005	\$604,000.00	\$-
Whitemarsh Township	Construction	NPS-M	7/21/2009	\$-	\$618,485.00
				\$66,000,426.00	\$1,373,273.00
					\$67,373,699.00
MONTOUR					
Cooper Township Municipal Authority	Construction	S-MA	4/24/2013	\$3,850,000.00	\$-
Danville Municipal Authority	Construction	S-MA	3/23/2010	\$-	\$12,119,000.00
Danville Municipal Authority	Construction	S-MA	4/22/2014	\$7,809,000.00	\$-
DeLong Green Acres Personal Care Home	Construction	W-PNIO	7/21/2009	\$50,000.00	\$-
Montour County Conservation District	Construction	NPS-MA	4/20/2011	\$-	\$495,000.00
Valley Township Municipal Authority	Construction	S-MA	4/4/1990	\$305,000.00	\$-
Valley Township Municipal Authority	Construction	S-MA	11/14/2001	\$1,820,193.00	\$-
				\$13,834,193.00	\$12,614,000.00 \$26,448,193.00
NORTHAMPTON					¥20,770,133.00
Bangor Borough Authority	Construction	S-MA	8/22/1989	\$8,285,200.00	\$-
Bangor Borough Authority	Construction	S-MA	7/21/2009	\$678,500.00	\$-
Bath Borough Authority	Construction	W-MA	11/12/1992	\$273,800.00	\$-
Bethlehem Authority	Construction	W-MA	8/22/1989	\$1,150,000.00	\$-
Bethlehem Authority	Construction	W-MA	7/16/1997	\$20,000,000.00	\$-
Bethlehem City	Construction	S-M	7/20/2011	\$9,429,730.00	\$-
Bethlehem City	Construction	S-M	1/21/2014	\$9,487,000.00	\$-
East Allen Municipal Authority	Construction	W-MA	4/20/2011	\$3,739,936.00	\$-
East Allen Township Municipal Authority	Construction	W-MA	11/13/1996	\$527,000.00	\$-
East Allen Township Municipal Authority	Construction	W-MA	10/27/2009	\$2,300,628.00	\$-
East Bangor Municipal Authority	Construction	S-MA	4/22/1992	\$1,335,579.00	\$250,000.00
East Bangor Municipal Authority	Construction	W-MA	11/29/1995	\$500,000.00	\$-
Easton Suburban Water Authority	Construction	W-MA	3/15/1989	\$525,000.00	\$-
Easton Suburban Water Authority	Construction	W-MA	3/25/1998	\$1,395,000.00	\$-
Easton Suburban Water Authority	Construction	W-MA	7/6/2005	\$7,546,000.00	\$-
Easton Suburban Water Authority	Construction	W-MA	7/17/2007	\$10,000,000.00	\$-
Easton Suburban Water Authority	Construction	W-MA	1/22/2008	\$3,186,000.00	\$-
Easton Suburban Water Authority	Construction	W-MA	3/23/2010	\$5,270,000.00	\$-
Foulk Warehousing, Inc.	Construction	S-P	10/24/2006	\$3,126,141.00	\$-
Lehigh Township Municipal Authority	Construction	S-MA	11/29/1995	\$6,000,000.00	\$-
Lehigh Township Municipal Authority	Construction	S-MA	11/29/1995	\$1,056,500.00	\$-
Lehigh Township Municipal Authority	Construction	W-MA	7/14/1999	\$250,000.00	\$-
Lehigh Township Municipal Authority	Construction	W-MA	11/9/2005	\$483,000.00	\$-
Lower Saucon Township	Construction	S-M	6/8/1988	\$4,877,000.00	\$-
Nazareth Borough Municipal Authority	Construction	S-MA	12/6/1989	\$790,000.00	\$-
Northampton Borough Municipal Authority	Construction	S-M	6/8/1988	\$6,000,000.00	\$-
Portland Borough	D&E	S-M	11/17/2004	\$270,200.00	\$-
Portland Borough	Construction	S-M	9/14/2005	\$4,385,555.00	\$1,120,857.00
Portland Borough	Construction	S-M	7/17/2007	\$8,118,435.00	\$728,211.00
Portland Borough Authority	Construction	W-MA	7/12/1995	\$685,000.00	\$-
SDC Bethlehem Property	Construction	S-P	5/24/2006	\$7,500,000.00	\$-
Stockertown Borough	Construction	S-M	11/12/1992	\$756,000.00	\$-
Tatamy Borough Sewer Authority	Construction	S-MA	4/22/1992	\$680,000.00	\$-
Tatamy Borough Sewer Authority	Construction	S-MA	4/22/1992	\$2,200,000.00	\$250,000.00
Tishuk, Arlene (Riverby Corp./Riversedge MHP)	Construction	W-P	11/17/2004	\$101,500.00	\$-
Walnutport Authority	Construction	W-MA	12/6/1989	\$414,075.00	\$-
Wind Gap Municipal Authority	Construction	S-MA	12/7/1988	\$2,950,000.00	\$-

\$136,272,779.00 \$2,349,068.00

\$138,621,847.00

Project	Purpose	Sewer/Water	Approved	Loan	Grant
NORTHUMBERLAND					
Aqua PA	Construction	W-P	3/22/2000	\$651,125.00	\$-
Aqua PA	Construction	W-P	3/20/2002	\$671,700.00	\$-
Aqua PA	Construction	W-P	11/17/2004	\$1,054,868.00	\$-
Aqua PA	Construction	W-P	10/23/2007	\$1,708,100.00	\$-
Aqua PA	Construction	W-P	10/27/2008	\$2,260,000.00	\$- \$
Astro Village Mobile Home Park	Construction	S-P	4/4/1990	\$120,139.00	\$-
Borough of Northumberland	Construction	S-M	7/22/2014	\$13,785,287.00	\$- \$-
Coal Township	Construction	W-M	9/26/1990	\$100,500.00	\$100,500.00
Delaware Township Municipal Authority	Construction	S-MA	7/21/1993	\$774,400.00	\$100,500.00
Delaware Township Municipal Authority	Construction	S-MA	7/20/2011	\$8,461,975.00	\$2,338,025.00
Furmano Foods—Waste to Energy	Construction	S-PIO	10/26/2011	\$9,000,000.00	\$2,550,025.00
Kulpmont Marion Heights Joint Municipal Authority	Construction	S-MA	10/20/2011	\$3,750,000.00	\$- \$-
Lewis Township	Construction	S-MA	7/20/2011		\$2,311,903.00
Lower Mahanoy Township Municipal Authority	Construction	W-MA	4/24/1991	\$2,731,352.00 \$186,500.00	\$2,311,903.00
Lower Mahanoy Township Municipal Authority	Construction	S-MA			
Milton Regional Sewer Authority			3/21/2001	\$1,452,100.00	\$-
	Construction	S-MA	3/21/2001	\$578,940.00	\$- ¢1 (51 700 00
Milton Regional Sewer Authority	Construction	S-MA	11/14/2001	\$1,480,435.00	\$1,651,780.00
Milton Regional Sewer Authority	Construction	S-MA	11/19/2003	\$8,170,836.00	\$-
Mount Carmel Municipal Authority	Construction	S-MA	4/20/2009	\$2,875,017.00	\$18,811,256.00
Mount Carmel Municipal Authority	Construction	F-MA	7/12/1995	\$668,169.00	\$-
Mount Carmel Municipal Authority	Construction	S-MA	3/20/1996	\$235,000.00	\$-
Mount Carmel Municipal Authority	Construction	S-MA	3/22/2006	\$2,268,011.00	\$2,509,766.00
Mount Carmel Municipal Authority	Construction	S-MA	4/17/2007	\$4,731,043.00	\$-
Mount Carmel Municipal Authority	Construction	S-MA	10/26/2011	\$1,508,726.00	\$-
Mount Carmel Municipal Authority	Construction	F-MA	7/20/2010	\$-	\$1,398,111.00
The Municipal Authority of the City of Sunbury	Construction	W-MA	4/24/2013	\$3,085,000.00	\$-
Northumberland Borough	Construction	S-M	10/4/1988	\$605,494.00	\$-
Northumberland Borough	Construction	F-M	11/14/2001	\$1,113,715.00	\$-
Point Township Sewer Authority	Construction	S-MA	1/21/2014	\$1,055,202.00	\$7,478,480.00
Ralpho Township Municipal Authority	Construction	S-MA	7/23/2003	\$1,988,000.00	\$-
Ralpho Township Municipal Authority	Construction	W-MA	4/4/1990	\$490,000.00	\$-
Ralpho Township Municipal Authority	Construction	S-MA	3/24/1993	\$1,976,199.00	\$-
Shamokin Township	D&E	S-M	3/24/1993	\$30,800.00	\$-
Shamokin-Coal Township Joint Sewer Authority	Construction	S-MA	7/20/2011	\$7,760,000.00	\$12,240,000.00
Sunbury City Municipal Authority	Construction	S-MA	7/12/2000	\$15,000,000.00	\$-
Sunbury City Municipal Authority	Construction	S-MA	7/18/2006	\$8,000,000.00	\$-
Sunbury City Municipal Authority	Construction	W-MA	7/21/2009	\$3,324,114.00	\$-
Sunbury City Municipal Authority	Construction	S-MA	3/23/2010	\$1,893,195.00	\$-
Sunnyside/Overlook Municipal Authority	Construction	S-MA	3/22/2000	\$1,099,561.00	\$875,039.00
Turbotville Borough Municipal Authority	Construction	W-MA	3/22/2000	\$2,068,450.00	\$-
Zerbe Township	Construction	S-M	4/24/2013	\$2,934,659.00	\$1,158,311.00
				\$121,648,612.00	\$51,059,671.00
					\$172,708,283.00
PERRY					
Blain Borough	Construction	W-M	3/22/2006	\$474,000.00	\$-
Bloomfield Borough Water Authority	Construction	W-MA	9/26/1990	\$475,350.00	\$-
Duncannon Borough Municipal Authority	Construction	S-MA	1/30/1991	\$5,109,570.00	\$343,000.00
Duncannon Borough Municipal Authority	Construction	S-MA	7/18/2001	\$572,000.00	\$343,000.00
The mail is the state of the st	DOTISTICTION	JIM	//10/2001	\$J72,000.00	.j=

Duncannon Borough Municipal Authority	Construction	S-MA	7/18/2001	\$572,000.00	\$-
Howe Township Municipal Authority	D&E	S-MA	10/23/2013	\$460,000.00	\$-
Keystone Area Council, Boy Scouts of America	Construction	S-P	3/20/2002	\$1,192,000.00	\$-
Liverpool Municipal Authority	Construction	S-MA	7/12/2000	\$780,000.00	\$780,000.00
Liverpool Municipal Authority	Construction	W-MA	4/20/2009	\$969,823.00	\$-
Marysville Borough	Construction	S-M	3/20/1996	\$4,800,000.00	\$-
Marysville Borough	Construction	S-M	1/25/2012	\$4,262,343.00	\$982,043.00

Project	Purpose	Sewer/Water	Approved	Loan	Grant
Millerstown Borough	Construction	W-M	7/21/1993	\$316,256.00	\$-
Millerstown Municipal Authority	Construction	S-MA	4/20/2011	\$1,807,500.00	\$-
New Buffalo Borough	D&E	S-M	7/7/2004	\$109,922.00	\$-
New Buffalo Borough	Construction	S-M	10/23/2007	\$1,013,458.00	\$306,584.00
Newport Borough Water Authority	Construction	W-MA	7/12/2000	\$570,000.00	\$-
Newport Borough Water Authority	D&E	W-MA	7/17/2002	\$250,000.00	\$-
Newport Borough Water Authority	Construction	W-MA	7/21/2009	\$436,856.00	\$7,018,965.00
Penn Township Municipal Authority	Construction	S-MA	1/30/1991	\$2,004,000.00	\$157,000.00
Penn Township Municipal Authority	D&E	S-MA	7/18/2001	\$380,000.00	\$-
Penn Township Municipal Authority	Construction	S-MA	7/23/2003	\$6,023,500.00	\$-
				\$32,006,578.00	\$9,587,592.00
					\$41,594,170.00
PHILADELPHIA					
1300 North Second LP	Construction	S-P	1/23/2007	\$7,601,250.00	\$-
Cranaleith Spiritual Center	Construction	NPS-PNIO	10/23/2013	\$160,000.00	\$-
Essington Avenue Partners, LLP	Construction	S-P	11/9/2010	\$11,000,000.00	\$-
First Philadelphia Holdings, LLC	Construction	S-P	10/24/2006	\$5,500,000.00	\$-
Jarynn, L.P.	Construction	NPS-PIO	1/15/2015	\$3,500,000.00	\$-
New Century Petroleum	Construction	S-P	9/1/2006	\$5,090,000.00	\$-
PA Cleanways	Construction	NPS-PNIO	7/21/2009	\$-	\$174,698.00
PA Horticultural Society	Construction	NPS-PNIO	7/21/2009	\$-	\$1,838,500.00
Philadelphia Authority for Industrial Development	Construction	S-MA	11/10/1993	\$397,291.00	\$-
Philadelphia Authority for Industrial Development	Construction	F-MA	11/10/1993	\$1,661,548.00	\$-
Philadelphia Authority for Industrial Development	Construction	W-MA	11/10/1993	\$140,246.00	\$-
Philadelphia Authority for Industrial Development	Construction	S-P	11/17/2004	\$1,435,288.00	\$-
Philadelphia Authority for Industrial Development	Construction	W-P	11/17/2004	\$314,725.00	\$-
Philadelphia City	Construction	W-M	1/30/1991	\$20,000,000.00	\$-
Philadelphia City	Construction	W-M	3/25/1998	\$6,700,000.00	\$-
Philadelphia City	Construction	S-M	10/24/2006	\$6,000,000.00	\$-
Philadelphia City	Construction	S-M	4/20/2009	\$84,759,263.00	\$-
Philadelphia City	Construction	F-M	4/20/2009	\$30,000,000.00	\$-
Philadelphia City	Construction	W-M	4/20/2009	\$42,886,030.00	\$-
Philadelphia City	Construction	W-M	4/20/2009	\$57,268,193.00	\$-
Philadelphia City	Construction	NPS-M	7/20/2010	\$-	\$2,354,019.00
Schuylkill Center for Environmental Education	Construction	NPS-PNIO	7/21/2009	\$-	\$20,000.00
TKMG Associates, LP	Construction	NPS-PIO	10/22/2014	\$2,594,650.00	\$-
				\$287,008,484.00	\$4,387,217.00
					\$291,395,701.00
PIKE					

Aqua PA	Construction	W-P	3/20/2002	\$2,201,840.00	\$-
Aqua PA	Construction	W-P	7/17/2002	\$600,000.00	\$493,000.00
Aqua PA	Construction	W-P	3/23/2005	\$2,249,960.00	\$-
Clean Treatment Sewer Company	Construction	S-P	4/24/1991	\$225,000.00	\$225,000.00
Hemlock Farms Community Association	Construction	W-P	10/4/2000	\$5,992,000.00	\$-
Hemlock Farms Community Association	Construction	W-PNIO	4/22/2014	\$1,200,000.00	\$-
Hitching Post Mobile Home Park	Construction	S-P	7/18/1990	\$53,285.00	\$-
Lake Adventure Community Association	Construction	S-P	11/19/2003	\$2,625,700.00	\$-
Little Washington Wastewater Company	Construction	S-P	11/29/1995	\$83,287.00	\$-
Matamoras Borough Municipal Authority	Construction	W-MA	7/21/2009	\$1,000,000.00	\$-
Milford Borough Municipal Authority	Construction	W-MA	7/15/1998	\$3,482,811.00	\$-
Milford Borough Municipal Authority	Construction	W-MA	7/21/2009	\$234,994.00	\$-
Milford Borough Municipal Authority	Construction	W-MA	7/21/2009	\$22,495.00	\$-
Milford Dry Cleaners & Laundromat	Construction	S-P	7/16/1997	\$49,062.00	\$-
Saville Rustin Water Company	Construction	W-P	7/14/1999	\$285,000.00	\$-
Shohola Township	Construction	NPS-M	7/21/2009	\$-	\$494,417.00

Project	Purpose	Sewer/Water	Approved	Loan	Grant
Wheatfield Village Homeowners Association	Construction	S-P	3/22/2000	\$82,400.00	\$-
				\$20,387,834.00	\$1,212,417.00
DATTED					\$21,600,251.00
POTTER		0.14	44 /45 /0000	¢	<i>ta</i> (/ 100.00
Abbott Township	Construction	S-M	11/15/2000	\$-	\$144,490.00
Abbott Township	Construction	S-M	7/17/2002	\$-	\$1,200,813.00
Austin Borough	Construction	W-M	6/8/1988	\$589,013.00	\$-
Austin Borough	Construction	W-M	3/22/2006	\$-	\$937,300.00
Coudersport Area Municipal Authority	Construction	S-MA	3/22/2000	\$6,585,000.00	\$1,000,000.00
Coudersport Borough Authority	Construction	W-MA	5/7/2003	\$7,877,743.00	\$-
Galeton Borough Authority	Construction	W-MA	6/8/1988	\$230,850.00	\$-
Galeton Borough Authority	Construction	S-MA	7/18/2006	\$4,905,857.00	\$771,143.00
Galeton Borough Authority	Construction	S-MA	7/21/2009	\$- \$-	\$2,862,000.00
Galeton Borough Authority Galeton Borough Authority	Construction	W-MA	7/18/2012	\$520,127.00	\$-
Shinglehouse Borough	Construction D&E	S-MA S-M	4/24/2013	\$1,369,000.00	\$- \$-
Shinglehouse Borough	Construction	S-M S-M	11/29/1995	\$38,500.00	-
Ulysses Municipal Authority	Construction	S-M S-MA	11/19/1997	\$267,493.00	\$152,007.00
Orysses Municipal Authonry	Construction	3-MA	3/22/2000	\$365,000.00	\$365,000.00 \$7,432,753.00
				\$22,748,583.00	\$7,452,755.00
SCHUYLKILL					\$50,181,550.00
Ashland Area Municipal Authority	Construction	W-MA	10/22/2014	\$1,675,000.00	\$-
Ashland Area Municipal Authority	Construction	W-MA	7/21/1993	\$2,212,944.00	\$-
Ashland Area Municipal Authority	Construction	W-MA W-MA			
	Construction	W-MA W-MA	3/22/2000	\$115,650.00	\$- ¢
Ashland Area Municipal Authority Auburn Municipal Authority	D&E	S-MA	7/21/2009	\$646,650.00	\$- \$-
Auburn Municipal Authority	Construction	S-MA S-MA	8/22/1989 9/26/1990	\$300,000.00 \$1,705,000.00	-د \$500,000.00
Auburn Municipal Authority	Construction	W-MA	9/20/1990 11/12/1992	\$1,705,000.00	\$500,000.00
Auburn Municipal Authority	Construction	W-MA	7/17/2002	\$255,365.00	\$- \$-
Auburn Municipal Authority	Construction	W-MA W-MA	7/20/2010	\$659,700.00	\$- \$-
Blythe Township Municipal Authority	Construction	W-MA W-MA	9/26/1990	\$351,925.00	\$- \$-
Blythe Township Municipal Authority	Construction	W-MA W-MA	4/24/1990	\$849,084.00	5- \$-
Blythe Township Municipal Authority	Construction	W-MA	3/23/1994	\$1,525,000.00	\$-
Blythe Township Municipal Authority	Construction	W-MA W-MA	5/7/2003	\$1,091,862.00	\$- \$-
Blythe Township Municipal Authority	Construction	W-MA	1/25/2012	\$1,825,000.00	\$-
Branch Township Municipal Authority	D&E	S-MA	3/25/1998	\$350,000.00	- U
Branch-Cass Regional Sewer Authority	Construction	S-MA	11/14/2001	\$15,925,729.00	\$762,536.00
Cass Township	D&E	S-MA	11/17/1999	\$350,000.00	\$702,550.00
Cressona Borough Authority	Construction	S-MA	10/30/1991	\$2,985,475.00	\$-
Deer Lake Municipal Authority	Construction	S-MA	4/4/1990	\$40,000.00	\$-
Delano Township	D&E	S-M	3/21/2001	\$130,000.00	\$-
Delano Township	Construction	S-M	4/17/2007	\$1,971,346.00	\$958,553.00
Eagle Rock Community Association	Construction	W-P	6/8/1988	\$585,750.00	\$-
Foster Township	Construction	S-M	3/20/2002	\$400,500.00	\$1,905,000.00
Frackville Area Municipal Authority	Construction	S-MA	7/21/2009	\$940,349.00	\$1,505,000.00
Frailey Township	D&E	S-M	4/24/1991	\$94,517.00	\$-
Frailey Township	Construction	S-M	4/22/1992	\$1,027,928.00	\$250,000.00
Greater Pottsville Area Sewer Authority	Construction	S-MA	11/30/1994	\$761,775.00	\$250,000.00
Greater Pottsville Area Sewer Authority	Construction	S-MA	3/25/1998	\$3,810,125.00	\$-
Greater Pottsville Area Sewer Authority	Construction	S-MA	7/14/1999	\$4,107,180.00	\$-
Greater Pottsville Area Sewer Authority	Construction	S-MA	3/24/2004	\$20,000,000.00	\$-
Greater Pottsville Area Sewer Authority	Construction	S-MA	7/7/2004	\$14,838,585.00	\$-
Hawk Mountain Council, Boy Scouts of America	Construction	S-P	3/22/2000	\$1,200,000.00	\$-
Hegins-Hubley Authority	Construction	W-MA	4/24/1991	\$374,901.00	\$-
Hegins-Hubley Authority	Construction	W-MA	7/18/2001	\$3,316,000.00	\$-

Project	Purpose	Sewer/Water	Approved	Loan	Grant
	Construction	W-MA	3/23/1994	\$1,688,830.00	\$250,000.00
	Construction	W-MA	4/4/1990	\$1,526,466.00	\$-
	Construction	S-MA	7/6/2005	\$3,000,000.00	\$-
Mahanoy City Sewer Authority	Construction	S-MA	7/21/2009	\$210,918.00	\$-
Mahanoy Township Authority	D&E	W-MA	12/6/1989	\$175,000.00	\$175,000.00
	Construction	W-MA	7/18/1990	\$3,020,000.00	\$75,000.00
	Construction	W-MA	4/22/1992	\$2,304,000.00	\$-
	Construction	W-MA	3/23/1994	\$6,216,110.00	\$-
	Construction	W-MA	1/25/2006	\$5,402,827.00	\$1,573,873.00
	Construction	W-MA	7/21/2009	\$833,333.00	\$-
	Construction	W-P	7/18/1990	\$253,700.00	\$-
	Construction	W-P	3/22/2000	\$124,127.00	\$124,128.00
McAdoo Borough Sewer Authority	D&E	S-MA	11/17/1999	\$350,000.00	\$-
	Construction	S-MA	11/14/2001	\$6,961,187.00	\$516,443.00
	Construction	W-MA	3/24/1993	\$2,372,000.00	\$-
	Construction	W-MA	11/18/1998	\$2,448,476.00	\$-
	Construction	S-MA	7/18/2006	\$4,136,400.00	\$-
	Construction	S-MA	7/21/2009	\$-	\$2,270,500.00
•	Construction	W-P	12/7/1988	\$97,446.00	\$121,754.00
New Ringgold Borough	D&E	S-M	11/14/2001	\$209,500.00	\$-
	Construction	S-M	3/24/2004	\$301,202.00	\$1,159,498.00
	Construction	S-M	3/23/2005	\$1,154,086.00	\$1,484,114.00
	Construction	S-MA	3/24/1993	\$382,250.00	\$250,000.00
	Construction	S-MA	3/20/2002	\$251,550.00	\$-
Northeastern Schuylkill Joint Municipal Authority	D&E	S-MA	7/17/1996	\$321,500.00	\$-
	Construction	S-MA	3/22/2000	\$530,250.00	\$-
	Construction	S-MA	3/22/2000	\$558,786.00	\$-
Norwegian Township	D&E	S-M	9/26/1990	\$186,018.00	\$-
	Construction	S-M	10/30/1991	\$796,244.00	\$347,818.00
	Construction	W-M	7/18/1990	\$2,165,441.00	\$-
	Construction	W-M	11/9/2005	\$6,510,000.00	\$-
Orwigsburg Municipal Authority (Construction	S-MA	11/18/1998	\$250,000.00	\$-
Orwigsburg Municipal Authority (Construction	S-MA	3/21/2001	\$3,842,495.00	\$-
Pine Grove Borough	Construction	W-M	10/30/1991	\$2,457,698.00	\$-
Pine Grove Borough	Construction	W-M	7/21/2009	\$2,026,440.00	\$-
Pine Grove Joint Treatment Authority	Construction	S-MA	3/22/2006	\$94,940.00	\$105,060.00
Port Clinton Borough	D&E	S-M	7/20/2010	\$-	\$265,900.00
Port Clinton Water Co-Op Association	D&E	W-P	9/26/1990	\$61,210.00	\$-
Port Clinton Water Co-Op Association	Construction	W-P	4/24/1991	\$57,415.00	\$92,385.00
Porter-Tower Joint Municipal Authority (Construction	S-MA	7/17/2007	\$3,156,000.00	\$-
Pottsville City (Construction	F-M	11/30/1994	\$331,775.00	\$-
Ringtown Borough (Construction	W-M	11/12/1992	\$305,000.00	\$-
Rush Township	D&E	S-M	7/18/1990	\$100,350.00	\$-
Rush Township (Construction	S-M	10/30/1991	\$2,400,000.00	\$500,000.00
Rush Township (Construction	S-M	3/22/2000	\$202,000.00	\$-
Rush Township (Construction	S-M	3/22/2000	\$1,417,567.00	\$-
Schuylkill County Municipal Authority	D&E	W-MA	8/22/1989	\$2,434,000.00	\$250,000.00
Schuylkill County Municipal Authority	Construction	S-MA	1/30/1991	\$1,523,533.00	\$-
	Construction	W-MA	1/30/1991	\$9,095,000.00	\$-
	Construction	W-MA	11/12/1992	\$2,867,000.00	\$-
	Construction	W-MA	11/30/1994	\$4,225,000.00	\$250,000.00
	Construction	S-MA	3/26/1997	\$999,415.00	\$-
	Construction	W-MA	3/26/1997	\$446,700.00	\$-
	Construction	W-MA	3/26/1997	\$549,800.00	\$250,000.00
	Construction	W-MA	11/18/1998	\$1,790,500.00	\$-
Schuylkill County Municipal Authority	Construction	W-MA	7/14/1999	\$790,000.00	\$-

Project	Purpose	Sewer/Water	Approved	Loan	Grant
Schuylkill County Municipal Authority	Construction	W-MA	7/21/2009	\$7,021,200.00	\$-
Schuylkill County Municipal Authority	Construction	S-MA	7/20/2011	\$12,454,430.00	\$1,545,570.00
Schuylkill County Municipal Authority	Construction	W-MA	1/21/2014	\$4,000,000.00	\$-
Schuylkill Haven Borough	Construction	W-M	3/15/1989	\$403,600.00	\$-
Schuylkill Haven Borough	Construction	W-M	7/12/1995	\$890,000.00	\$-
Schuylkill Haven Borough	Construction	W-M	11/19/1997	\$2,861,000.00	\$-
Schuylkill Haven Borough	Construction	W-M	7/12/2000	\$4,436,970.00	\$-
Schuylkill Haven Borough	Construction	W-M	11/19/2003	\$3,420,614.00	\$-
Schuylkill Haven Borough	Construction	W-M	11/17/2004	\$2,750,000.00	\$-
Schuylkill Valley Sewer Authority	Construction	S-MA	11/19/2003	\$17,623,500.00	\$1,118,000.00
Shenandoah Borough Municipal Authority	D&E	W-MA	8/22/1989	\$1,170,250.00	\$250,000.00
Shenandoah Borough Municipal Authority	Construction	W-MA	7/18/1990	\$1,054,700.00	\$-
Shenandoah Borough Municipal Authority	Construction	W-MA	4/22/1992	\$6,199,120.00	\$-
Shenandoah Municipal Sewer Authority	Construction	S-MA	12/6/1989	\$108,500.00	\$108,500.00
Tamaqua Area Water Authority	Construction	W-MA	3/24/1993	\$13,550,000.00	\$-
Tamaqua Area Water Authority	Construction	W-MA	11/14/2001	\$600,000.00	\$-
Tamaqua Borough Authority	Construction	S-MA	11/15/2000	\$367,500.00	\$1,102,500.00
Tower City Borough Authority	Construction	W-MA	4/22/1992	\$287,500.00	\$-
Tower City Borough Authority	D&E	W-MA	7/17/1996	\$524,900.00	\$-
Tremont Municipal Authority	Construction	S-MA	3/22/2006	\$2,912,413.00	\$3,222,857.00
Tremont Water & Gas Company	Construction	W-P	4/4/1990	\$20,000.00	\$-
West Mahanoy Township	Construction	S-M	7/14/2008	\$6,573,638.00	\$526,362.00
West Mahanoy Township	Construction	S-M	1/26/2009	\$5,566,994.00	\$1,533,006.00
				\$277,381,654.00	\$23,844,357.00 \$301,226,011.00
SNYDER					\$301,220,011.00
Adams Township Municipal Authority	Construction	W-MA	3/22/2000	\$117,000.00	\$-
Beavertown Municipal Authority	Construction	S-MA	7/18/2001	\$3,556,494.00	\$196,756.00
Freeburg Municipal Authority	Construction	W-MA	3/23/2010	\$1,096,317.00	\$476,390.00
Hummels Wharf Municipal Authority	Construction	S-MA	3/24/2004	\$1,721,729.00	\$-
Kratzerville Municipal Authority	Construction	W-MA	10/4/1988	\$403,860.00	\$11,455.00
Kreamer Municipal Authority	Construction	W-MA	12/7/1988	\$101,325.00	\$101,325.00
Kreamer Municipal Authority	Construction	S-MA	1/22/2008	\$1,687,478.00	\$-
McClure Municipal Authority	Construction	S-MA	10/4/1988	\$105,000.00	\$-
McClure Municipal Authority	Construction	S-MA	3/20/2002	\$1,784,860.00	\$-
Middleburg Municipal Authority	Construction	W-MA	6/8/1988	\$117,600.00	\$-
Middleburg Municipal Authority	Construction	W-MA	3/15/1989	\$400,000.00	\$110,000.00
Middleburg Municipal Authority	Construction	S-MA	1/25/2012	\$2,250,000.00	\$-
Perry Township Municipal Authority	Construction	S-MA	6/8/1988	\$215,000.00	\$-
Shamokin Dam Borough	Construction	W-M	4/4/1990	\$377,500.00	\$-
Shamokin Dam Borough	Construction	W-M	3/22/2000	\$712,000.00	\$-
Union-Chapman Regional Authority	D&E	S-MA	7/15/1998	\$350,000.00	\$-
Union-Chapman Regional Authority	Construction	S-MA	7/18/2001	\$28,360.00	\$2,844,875.00
				\$15,024,523.00	\$3,740,801.00
					\$18,765,324.00
SOMERSET					
Berlin Borough	Construction	S-M	4/4/1990	\$1,096,000.00	\$-
Berlin Borough Municipal Authority	Construction	W-MA	7/7/2004	\$1,556,000.00	\$-
Boswell Borough Municipal Authority	Construction	W-MA	11/12/1992	\$282,000.00	\$-
Central City Water Authority	Construction	W-MA	1/30/1991	\$526,882.00	\$-
Central City Water Authority	Construction	W-MA	10/26/2011	\$885,604.00	\$-
Conemaugh Township	Construction	S-M	10/30/1991	\$373,392.00	\$-
	Construction	S-M	4/22/1992	\$185,000.00	\$185,000.00
Conemaugh Township	Construction	0 11	1/ ==/ ====	4105/00000	4105/00000
Conemaugh Township Conemaugh Township Conemaugh Township	Construction	S-M S-M	3/22/1995	\$106,000.00	\$-

Project	Purpose	Sewer/Water	Approved	Loan	Grant
Conemaugh Township	Construction	S-M	7/17/1996	\$3,600,470.00	\$-
Conemaugh Township	Construction	S-M	11/20/2002	\$5,900,000.00	\$-
Conemaugh Township	Construction	S-M	1/22/2008	\$12,711,384.00	\$2,688,616.00
Conemaugh Township Municipal Authority	Construction	W-MA	6/8/1988	\$1,080,000.00	\$-
Conemaugh Township Municipal Authority	Construction	W-MA	11/12/1992	\$300,000.00	\$-
Conemaugh Township Municipal Authority	Construction	W-MA	7/12/1995	\$390,000.00	\$-
Conemaugh Township Municipal Authority	Construction	W-MA	3/20/1996	\$450,000.00	\$-
Conemaugh Township Municipal Authority	Construction	W-MA	7/23/2003	\$1,287,250.00	\$-
Confluence Borough Municipal Authority	Construction	W-MA	7/14/1999	\$2,950,000.00	\$250,000.00
Elk Lick Township	D&E	S-M	5/7/2003	\$220,000.00	\$-
Elk Lick Township	Construction	S-M	7/7/2004	\$-	\$3,895,594.00
Garrett Borough	Construction	W-M	3/20/2002	\$151,000.00	\$499,000.00
Genesis, Inc.	Construction	S-P	3/24/2004	\$324,500.00	\$-
Gray Area Water Authority	Construction	W-MA	3/22/1995	\$398,000.00	\$-
Indian Lake Borough	Construction	W-M	10/4/2000	\$429,750.00	\$-
Jefferson Township Water And Sewer Authority	Construction	W-MA	7/18/2012	\$768,111.00	\$550,889.00
Jenner Area Joint Sewer Authority	Construction	S-MA	7/17/1996	\$1,103,000.00	\$-
Jenner Area Joint Sewer Authority	Construction	S-MA	3/20/2002	\$1,537,500.00	\$-
Jennerstown Municipal Authority	Construction	W-MA	3/24/1993	\$688,300.00	\$-
Jennerstown Municipal Authority	Construction	W-MA	7/12/2000	\$693,100.00	\$-
Laurel Highlands Municipal Authority	Construction	S-MA	7/17/2002	\$331,952.00	\$1,318,048.00
Lincoln Township Municipal Authority	Construction	W-MA	8/22/1989	\$300,000.00	\$-
Lincoln Township Municipal Authority	Construction	W-MA	11/29/1995	\$1,322,255.00	\$175,000.00
Meyersdale Borough	Construction	S-M	11/17/1999	\$601,371.00	\$-
Meyersdale Borough	Construction	S-M	3/24/2004	\$3,250,000.00	\$-
Meyersdale Borough	Construction	S-M	4/20/2009	\$2,389,000.00	\$-
Meyersdale Municipal Authority	Construction	W-MA	3/15/1989	\$1,554,421.00	\$250,000.00
Meyersdale Municipal Authority	Construction	W-MA	11/15/2000	\$358,750.00	\$1,076,250.00
Paint Borough	Construction	F-M	7/16/1997	\$335,650.00	\$-
Paint Township	Construction	S-M	3/23/2010	\$1,225,000.00	\$3,855,600.00
Rockingham Water Association	D&E	W-P	12/6/1989	\$7,500.00	\$7,500.00
Rockingham Water Association	D&E	W-P	11/9/2005	\$46,800.00	\$15,700.00
Rockwood Borough Municipal Authority	Construction	S-MA	4/24/1991	\$966,906.00	\$-
Rockwood Borough Municipal Authority	Construction	W-MA	7/17/1996	\$850,000.00	\$-
Rockwood Borough Municipal Authority	Construction	S-MA	3/22/2006	\$332,290.00	\$367,710.00
Seven Springs Borough Municipal Authority	Construction	W-MA	4/20/2011	\$1,507,500.00	\$-
Shade Central City Joint Authority	Construction	S-MA	11/19/1997	\$900,000.00	\$-
Shade Central City Joint Authority	Construction	S-MA	11/15/2000	\$266,250.00	\$798,750.00
Shanksville Borough	Construction	S-M	5/7/2003	\$58,270.00	\$1,791,730.00
Somerset Borough	Construction	W-M	1/25/2012	\$1,950,000.00	\$-
Somerset Borough Municipal Authority	Construction	S-MA	7/12/1995	\$2,200,000.00	\$-
Somerset Borough Municipal Authority	Construction	S-MA	3/25/1998	\$524,116.00	\$-
Somerset Borough Municipal Authority	Construction	W-MA	7/12/2000	\$890,000.00	\$-
Somerset County General Authority	Construction	W-MA	1/25/2006	\$5,000,000.00	\$-
Somerset Township Municipal Authority	Construction	S-MA	11/30/1994	\$890,000.00	\$-
Somerset Township Municipal Authority	Construction	W-MA	3/20/1996	\$475,000.00	\$-
Somerset Township Municipal Authority	Construction	S-MA	11/17/2004	\$2,662,000.00	\$-
Somerset Township Municipal Authority	Construction	W-MA	1/26/2009	\$2,660,885.00	\$1,247,974.00
Upper Stoneycreek Joint Municipal Authority	Construction	S-MA	3/21/2001	\$4,574,000.00	\$1,000,000.00
Windber Area Authority	Construction	W-MA	3/15/1989	\$1,646,500.00	\$-
Windber Area Authority	Construction	S-MA	11/15/2000	\$1,752,444.00	\$-
Windber Area Authority	Construction	S-MA	7/23/2003	\$5,680,000.00	\$-
Windber Area Authority	Construction	S-MA	11/17/2004	\$17,500,000.00	\$-
Windber Area Authority	Construction	W-MA	1/25/2012	\$9,000,000.00	\$-
Windber Borough	Construction	S-M	11/18/1998	\$365,850.00	\$-

Project	Purpose	Sewer/Water	Approved	Loan	Grant
Windber Borough	Construction	S-M	3/24/1999	\$684,500.00	\$-
Windber Borough	Construction	S-M	7/12/2000	\$1,339,000.00	\$-
Windber Borough	Construction	S-M	3/20/2002	\$625,104.00	\$1,128,896.00
			- / - /	\$117,712,057.00	\$21,102,257.00
					\$138,814,314.00
SULLIVAN					
Davidson Township Sewer Authority	Construction	S-MA	3/21/2001	\$35,292.00	\$737,708.00
Dushore Sewer Authority	Construction	S-MA	11/15/2000	\$272,265.00	\$-
Dushore Water Authority	Construction	W-MA	3/20/1996	\$310,000.00	\$-
Dushore Water Authority	Construction	W-MA	3/24/1999	\$200,000.00	\$-
Eagles Mere Borough Authority	Construction	F-MA	3/22/2000	\$484,290.00	\$-
Eagles Mere Water Company	Construction	W-P	11/29/1995	\$413,500.00	\$-
LaPorte Borough	Construction	W-M	11/15/2000	\$378,500.00	\$-
Sullivan County Conservation District	Construction	NPS-PNIO	7/21/2009	\$-	\$870,642.00
				\$2,093,847.00	\$1,608,350.00
					\$3,702,197.00
SUSQUEHANNA					
Bridgewater Township Municipal Authority	Construction	S-MA	4/22/1992	\$421,738.00	\$250,000.00
Bridgewater Township Municipal Authority	Construction	S-MA	7/17/2007	\$5,054,507.00	\$-
Hallstead Great Bend Joint Sewer Authority	Construction	S-MA	7/20/1994	\$450,000.00	\$-
Harford Water Association	Construction	W-P	4/24/1991	\$43,237.00	\$-
Hop Bottom Water Company	Construction	W-P	9/26/1990	\$210,000.00	\$210,000.00
Montrose Restoration Committee, Inc.	Construction	NPS-PNIO	7/21/2009	\$-	\$5,945.00
PA American Water Company	Construction	W-PIO	11/9/2010	\$172,682.00	\$11,597,318.00
	Construction	S-MA	5/7/2003	\$953,014.00	\$-
Silver Lake Township Municipal Authority	construction				
Silver Lake Township Municipal Authority Village of Four Seasons Association, Inc.	Construction	W-P	9/26/1990	\$558,050.00	
		W-P	9/26/1990	\$558,050.00 \$7,863,228.00	\$- \$12,063,263.00
Village of Four Seasons Association, Inc.		W-P	9/26/1990		
Village of Four Seasons Association, Inc. TIOGA	Construction				\$12,063,263.00 \$19,926,491.00
Village of Four Seasons Association, Inc. TIOGA Bloss Township Municipal Authority	Construction Construction	W-MA	11/12/1992	\$7,863,228.00 \$488,674.00	\$12,063,263.00 \$19,926,491.00
Village of Four Seasons Association, Inc. TIOGA Bloss Township Municipal Authority Blossburg Municipal Authority	Construction Construction Construction	W-MA W-MA	11/12/1992 3/15/1989	\$7,863,228.00 \$488,674.00 \$1,507,500.00	\$12,063,263.00 \$19,926,491.00 \$250,000.00
Village of Four Seasons Association, Inc. TIOGA Bloss Township Municipal Authority Blossburg Municipal Authority Charleston Township Municipal Authority	Construction Construction Construction Construction	W-MA W-MA S-MA	11/12/1992 3/15/1989 5/7/2003	\$7,863,228.00 \$488,674.00 \$1,507,500.00 \$5,557,767.00	\$12,063,263.00 \$19,926,491.00 \$250,000.00 \$250,000.00 \$-
Village of Four Seasons Association, Inc. TIOGA Bloss Township Municipal Authority Blossburg Municipal Authority Charleston Township Municipal Authority Chatham Township Municipal Authority	Construction Construction Construction Construction Construction	W-MA W-MA S-MA S-MA	11/12/1992 3/15/1989 5/7/2003 4/14/2008	\$7,863,228.00 \$488,674.00 \$1,507,500.00 \$5,557,767.00 \$307,652.00	\$12,063,263.00 \$19,926,491.00 \$250,000.00 \$250,000.00 \$- \$48,429.00
Village of Four Seasons Association, Inc. TIOGA Bloss Township Municipal Authority Blossburg Municipal Authority Charleston Township Municipal Authority Chatham Township Municipal Authority Delmar Township	Construction Construction Construction Construction Construction Construction	W-MA W-MA S-MA S-MA S-M	11/12/1992 3/15/1989 5/7/2003 4/14/2008 7/17/1996	\$7,863,228.00 \$488,674.00 \$1,507,500.00 \$5,557,767.00 \$307,652.00 \$148,553.00	\$12,063,263.00 \$19,926,491.00 \$250,000.00 \$250,000.00 \$- \$48,429.00 \$131,603.00
Village of Four Seasons Association, Inc. TIOGA Bloss Township Municipal Authority Blossburg Municipal Authority Charleston Township Municipal Authority Chatham Township Municipal Authority Delmar Township Dietrich's Milk Products, Inc.	Construction Construction Construction Construction Construction Construction Construction	W-MA W-MA S-MA S-MA S-M S-P	11/12/1992 3/15/1989 5/7/2003 4/14/2008 7/17/1996 9/26/1990	\$7,863,228.00 \$488,674.00 \$1,507,500.00 \$5,557,767.00 \$307,652.00 \$148,553.00 \$955,225.00	\$12,063,263.00 \$19,926,491.00 \$250,000.00 \$250,000.00 \$- \$48,429.00 \$131,603.00 \$-
Village of Four Seasons Association, Inc. TIOGA Bloss Township Municipal Authority Blossburg Municipal Authority Charleston Township Municipal Authority Chatham Township Municipal Authority Delmar Township Dietrich's Milk Products, Inc. Duncan Township	Construction	W-MA W-MA S-MA S-MA S-M S-P S-P	11/12/1992 3/15/1989 5/7/2003 4/14/2008 7/17/1996 9/26/1990 11/20/2002	\$7,863,228.00 \$488,674.00 \$1,507,500.00 \$5,557,767.00 \$307,652.00 \$148,553.00 \$955,225.00 \$-	\$12,063,263.00 \$19,926,491.00 \$250,000.00 \$250,000.00 \$- \$48,429.00 \$131,603.00 \$- \$1,654,110.00
Village of Four Seasons Association, Inc. TIOGA Bloss Township Municipal Authority Blossburg Municipal Authority Charleston Township Municipal Authority Chatham Township Municipal Authority Delmar Township Dietrich's Milk Products, Inc. Duncan Township Municipal Water Authority	Construction Construction Construction Construction Construction Construction Construction Construction Construction Construction	W-MA W-MA S-MA S-MA S-M S-P S-M W-MA	11/12/1992 3/15/1989 5/7/2003 4/14/2008 7/17/1996 9/26/1990 11/20/2002 7/17/1996	\$7,863,228.00 \$488,674.00 \$1,507,500.00 \$5,557,767.00 \$307,652.00 \$148,553.00 \$955,225.00 \$- \$172,862.00	\$12,063,263.00 \$19,926,491.00 \$250,000.00 \$250,000.00 \$- \$48,429.00 \$131,603.00 \$- \$1,654,110.00 \$153,138.00
Village of Four Seasons Association, Inc. TIOGA Bloss Township Municipal Authority Blossburg Municipal Authority Charleston Township Municipal Authority Chatham Township Municipal Authority Delmar Township Dietrich's Milk Products, Inc. Duncan Township Duncan Township Municipal Water Authority Elkland Borough Authority	Construction Construction Construction Construction Construction Construction Construction Construction Construction Construction Construction	W-MA W-MA S-MA S-MA S-M S-P S-M W-MA W-MA	11/12/1992 3/15/1989 5/7/2003 4/14/2008 7/17/1996 9/26/1990 11/20/2002 7/17/1996 11/12/1992	\$7,863,228.00 \$488,674.00 \$1,507,500.00 \$5,557,767.00 \$307,652.00 \$148,553.00 \$955,225.00 \$955,225.00 \$172,862.00 \$2,885,000.00	\$12,063,263.00 \$19,926,491.00 \$250,000.00 \$250,000.00 \$48,429.00 \$131,603.00 \$1,654,110.00 \$153,138.00 \$-
Village of Four Seasons Association, Inc. TIOGA Bloss Township Municipal Authority Blossburg Municipal Authority Charleston Township Municipal Authority Chatham Township Municipal Authority Delmar Township Dietrich's Milk Products, Inc. Duncan Township Duncan Township Municipal Water Authority Elkland Borough Authority Elkland Borough Authority	Construction Construction Construction Construction Construction Construction Construction Construction Construction Construction Construction Construction	W-MA W-MA S-MA S-MA S-M S-P S-M W-MA W-MA S-MA	11/12/1992 3/15/1989 5/7/2003 4/14/2008 7/17/1996 9/26/1990 11/20/2002 7/17/1996 11/12/1992 3/22/2006	\$7,863,228.00 \$488,674.00 \$1,507,500.00 \$5,557,767.00 \$307,652.00 \$148,553.00 \$955,225.00 \$955,225.00 \$172,862.00 \$2,885,000.00 \$796,301.00	\$12,063,263.00 \$19,926,491.00 \$250,000.00 \$250,000.00 \$48,429.00 \$131,603.00 \$1,654,110.00 \$153,138.00 \$153,138.00 \$-
Village of Four Seasons Association, Inc. TIOGA Bloss Township Municipal Authority Blossburg Municipal Authority Charleston Township Municipal Authority Chatham Township Municipal Authority Delmar Township Dietrich's Milk Products, Inc. Duncan Township Duncan Township Municipal Water Authority Elkland Borough Authority Elkland Borough Authority Elkland Borough Authority	Construction Construction Construction Construction Construction Construction Construction Construction Construction Construction Construction Construction Construction Construction	W-MA W-MA S-MA S-MA S-M S-P S-M W-MA W-MA W-MA S-MA S-MA	11/12/1992 3/15/1989 5/7/2003 4/14/2008 7/17/1996 9/26/1990 11/20/2002 7/17/1996 11/12/1992 3/22/2006 4/17/2007	\$7,863,228.00 \$488,674.00 \$1,507,500.00 \$5,557,767.00 \$148,553.00 \$955,225.00 \$955,225.00 \$172,862.00 \$2,885,000.00 \$796,301.00 \$3,833,462.00	\$12,063,263.00 \$19,926,491.00 \$250,000.00 \$250,000.00 \$131,603.00 \$131,603.00 \$131,654,110.00 \$153,138.00 \$881,182.00 \$2,633,519.00
Village of Four Seasons Association, Inc. TIOGA Bloss Township Municipal Authority Blossburg Municipal Authority Charleston Township Municipal Authority Chatham Township Municipal Authority Delmar Township Dietrich's Milk Products, Inc. Duncan Township Duncan Township Municipal Water Authority Elkland Borough Authority Elkland Borough Authority Hamilton Township	Construction Construction Construction Construction Construction Construction Construction Construction Construction Construction Construction Construction Construction Construction Construction Construction	W-MA W-MA S-MA S-MA S-M S-P S-M W-MA W-MA W-MA S-MA S-MA S-M	11/12/1992 3/15/1989 5/7/2003 4/14/2008 7/17/1996 9/26/1990 11/20/2002 7/17/1996 11/12/1992 3/22/2006 4/17/2007 3/25/1998	\$7,863,228.00 \$488,674.00 \$1,507,500.00 \$5,557,767.00 \$148,553.00 \$955,225.00 \$955,225.00 \$955,225.00 \$172,862.00 \$2,885,000.00 \$796,301.00 \$3,833,462.00 \$113,693.00	\$12,063,263.00 \$19,926,491.00 \$250,000.00 \$250,000.00 \$131,603.00 \$131,603.00 \$153,138.00 \$153,138.00 \$2,633,519.00 \$113,690.00
Village of Four Seasons Association, Inc. TIOGA Bloss Township Municipal Authority Blossburg Municipal Authority Charleston Township Municipal Authority Chatham Township Municipal Authority Delmar Township Dietrich's Milk Products, Inc. Duncan Township Duncan Township Municipal Water Authority Elkland Borough Authority Elkland Borough Authority Elkland Borough Authority Hamilton Township	Construction Construction Construction Construction Construction Construction Construction Construction Construction Construction Construction Construction Construction Construction Construction Construction Construction	W-MA W-MA S-MA S-MA S-M S-P S-M W-MA W-MA W-MA S-MA S-MA S-M S-M	11/12/1992 3/15/1989 5/7/2003 4/14/2008 7/17/1996 9/26/1990 11/20/2002 7/17/1996 11/12/1992 3/22/2006 4/17/2007 3/25/1998 7/18/2001	\$7,863,228.00 \$488,674.00 \$1,507,500.00 \$5,557,767.00 \$148,553.00 \$955,225.00 \$2,885,000.00 \$796,301.00 \$3,833,462.00 \$113,693.00 \$509,593.00	\$12,063,263.00 \$19,926,491.00 \$250,000.00 \$250,000.00 \$131,603.00 \$131,603.00 \$153,138.00 \$153,138.00 \$2,633,519.00 \$113,690.00 \$1,561,517.00
Village of Four Seasons Association, Inc. TIOGA Bloss Township Municipal Authority Blossburg Municipal Authority Charleston Township Municipal Authority Chatham Township Municipal Authority Delmar Township Dietrich's Milk Products, Inc. Duncan Township Duncan Township Municipal Water Authority Elkland Borough Authority Elkland Borough Authority Elkland Borough Authority Hamilton Township Hamilton Township Municipal Authority	Construction Construction Construction Construction Construction Construction Construction Construction Construction Construction Construction Construction Construction Construction Construction Construction Construction Construction	W-MA W-MA S-MA S-MA S-M S-P S-M W-MA W-MA W-MA S-MA S-MA S-M S-M S-M S-M	11/12/1992 3/15/1989 5/7/2003 4/14/2008 7/17/1996 9/26/1990 11/20/2002 7/17/1996 11/12/1992 3/22/2006 4/17/2007 3/25/1998 7/18/2001 10/23/2007	\$7,863,228.00 \$488,674.00 \$1,507,500.00 \$5,557,767.00 \$148,553.00 \$955,225.00 \$2,885,000.00 \$2,885,000.00 \$796,301.00 \$3,833,462.00 \$113,693.00 \$509,593.00 \$1,278,953.00	\$12,063,263.00 \$19,926,491.00 \$250,000.00 \$250,000.00 \$131,603.00 \$1,654,110.00 \$153,138.00 \$153,138.00 \$2,633,519.00 \$113,690.00 \$113,690.00 \$1,561,517.00 \$297,203.00
Village of Four Seasons Association, Inc. TIOGA Bloss Township Municipal Authority Blossburg Municipal Authority Charleston Township Municipal Authority Chatham Township Municipal Authority Delmar Township Dietrich's Milk Products, Inc. Duncan Township Municipal Water Authority Elkland Borough Authority Elkland Borough Authority Elkland Borough Authority Hamilton Township Hamilton Township Hamilton Township Municipal Authority Heater's Mobile Home Park	Construction Construction Construction Construction Construction Construction Construction Construction Construction Construction Construction Construction Construction Construction Construction Construction Construction Construction Construction	W-MA W-MA S-MA S-MA S-M S-P S-M W-MA W-MA S-MA S-MA S-MA S-M S-M S-M W-MA W-P	11/12/1992 3/15/1989 5/7/2003 4/14/2008 7/17/1996 9/26/1990 11/20/2002 7/17/1996 11/12/1992 3/22/2006 4/17/2007 3/25/1998 7/18/2001 10/23/2007 4/4/1990	\$7,863,228.00 \$488,674.00 \$1,507,500.00 \$5,557,767.00 \$307,652.00 \$148,553.00 \$955,225.00 \$955,225.00 \$955,225.00 \$172,862.00 \$2,885,000.00 \$2,885,000.00 \$796,301.00 \$3,833,462.00 \$113,693.00 \$509,593.00 \$1,278,953.00	\$12,063,263.00 \$19,926,491.00 \$250,000.00 \$250,000.00 \$131,603.00 \$1,654,110.00 \$153,138.00 \$153,138.00 \$2,633,519.00 \$113,690.00 \$11561,517.00 \$297,203.00
Village of Four Seasons Association, Inc.TIOGABloss Township Municipal AuthorityBlossburg Municipal AuthorityCharleston Township Municipal AuthorityChatham Township Municipal AuthorityDelmar TownshipDietrich's Milk Products, Inc.Duncan Township Municipal Water AuthorityElkland Borough AuthorityElkland Borough AuthorityElkland Borough AuthorityHamilton TownshipHamilton TownshipJackson Township Municipal Authority	Construction Construction	W-MA W-MA S-MA S-MA S-P S-M W-MA W-MA S-MA S-MA S-MA S-M S-M S-M W-MA W-P S-MA	11/12/1992 3/15/1989 5/7/2003 4/14/2008 7/17/1996 9/26/1990 11/20/2002 7/17/1996 11/12/1992 3/22/2006 4/17/2007 3/25/1998 7/18/2001 10/23/2007 4/4/1990 7/18/2001	\$7,863,228.00 \$488,674.00 \$1,507,500.00 \$5,557,767.00 \$307,652.00 \$148,553.00 \$955,225.00 \$955,225.00 \$172,862.00 \$2,885,000.00 \$2,885,000.00 \$796,301.00 \$3,833,462.00 \$113,693.00 \$10,278,953.00 \$59,798.00 \$324,902.00	\$12,063,263.00 \$19,926,491.00 \$250,000.00 \$250,000.00 \$131,603.00 \$131,603.00 \$131,654,110.00 \$153,138.00 \$153,138.00 \$2,633,519.00 \$113,690.00 \$113,690.00 \$11,561,517.00 \$297,203.00 \$- \$-
Village of Four Seasons Association, Inc.TIOGABloss Township Municipal AuthorityBlossburg Municipal AuthorityCharleston Township Municipal AuthorityChatham Township Municipal AuthorityDelmar TownshipDietrich's Milk Products, Inc.Duncan TownshipDuncan Township Municipal Water AuthorityElkland Borough AuthorityElkland Borough AuthorityHamilton TownshipHamilton TownshipHamilton Township Municipal AuthorityHamilton Township Municipal AuthorityKoson Township Municipal AuthorityHeater's Mobile Home ParkJackson Township Municipal AuthorityKnoxville Borough	Construction Construction	W-MA W-MA S-MA S-MA S-M S-P S-M W-MA W-MA S-MA S-MA S-MA S-M S-M S-M W-MA W-P S-MA W-M	11/12/1992 3/15/1989 5/7/2003 4/14/2008 7/17/1996 9/26/1990 11/20/2002 7/17/1996 11/12/1992 3/22/2006 4/17/2007 3/25/1998 7/18/2001 10/23/2007 4/4/1990 7/18/2001 11/19/1997	\$7,863,228.00 \$488,674.00 \$1,507,500.00 \$5,557,767.00 \$148,553.00 \$955,225.00 \$172,862.00 \$2,885,000.00 \$796,301.00 \$3,833,462.00 \$113,693.00 \$509,593.00 \$1,278,953.00 \$59,798.00 \$324,902.00 \$185,000.00	\$12,063,263.00 \$19,926,491.00 \$250,000.00 \$250,000.00 \$131,603.00 \$131,603.00 \$131,654,110.00 \$153,138.00 \$153,138.00 \$2,633,519.00 \$113,690.00 \$113,690.00 \$1,561,517.00 \$297,203.00 \$- \$- \$- \$- \$- \$- \$- \$- \$- \$- \$- \$- \$-
Village of Four Seasons Association, Inc. TIOGA Bloss Township Municipal Authority Blossburg Municipal Authority Charleston Township Municipal Authority Chatham Township Municipal Authority Delmar Township Dietrich's Milk Products, Inc. Duncan Township Duncan Township Municipal Water Authority Elkland Borough Authority Elkland Borough Authority Elkland Borough Authority Hamilton Township Hamilton Township Hamilton Township Municipal Authority Heater's Mobile Home Park Jackson Township Municipal Authority Knoxville Borough	Construction Construction	W-MA W-MA S-MA S-MA S-M S-P S-M W-MA W-MA W-MA S-MA S-MA S-M S-M S-M S-M S-M S-M S-M S-M S-M S-M	11/12/1992 3/15/1989 5/7/2003 4/14/2008 7/17/1996 9/26/1990 11/20/2002 7/17/1996 11/12/1992 3/22/2006 4/17/2007 3/25/1998 7/18/2001 10/23/2007 4/4/1990 7/18/2001 11/19/1997 7/17/2002	\$7,863,228.00 \$488,674.00 \$1,507,500.00 \$5,557,767.00 \$148,553.00 \$955,225.00 \$955,225.00 \$172,862.00 \$2,885,000.00 \$172,862.00 \$172,862.00 \$113,693.00 \$1,278,953.00 \$1,278,953.00 \$1,278,953.00 \$324,902.00 \$185,000.00	\$12,063,263.00 \$19,926,491.00 \$250,000.00 \$250,000.00 \$131,603.00 \$131,603.00 \$131,654,110.00 \$153,138.00 \$153,138.00 \$2,633,519.00 \$113,690.00 \$1,561,517.00 \$297,203.00 \$- \$- \$- \$- \$- \$- \$- \$- \$- \$- \$- \$- \$-
Village of Four Seasons Association, Inc. TIOGA Bloss Township Municipal Authority Blossburg Municipal Authority Charleston Township Municipal Authority Chatham Township Municipal Authority Delmar Township Dietrich's Milk Products, Inc. Duncan Township Duncan Township Municipal Water Authority Elkland Borough Authority Elkland Borough Authority Elkland Borough Authority Hamilton Township Hamilton Township Hamilton Township Municipal Authority Heater's Mobile Home Park Jackson Township Municipal Authority Knoxville Borough Lawrence Township Municipal Authority	Construction Construction	W-MA W-MA S-MA S-MA S-M S-P S-M W-MA W-MA S-MA S-MA S-MA S-M S-M S-M S-M S-M S-M W-M W-P S-MA W-M W-M W-M	11/12/1992 3/15/1989 5/7/2003 4/14/2008 7/17/1996 9/26/1990 11/20/2002 7/17/1996 11/12/1992 3/22/2006 4/17/2007 3/25/1998 7/18/2001 10/23/2007 4/4/1990 7/18/2001 11/19/1997 7/17/2002 7/17/1996	\$7,863,228.00 \$488,674.00 \$1,507,500.00 \$5,557,767.00 \$148,553.00 \$955,225.00 \$2,885,000.00 \$796,301.00 \$3,833,462.00 \$113,693.00 \$112,78,953.00 \$59,798.00 \$324,902.00 \$185,000.00 \$200,000.00 \$2,120,785.00	\$12,063,263.00 \$19,926,491.00 \$250,000.00 \$250,000.00 \$250,000.00 \$131,603.00 \$131,603.00 \$153,138.00 \$153,138.00 \$153,138.00 \$153,138.00 \$113,690.00 \$113,690.00 \$113,690.00 \$1,561,517.00 \$297,203.00 \$1,561,517.00 \$297,203.00 \$1,561,517.00 \$297,203.00 \$1,561,517.00 \$297,203.00
Village of Four Seasons Association, Inc. TIOGA Bloss Township Municipal Authority Blossburg Municipal Authority Charleston Township Municipal Authority Chatham Township Municipal Authority Delmar Township Dietrich's Milk Products, Inc. Duncan Township Duncan Township Municipal Water Authority Elkland Borough Authority Elkland Borough Authority Elkland Borough Authority Hamilton Township Hamilton Township Hamilton Township Municipal Authority Heater's Mobile Home Park Jackson Township Municipal Authority Knoxville Borough Knoxville Borough Lawrence Township Municipal Authority Liberty Area Municipal Authority	Construction Construction	W-MA W-MA S-MA S-MA S-M S-P S-M W-MA W-MA S-MA S-MA S-M S-M W-M W-P S-MA W-P S-MA W-M W-M S-MA S-MA S-MA	11/12/1992 3/15/1989 5/7/2003 4/14/2008 7/17/1996 9/26/1990 11/20/2002 7/17/1996 11/12/1992 3/22/2006 4/17/2007 3/25/1998 7/18/2001 10/23/2007 4/4/1990 7/18/2001 11/19/1997 7/17/2002 7/17/1996 11/9/2005	\$7,863,228.00 \$488,674.00 \$1,507,500.00 \$5,557,767.00 \$148,553.00 \$955,225.00 \$2,885,000.00 \$796,301.00 \$3,833,462.00 \$113,693.00 \$11,278,953.00 \$59,798.00 \$324,902.00 \$185,000.00 \$200,000.00 \$2,120,785.00	\$12,063,263.00 \$19,926,491.00 \$250,000.00 \$250,000.00 \$131,603.00 \$131,603.00 \$153,138.00 \$153,138.00 \$153,138.00 \$153,138.00 \$113,690.00 \$113,690.00 \$1,561,517.00 \$297,203.00 \$1,561,517.00 \$297,203.00 \$1,551,517.00 \$297,203.00 \$1,553,093.00
Village of Four Seasons Association, Inc. TIOGA Bloss Township Municipal Authority Blossburg Municipal Authority Charleston Township Municipal Authority Chatham Township Municipal Authority Delmar Township Dietrich's Milk Products, Inc. Duncan Township Duncan Township Municipal Water Authority Elkland Borough Authority Elkland Borough Authority Elkland Borough Authority Hamilton Township Hamilton Township Hamilton Township Municipal Authority Heater's Mobile Home Park Jackson Township Municipal Authority Knoxville Borough Knoxville Borough Lawrence Township Municipal Authority Hansfield Borough Municipal Authority Mansfield Borough Municipal Authority	ConstructionD&EConstruction <td< td=""><td>W-MA W-MA S-MA S-MA S-M S-P S-M W-MA W-MA S-MA S-MA S-M S-M W-MA W-P S-MA W-P S-MA W-M S-MA S-MA S-MA S-MA S-MA</td><td>11/12/1992 3/15/1989 5/7/2003 4/14/2008 7/17/1996 9/26/1990 11/20/2002 7/17/1996 11/12/1992 3/22/2006 4/17/2007 3/25/1998 7/18/2001 10/23/2007 4/4/1990 7/18/2001 11/19/1997 7/17/2002 7/17/1996 11/9/2005 9/26/1990</td><td>\$7,863,228.00 \$488,674.00 \$1,507,500.00 \$5,557,767.00 \$148,553.00 \$955,225.00 \$2,885,000.00 \$796,301.00 \$3,833,462.00 \$113,693.00 \$112,78,953.00 \$59,798.00 \$324,902.00 \$12,78,953.00 \$324,902.00 \$185,000.00 \$200,000.00 \$2,120,785.00 \$3,179,907.00 \$266,021.00</td><td>\$12,063,263.00 \$19,926,491.00 \$250,000.00 \$250,000.00 \$131,603.00 \$131,603.00 \$131,654,110.00 \$153,138.00 \$153,138.00 \$2,633,519.00 \$113,690.00 \$113,690.00 \$113,690.00 \$1,561,517.00 \$1,561,517.00 \$297,203.00 \$1,561,517.00 \$1,553,093.00 \$1,553,093.00 \$266,021.00</td></td<>	W-MA W-MA S-MA S-MA S-M S-P S-M W-MA W-MA S-MA S-MA S-M S-M W-MA W-P S-MA W-P S-MA W-M S-MA S-MA S-MA S-MA S-MA	11/12/1992 3/15/1989 5/7/2003 4/14/2008 7/17/1996 9/26/1990 11/20/2002 7/17/1996 11/12/1992 3/22/2006 4/17/2007 3/25/1998 7/18/2001 10/23/2007 4/4/1990 7/18/2001 11/19/1997 7/17/2002 7/17/1996 11/9/2005 9/26/1990	\$7,863,228.00 \$488,674.00 \$1,507,500.00 \$5,557,767.00 \$148,553.00 \$955,225.00 \$2,885,000.00 \$796,301.00 \$3,833,462.00 \$113,693.00 \$112,78,953.00 \$59,798.00 \$324,902.00 \$12,78,953.00 \$324,902.00 \$185,000.00 \$200,000.00 \$2,120,785.00 \$3,179,907.00 \$266,021.00	\$12,063,263.00 \$19,926,491.00 \$250,000.00 \$250,000.00 \$131,603.00 \$131,603.00 \$131,654,110.00 \$153,138.00 \$153,138.00 \$2,633,519.00 \$113,690.00 \$113,690.00 \$113,690.00 \$1,561,517.00 \$1,561,517.00 \$297,203.00 \$1,561,517.00 \$1,553,093.00 \$1,553,093.00 \$266,021.00
Village of Four Seasons Association, Inc. TIOGA Bloss Township Municipal Authority Blossburg Municipal Authority Charleston Township Municipal Authority Chatham Township Municipal Authority Delmar Township Dietrich's Milk Products, Inc. Duncan Township Municipal Water Authority Elkland Borough Authority Elkland Borough Authority Elkland Borough Authority Hamilton Township Hamilton Township Municipal Authority Heater's Mobile Home Park Jackson Township Municipal Authority Knoxville Borough Lawrence Township Municipal Authority Liberty Area Municipal Authority Mansfield Borough Municipal Authority Mansfield Borough Municipal Authority Mansfield Borough Municipal Authority Mansfield Borough Municipal Authority	Construction <td>W-MA W-MA S-MA S-MA S-M S-P S-M W-MA W-MA S-MA S-MA S-MA W-M W-P S-MA W-P S-MA W-M W-P S-MA W-M S-MA S-MA S-MA S-MA S-MA S-MA S-MA S-</td> <td>11/12/1992 3/15/1989 5/7/2003 4/14/2008 7/17/1996 9/26/1990 11/20/2002 7/17/1996 11/12/1992 3/22/2006 4/17/2007 3/25/1998 7/18/2001 10/23/2007 4/4/1990 7/18/2001 11/19/1997 7/17/2002 7/17/1996 11/9/2005 9/26/1990 3/22/1995</td> <td>\$7,863,228.00 \$488,674.00 \$1,507,500.00 \$5,557,767.00 \$307,652.00 \$148,553.00 \$955,225.00 \$2,885,000.00 \$2,885,000.00 \$2,885,000.00 \$3,833,462.00 \$113,693.00 \$113,693.00 \$1,278,953.00 \$1,278,953.00 \$1,278,953.00 \$324,902.00 \$324,902.00 \$185,000.00 \$200,000.00 \$2,120,785.00 \$3,179,907.00 \$266,021.00</td> <td>\$12,063,263.00 \$19,926,491.00 \$250,000.00 \$250,000.00 \$131,603.00 \$131,603.00 \$131,603.00 \$153,138.00 \$153,138.00 \$2,633,519.00 \$113,690.00 \$113,690.00 \$1,561,517.00 \$1,561,517.00 \$1,561,517.00 \$1,561,517.00 \$1,561,517.00 \$1,561,517.00 \$1,561,517.00 \$1,561,517.00 \$1,561,517.00 \$1,561,517.00 \$1,561,517.00 \$1,553,093.00 \$266,021.00</td>	W-MA W-MA S-MA S-MA S-M S-P S-M W-MA W-MA S-MA S-MA S-MA W-M W-P S-MA W-P S-MA W-M W-P S-MA W-M S-MA S-MA S-MA S-MA S-MA S-MA S-MA S-	11/12/1992 3/15/1989 5/7/2003 4/14/2008 7/17/1996 9/26/1990 11/20/2002 7/17/1996 11/12/1992 3/22/2006 4/17/2007 3/25/1998 7/18/2001 10/23/2007 4/4/1990 7/18/2001 11/19/1997 7/17/2002 7/17/1996 11/9/2005 9/26/1990 3/22/1995	\$7,863,228.00 \$488,674.00 \$1,507,500.00 \$5,557,767.00 \$307,652.00 \$148,553.00 \$955,225.00 \$2,885,000.00 \$2,885,000.00 \$2,885,000.00 \$3,833,462.00 \$113,693.00 \$113,693.00 \$1,278,953.00 \$1,278,953.00 \$1,278,953.00 \$324,902.00 \$324,902.00 \$185,000.00 \$200,000.00 \$2,120,785.00 \$3,179,907.00 \$266,021.00	\$12,063,263.00 \$19,926,491.00 \$250,000.00 \$250,000.00 \$131,603.00 \$131,603.00 \$131,603.00 \$153,138.00 \$153,138.00 \$2,633,519.00 \$113,690.00 \$113,690.00 \$1,561,517.00 \$1,561,517.00 \$1,561,517.00 \$1,561,517.00 \$1,561,517.00 \$1,561,517.00 \$1,561,517.00 \$1,561,517.00 \$1,561,517.00 \$1,561,517.00 \$1,561,517.00 \$1,553,093.00 \$266,021.00
Village of Four Seasons Association, Inc. TIOGA Bloss Township Municipal Authority Blossburg Municipal Authority Charleston Township Municipal Authority Chatham Township Municipal Authority Delmar Township Dietrich's Milk Products, Inc. Duncan Township Duncan Township Municipal Water Authority Elkland Borough Authority Elkland Borough Authority Elkland Borough Authority Hamilton Township Hamilton Township Municipal Authority Heater's Mobile Home Park Jackson Township Municipal Authority Liberty Area Municipal Authority Mansfield Borough Municipal Authority Mansfield Borough Municipal Authority Nelson Township Authority	Construction <td>W-MA W-MA S-MA S-MA S-M S-P S-M W-MA W-MA S-MA S-MA S-MA W-M W-P S-MA W-P S-MA W-P S-MA W-M W-P S-MA S-MA S-MA S-MA S-MA S-MA S-MA S-MA</td> <td>11/12/1992 3/15/1989 5/7/2003 4/14/2008 7/17/1996 9/26/1990 11/20/2002 7/17/1996 11/12/1992 3/22/2006 4/17/2007 3/25/1998 7/18/2001 10/23/2007 4/4/1990 7/18/2001 11/19/1997 7/17/2002 7/17/1996 11/9/2005 9/26/1990 3/22/1995 11/19/2003</td> <td>\$7,863,228.00 \$488,674.00 \$1,507,500.00 \$5,557,767.00 \$307,652.00 \$148,553.00 \$955,225.00 \$2,885,000.00 \$2,885,000.00 \$2,885,000.00 \$3,833,462.00 \$113,693.00 \$1,278,953.00 \$1,278,953.00 \$1,278,953.00 \$324,902.00 \$324,902.00 \$324,902.00 \$3,179,907.00 \$266,021.00 \$710,100.00</td> <td>\$12,063,263.00 \$19,926,491.00 \$250,000.00 \$250,000.00 \$131,603.00 \$131,603.00 \$131,603.00 \$153,138.00 \$153,138.00 \$153,138.00 \$2,633,519.00 \$113,690.00 \$113,690.00 \$1,561,517.00 \$297,203.00 \$1,561,517.00 \$297,203.00 \$1,553,093.00 \$1,553,093.00 \$1,553,093.00 \$1,553,093.00</td>	W-MA W-MA S-MA S-MA S-M S-P S-M W-MA W-MA S-MA S-MA S-MA W-M W-P S-MA W-P S-MA W-P S-MA W-M W-P S-MA S-MA S-MA S-MA S-MA S-MA S-MA S-MA	11/12/1992 3/15/1989 5/7/2003 4/14/2008 7/17/1996 9/26/1990 11/20/2002 7/17/1996 11/12/1992 3/22/2006 4/17/2007 3/25/1998 7/18/2001 10/23/2007 4/4/1990 7/18/2001 11/19/1997 7/17/2002 7/17/1996 11/9/2005 9/26/1990 3/22/1995 11/19/2003	\$7,863,228.00 \$488,674.00 \$1,507,500.00 \$5,557,767.00 \$307,652.00 \$148,553.00 \$955,225.00 \$2,885,000.00 \$2,885,000.00 \$2,885,000.00 \$3,833,462.00 \$113,693.00 \$1,278,953.00 \$1,278,953.00 \$1,278,953.00 \$324,902.00 \$324,902.00 \$324,902.00 \$3,179,907.00 \$266,021.00 \$710,100.00	\$12,063,263.00 \$19,926,491.00 \$250,000.00 \$250,000.00 \$131,603.00 \$131,603.00 \$131,603.00 \$153,138.00 \$153,138.00 \$153,138.00 \$2,633,519.00 \$113,690.00 \$113,690.00 \$1,561,517.00 \$297,203.00 \$1,561,517.00 \$297,203.00 \$1,553,093.00 \$1,553,093.00 \$1,553,093.00 \$1,553,093.00
Village of Four Seasons Association, Inc. TIOGA Bloss Township Municipal Authority Blossburg Municipal Authority Charleston Township Municipal Authority Chatham Township Municipal Authority Delmar Township Dietrich's Milk Products, Inc. Duncan Township Municipal Water Authority Elkland Borough Authority Elkland Borough Authority Elkland Borough Authority Hamilton Township Hamilton Township Municipal Authority Heater's Mobile Home Park Jackson Township Municipal Authority Knoxville Borough Lawrence Township Municipal Authority Liberty Area Municipal Authority Mansfield Borough Municipal Authority Mansfield Borough Municipal Authority Mansfield Borough Municipal Authority Mansfield Borough Municipal Authority	Construction <td>W-MA W-MA S-MA S-MA S-M S-P S-M W-MA W-MA S-MA S-MA S-MA W-M W-P S-MA W-P S-MA W-M W-P S-MA W-M S-MA S-MA S-MA S-MA S-MA S-MA S-MA S-</td> <td>11/12/1992 3/15/1989 5/7/2003 4/14/2008 7/17/1996 9/26/1990 11/20/2002 7/17/1996 11/12/1992 3/22/2006 4/17/2007 3/25/1998 7/18/2001 10/23/2007 4/4/1990 7/18/2001 11/19/1997 7/17/2002 7/17/1996 11/9/2005 9/26/1990 3/22/1995</td> <td>\$7,863,228.00 \$488,674.00 \$1,507,500.00 \$5,557,767.00 \$307,652.00 \$148,553.00 \$955,225.00 \$2,885,000.00 \$2,885,000.00 \$796,301.00 \$3,833,462.00 \$113,693.00 \$1,278,953.00 \$1,278,953.00 \$59,798.00 \$324,902.00 \$185,000.00 \$200,000.00 \$2,120,785.00 \$3,179,907.00 \$266,021.00 \$710,100.00</td> <td>\$12,063,263.00 \$19,926,491.00 \$250,000.00 \$250,000.00 \$131,603.00 \$131,603.00 \$131,654,110.00 \$153,138.00 \$153,138.00 \$2,633,519.00 \$113,690.00 \$113,690.00 \$1,561,517.00 \$297,203.00 \$- \$- \$- \$- \$- \$- \$- \$- \$- \$- \$- \$- \$-</td>	W-MA W-MA S-MA S-MA S-M S-P S-M W-MA W-MA S-MA S-MA S-MA W-M W-P S-MA W-P S-MA W-M W-P S-MA W-M S-MA S-MA S-MA S-MA S-MA S-MA S-MA S-	11/12/1992 3/15/1989 5/7/2003 4/14/2008 7/17/1996 9/26/1990 11/20/2002 7/17/1996 11/12/1992 3/22/2006 4/17/2007 3/25/1998 7/18/2001 10/23/2007 4/4/1990 7/18/2001 11/19/1997 7/17/2002 7/17/1996 11/9/2005 9/26/1990 3/22/1995	\$7,863,228.00 \$488,674.00 \$1,507,500.00 \$5,557,767.00 \$307,652.00 \$148,553.00 \$955,225.00 \$2,885,000.00 \$2,885,000.00 \$796,301.00 \$3,833,462.00 \$113,693.00 \$1,278,953.00 \$1,278,953.00 \$59,798.00 \$324,902.00 \$185,000.00 \$200,000.00 \$2,120,785.00 \$3,179,907.00 \$266,021.00 \$710,100.00	\$12,063,263.00 \$19,926,491.00 \$250,000.00 \$250,000.00 \$131,603.00 \$131,603.00 \$131,654,110.00 \$153,138.00 \$153,138.00 \$2,633,519.00 \$113,690.00 \$113,690.00 \$1,561,517.00 \$297,203.00 \$- \$- \$- \$- \$- \$- \$- \$- \$- \$- \$- \$- \$-

Project	Purpose	Sewer/Water	Approved	Loan	Grant
Richmond Township Municipal Authority	Construction	S-MA	3/22/2000	\$82,988.00	5-
Sullivan Township	Construction	S-MA	3/25/1998	\$370,376.00	- \$286,123.00
Tioga Borough	Construction	S-M	11/29/1995	\$353,000.00	\$280,123.00
Watrous Water Association	D&E	W-M	7/20/2011	\$130,841.00	\$175,000.00
Wellsboro Municipal Authority	Construction	W-M W-MA			
	Construction	F-MA	7/18/1990	\$2,660,781.00	\$-
Wellsboro Municipal Authority			3/22/1995	\$360,867.00	\$- \$-
Wellsboro Municipal Authority	Construction Construction	W-MA S-M	11/17/2004	\$2,587,613.00	
Westfield Borough		S-M W-M	8/22/1989	\$258,125.00	\$258,125.00
Westfield Borough Westfield Township Municipal Authority	Construction D&E		7/12/1995	\$219,870.00	\$-
		S-MA	7/18/2001	\$118,750.00	\$42,832.00
Westfield Township Municipal Authority	Construction	S-MA	3/20/2002	\$-	\$1,497,853.00
				\$36,846,086.00	\$15,823,132.00 \$52,669,218.00
UNION					
Buffalo Township Municipal Sewer Authority	Construction	S-MA	3/24/1993	\$810,000.00	\$250,000.00
Buffalo Township Municipal Sewer Authority	D&E	S-MA	3/20/1996	\$128,175.00	\$121,825.00
Buffalo Township Municipal Sewer Authority	Construction	S-MA	7/16/1997	\$1,022,175.00	\$121,825.00
Gregg Township Municipal Authority	Construction	S-MA	3/24/1993	\$2,097,325.00	\$250,000.00
Harmony Springs Farm	Construction	NPS-PNIO	7/22/2014	\$821,212.00	\$-
Hartleton Borough	D&E	S-M	11/12/1992	\$77,000.00	\$-
Hartleton Borough	Construction	S-M	3/23/1994	\$952,350.00	\$250,000.00
Hartley Township Municipal Authority	Construction	S-MA	7/12/1995	\$934,875.00	\$150,125.00
Lewis Township	Construction	S-M	7/18/1990	\$319,435.00	\$319,435.00
Lewisburg Area Recreation Authority	Construction	F-MA	3/23/2005	\$434,691.00	\$-
Mifflinburg Borough	Construction	S-M	4/17/2007	\$7,204,595.00	\$637,905.00
New Berlin Municipal Authority	Construction	W-MA	3/21/2001	\$1,220,000.00	\$-
New Berlin Municipal Authority	Construction	S-MA	4/20/2009	\$5,836,599.00	\$654,191.00
Snyder County Conservation District	Construction	NPS-MA	7/21/2009	\$-	\$119,833.00
Susquehanna Council, Inc., Boy Scouts of America	Construction	S-P	11/15/2000	\$400,000.00	\$-
				\$22,258,432.00	\$2,875,139.00
VENANGO					\$25,133,571.00
			- / / /-		
Aqua PA	Construction	W-PIO	7/20/2010	\$3,138,825.00	\$-
Barkeyville Municipal Authority	Construction	W-MA	7/23/2003	\$603,267.00	\$433,333.00
Clintonville Borough Sewer and Water Authority	Construction	W-MA	10/4/1988	\$38,808.00	\$-
Cranberry-Venango County General Authority	Construction	W-MA	4/22/1992	\$650,000.00	\$-
Cranberry-Venango County General Authority	Construction	S-MA	3/23/2005	\$1,393,067.00	\$-
Franklin City General Authority	Construction	W-MA	12/7/1988	\$860,000.00	\$500,000.00
Oil City	Construction	W-M	10/4/1988	\$565,000.00	\$-
Oil City	Construction	S-M	4/4/1990	\$460,150.00	\$-
Oil City	Construction	W-M	3/25/1998	\$882,500.00	\$-
Oil City	Construction	S-M	1/23/2007	\$4,243,973.00	\$-
Oil City	Construction	S-M	1/26/2009	\$4,867,482.00	\$-
Pleasantville Borough	Construction	S-M	10/4/1988	\$1,098,845.00	\$500,000.00
Pleasantville Borough	Construction	S-M	7/21/2009	\$-	\$4,345,000.00
Pleasantville Borough	Construction	W-M	7/20/2011	\$1,000,000.00	\$-
Pleasantville Borough	Construction	NPS-M	4/20/2011	\$660,000.00	\$-
Pleasantville Borough	Construction	W-M	7/21/2009	\$215,417.00	\$1,497,883.00
Rouseville Borough	Construction	W-M	9/26/1990	\$973,496.00	\$84,024.00
Rouseville Borough	Construction	S-M	10/26/2011	\$-	\$1,162,500.00
Sandycreek Township	D&E	S-M	3/23/1994	\$170,000.00	\$-
Sandycreek Township General Authority	Construction	W-MA	9/26/1990	\$150,825.00	\$-
Sugarcreek Borough	Construction	S-M	11/17/2004	\$4,900,100.00	\$-
Sugarcreek Borough	Construction	W-M	3/23/2005	\$2,167,985.00	\$1,257,015.00
Sugarcreek Borough	Construction	S-M	7/20/2010	\$6,798,000.00	\$-

Project	Purpose	Sewer/Water	Approved	Loan	Grant
	l arpose	Sewer/ Mater	Appioreu	\$35,837,740.00	\$9,779,755.00
					\$45,617,495.00
WARREN					
Brokenstraw Valley Area Authority	D&E	S-MA	11/19/1997	\$350,000.00	\$
Brokenstraw Valley Area Authority	Construction	S-MA	7/14/1999	\$10,011,500.00	\$
Brokenstraw Valley Area Authority	Construction	S-MA	3/22/2000	\$9,997,982.00	\$1,000,000.00
Brokenstraw Valley Area Authority	Construction	S-MA	1/22/2008	\$2,191,035.00	\$437,809.00
Columbus Township General Authority	Construction	S-MA	7/14/2008	\$156,050.00	\$
Conewango Township	Construction	S-M	3/24/1993	\$1,630,750.00	\$250,000.0
Eldred Township	Construction	S-M	7/7/2004	\$340,030.00	\$2,224,920.0
North Warren Municipal Authority	Construction	W-MA	6/8/1988	\$230,850.00	\$
North Warren Municipal Authority	Construction	S-MA	9/26/1990	\$2,982,677.00	\$101,226.0
North Warren Municipal Authority	Construction	W-MA	10/23/2013	\$2,280,000.00	\$
Pine Grove Township	Construction	S-M	5/7/2003	\$1,300,000.00	\$
Sheffield Township Municipal Authority	Construction	W-MA	10/4/1988	\$1,150,000.00	\$
Sheffield Township Municipal Authority	D&E	S-MA	7/14/2008	\$725,000.00	\$
Sheffield Township Municipal Authority	Construction	S-MA	4/20/2011	\$5,513,571.00	\$2,256,712.0
Sugar Grove Area Sewer Authority	Construction	S-MA	7/20/2010	\$2,053,313.00	\$1,099,437.0
Tidioute Borough	Construction	W-M	6/8/1988	\$230,000.00	9
Torpedo Wire & Strip, Inc.	Construction	S-P	1/30/1991	\$132,726.00	1
Warren City	Construction	S-M	4/4/1990	\$274,000.00	\$175,000.0
Warren City	Construction	S-M	1/22/2013	\$19,491,723.00	\$4,508,277.0
Youngsville Borough	Construction	S-M	11/15/2000	\$1,703,000.00	1
				\$62,744,207.00	\$12,053,381.0
					\$74,797,588.0
WASHINGTON					
Beallsville Borough	Construction	S-M	12/6/1989	\$99,000.00	\$175,000.0
Bentleyville Municipal Authority	Construction	W-MA	8/22/1989	\$256,850.00	\$83,150.0
Bentleyville Municipal Authority	Construction	W-MA	7/23/2003	\$180,200.00	1
Blaine Township	D&E	S-M	7/12/2000	\$101,100.00	9
Burgettstown-Smith Township Joint Sewage Authority	D&E	S-MA	7/21/1993	\$350,000.00	
Burgettstown-Smith Township Joint Sewage Authority	Construction	S-MA	4/24/2013	\$2,607,456.00	0
California Borough	Construction	F-M	7/17/1996	\$703,620.00	
California Borough	Construction	S-M	1/23/2007	\$6,891,070.00	
Canonsburg-Houston Joint Authority	Construction	S-MA	4/4/1990	\$2,915,000.00	
Carroll Township Authority	Construction	S-MA	7/21/1993	\$843,300.00	0
Carroll Township Authority	Construction	S-MA	1/25/2012	\$940,000.00	
Cecil Township Municipal Authority	Construction	W-MA	9/26/1990	\$76,754.00	\$39,549.0
Centerville Borough Sanitary Authority	Construction	S-MA	12/6/1989	\$1,307,800.00	\$500,000.0
Charleroi Borough	Construction	F-M	7/17/2002	\$5,300,000.00	-
Charleroi Borough Authority	Construction	W-MA	10/4/1988	\$150,000.00	0
Charleroi Borough Authority	Construction	W-MA	4/22/1992	\$3,887,605.00	0
Charleroi Borough Authority	Construction	W-MA	11/12/1992	\$276,202.00	\$250,000.0
Charleroi Borough Authority	Construction	S-MA	7/12/1995	\$5,836,900.00	0
Charleroi Borough Authority	Construction	W-MA	11/19/1997	\$412,645.00	
Charleroi Borough Authority	Construction	W-MA	3/24/1999	\$1,032,500.00	
Charleroi Borough Authority	Construction	W-MA	7/23/2003	\$8,887,000.00	
Charleroi Borough Authority	Construction	W-MA	4/20/2009	\$4,800,000.00	
Chartiers Township	Construction	S-M	11/14/2001	\$396,393.00	
Chartiers Township	Construction	S-M	4/25/2012	\$2,000,000.00	
Claysville Donegal Joint Municipal Authority	Construction	W-MA	9/26/1990	\$2,494,600.00	\$250,000.0
Coal Center Borough	Construction	S-M	3/24/1993	\$446,480.00	\$250,000.0
Donora Borough	Construction	S-M	3/23/2010	\$2,145,000.00	9
East Bethlehem Township Municipal Authority	D&E	S-MA	3/24/1993	\$350,000.00	
hast betilteneni rownship manierpat mathonity	DOL	0 IIII			

Project	Purpose	Sewer/Water	Approved	Loan	Grant
Fallowfield Township Municipal Authority	Construction	S-MA	11/18/1998	\$2,628,450.00	\$-
Fallowfield Township Municipal Authority	Construction	S-MA	11/18/1998	\$6,136,600.00	\$-
Hanover Township Sewer Authority	Construction	S-MA	7/17/2007	\$6,204,479.00	\$295,521.00
Hanover Township Sewer Authority	Construction	S-MA	10/27/2008	\$9,009,550.00	\$961,509.00
Independence-Cross Creek Joint Sewer Authority	D&E	S-MA	7/23/2003	\$93,000.00	\$520,000.00
Independence-Cross Creek Joint Sewer Authority	Construction	S-MA	4/20/2009	\$3,675,000.00	\$11,744,000.00
Marianna Borough	Construction	W-M	3/15/1989	\$600,000.00	\$-
Marianna Borough	Construction	W-M	7/20/1994	\$112,500.00	\$112,500.00
Mid Mon Valley Water Pollution Control Authority	Construction	S-MA	7/23/2003	\$2,159,457.00	\$-
Mid Mon Valley Water Pollution Control Authority	Construction	F-MA	7/23/2003	\$376,422.00	\$-
Mon Valley Sewage Authority	Construction	S-MA	7/20/1994	\$290,200.00	\$-
Mon Valley Sewage Authority	Construction	S-MA	7/20/1994	\$91,800.00	\$-
Monongahela City	Construction	S-M	3/22/2000	\$577,500.00	\$577,500.00
Monongahela City	Construction	S-M	7/7/2004	\$3,296,000.00	\$-
Monongahela City Municipal Authority	Construction	S-MA	7/12/2000	\$1,710,000.00	\$1,000,000.00
Monongahela City Municipal Authority	Construction	S-MA	5/7/2003	\$5,952,100.00	\$-
Monongahela City Municipal Authority	Construction	S-MA	4/20/2009	\$3,527,000.00	\$-
Mount Pleasant Township	Construction	W-M	12/6/1989	\$1,932,071.00	\$250,000.00
New Eagle Borough Municipal Sewer Authority	Construction	S-MA	3/25/1998	\$6,096,850.00	\$-
New Eagle Borough Municipal Sewer Authority	Construction	S-MA	3/20/2002	\$626,694.00	\$1,131,766.00
New Eagle Borough Municipal Sewer Authority	Construction	S-MA	7/18/2006	\$227,600.00	\$-
North Franklin Township	Construction	F-M	11/17/2004	\$246,092.00	\$-
North Strabane Township Municipal Authority	Construction	S-MA	4/4/1990	\$256,045.00	\$-
Pennsylvania American Water Company	Construction	W-PIO	7/22/2014	\$8,370,000.00	\$-
Pennsylvania American Water Company	Construction	W-P	11/19/1997	\$3,250,000.00	\$-
Pennsylvania American Water Company	Construction	W-P	3/21/2001	\$4,400,000.00	\$-
Pennsylvania American Water Company	Construction	W-P	4/20/2009	\$12,150,000.00	\$-
Pennsylvania American Water Company	Construction	W-PIO	7/18/2012	\$2,250,000.00	\$-
Peters Creek Sanitary Authority	Construction	S-MA	4/24/1991	\$198,587.00	\$-
Peters Township Sanitary Authority	Construction	S-MA	10/4/1988	\$409,420.00	\$-
Peters Township Sanitary Authority	Construction	S-MA	9/26/1990	\$171,076.00	\$-
Peters Township Sanitary Authority	Construction	S-MA	11/20/2002	\$421,015.00	\$-
South Strabane Township Sanitary Authority	Construction	S-MA	10/30/1991	\$260,000.00	\$260,000.00
South Strabane Township Sanitary Authority	Construction	S-MA	3/25/1998	\$583,904.00	\$-
South Strabane Township Sanitary Authority	Construction	S-MA	11/18/1998	\$466,453.00	\$-
South Strabane Township Sanitary Authority	Construction	S-MA	5/7/2003	\$357,575.00	\$-
Southwestern PA Water Authority	Construction	W-MA	7/6/2005	\$105,956.00	\$1,869,344.00
Tri County Joint Municipal Authority	Construction	W-MA	8/22/1989	\$591,500.00	\$-
Tri County Joint Municipal Authority	Construction	W-MA	11/29/1995	\$333,622.00	\$-
Tri County Joint Municipal Authority	Construction	W-MA	11/17/1999	\$4,827,000.00	\$-
Tri County Joint Municipal Authority	Construction	W-MA	5/7/2003	\$106,313.00	\$263,687.00
Tri County Joint Municipal Authority	Construction	W-MA	10/23/2007	\$3,719,267.00	\$-
Union Township	Construction	W-M	12/6/1989	\$375,008.00	\$42,025.00
Union Township	D&E	S-M	7/12/2000	\$253,000.00	\$-
Union Township	Construction	S-M	7/18/2006	\$4,148,103.00	\$761,991.00
Vestaburg-New Hill Joint Authority	Construction	S-MA	7/14/2008	\$2,913,644.00	\$395,356.00
Washington City	Construction	F-M	3/26/1997	\$1,900,000.00	\$-
Washington-East Washington Joint Authority	Construction	S-MA	12/7/1988	\$2,800,000.00	\$-
West Alexander-Donegal Joint Municipal Authority	D&E	S-MA	7/12/2000	\$112,000.00	\$-
West Alexander-Donegal Joint Municipal Authority	Construction	S-MA	11/14/2001	\$953,948.00	\$2,453,552.00
West Finley Township	Construction	W-M	7/12/1995	\$290,499.00	\$124,646.00
West Pike Run Township	Construction	S-M	8/22/1989	\$660,117.00	\$500,000.00
Heet The Rull Township	oonoti uction	0 11	0/ 22/ 1909	\$169,209,842.00	\$24,811,096.00
					\$194,020,938.00
WAYNE					<i> </i>
Aqua PA	Construction	W-P	9/26/1990	\$1,290,000.00	\$250,000.00
Λγια 1Λ	CONSCIUCTION	VV-I	9/20/1990	\$1,290,000.00	\$250,000.00

- 58 -

Project	Purpose	Sewer/Water	Approved	Loan	Grant
Aqua PA	Construction	W-P	11/17/1999	\$375,000.00	\$-
Aqua PA	Construction	W-P	3/20/2002	\$1,456,750.00	\$-
Aqua PA	Construction	W-P	4/20/2009	\$1,419,525.00	\$-
Beach Lake Municipal Authority	Construction	S-MA	11/14/2001	\$1,064,943.00	\$123,750.00
Beach Lake Municipal Authority	Construction	S-MA	7/23/2003	\$1,052,073.00	\$1,733,333.00
Camp Starlight, Inc.	Construction	S-P	11/20/2002	\$418,000.00	\$-
Camp Weequahic, Inc.	Construction	S-P	11/17/2004	\$480,000.00	\$-
Central Wayne Regional Authority	Construction	S-MA	1/26/2009	\$12,549,300.00	\$5,050,700.00
Central Wayne Regional Authority	Construction	S-MA	7/21/2009	\$-	\$6,872,000.00
Cherry Ridge Sewer Authority	D&E	S-MA	10/30/1991	\$146,924.00	\$0,072,000.00
Cherry Ridge Sewer Authority	Construction	S-MA	11/10/1993	\$1,603,900.00	\$250,000.00
Honesdale Borough	Construction	S-M	4/4/1990	\$2,505,000.00	\$250,000.00
Honesdale Borough	Construction	S-M	3/22/2006	\$1,639,614.00	\$1,814,386.00
Honesdale Consolidated Water Company	Construction	W-P	3/20/1996	\$3,372,000.00	\$-
Manchester Township Sewer & Water Authority	D&E	S-MA	1/30/1991	\$236,782.00	\$-
Manchester Township Sewer & Water Authority	Construction	S-MA	7/20/1994	\$888,876.00	\$250,000.00
South Wayne County Water and Sewer Authority	Construction	W-MA	7/21/2009	\$1,152,500.00	\$-
South Wayne County Water And Sewer Authority	Construction	S-MA	10/23/2012	\$10,000,000.00	\$-
South Wayne County Water And Sewer Authority	Construction	W-MA	10/23/2012	\$9,862,181.00	\$-
Texas Township Municipal Authority	Construction	S-MA	9/26/1990	\$145,731.00	\$32,269.00
Texas Township Municipal Authority	Construction	S-MA	11/10/1993	\$259,600.00	\$-
Waymart Area Authority	Construction	S-MA	7/23/2003	\$1,334,021.00	\$-
Woodland Hills Association	Construction	W-P	3/22/2000	\$150,000.00	\$-
			, ,	\$53,402,720.00	\$16,376,438.00
					\$69,779,158.00
WESTMORELAND					
Allegheny Township Municipal Authority	Construction	S-MA	9/26/1990	\$246,347.00	\$-
Allegheny Township Municipal Authority	Construction	S-MA	11/13/1996	\$712,148.00	\$-
Allegheny Township Municipal Authority	Construction	S-MA	11/13/1996	\$411,269.00	\$-
Allegheny Township Municipal Authority	Construction	S-MA	11/19/1997	\$2,157,183.00	\$-
Allegheny Township Municipal Authority	Construction	S-MA	3/20/2002	\$839,111.00	\$-
Allegheny Township Municipal Authority	Construction	S-MA	7/17/2002	\$3,531,953.00	\$-
Arnold City	Construction	S-M	11/19/1997	\$417,575.00	\$-
Arona Borough	Construction	S-M	7/21/2009	\$271,376.00	\$1,841,624.00
Blue Ridge Mushroom Farm, Inc.	Construction	S-P	7/15/1998	\$146,600.00	\$-
Borough of Trafford	Construction	S-M	1/21/2014	\$1,804,716.00	\$3,695,284.00
Derry Borough	Construction	S-M	4/22/1992	\$1,750,500.00	\$-
Derry Borough	Construction	S-M	5/24/2006	\$2,314,920.00	\$-
Derry Borough	Construction	F-M	5/24/2006	\$2,445,665.00	\$-
Derry Borough Municipal Authority	Construction	W-M	6/8/1988	\$300,000.00	\$-
Derry Borough Municipal Authority	Construction	W-MA	7/12/2000	\$820,853.00	\$-
Derry Township Municipal Authority	Construction	S-MA	3/15/1989	\$475,100.00	\$-
Derry Township Municipal Authority	Construction	S-MA	4/4/1990	\$267,000.00	\$-
Derry Township Municipal Authority	Construction	S-MA	11/13/1996	\$1,103,250.00	\$-
Duraloy Tech, Inc.	Construction	S-P	11/18/1998	\$200,000.00	\$-
East Huntingdon Township	Construction	S-M	11/18/1998	\$1,421,500.00	\$-
East Vandergrift Borough	Construction	S-M	7/16/2013	\$3,681,737.00	\$901,263.00
Franklin Township Municipal Sanitary Authority	Construction	S-MA	7/18/1990	\$4,980,050.00	\$-
Franklin Township Municipal Sanitary Authority	Construction	S-MA	11/13/1996	\$790,000.00	\$-
Franklin Township Municipal Sanitary Authority	Construction	S-MA	7/12/2000	\$5,900,000.00	\$-
Greater Greensburg Sewage Authority	Construction	S-MA	10/4/1988	\$41,600.00	\$-
Greater Greensburg Sewage Authority	Construction	S-MA	12/6/1989	\$5,172,095.00	\$-
Greater Greensburg Sewage Authority	Construction	S-MA	3/22/2006	\$2,598,780.00	\$2,875,793.00
Hempfield Township	Construction	F-M	3/22/1995	\$908,969.00	\$-
Hempfield Township	Construction	F-M	7/12/1995	\$269,101.00	\$-

Project	Purpose	Sewer/Water	Approved	Loan	Grant
Hempfield Township Municipal Authority	Construction	S-MA	6/8/1988	\$559,160.00	\$-
Hempfield Township Municipal Authority	Construction	S-MA	6/8/1988	\$308,686.00	\$-
Hempfield Township Municipal Authority	Construction	S-MA	6/8/1988	\$1,198,455.00	\$-
Hempfield Township Municipal Authority	Construction	S-MA	6/8/1988	\$1,501,081.00	\$-
Hempfield Township Municipal Authority	Construction	S-MA	10/4/1988	\$60,425.00	\$-
Hempfield Township Municipal Authority	Construction	S-MA	12/7/1988	\$940,700.00	\$344,300.00
Hempfield Township Municipal Authority	Construction	S-MA	12/7/1988	\$207,868.00	\$64,809.00
Hempfield Township Municipal Authority	Construction	S-MA	12/6/1989	\$424,136.00	\$-
Hempfield Township Municipal Authority	Construction	S-MA	4/4/1990	\$302,500.00	\$-
Hempfield Township Municipal Authority	Construction	S-MA	1/30/1991	\$369,749.00	\$-
Hempfield Township Municipal Authority	Construction	S-MA	11/10/1993	\$3,588,200.00	\$-
Hempfield Township Municipal Authority	Construction	S-MA	11/10/1993	\$682,585.00	\$-
Hempfield Township Municipal Authority	Construction	S-MA	3/21/2001	\$5,703,279.00	\$-
Hempfield Township Municipal Authority	Construction	S-MA	3/24/2004	\$5,950,000.00	\$-
Hempfield Township Municipal Authority	Construction	S-MA	11/17/2004	\$2,525,800.00	\$-
Highridge Water Authority	Construction	W-MA	3/15/1989	\$818,000.00	\$-
Highridge Water Authority	Construction	W-MA	11/19/1997	\$1,470,100.00	\$-
Hyde Park Borough	Construction	S-M	3/22/2006	\$388,257.00	\$429,643.00
Irwin Borough	Construction	S-M	5/24/2006	\$768,000.00	\$832,000.00
Irwin Borough	Construction	S-M	4/14/2008	\$5,250,000.00	\$750,000.00
Jeannette City Municipal Authority	Construction	S-MA	3/15/1989	\$1,781,100.00	\$-
Jeannette City Municipal Authority	Construction	S-MA	3/20/2002	\$632,000.00	\$-
Jeannette City Municipal Authority	D&E	S-MA	3/22/2006	\$100,257.00	\$110,943.00
Jeannette City Municipal Authority	Construction	S-MA	10/23/2007	\$4,120,000.00	\$-
Jeannette County Municipal Authority	Construction	S-MA	1/25/2012	\$2,993,181.00	\$5,284,553.00
Latrobe Municipal Authority	Construction	S-MA	1/30/1991	\$1,903,412.00	\$-
Latrobe Municipal Authority	Construction	W-MA	7/20/1994	\$694,235.00	\$-
Latrobe Municipal Authority	Construction	S-MA	11/17/2004	\$599,000.00	\$-
Ligonier Municipal Authority	Construction	W-MA	10/4/1988	\$1,550,000.00	\$-
Ligonier Municipal Authority	Construction	W-MA	7/17/2002	\$530,000.00	\$-
Ligonier Township Municipal Authority	Construction	S-MA	3/20/2002	\$250,000.00	\$-
Ligonier Township Municipal Authority	Construction	S-MA	10/27/2009	\$4,781,023.00	\$-
Ligonier Township Municipal Authority	Construction	W-MA	10/23/2012	\$3,050,000.00	\$-
Lower Burrell City Municipal Authority	Construction	S-MA	7/18/1990	\$2,183,616.00	\$-
Manor Borough	Construction	S-M	8/22/1989	\$117,359.00	\$-
Manor Borough	Construction	S-M	10/23/2012	\$2,660,000.00	\$-
McCutcheon Enterprises, Inc.	Construction	S-P	3/24/1999	\$2,743,674.00	\$-
Mount Pleasant Municipal Authority	Construction	S-MA	12/6/1989	\$4,250,927.00	\$-
Mount Pleasant Municipal Authority	Construction	S-MA	10/24/2006	\$2,505,750.00	\$-
Municipal Authority of Allegheny Township	Construction	S-MA	1/15/2015	\$6,683,100.00	\$-
Municipal Authority of Westmoreland County	Construction	W-MA	7/22/2014	\$200,000.00	\$-
New Florence St. Clair Township Sewage Authority	D&E	S-MA	7/12/2000	\$350,000.00	\$-
New Florence St. Clair Township Sewage Authority	Construction	S-MA	7/17/2002	\$3,694,326.00	\$2,109,674.00
New Florence Water Authority	Construction	W-MA	7/21/1993	\$1,107,000.00	\$250,000.00
New Kensington City Municipal Authority	D&E	W-MA	4/4/1990	\$350,000.00	\$-
New Kensington City Municipal Authority	Construction	W-MA	10/30/1991	\$14,480,000.00	\$-
New Kensington City Municipal Authority	Construction	W-MA	3/24/1999	\$3,798,813.00	\$-
New Kensington City Municipal Authority	Construction	W-MA	3/24/2004	\$1,414,430.00	\$-
New Kensington City Municipal Authority	Construction	W-MA	1/26/2009	\$1,870,660.00	\$-
New Kensington City Municipal Authority	Construction	W-MA	10/27/2009	\$972,000.00	\$-
New Kensington City Municipal Sanitary Authority	Construction	S-MA	3/25/1998	\$689,590.00	\$-
New Kensington City Municipal Sanitary Authority	Construction	S-MA	7/12/2000	\$504,436.00	\$-
New Kensington City Municipal Sanitary Authority	Construction	S-MA	7/12/2000	\$5,295,564.00	\$-
North Belle Vernon Borough	Construction	S-M	3/20/2002	\$3,702,173.00	\$2,218,827.00
North Huntingdon Township Municipal Authority	Construction	S-MA	4/4/1990	\$1,226,850.00	\$-
North Huntingdon Township Municipal Authority	Construction	S-MA	3/22/2000	\$4,735,573.00	\$-

Project	Purpose	Sewer/Water	Approved	Loan	Grant
Penn Township	Construction	W-M	12/6/1989	\$443,740.00	\$250,000.00
Penn Township	Construction	S-M	1/30/1991	\$407,520.00	\$-
Penn Township	Construction	F-M	7/15/1998	\$597,570.00	\$-
Penn Township	Construction	F-M	7/12/2000	\$238,000.00	\$-
Penn Township	Construction	F-M	11/14/2001	\$806,920.00	\$-
Penn Township	Construction	F-M	3/20/2002	\$1,325,000.00	\$-
Penn Township Sewage Authority	Construction	S-MA	7/15/1998	\$1,453,500.00	\$-
Rostraver Township Sewage Authority	Construction	S-MA	12/6/1989	\$299,558.00	\$-
Rostraver Township Sewage Authority	Construction	S-MA	3/22/2000	\$1,224,000.00	\$-
Rostraver Township Sewage Authority	Construction	S-MA	3/22/2000	\$1,485,143.00	\$1,000,000.00
Rostraver Township Sewage Authority	Construction	S-MA	1/25/2006	\$9,529,931.00	\$1,470,069.00
Rostraver Township Sewage Authority	Construction	S-MA	7/17/2007	\$9,404,890.00	\$1,595,110.00
Scottdale Borough	Construction	S-M	10/24/2006	\$1,357,488.00	\$-
Seward St. Clair Township Sanitary Authority	D&E	S-MA	3/26/1997	\$255,000.00	\$-
Seward St. Clair Township Sanitary Authority	Construction	S-MA	3/25/1998	\$3,058,877.00	\$286,123.00
Smithton Borough Municipal Authority	Construction	S-MA	3/26/1997	\$1,548,140.00	\$250,000.00
Sony Electronics, Inc.	Construction	S-P	3/20/1996	\$5,000,000.00	\$-
Sony Electronics, Inc.	Construction	S-P	4/24/1991	\$10,515,000.00	\$-
Sony Electronics, Inc.	Construction	S-P	7/15/1998	\$2,296,650.00	\$- \$-
Sutersville-Sewickley Municipal Sewage Authority	Construction	S-MA	3/23/2005	\$4,200,533.00	\$2,746,452.00
Tri-Community Water and Sewer Authority	Construction	S-MA	10/4/1988	\$4,050,000.00	\$500,000.00
Unity Township	Construction	F-M	3/24/2004	\$960,000.00	\$-
Unity Township	Construction	F-M	5/24/2004	\$386,135.00	\$-
Unity Township Municipal Authority	Construction	S-MA	7/21/1993	\$315,890.00	\$-
Unity Township Municipal Authority	Construction	S-MA	3/23/1994	\$718,567.00	\$- \$-
Unity Township Municipal Authority	Construction	S-MA	3/20/2002	\$718,507.00	5- \$-
Vandergrift Borough	Construction	S-MA S-M	7/20/1994	\$205,384.00	\$-
Vandergrift Borough	Construction	S-M S-M	7/20/1994	\$101,500.00	\$- \$-
Vandergrift Borough	Construction	S-M			3- \$-
Vandergrift Borough	Construction	S-M S-M	7/16/1997	\$616,624.00 \$-	+
Vandergrift Borough	Construction		10/26/2011		\$4,175,000.00
		S-M	4/24/2013	\$8,231,355.00	\$2,648,965.00
Washington Township Municipal Authority	Construction Construction	S-MA	11/20/2002	\$1,376,500.00	\$-
Washington Township Municipal Authority		S-MA	7/7/2004	\$3,260,200.00	\$-
Washington Township Municipal Authority	Construction	S-MA	7/21/2009	\$3,175,550.00	\$-
Wen-Dell Mobile Home Park	Construction	S-P	7/12/2000	\$261,301.00	\$-
West Leechburg Borough	Construction	S-M	4/22/1992	\$228,500.00	\$-
West Leechburg Borough	Construction	S-M	7/14/2008	\$400,000.00	\$-
West Newton Borough	Construction	S-M	4/20/2011	\$2,250,000.00	\$588,350.00
Western Westmoreland Municipal Authority	Construction	S-MA	11/17/2004	\$2,160,940.00	\$-
Westmoreland County Industrial Park Authority	Construction	S-MA	7/17/2002	\$304,400.00	\$-
Westmoreland County Municipal Authority	Construction	W-MA	7/21/1993	\$14,500,000.00	\$-
Westmoreland County Municipal Authority	Construction	W-MA	7/12/2000	\$1,008,399.00	\$-
Westmoreland County Municipal Authority	Construction	W-MA	7/18/2001	\$960,990.00	\$-
Westmoreland County Municipal Authority	Construction	W-MA	7/23/2003	\$762,000.00	\$-
Westmoreland County Municipal Authority	Construction	W-MA	3/24/2004	\$545,000.00	\$-
Westmoreland County Municipal Authority	Construction	W-MA	7/7/2004	\$101,090.00	\$-
Westmoreland County Municipal Authority	Construction	W-MA	3/22/2006	\$1,617,500.00	\$-
Westmoreland County Municipal Authority	Construction	W-MA	4/20/2009	\$4,750,000.00	\$-
Youngstown Borough Municipal Authority	Construction	W-MA	7/21/1993	\$370,600.00	\$-
Youngwood Borough Authority	Construction	S-MA	8/22/1989	\$275,000.00	\$-
Youngwood Borough Authority	Construction	S-MA	11/29/1995	\$239,750.00	\$-
Youngwood Borough Authority	Construction	S-MA	3/21/2001	\$326,900.00	\$-
Youngwood Borough Authority	Construction	S-MA	7/17/2002	\$2,985,395.00	\$-
\$281,695,048.00 \$37,218,782.00					
\$318,913,830.00					

Project	Purpose	Sewer/Water	Approved	Loan	Grant
WYOMING					
Aqua PA	Construction	W-PIO	3/23/2010	\$975,645.00	
Clarendon Acres Water Company	Construction	W-PNIO	1/22/2008	\$332,140.00	
Factoryville Borough	Construction	S-M	1/30/1991	\$173,097.00	
Factoryville Borough	Construction	NPS-M	7/21/2009	\$-	\$85,600.
Laceyville Borough Joint Municipal Authority	D&E	S-MA	9/26/1990	\$178,159.00	
Laceyville Borough Joint Municipal Authority	Construction	S-MA	4/22/1992	\$1,681,316.00	\$250,000.
Little Washington Wastewater Company	Construction	S-P	7/23/2003	\$265,337.00	
Little Washington Wastewater Company	Construction	S-PIO	4/20/2009	\$814,285.00	\$370,715.
Meshoppen Borough	Construction	W-M	11/19/1997	\$963,020.00	\$174,000.
Nicholson Borough Authority	D&E	S-MA	3/24/2004	\$356,000.00	
Nicholson Borough Authority	Construction	S-MA	1/22/2008	\$3,426,370.00	\$617,630.
Washington Park Water Company, Inc.	Construction	W-P	11/30/1994	\$553,163.00	
T			1 - 1	\$9,718,532.00	\$1,497,945
				<i></i>	\$11,216,477
ORK					. , .,
Abbottstown Paradise Joint Sewer Authority	Construction	S-MA	3/22/1995	\$718,209.00	
Conewago Township Sewer Authority	D&E	S-MA	12/6/1989	\$350,000.00	
Conewago Township Sewer Authority	Construction	S-MA	1/30/1991	\$6,150,000.00	\$500,000
Conewago Township Sewer Authority	Construction	S-MA	11/14/2001	\$3,184,500.00	
Conewago Township Sewer Authority	Construction	S-MA	11/14/2001	\$691,500.00	
Delta Borough	Construction	S-M	7/20/1994	\$1,613,397.00	
Delta Borough	Construction	S-M	7/20/1994	\$860,000.00	
East Prospect Borough Authority	D&E	S-M	4/4/1990	\$65,000.00	
East Prospect Borough Authority	Construction	S-MA	4/24/1991	\$1,160,578.00	
Franklintown Borough Municipal Authority	Construction	W-MA	4/22/1992	\$103,500.00	\$103,500
Jackson Township Sewer Authority	Construction	S-MA	7/15/1998	\$5,611,784.00	\$105,500
LG Potato Chip Company	Construction	S-PA	4/4/1990	\$262,310.00	
North Hopewell Township	Construction	NPS-M	7/21/2009	\$202,510.00	\$749,976
Pennsylvania American Water Company	Construction	W-PIO	7/22/2014	\$5,357,480.00	\$749,970
Railroad Borough	D&E	S-M	7/18/1990		
Railroad Borough	Construction	W-M		\$45,158.00	
-	Construction		10/30/1991	\$283,049.00	¢250.000
Railroad Borough		S-M	4/22/1992	\$640,342.00	\$250,000
Red Lion Municipal Authority	Construction	W-MA	4/25/2012	\$15,606,350.00	
Springfield Township Sewer Authority	Construction	S-MA	7/18/2001	\$957,900.00	¢/2/ 7/2
Stewartstown Borough Authority	Construction	S-MA	3/22/2006	\$392,838.00	\$434,712
Windsor Borough Authority	Construction	W-MA	7/23/2003	\$514,394.00	
Wrightsville Borough Municipal Authority	Construction	W-MA	3/15/1989	\$1,150,000.00	****
York County Rail Trail Authority	Construction	NPS-MA	4/25/2012	\$-	\$921,656.
York Township	Construction	NPS-M	7/21/2009	\$-	\$460,673
York Water Company	Construction	W-P	11/18/1998	\$800,000.00	
				\$46,518,289.00	\$3,420,517
					\$49,938,806.
Grand Totals			\$	6,555,615,635.40	\$985,201,793

PENNSYLVANIA INFRASTRUCTURE INVESTMENT AUTHORITY (Component Unit of the Commonwealth of Pennsylvania)

FINANCIAL STATEMENTS

YEARS ENDED JUNE 30, 2015 AND 2014

PENNSYLVANIA INFRASTRUCTURE INVESTMENT AUTHORITY

YEARS ENDED JUNE 30, 2015 AND 2014

TABLE OF CONTENTS

	<u>Page</u>
Independent Auditors' Report	1 - 3
Management's Discussion and Analysis	4 - 9
Basic Financial Statements	
Statements of Net Position Statements of Revenues, Expenses, and Changes in Net Position Statements of Cash Flows	10 11 12 - 13
Notes to Financial Statements	14 - 28
Required Supplementary Information	
Schedule of PENNVEST's Proportionate Share of the Net Pension Liability Schedule of PENNVEST's Contributions	29 30
Other Supplemental Information	
Notes to Fund Schedules	31
Federal Clean Water State Revolving Loan Fund Schedules of Net Position Schedules of Revenues, Expenses, and Changes in Net Position Schedules of Cash Flows	32 33 34
Federal Drinking Water State Revolving Loan Fund Schedules of Net Position Schedules of Revenues, Expenses, and Changes in Net Position Schedules of Cash Flows	35 36 37
Schedules of Delinquent Loans	38
Independent Auditors' Report on Internal Control Over Financial Reporting and on Compliance and Other Matters Based on an Audit of Financial Statements Performed in Accordance with <i>Government Auditing Standards</i>	39 - 40

Zelenkofske Axelrod LLC

INDEPENDENT AUDITORS' REPORT

Board of Directors Pennsylvania Infrastructure Investment Authority Harrisburg, Pennsylvania

Report on the Financial Statements

We have audited the accompanying financial statements of the PENNSYLVANIA INFRASTRUCTURE INVESTMENT AUTHORITY ("PENNVEST"), a component unit of the Commonwealth of Pennsylvania, as of and for the years ended June 30, 2015 and 2014, and the related notes to the financial statements, which collectively comprise PENNVEST's basic financial statements as listed in the table of contents.

Management's Responsibility for the Financial Statements

Management is responsible for the preparation and fair presentation of these financial statements in accordance with accounting principles generally accepted in the United States of America; this includes the design, implementation, and maintenance of internal control relevant to the preparation and fair presentation of financial statements that are free from material misstatement, whether due to fraud or error.

Auditors' Responsibility

Our responsibility is to express an opinion on these financial statements based on our audits. We conducted our audits in accordance with auditing standards generally accepted in the United States of America and the standards applicable to financial audits contained in *Government Auditing Standards*, issued by the Comptroller General of the United States. Those standards require that we plan and perform the audits to obtain reasonable assurance about whether the financial statements are free from material misstatement.

An audit involves performing procedures to obtain audit evidence about the amounts and disclosures in the financial statements. The procedures selected depend on the auditors' judgment, including the assessment of the risks of material misstatement of the financial statements, whether due to fraud or error. In making those risk assessments, the auditors consider internal control relevant to the entity's preparation and fair presentation of the financial statements in order to design audit procedures that are appropriate in the circumstances, but not for the purpose of expressing an opinion on the effectiveness of the entity's internal control. Accordingly, we express no such opinion. An audit also includes evaluating the appropriateness of accounting policies used and the reasonableness of significant accounting estimates made by management, as well as evaluating the overall presentation of the financial statements.

We believe that the audit evidence we have obtained is sufficient and appropriate to provide a basis for our audit opinion.

Harrisburg	Philadelphia	Pittsburgh	Greensburg
830 Sir Thomas Court, Suite 100	2370 York Road, Suite A-5	3800 McKnight E. Drive, Suite 3805	210 Tollgate Hill Road
Harrisburg, PA 17109	Jamison, Pa 18929	Pittsburgh, PA 15237	Greensburg, PA 15601
717.561.9200 Fax 717.561.9202	215.918.2277 Fax 215.918.2302	412.367.7102 Fax 412.367.7103	724.834.2151 Fax 724.834.5969

Zelenkofske Axelrod LLC

Board of Directors

Pennsylvania Infrastructure Investment Authority

Opinion

In our opinion, the financial statements referred to above present fairly, in all material respects, the financial position of PENNVEST, as of June 30, 2015 and 2014, and the changes in financial position and cash flows thereof for the years then ended in accordance with accounting principles generally accepted in the United States of America.

Adoption of Governmental Accounting Standards Board Principles

As discussed in Note 1 to the financial statements, during the fiscal year ending June 30, 2015, PENNVEST adopted the provisions of Governmental Accounting Standards Board's Statement No. 68, "Accounting and Financial Reporting for Pensions – an amendment of GASB Statement No. 27", Statement No. 69, "Government Combinations and Disposals of Government Operations", and Statement No. 71, "Pension Transition for Contributions Made Subsequent to the Measurement Date—an amendment of GASB Statement No. 68". Our opinion is not modified with respect to these matters.

Other Matters

Required Supplementary Information

Accounting principles generally accepted in the United States of America require that the Management's Discussion and Analysis, the schedule of PENNVEST's Proportionate share of the Net Pension Liability, the schedule of PENNVEST Contributions on pages 4 through 9 and pages 29 through 30 be presented to supplement the basic financial statements. Such information, although not a part of the basic financial statements is required by the Governmental Accounting Standards Board, who considers it to be an essential part of financial reporting for placing the basic financial statements in an appropriate operational, economic, or historical context. We have applied certain limited procedures to the required supplementary information in accordance with auditing standards generally accepted in the United States of America, which consisted of inquiries of management about the methods of preparing the information and comparing the information for consistency with management's responses to our inquiries, the basic financial statements, and other knowledge we obtained during our audit of the basic financial statements. We do not express an opinion or provide any assurance on the information because the limited procedures do not provide us with sufficient evidence to express an opinion or provide any assurance.

Other Information

Our audit was conducted for the purpose of forming opinions on the financial statements that collectively comprise PENNVEST's basic financial statements. The Other Supplemental Information on pages 31 through 38 is presented for purposes of additional analysis and is not a required part of the basic financial statements.

Zelenkofske Axelrod LLC

Board of Directors Pennsylvania Infrastructure Investment Authority

The Other Supplemental Information on pages 31 through 37 is the responsibility of management and was derived from and relate directly to the underlying accounting and other records used to prepare the basic financial statements. Such information has been subjected to the auditing procedures applied in the audit of the basic financial statements and certain additional procedures, including comparing and reconciling such information directly to the underlying accounting and other records used to prepare the basic financial statements or to the basic financial statements themselves, and other additional procedures in accordance with auditing standards generally accepted in the United States of America. In our opinion, the Other Supplementary Information on pages 31 through 37 is fairly stated in all material respects in relation to the basic financial statements as a whole.

The Schedules of Delinquent Loans on page 38 has not been subject to auditing procedures applied in the audit of the financial statements and, accordingly, we do not express an opinion or provide any assurance on it.

Other Reporting Required by Government Auditing Standards

In accordance with *Government Auditing Standards*, we have also issued our report dated October 27, 2015, on our consideration of PENNVEST's internal control over financial reporting and on our tests of its compliance with certain provisions of laws, regulations, contracts, and grant agreements and other matters. The purpose of that report is to describe the scope of our testing of internal control over financial reporting and compliance and the results of that testing, and not to provide an opinion on internal control over financial reporting or on compliance. That report is an integral part of an audit performed in accordance with *Government Auditing Standards* in considering PENNVEST's internal control over financial reporting and compliance.

Lebenhopste apeline LLC

ZELENKOFSKE AXELROD LLC

Harrisburg, Pennsylvania October 27, 2015

MANAGEMENT'S DISCUSSION AND ANALYSIS

This section of Pennsylvania Infrastructure Investment Authority's (PENNVEST) annual financial report presents the Management's Discussion and Analysis (MD&A) of PENNVEST's financial performance during the fiscal year that ended June 30, 2015. It is intended to be read in conjunction with the PENNVEST financial statements and accompanying notes, which follow this section.

For comparative purposes, certain prior year amounts have been reclassified to conform to the current year presentation.

FINANCIAL HIGHLIGHTS

PENNVEST continued to make use of commercial paper to fund participant loans. The use of commercial paper is much like the use General Obligation bonds. As of June 30, 2015 \$74.0 million of commercial paper was outstanding.

Total Net Position increased by \$114.3 million and Total Assets increased by \$196.6 million this year. The Current Portion of Liabilities was impacted by an increase in short-term obligation of \$23.0 million.

In June 2015, PENNVEST issued Revenue Bonds Series 2015, in the amount of \$65.0 million. The bonds were issued at a premium of \$8.3 million. The proceeds of the bonds together with other available funds will be used to pay off the outstanding commercial paper.

OVERVIEW OF THE FINANCIAL STATEMENTS

This annual report consists of three parts; Management's Discussion and Analysis, financial statements, and other supplemental information. The financial statements also include notes that explain in more detail some of the information in the financial statements. The MD&A serves as an introduction to the basic financial statements and other supplementary information and presents management's examination and analysis of PENNVEST's financial condition and performance.

REQUIRED FINANCIAL STATEMENTS

The financial statements of PENNVEST report information about PENNVEST using accounting methods similar to those used by private sector companies. These statements offer short-term and long-term financial information about its activities.

The Statements of Net Position includes all of PENNVEST's assets, deferred outflows, and liabilities and provides information about investments, revenue bonds, and federal government payments. All of the current year's revenues are accounted for in the Statements of Revenues, Expenses and Changes in Net Position. These statements measure the fiscal conditions of PENNVEST operations over the past year and can be used to determine whether PENNVEST has remained creditworthy and in a positive financial order. The final required financial statements are the Statements of Cash Flows. The primary purpose of these statements is to provide information about PENNVEST's cash receipts and cash payments, net changes in cash resulting from operations, investing, and financing activities and provides answers to such questions as, where did the cash come from, what was the cash used for, and what was the change in cash balance during the report period.

FINANCIAL ANALYSIS

The issued report provides comparative statements for a two year period. This presentation enables a reader to determine by category the basic analysis of a year's activity. The Statements of Net Position, and the Statements of Revenues, Expenses, and Changes in Net Position report information about PENNVEST and provide an excellent examination of financial performance. These two statements report the net position of PENNVEST over the course of two years. Over time, increases or decreases in PENNVEST's net position is one gauge of whether its financial health is improving or deteriorating. This alone will not provide the total picture of financial health but it is a good indicator. Additional information such as the status of assets and liabilities and the reduction in long-term debt will provide a larger picture of the status of fiscal health. The following table summarizes the net position for fiscal years ending June 30, 2015, 2014, and 2013.

	ASSETS		
	2015	2014	2013
Current Assets Non-current Assets	\$ 1,404,946 2,371,359	\$ 1,286,480 2,293,227	\$ 1,291,948 2,135,298
Total Assets	\$ 3,776,305	\$ 3,579,707	\$ 3,427,246
Deferred Outflows	631		
Total Assets and Deferred Outflows	\$ 3,776,936	\$ 3,579,707	\$ 3,427,246
Current Portion of Liabilities Non-current Liabilities	\$ 108,515 267,114	\$ 90,519 202,159	\$ 39,439 215,472
Total Liabilities	\$ 375,629	\$ 292,678	\$ 254,911
Total Net Position	\$ 3,401,307	\$ 3,287,029	\$ 3,172,335

Table 1 (Thousands) <u>ASSETS</u>

The above table provides several financial indicators that depict the fiscal health of PENNVEST. First, total net position increased in 2015 by 3.5%. The Federal Clean Water State Revolving Fund has a significant impact on the total net position line, as it represents 57.3% of the total net position. This reflects the strength of the Federal Clean Water program in total net position.

Current assets increased in 2015 by \$118.5 million. The increase in current assets was the result of increases in cash and cash equivalents (\$78.9 million) and investments (\$77.2 million), offset by decreases in investment – securities lending collateral (\$6.1 million), loans receivable (\$12.4 million), due from the Commonwealth (\$18.0 million) and due from federal government (\$1.1 million). The increase in cash and cash equivalents and investments can primarily be attributed to the proceeds received from the issuance of the Series 2015A Revenue Bonds, interest earnings on investments, and interest received on outstanding loans.

Non-Current Assets increased in 2015 by 3.4% or by \$78.1 million. Non-Current Assets increased in 2014 by 7.4% or by \$157.9 million. PENNVEST is a Revolving Loan Program. In a Revolving Loan Program, principal and interest payments received from borrowers are recycled back into the Program and are available for future loan disbursements. The ability to encumber against future year revenues is critical for a revolving program. Non-current Loans Receivable, gross, are those future loans that are due in more than one year. The Non-Current Asset total is reduced by the Allowance for loan losses which is \$53.5 million for the year ended June 30, 2015.

Loan loss allowance is an estimate of the amount of Loans Receivable that will not be collected and is not realized in operations.

Total Liabilities increased in 2015 by 28.3% or by \$83.0 million. The increase in Liabilities is impacted by an increase of \$23.0 million in short-term liabilities, as PENNVEST had increased outstanding Commercial Paper at June 30, 2015 as compared to June 30, 2014. Also, PENNVEST issued debt in the current year increasing non-current bonds payable by \$71.5 million.

Total Liabilities increased in 2014 by 14.8% or by \$37.8 million. The increase in liabilities was impacted by an increase of \$41.0 million in short-term liabilities, as PENNVEST had increased outstanding Commercial Paper at June 30, 2014 as compared to June 30, 2013.

The Securities lending obligation, as described in footnote 2, accounts for 15.4% of Total Current Portion of Liabilities in 2015. Excluding the securities lending obligation, total current portion of liabilities increased 35.6% in 2015, as a result of the additional Commercial Paper outstanding at the end of 2015. With the exclusion of securities lending obligation, Total Liabilities increased by 33.0% or by \$89.1 million in 2015.

The PENNVEST Program financial picture reflects continued growth in 2015. The total net position growth of 3.5% or \$114.3 million is bolstered by the Clean Water State Revolving Fund net position of \$1.9 billion which represents 57.3% of Total Net Position of \$3.4 billion. Supported by the Clean Water State Revolving Fund federal program, the PENNVEST Program continues to show sustained growth.

OPERATING REVENUES AND EXPENSES

The Program has not received Commonwealth appropriations for operations since 1996. The cost of the Program has been funded from investment earnings, the repayment of loans, and allowable federal administrative expenses.

Table 2 (Thousands)Operating Revenue and Expenses						
		2015	2014		2013	
Operating Revenues Interest on Loan Receivables ARRA Federal Grants Other Federal and State	\$	35,293 - 44,360	\$ 35,854 234 45,072	\$	34,991 2,257 18,457	
Total Operating Revenues	\$	79,653	\$ 81,160	\$	55,705	
Operating Expenses Administration Interest and amortization expense ARRA "Principal Forgiveness" to program participants Grants/"principal forgiveness" to program participants	\$	13,043 2,062 - 47,246	 \$ 16,862 2,175 234 68,253 	\$	13,680 1,754 2,257 66,636	
Total Operating Expenses	\$	62,351	\$ 87,524	\$	84,327	
Provision for Loan Losses		4,319	12,948		(10,290)	
Nonoperating Revenues		27,976	64,433		40,077	
Nonoperating Expenses		1,202	-		-	
Capital Contributions		78,771	69,573		228,969	
Increase in Net Position	\$	118,528	\$114,694	\$	250,714	

The operating portion of the American Reinvestment Recover Act (ARRA) funding was reduced to zero as a result of the ARRA funding's final year in 2014. The Operating Revenues, before Provision for Loan Losses of \$79.7 million in 2015 were driven by the Other Federal and State operating Grants of \$44.4 million, and interest repayments on loans of \$35.3 million.

The Total Operating Expenses decreased by 28.8%, or \$25.2 million in 2015, due to a dramatic drop in the grants to program participants. This decrease was because of PENNVEST having more funds available in 2014 from the Environmental Stewardship fund and the Marcellus Legacy fund to fund grants to program participants. PENNVEST grant funding enables economic challenged borrowers to fund projects that otherwise would not be obtainable.

Table 3 (Thousands) Loan Loss Allowance

Loan Loss Allowance	2015		2014		 2013
CWSRF DWSRF State and Revenue Bonds	\$	34,835 4,727 13,926	\$	30,792 4,537 13,854	\$ 21,183 4,096 10,956
Total Program	\$	53,488	\$	49,183	\$ 36,235

Table 3 examines the loan loss allowance for each of the loan portfolios of PENNVEST. The largest change from 2014 was noted in the Clean Water State Revolving Fund loan program of \$4.0 million. The CWSRF loan loss allowance is 65.1% of the total current year Provision for loan losses. The loan loss is an allowance in the balance sheet, which reflects the amount, which in management's judgment establishes an adequate allowance to report possible losses on loans.

Table 4 (Thousands) Loan Portfolio by Risk Code

Risk Codes	2015	2014	2013
Speculative Concern High Rate Impact Concern Service User Non-Speculative	\$ 824,260 116,724 14,223 1,615,645	\$ 759,882 99,366 18,212 1,623,367	\$ 471,673 57,491 9,591 1,857,025
Total Loan Portfolio	\$ 2,570,852	\$ 2,500,827	\$ 2,395,780

Table 4 depicts the PENNVEST loan portfolios, excluding On-Lot Loans, by risk code classification which is one of the calculations for the loan loss allowance. The largest dollar change in 2015 occurred in the Speculative project rating. This risk code represented \$824.3 million or 32.1% of the 2015 total. The largest percent change in 2015 was in the Concern Service User of 21.9%. This code represents the concern of service user rates of the borrower of PENNVEST funds. The rating of Non-Speculative reflects that the projects receiving this rating are not suspect financially to be able to repay their PENNVEST loan. Overall the risk assessment of the loan portfolio remains good as the Non-Speculative rating represents 62.8% of the total.

REVENUES

As PENNVEST is a Revolving Loan Program, it is essential that loan repayments be made in a timely manner. Over 99.9% of all loans in every PENNVEST portfolio are submitting repayments electronically with the electronic fund transfer program offered under the Automatic Clearing House (ACH) system; however, funds have to be available for payment in the borrowers' accounts. By all accounts, the PENNVEST ACH system is working and funds are available for repayment. Table 5 illustrates the loan receipts by the different loan portfolios of PENNVEST.

Table 5 (Thousands)

Loan Receipts from Customers						
Loan receipts		2015		2014		2013
CWSRF Federal Loans DWSRF Federal Loans State and Revenue Bond Loans		117,986 42,927 59,811		104,524 43,743 64,795		137,373 38,605 76,521
Totals	\$	220,724	\$	213,062	\$	252,499

As can be observed from Table 5, loan receipts vary for each of the PENNVEST portfolios. These receipts are categorized as deposits that do not include any transfers. The CWSRF Federal Clean Water Program had the largest dollar collection this year of \$118.0 million or 53.5% of the total collected. The CWSRF is a major portfolio in the PENNVEST program. The DWSRF Program had a slight decline in loan receipts, with 2015 receipts totaling \$42.9 million or 19.4% of the total loan receipts. Total loan receipts increased by \$7.7 million in 2015.

Table 6 (Thousands) Loan Disbursements to Customers

Loan disbursements	 2015	 2014	 2013
CWSRF Federal Loans DWSRF Federal Loans State and Revenue Bond Loans	 157,386 53,402 44,671	 145,645 61,513 74,301	 123,760 50,461 53,623
All Portfolios Disbursements	\$ 255,459	\$ 281,459	\$ 227,844

Table 6 is an illustration of the PENNVEST disbursements to customers. The total disbursement of \$255.5 million reflects a decrease of \$26.0 million from 2014 year or a decrease of 9.2%. The State and Revenue Bond disbursements decreased from 2014 by \$29.6 million or 39.9%. The CWSRF Federal Disbursement reflects an increase from 2014 of 8.1% and represents 61.6% of total disbursements. The Drinking Water Disbursements decreased from 2014 by 13.2% and is 20.9% of the total disbursements.

LONG-TERM DEBT ADMINISTRATION

At June 30, 2015, PENNVEST had \$73.3 million of general debt outstanding. Revenue bonds payable increased \$71.7 million from the previous year due to the issuing of new debt. The following is a summary of revenue bond activity for the 2014-2015 fiscal year.

Table 7 (Thousands)	
Outstanding debt July 1, 2014	\$ 1,575
Less: Principal payments	(1,575)
Add:	
2015 Debt Issued	65,000
Net change in unamortized premium	8,257
Outstanding debt at June 30, 2015	\$ 73,257

See footnote 6 to the financial statements for detailed descriptions of the outstanding debt and the current year activity.

Future Programs under Development

Commercial Paper Programs

PENNVEST established a Commercial Paper program in 2010-2011 in our Commonwealth program. This mechanism allows PENNVEST to better manage our cash flows so that funds on hand with the Commonwealth Treasurer can be invested for a longer term and a higher rate than would otherwise be the case.

In the existing Commonwealth Commercial Paper program, a change in the Comptroller's Loan Accounting system in late winter 2012-13 allowed the Trustee to disburse funds directly to the borrower rather than transferring the CP proceeds to the state Treasury for disbursement.

July 1, 2015 PENNVEST paid off its outstanding Commercial Paper debt with the anticipation of replacing it with an EMCP (Extendable Maturity Commercial paper) program. Due to issues with the current Trustee, the agency will need to obtain a new Trustee for the state program encompassing the revenue bonds outstanding and the new EMCP and guarantee programs.

PENNVEST plans to expand its Extended Maturity Commercial Paper program to both the CWSRF and DWSRF programs during 2015-2016. A new Trustee will be needed for this program as well.

Nutrient Trading

PENNVEST continues to further develop the Nutrient Credit Trading Program during 2014-2015 as a clearing house for nitrogen and phosphorous credits and to also facilitate Bilateral Agreements between credit producers and municipalities wanting to purchase the credits outside of the auction process.

Loan Guarantee Program

During 2015-2016 PENNVEST continued developed a Loan Guarantee program to supplement it's loan program. This allows PENNVEST to provide further assistance to the borrowers when the cost of the project is more than PENNVEST can lend. The Loan Guarantee allows the borrowers to find private financing for the balance of a project with a reduced interest rate.

CONTACTING PENNVEST'S DIRECTOR OF FINANCIAL MANAGEMENT

This financial report is designed to provide bondholders, investors, creditors, and federal and state agencies with a general overview of PENNVEST's finances and to demonstrate PENNVEST's accountability as a governmental agency. If you have any questions about this report or need additional financial information, contact Beverly Reinhold, Deputy Executive Director, Financial Management, PENNVEST, Room 434 Forum Building, 607 South Drive, Harrisburg, PA 17120.

PENNSYLVANIA INFRASTRUCTURE INVESTMENT AUTHORITY STATEMENTS OF NET POSITION JUNE 30, 2015 AND 2014 (IN THOUSANDS)

	 2015	 2014
ASSETS Current Assets: Cash and cash equivalents Investment - securities lending collateral Investments Loans receivable, gross Accrued interest receivable Due from Commonwealth of Pennsylvania Due from federal government	\$ 119,892 16,755 1,101,622 162,090 3,354 57 1,176	\$ 41,006 22,904 1,024,374 174,448 3,419 18,095 2,234
Total Current Assets	 1,404,946	 1,286,480
Noncurrent Assets: Loans receivable, gross Allowance for Ioan Iosses Due from Commonwealth of Pennsylvania	 2,409,847 (53,488) 15,000	 2,327,410 (49,183) 15,000
Total Noncurrent Assets	 2,371,359	 2,293,227
Total Assets	\$ 3,776,305	\$ 3,579,707
Deferred Outflows: Pension	\$ 631	\$ -
Total	\$ 631	\$ -
Total Assets and Deferred Outflows	\$ 3,776,936	\$ 3,579,707
LIABILITIES Current Liabilities: Accounts payable Due to Commonwealth of Pennsylvania Securities lending obligation Short-term obligations Compensated absences Current portion of revenue bonds payable	\$ 1,746 14,120 16,755 74,000 104 1,790	\$ 482 14,515 22,869 51,000 78 1,575
Total Current Liabilities	108,515	 90,519
Noncurrent Liabilities: Due to Commonwealth of Pennsylvania Compensated absences Noncurrent revenue bonds payable Net Pension Liability Other Noncurrent liabilities	189,230 417 71,467 5,163 837	201,117 383 - - 659
Total Noncurrent Liabilities	 267,114	 202,159
Total Liabilities	 375,629	 292,678
NET POSITION Restricted: Federal clean water revolving loan program Federal drinking water revolving loan program Unrestricted Total net position	\$ 1,948,647 634,886 817,774 3,401,307	\$ 1,860,225 603,945 822,859 3,287,029

PENNSYLVANIA INFRASTRUCTURE INVESTMENT AUTHORITY STATEMENTS OF REVENUES, EXPENSES, AND CHANGES IN NET POSITION YEARS ENDED JUNE 30, 2015 AND 2014 (IN THOUSANDS)

Operating Revenues Interest on loans receivable \$ 35,293	\$	35,854 234
Interest on loans receivable \$ 35,293	\$	
		004
ARRA federal "principal forgiveness" grants -		
Other federal and state 44,360		45,072
Operating Revenues before Provision for Loan Losses 79,653		81,160
Provision for loan losses 4,319		12,948
Net Operating Revenues 75,334		68,212
Operating Expenses		
Administration 13,043		16,862
Interest and amortization expense 2,062		2,175
ARRA federal "principal forgiveness" to program participants		234
Grants/"principal forgiveness" to program participants 47,246	·	68,253
Total Operating Expenses 62,351		87,524
Operating Gain/(Loss) 12,983		(19,312)
Nonoperating Revenues		
Investment income 27,976		64,433
Total Nonoperating Revenues 27,976	·	64,433
Nonoperating Expense		
Bond issuance costs 1,202		-
Total Non operating Expenses1,202		-
Income before Capital Contributions 39,757		45,121
Capital Contributions:		
ARRA federal -		911
Other federal and state 78,771		68,662
Total Capital Contributions 78,771		69,573
Increase In Net Position 118,528		114,694
Net Position - Beginning of Year, before restatement 3,287,029		3,172,335
Cumulative Effect of change in accounting principle (4,250)		-
Net Position - Beginning of Year, as restated3,282,779		3,172,335
Net Position - End of Year \$ 3,401,307	\$	3,287,029

PENNSYLVANIA INFRASTRUCTURE INVESTMENT AUTHORITY STATEMENTS OF CASH FLOWS YEARS ENDED JUNE 30, 2015 AND 2014 (IN THOUSANDS)

		2015		2014
Cash Flows from Operating Activities:	\$	220 724	\$	010.000
Loan repayments from borrowers Loan disbursements to borrowers	φ	220,724 (255,459)	Φ	213,062 (281,459)
Payments for goods and services		(255,459) (11,259)		(18,476)
ARRA federal "principal forgiveness" to program participants		(11,200)		(10,470) (234)
Grants/"principal forgiveness" to program participants		(47,246)		(68,253)
ARRA federal grant receipts		(17,210)		234
Other federal and state receipts		62,942		29,372
Net Cash Used In Operating Activities		(30,298)		(125,754)
Cash Flows from Capital Financing Activities:				
ARRA federal capital contributions		-		911
Other federal and state capital contributions		78,771		68,662
Proceeds of short term obligations		583,000		205,800
Repayments of short term obligations		(560,000)		(164,800)
Proceeds from letter of credit		560,000		164,800
Repayments of letter of credit		(560,000)		(164,800)
Repayment of bonds payable		(1,575)		(2,409)
Repayment of due to Commonwealth of Pennsylvania		(11,768)		(9,338)
Bond issuance costs		(1,202)		-
Proceeds from revenue bonds		73,257		-
Interest on bonds payable		(2,062)		(2,236)
Cash Provided By Capital Financing Activities		158,421		96,590
Cash Flows from Investing Activities:				
Receipts from/(Payments to) depositories		28,011		64,417
Net sales of investments held by trustee		-		6,549
Net (purchases)/sales of State Treasury Commonwealth Investment Pool		(77,248)		(60,475)
Cash Provided By (Used In) Investing Activities		(49,237)		10,491
Increase (Decrease) In Cash And Cash Equivalents		78,886		(18,673)
Cash and Cash Equivalents, Beginning of Year		41,006		59,679
Cash and Cash Equivalents, End of Year	\$	119,892	\$	41,006

PENNSYLVANIA INFRASTRUCTURE INVESTMENT AUTHORITY STATEMENTS OF CASH FLOWS (CONTINUED) YEARS ENDED JUNE 30, 2015 AND 2014 (IN THOUSANDS)

	 2015	2014
Reconciliation of Operating Income to Net Cash Used In Operating Activities:		
Operating loss	\$ 12,983	\$ (19,312)
Adjustments to reconcile operating income to net cash	 · · · ·	
used in operating activities:		
Interest on bonds payable not considered operating		
activities	2,062	2,236
Provision for loan losses	4,319	12,948
Changes in operating assets and liabilities:		
Loan disbursements	(255,459)	(281,459)
Loan repayments	185,366	177,507
Accrued interest receivable	65	(299)
Due from Commonwealth of Pennsylvania (Net)	17,524	(15,329)
Due to/from federal government	1,058	(311)
Deferred outflow pension	(631)	-
Accounts payable	1,264	(1,756)
Accrued interest payable	-	(61)
Accrued compensated absences	60	42
Unearned revenue	-	(60)
Net pension liability	913	-
Other noncurrent liabilities	 178	 100
Total adjustments	(43,281)	(106,442)
Net Cash Used In Operating Activities	\$ (30,298)	\$ (125,754)
Supplemental Disclosure of Cash Flow Information:		
Interest paid during the year	\$ 33	\$ 124

NOTE 1: SUMMARY OF SIGNIFICANT ACCOUNTING POLICIES

A. Organization

The Pennsylvania Infrastructure Investment Authority ("PENNVEST") is an instrumentality of the Commonwealth of Pennsylvania ("Commonwealth") created by Act 16 of the General Assembly in March of 1988 (the PENNVEST Act). The purpose of PENNVEST is to finance long-term, low-interest loans for corporations, partnerships, sole proprietorships, non-profit organizations, authorities, and municipalities for repair, construction, reconstruction, rehabilitation, extension, and improvement of drinking water, storm water, and wastewater systems. PENNVEST's On-Lot Program provides funding for the improvement of septic systems. PENNVEST is funded through revenue bonds, federal grants, Commonwealth appropriations, Commonwealth general obligation bonds, and the use of recycled loan repayments.

A governing body consisting of thirteen members, the chairman of which is a Governor appointee, administers the operations of PENNVEST. Other members include cabinet secretaries, legislators, and local government leaders, as well as representatives of the engineering community and the drinking water and wastewater industries.

PENNVEST, which is a component unit of the Commonwealth reporting entity, is presented as an Enterprise Fund on the accrual basis of accounting. Criteria considered in making this determination include the Commonwealth's appointment of PENNVEST's Board and the Commonwealth's ability to impose its will on PENNVEST.

B. <u>Measurement Focus and Basis of Accounting</u>

PENNVEST's activities are accounted for on a cost of services or "capital maintenance" approach under the economic resources measurement focus. This means that all assets and all liabilities (whether current or noncurrent) associated with its activities are included on its statement of net position. The operating statements present increases (revenues) and decreases (expenses) in total net position.

PENNVEST utilizes the accrual basis of accounting wherein revenues are recognized in the period earned and expenses are recognized when they are incurred.

Operating revenues and expenses consist of those revenues and expenses that result from the ongoing principal operations of PENNVEST. Operating revenues consist primarily of interest on loans receivable, and federal and state grants given to program participants as grants or "principal forgiveness". Non-operating revenues and expenses consist of those revenues and expenses that are related to financing and investing types of activities and result from non-exchange transactions, such as investment income/loss.

When an expense is incurred for purposes for which there are both restricted and unrestricted resources available, it is PENNVEST's policy to apply those expenses to restricted resources to the extent that they are available and then to unrestricted resources.

NOTE 1: SUMMARY OF SIGNIFICANT ACCOUNTING POLICIES (CONTINUED)

B. Basis of Accounting (Continued)

The accounting and reporting policies of PENNVEST conform to the accounting rules prescribed by the Governmental Accounting Standards Board ("GASB").

C. Cash and Cash Equivalents

For purposes of the statement of cash flows, PENNVEST considers all highly liquid investments with an initial maturity of three months or less at the time of purchase to be cash equivalents.

D. Investments

Investments are stated at fair value based on quoted market values.

E. Capital Contributions

Capital contributions represent contributions from the Commonwealth of Pennsylvania and the federal government for the loan programs.

F. Allowance for Loan Losses

The allowance for loan losses is used to report possible future losses on loans outstanding. Loan losses and recoveries of previously charged-off loans are charged or credited directly to the allowance for loan losses. The provision for loan losses, which is charged to current operations, reflects the amount, which in management's judgment establishes an adequate allowance to report possible losses on loans. Management's judgment is based upon a continuing review of the loan portfolio, past collection experience, and current economic conditions. While management uses available information to recognize losses on loans, future adjustments to the allowance may be necessary based on changes in economic conditions.

G. Interest Income

Interest income on investment securities is recorded when earned. Interest income on loans is accrued based on methods that result in a constant yield when related to the principal amounts outstanding.

H. <u>Restricted Net Position</u>

Restricted net position represents net position that is restricted for revolving loans in the Federal Revolving Clean Water and Drinking Water Programs.

NOTE 1: SUMMARY OF SIGNIFICANT ACCOUNTING POLICIES (CONTINUED)

I. Use of Estimates

The preparation of financial statements in conformity with U.S. generally accepted accounting principles requires management to make estimates and assumptions that affect certain reported amounts and disclosures. Accordingly, actual results could differ from those estimates.

J. Deferred Outflows of Resources

The Statements of Net Position report a separate section for deferred outflows resources. This separate financial statement elements represent consumption of net position that applies to a future period(s) and so will not be recognized as an outflow of resources (expense) until then. The PENNVEST has one item that qualifies for reporting in this category: deferred outflows related to pensions.

K. Adoption of Governmental Accounting Standards Board Statements

PENNVEST adopted the provisions of GASB Statement No. 68, "Accounting and Financial Reporting for Pensions – an amendment of GASB Statement No. 27". It was not practical to determine the fiscal year 2015 beginning balance amounts of all deferred inflows of resources and all deferred outflows of resources related to pensions, except for contributions made subsequent to the measurement date. PENNVEST recorded the cumulative effect of applying this statement as a restatement of beginning net position as July 1, 2014 (the beginning of the current financial statement period). Net position as of July 1, 2014 was decreased by \$4,250, as a result of the adoption of this GASB Statement. Detailed information on the restatement can be found in Note 12.

PENNVEST adopted the provisions of GASB Statement No. 69, "*Government Combinations and Disposals of Government Operations*". The adoption of this statement had no effect on previously reported amounts.

PENNVEST adopted the provisions of GASB Statement No. 71, "*Pension Transition for Contributions Made Subsequent to the Measurement Date—an amendment of GASB Statement No. 68.* The adoption of this statement had no effect on previously reported amounts.

L. Pending Changes in Accounting Principles

In February 2015 the GASB issued a Statement No. 72, "*Fair Value Measurement and Application*". PENNVEST is required to adopt statement No. 72 for its fiscal year 2016 financial statements.

In June 2015 the GASB issued a Statement No. 73, "Accounting and Financial Reporting for Pensions and Related Assets that are not Within the Scope of GASB Statement 68, and Amendments to Certain Provisions of GASB Statements 67 and 68". PENNVEST is required to adopt statement No. 73 for its fiscal year 2017 financial statements.

In June 2015 the GASB issued a Statement No. 74, "*Financial Reporting for Postemployment Benefit Plans Other than Pension Plans*". PENNVEST is required to adopt statement No. 74 for its fiscal year 2017 financial statements.

SUMMARY OF SIGNIFICANT ACCOUNTING POLICIES (CONTINUED)

NOTE 1:

L. Pending Changes in Accounting Principles (Continued)

In June 2015 the GASB issued a Statement No. 75, "Accounting and Financial Reporting for Postemployment Benefits Other than Pensions". PENNVEST is required to adopt statement No. 75 for its fiscal year 2018 financial statements.

In June 2015 the GASB issued a Statement No. 76, "*The Hierarchy of Generally Accepted Accounting Principles for State and Local Governments*". PENNVEST is required to adopt statement No. 76 for its fiscal year 2016 financial statements.

In August 2015 the GASB issued a Statement No. 77, "*Tax Amendment Disclosures*". PENNVEST is required to adopt statement No. 77 for its fiscal year 2017 financial statements.

PENNVEST has not completed the various analyses required to estimate the financial statement impact of these new pronouncements.

NOTE 2: DEPOSIT AND INVESTMENT RISK

The trust indenture and the Commonwealth of Pennsylvania (the Commonwealth) fiscal code, as amended, authorizes PENNVEST to invest in obligations of the U.S. government and government-sponsored agencies and instrumentalities; certificates of deposits, fully insured or collateralized; certain commercial paper and repurchase agreements; highly rated bank promissory notes or investment funds or trusts; and "prudent man" investments as determined by PENNVEST's depository (i.e. Commonwealth Treasury Department).

The majority of PENNVEST's investments are invested in the Common Investment Pool of the Commonwealth which is managed by the Commonwealth's Treasury Department (the Treasury Department).

The deposit and investment policies of the Treasury Department are governed by Sections: 301, 301.1 and 505 of the Pennsylvania Fiscal Code (Act of 1929 P.L. 343), and Section 321.1 of the Pennsylvania Administrative Code (Act of 1929 P.L. 177. No. 175).

Treasury deposits must be held in insured depositories approved by the Board of Finance and Revenue and must be fully collateralized. The Fiscal Code grants the Treasury Department the authority to invest in any deposits and investments. This authority is subject, however, to the exercise of that degree of judgment and care under the circumstances then prevailing which persons of prudence, discretion and intelligence who are familiar with such matters exercise in the management of their own affairs not in regard to speculation but in regard to the permanent disposition of the funds considering the probable income to be derived therefrom as well as the probable safety of their capital. Treasury Department deposits and investments may include equity securities and mutual funds.

As of June 30, 2015, the Treasury Department manages the Commonwealth Investment Program (CIP). Treasury is required to exercise careful judgment in determining those investments that are appropriate for each Commonwealth fund based upon distinct investment criteria such as income needs, cash flow requirements, investment time horizons, and risk tolerance. All investments are made in accordance with the statutory authority described in the preceding paragraph. The CIP investment pool structure invests in both equity securities and fixed income securities to achieve the investment objectives of the funds of the Commonwealth Investment Program. Asset allocation targets among cash, equity securities, fixed income securities and alternative are established in order to meet these overall objectives.

NOTE 2:

2: DEPOSIT AND INVESTMENT RISK (CONTINUED)

Treasury has created two separate Pools within the Commonwealth Investment Program, each with its own distinct investment strategies, goals, and holdings that reflect the differing needs of Commonwealth funds for income, cash flows, and investment risk tolerance. A highly liquid vehicle, Pool 99, consists of short-term fixed income and cash and provides a high degree of liquidity and security but only modest returns. A less liquid vehicle, Pool 198, allows for investment in assets that offer potentially higher returns with commensurate risk.

As of June 30, 2015 and 2014, PENNVEST's investments, excluding securities lending balances (see below) held in the Commonwealth Investment Pool were \$1,101,622 and \$1,024,374 respectively.

As of June 30, 2015 and 2014, PENNVEST also had bank balances of cash and cash equivalents in the amount of \$119,028 and \$41,006 held by Bank of New York. These balances were uninsured and collateralized with securities held by the pledging financial institution's trust department or agent but not in the Authority's name.

Securities Lending Program

The Treasury Department provides a securities lending program in which the various investments under custody of the Treasury Department participate. A contract between the Treasury Department and its custodian, acting as a lending agent, provides that the custodian lends securities owned by the participants to independent brokers, dealers and banks, acting as borrowers in exchange for collateral.

Lending agreements between the custodian and the borrowers require that the custodian receive collateral from the borrowers in exchange for the securities lent. Securities lent consist of both domestic and foreign equity securities and U.S. Treasury and foreign debt obligations. For securities lent which are not denominated in United States dollars or whose primary trading market is located outside the United States, the fair value of the collateral received must be at least 105 percent of the fair value of the securities lent. For all other securities lent, the fair value of the collateral received must be at least 102 percent. Practically all collateral received consists of cash. A small portion of collateral received consists of letters of credit, United States Treasury, corporate and/or foreign debt obligations. Collateral is marked to market daily. Additional collateral from borrowers is required if the fair value of the collateral securities received unless the borrower defaults. Accordingly, neither collateral securities received from borrowers nor the related obligations to borrowers are reported.

To the extent collateral received consists of cash, the lending agent may use or invest the cash in accordance with reinvestment guidelines approved by the Treasury Department. Either the participant or the borrower may terminate lending agreements on demand. Lending agreements are typically of very short duration – usually overnight. Therefore, the duration of lending agreements do not generally match the maturities of the investments made with cash collateral. The resulting rate risk is mitigated by the lending agent's ability to reallocate lending agreements among program participants.

The program requires that the lending agent indemnify the Treasury Department for all claims, liabilities and costs resulting from the lending agent's negligence or intentional misconduct. During the fiscal year ended June 30, 2015, there were no failures by any borrower to return securities lent or pay distributions thereon. Also, there were no losses resulting from a lending agent or borrower default and there were no Treasury Department restrictions on the amounts of the loans that could be made.

NOTE 2: DEPOSIT AND INVESTMENT RISK (CONTINUED)

As of June 30, 2015 there was no Treasury Department or participant credit risk to the borrowers because the fair value of collateral received was not less than the fair value of the securities lent. As of June 30, 2015 and 2014, PENNVEST's portion of securities lending collateral within the Commonwealth Investment Pool was \$16,755 and \$22,904, respectively.

NOTE 3: LOANS RECEIVABLE

PENNVEST has loans outstanding throughout the Commonwealth. The nine largest loans amount to 10%, and 11%, respectively, of gross loans receivable at June 30, 2015 and 2014. The majority of loans are disbursed to municipal governments of the Commonwealth and are collateralized by a pledge of the general taxing powers of the municipal governments or the revenue stream generated by the municipal governments.

PENNVEST currently provides loans for projects which are expected to lead to an effective solution to problems experienced with the drinking water, wastewater treatment, or storm water systems. The term of loans is normally between 20 and 30 years. The minimum interest rate on a loan is 1%. Detailed guidelines are established in the PENNVEST Act for the maximum interest rate. The actual interest rates ranged from 1.000% to 4.186%, and 1.000% to 4.186% at June 30, 2015 and 2014, respectively.

At June 30, 2015 and 2014, PENNVEST had approved approximately \$549 and \$597 million, respectively, of loans that had not yet been disbursed. The monies needed to fund these loans will be generated from contributions by the federal government or the Commonwealth of Pennsylvania, revenue bonds, and principal repayments on existing loans.

Loans receivable at June 30 is as follows:

	2015	2014
Loans receivable, gross	\$ 2,571,937	\$ 2,501,858
Displayed as: Current portion Noncurrent portion	\$ 162,090 2,409,847	\$ 174,448 2,327,410
Total	\$ 2,571,937	\$ 2,501,858

NOTE 4: ALLOWANCE FOR LOAN LOSSES

Changes in allowance for loan losses during years ended June 30 is as follows:

	 2015	2014
Balance, beginning of year Provision for loan losses Charge-offs	\$ 49,183 4,319 (14)	\$ 36,235 12,948 -
Balance, end of year	\$ 53,488	\$ 49,183

Page 20

PENNSYLVANIA INFRASTRUCTURE INVESTMENT AUTHORITY NOTES TO FINANCIAL STATEMENTS (CONTINUED) YEARS ENDED JUNE 30, 2015 AND 2014 (IN THOUSANDS)

NOTE 5: SHORT-TERM OBLIGATIONS

In December 2010, PENNVEST issued the first series of short term obligations, to finance the issuance of loans to program participants. In October 2011 the first amendment was issued. These obligations are issued in the form of bonds, and bear interest, which is due upon maturity. During the fiscal year ended June 30, 2015 and 2014 PENNVEST issued thirty six and twenty two of these bonds in the aggregate principal amount of \$583,000 and \$205,800 and repaid thirty two and eighteen of these bonds in the aggregate principal amount of \$560,000 and \$164,800, respectively. Interest rates on these bonds ranged from .12% to .03% with no maturity being greater than 120 days. As of June 30, 2015 and 2014 \$74,000 and \$51,000 respectively, of these bonds remained outstanding.

In conjunction with the issuance of the aforementioned short-term obligations, PENNVEST entered into a Letter of Credit with the Bank of America, N.A. to provide a source of funds for payment of principal and interest on the short-term obligations. The maximum stated amount of the letter of credit at June 30, 2015 and 2014 was \$165,000 and \$165,000, respectively. During the year ended June 30, 2015 and 2014 PENNVEST drew \$560,000 and \$164,800 and made repayments of \$560,000 and \$164,800, respectively, on the Letter of Credit. At June 30, 2015 and 2014 there was no outstanding balance on the Letter of Credit.

PENNVEST issued Revenue Bonds Series 2015A on June 30, 2015. The proceeds will be used to payoff the outstanding balance (\$74,000) of the short-term obligations described above.

NOTE 6: REVENUE BONDS PAYABLE

Changes in revenue bonds payable for the fiscal years ended June 30, 2015 and 2014 are as follows:

Series	Beginning at July	•	Addit	ons	Rec	ductions	 g Balance at e 30, 2015		unts Due One Year
2005A Revenue Bonds 2015A Revenue Bonds Bond Premium	\$	1,575 - -	\$ 65, <u>8</u> ,	- 000 257	\$	1,575 - -	\$ - 65,000 8,257	\$	- 1,790 -
Total	\$	1,575	\$ 73,	257	\$	1,575	\$ 73,257	\$	1,790
Series	Beginning at July	,	Additi	ons	Rec	ductions	 g Balance at e 30, 2014	-	unts Due One Year
2005A Revenue Bonds	\$	3,870	\$	-	\$	2,295	\$ 1,575	\$	1,575
Total principal	\$	3,870	\$	-	\$	2,295	\$ 1,575	\$	1,575

NOTE 6: REVENUE BONDS PAYABLE (CONTINUED)

Information regarding revenue bonds issued issues is presented below:

Year of Issue			Purpose
2005A	\$	37,315	Advance refund the Series 1993 and 1994 Revenue Bonds, and pay debt issuance costs.
2015A	\$	65,000	Pay at maturity on July 1, 2015 the Series 2010A Commercial Paper Revenue Notes, and pay debt issuance costs.

Revenue Bonds payable as of June 30 are as follows:

Series	Maturity	Interest Rate	2015 Principal Balance	2014 Principal Balance
Series of 2015A Revenue Bonds Series of 2005A Revenue Bonds	2016 through 2035 2006 through 2015	3.38% to 5.00% 4.25% to 5.00%	\$ 65,000	\$- 1,575
Total Principal Add: Unamortized bond premium Less: Current portion			65,000 8,257 (1,790)	1,575 - (1,575)
Noncurrent			\$ 71,467	<u>\$-</u>

A summary of debt service requirements (payable semi-annually on November 15 and May 15) at June 30, 2015 are as follows:

Fiscal Year Ending	P	rincipal	<u> </u>	nterest	 Total
2016	\$	1,790	\$	2,633	\$ 4,423
2017		2,130		2,920	5,050
2018		2,240		2,813	5,053
2019		2,350		2,701	5,051
2020		2,470		2,584	5,054
2021-2025		14,315		10,941	25,256
2026-2030		17,915		7,002	24,917
2031-2035		21,790		2,723	24,513
	\$	65,000	\$	34,317	\$ 99,317

NOTE 6: BONDS PAYABLE (CONTINUED)

Under the terms of the debt issues described above, PENNVEST is required to maintain certain balances in restricted trust accounts, make timely payments to the trustee accounts, and pledge loans that provide cash flow necessary to service the debt.

In December 2005, PENNVEST issued Revenue Refunding Bonds Series 2005A in the amount of \$37,315. The proceeds of the bonds were used to advance refund the outstanding Series 1993 Revenue Bonds and Series 1994 Revenue Bonds, to fund a debt service reserve fund for the Revenue Refunding Bonds Series 2005A, and for the payment of costs incurred by PENNVEST to issue the bonds.

The advance refunding resulted in the recognition of an accounting loss of \$1,918 for the year ended June 30, 2006. PENNVEST in effect reduced its aggregate debt service payments by \$3,298 over the subsequent 10 year period and obtained an economic gain (difference between the present values of the old and new debt service payments) of \$1,795.

In December 2005, PENNVEST defeased the Series of 1993 and Series of 1994 Revenue Bonds by placing proceeds of the Series of 2005A Revenue Bonds into an irrevocable trust to provide for all future debt service payments on the old bonds. Accordingly, the trust account assets and the liability for the defeased bonds are not included in the financial statements. At June 30, 2015 and 2014 the amount of defeased debt outstanding was \$- and \$2,630, respectively.

In June 2015, PENNVEST issued Revenue Bonds Series 2015A in the amount of \$65,000. The Bonds were issued at a premium of \$8,257. The proceeds of the bonds will be used to pay at maturity on July 1, 2015 the aggregate principal amount of PENNVEST's Tax-Exempt Commercial Paper Revenue Notes, Series 2010A, plus accrued interest, and pay the costs of issuing the 2015 Bonds.

NOTE 7: DUE TO THE COMMONWEALTH OF PENNSYLVANIA

In April 2013, a Commonwealth of Pennsylvania bond issue was closed in which \$90,000 of bonds was issued for PENNVEST loans under the 1992 Referendums. Net proceeds from the bonds were \$102,677, including a premium of \$12,677. The net proceeds received by PENNVEST will be repaid quarterly on January 1, April 1, July 1, and October 1, to the Commonwealth over a 20 year term and a 1% interest rate.

In October 2011, a Commonwealth of Pennsylvania bond issue was closed in which \$46,000 of bonds was issued for PENNVEST loans under the 1992 Referendums. Net proceeds from the bonds were \$51,826, including a premium of \$5,826. The net proceeds received by PENNVEST will be repaid quarterly on February 1, May 1, August 1, and November 1 to the Commonwealth over a 20 year term and a 1% interest rate.

In June 2007, a Commonwealth of Pennsylvania bond issue was closed in which \$15,000 of bonds was issued for PENNVEST loans under the 1992 Referendums. Net proceeds from the bonds were \$14,764, including a discount of \$196 and underwriters insurance costs of \$40. The net proceeds received by PENNVEST will be repaid semi-annually on May 1 and November 1 to the Commonwealth over a 20 year term and a 1% interest rate.

In December 2006, a Commonwealth of Pennsylvania bond issue was closed in which \$50,000 of bonds was issued for PENNVEST loans under the 1992 Referendums. Net proceeds from the bonds were \$52,877, including a premium of \$2,937 and underwriters insurance costs of \$60. The net proceeds received by PENNVEST will be repaid quarterly on February 1, May 1, August 1 and November 1 to the Commonwealth over a 20 year term and a 1% interest rate.

NOTE 7:

DUE TO THE COMMONWEALTH OF PENNSYLVANIA (CONTINUED)

In December 2005, a Commonwealth of Pennsylvania bond issue was closed in which \$50,000 of bonds was issued for PENNVEST loans under the 1988 and 1992 Referendums. Net proceeds from the bonds were \$53,334, including a premium of \$3,413 and underwriters insurance costs of \$79. Of the net proceeds received by PENNVEST, \$24,727 was a contribution of capital that does not have to be repaid and \$28,607 must be repaid quarterly on February 1, May 1, August 1 and November 1 to the Commonwealth over a 20 year term and a 1% interest rate.

A summary of the required payments at June 30, 2015 are as follows:

Fiscal Year						
Ending	F	Principal Interest		Total		
2016	\$	14,120	\$	1,967	\$	16,087
2017		12,006		1,847		13,853
2018		12,126		1,727		13,853
2019		12,248		1,605		13,853
2020		12,371		1,482		13,853
2021-2025		63,741		5,523		69,264
2026-2030		51,597		2,466		54,063
2031-2034		25,141	431		25,572	
	\$	203,350	\$	17,048	\$	220,398

NOTE 8: CAPITAL CONTRIBUTIONS

The Commonwealth of Pennsylvania has authorized the issuance of \$1.43 billion of general obligation bonds and appropriated the proceeds to PENNVEST for the improvement of water and sewer systems in the Commonwealth. Proceeds include \$230,256 approved by the electorate in 1981, \$300,000 approved by the electorate in 1988, \$350,000 approved by the electorate in 1992, \$150,000 under the provisions of PL343 No. 176 as authorized by the PENNVEST Act of 1988, and \$400,000 approved by the electorate in 2008. PENNVEST is authorized to utilize the proceeds for loans to borrowers. All but \$300,000 of the proceeds is considered to be revolving, as such, the principal and interest received on the loans are not required to be repaid to the Commonwealth. The balance of the proceeds, also used for loans to borrowers, ultimately received from the bond issues will require repayment as described in Note 7.

The Commonwealth has cumulatively issued \$1,040,000 in general obligation bonds as of June 30, 2015 and has used the proceeds of the issuances to contribute funds to PENNVEST. PENNVEST is not required to repay the funds to the Commonwealth. The proceeds received from borrowers as repayment on the loans can be utilized by PENNVEST to make new loans.

NOTE 8:

CAPITAL CONTRIBUTIONS (CONTINUED)

PENNVEST has also received approval for \$1,371,380 and \$515,665 in Federal loan funds for water pollution control and drinking water, respectively, at June 30, 2015. Of the \$1,371,380 and \$515,665 approved, \$1,371,380 and \$510,886, respectively, have been received as of June 30, 2015. For the period July 1, 2015 through June 30, 2016, \$55,539 and \$32,038 of Federal funds were received for water pollution control and drinking water, respectively. The State match for these programs for the period July 1, 2014 through June 30, 2015, was \$11,108 and \$5,656, respectively. These funds have or will be utilized to make loans and the proceeds from repayments can be utilized to make new loans in the future.

The required State match for the disbursed Federal loan funds for water pollution control and drinking water at June 30, 2015, was \$274,276 and \$102,177, respectively. As of June 30, 2015, \$278,097 and \$107,049 was the cumulative State match on disbursed loans for water pollution control and drinking water, respectively. All state match must be funded by the end of the award period.

In addition to the federal loan funds described above PENNVEST has also received approval for \$176,913 and \$44,006 of ARRA federal funding for the water pollution and drinking water, respectively, at June 30, 2015. Of the \$176,913 and \$44,006 approved, \$176,913 and \$44,006, respectively, have been received as of June 30, 2015. Of these amounts cumulatively received \$19,532 and \$13,827 will be utilized to make loans for the water pollution and drinking water programs, respectively, and the proceeds from repayments can be utilized to make new loans in the future. The remaining balance of ARRA federal funding received cumulatively of \$157,381 and \$30,179 for the water pollution and drinking water programs, respectively, were given to participants in the loan programs as "principal forgiveness" and are reported as operating revenues/expenses.

PENNVEST has been authorized by the PENNVEST Act to make grants to participants in the loan programs, if deemed necessary, to financially assist the community. As of June 30, 2015, PENNVEST has authorized grant commitments of \$127,247 remaining.

Current year capital contributions were \$78,771. State and federal funded grants and principle forgiveness to program participants of \$47,246 are reported as operating expenses.

NOTE 9: RELATED PARTY TRANSACTIONS

PENNVEST contracts for services necessary to carry out its operations from various Commonwealth of Pennsylvania departments and agencies. PENNVEST paid the following departments and agencies for accounting services and loan project technical assistance during the fiscal year ended June 30:

	2015			2014	
Office of Comptroller Operations Department of Environmental Protection	\$	220 1.225	\$	214 1.349	

NOTE 10: LITIGATION

PENNVEST is involved in various claims and legal actions arising in the ordinary course of business. In the opinion of management, the ultimate disposition of these matters will not have a material adverse effect on PENNVEST's financial position.

NOTE 11: RETIREMENT BENEFITS

General Information about the Pension Plan

Plan Description

Substantially all employees of PENNVEST participate in the Pennsylvania State Employees' Retirement System (SERS), a cost-sharing multiple-employer defined benefit pension plan established by the Commonwealth to provide pension benefits for employees of state government and certain independent agencies. Membership in SERS is mandatory for most PENNVEST (and other state) employees. Article II of the Commonwealth's constitution assigns the authority to establish and amend the benefit provision of the plan to the General Assembly. SERS issues a publicly available financial report that can be obtained at www.sers.pa.gov.

Benefits Provided

SERS provides retirement, death, and disability benefits. Member retirement benefits are determined by taking years of credited service, multiplied by final average salary, multiplied by 2%, multiplied by class of service multiplier. PENNVEST employees participate in one of the following class of service categories: Class A, Class AA, Class A-3 or Class A-4. According to the State Employees' Retirement Code (SERC), all obligations of SERS will be assumed by the Commonwealth should SERS terminate.

Contributions

Section 5507 of the SERC (71 Pa. C.S. §5507) requires the Commonwealth and other employers whose employees are SERS members to make contributions to the fund on behalf of all active members and annuitants necessary to fund the liabilities and provide the annuity reserves required to pay benefits. SERS funding policy, as set by the board, provides for periodic active member contributions at statutory rates. The SERS funding policy also provides for periodic employer contributions at actuarially determined rates based on SERS funding valuation, expressed as a percentage of annual retirement covered payroll, such that they, along with employee contributions and an actuarially determined rate of investment return, are adequate to accumulate assets to pay benefits when due. However, Act 2010-120 imposes rate increase collars (limits on annual rate increases) on employer contributions. The collar for Commonwealth fiscal year 13/14 was 4.5% and will remain at that rate until no longer needed.

Contributions to the pension plan from PENNVEST were \$448 for the fiscal year ended June 30, 2015.

NOTE 11: RETIREMENT BENEFITS (CONTINUED)

Pension Liabilities, Pension Expense, and Deferred Outflows of Resources Related to Pensions

At June 30, 2015, PENNVEST reported a liability of \$5,163 for its proportionate share of the net pension liability. The net pension liability was measured as of December 31, 2014, and the total pension liability used to calculate the net pension liability was determined by an actuarial valuation as of that date. PENNVEST's proportion of the net pension liability was based on a projection of the PENNVEST's long-term share of contributions to the pension plan relative to the projected contributions of all participating agencies, actuarially determined. At December 31, 2014, PENNVEST's proportion was .035%, which was an increase of .002% from its proportion measured as of December 31, 2013.

For the fiscal year ended June 30, 2015, PENNVEST recognized pension expense of \$671. At June 30, 2015, PENNVEST reported deferred outflows of resources and deferred inflows of resources related to pensions from the following sources:

	Deferred Outflows of Resources
	(in Thousands)
Differences between expected and actual experience	\$ 28
Net difference between projected and actual investment earnings on pension plan	
investments	149
Changes in proportion PENNVEST contributions subsequent to	258
measurement date	196
	\$ 631

The \$196 reported as deferred outflows of resources related to pension resulting from PENNVEST contributions subsequent to the measurement date will be recognized as a reduction of the net pension liability in the year ended June 30, 2016. Other amounts reported as deferred outflows of resources related to pensions will be recognized in pension expense as follows:

Year ended June 30:	(in Thousands)
2016	\$ 100
2017	100
2018	99
2019	99
2020	37

NOTE 11: RETIREMENT BENEFITS (CONTINUED)

Actuarial assumptions

The following methods and assumptions were used in the December 31, 2014 and 2013 actuarial valuations. These methods and assumptions were applied to all periods included in the measurement:

Investment rate of return Projected salary increases	7.50% net of expenses including inflation average of 6.10% with range of 4.3% - 11.05% including inflation		
Inflation Mortality rate	2.75% projected RP-2000 Mortality Tables adjusted for actual		
Cost of living adjustments (COLA)	plan experience and future improvement ad hoc and are not considered to be substantively automatic		

Some of the methods and assumptions mentioned above are based on the 17th *Investigation of Actuarial Experience*, which was published in January 2011, and analyzed experience from 2006 through 2010. The Commonwealth's actuary made recommendations with respect to the actuarial assumptions and methods based on their analysis.

The long-term expected real rate of return on pension plan investments is determined using a building-block method in which best-estimate ranges of expected future real rates of return (expected returns, net of pension plan investment expense and inflation) are developed for each major asset class. These ranges are combined to produce the long-term expected rate of return by weighting the expected future real rates of return by the target asset allocation percentage and by adding expected inflation. The target allocation and best estimates of arithmetic real rates of return for each major asset class included in the pension plan's target asset allocation as of December 31, 2014 are summarized in the following table:

Asset Class	Target Allocation	Long-term Expected Rate of Return
Alternative Investments	15.00%	8.50%
Global Public Equity	40.00%	5.40%
Real Assets	17.00%	4.95%
Diversifying Assets	10.00%	5.00%
Fixed Income	15.00%	1.50%
Liquidity Reserve	3.00%	0.00%
Total	100.00%	

Discount Rate

The discount rate used to measure the total pension liability was 7.50%. The projection of cash flows used to determine the discount rate assumed that employee contributions will be made at the rates applicable for each member and that employer contributions will be made based on rates determined by the actuary. Based on the assumptions, SERS fiduciary net position was projected to be available to make all projected future benefit payments of current active and non-active SERS members. Therefore, the long-term expected rate of return on SERS investments was applied to all periods of projected benefit payments to determine the total pension liability.

NOTE 11: RETIREMENT BENEFITS (CONTINUED)

Sensitivity of PENNVEST's proportionate share of the net pension liability to change in the discount rate

The following schedule presents PENNVEST's proportionate share of the 2014 and 2013 net pension liability calculated using the discount rate of 7.50%. It also shows what PENNVEST's proportionate share of the net pension liability would be if it were calculated using a discount rate that is one percentage point lower or one percentage point higher than the current rate:

	1% Decrease 6.50%	Current discount rate 7.50% (in Thousands)	1% Increase 8.50%
PENNVEST's share of the net pension liability as of the		(in mousands)	
12/31/14 measurement date PENNVEST's share of the net pension liability as of the	\$ 6,608	\$ 5,163	\$ 3,920
12/31/13 measurement date	5,754	4,433	3,298

Beginning net position for fiscal year 2015 was restated as discussed in Note 12.

Pension plan fiduciary net position

Detailed information about the pension plan's fiduciary net position is available in the separately issued SERS financial report.

NOTE 12: RESTATEMENT

PENNVEST recorded the cumulative effect of applying the provisions of GASB Statement No. 68 as a restatement of beginning net position as of July 1, 2014 (the beginning of the current financial statement period), as it was not practical to restate fiscal year 2014. Net position as of July 1, 2014 was decreased by \$4,250. The effect on beginning balances for fiscal year 2015 is as follows:

Description	as Pr	30, 2014 eviously corted	Res	statement	y 1, 2014 as Restated
Deferred outflows of resources from pensions Net Pension Liability (GASB 68) Net position	\$	- - ,287,029	\$	183 (4,433) (4,250)	\$ 183 (4,433) 3,282,779

REQUIRED SUPPLEMENTARY INFORMATION

PENNSYLVANIA INFRASTRUCTURE INVESTMENT AUTHORITY SCHEDULE OF PENNVEST'S PROPORTIONATE SHARE OF THE NET PENSION LIABILITY PENNSYLVANIA STATE EMPLOYEES' RETIREMENT SYSTEM LAST 10 FISCAL YEARS* (IN THOUSANDS)

		2015
PENNVEST's proportion of the net pension liability	3.4	74765%
PENNVEST's proportionate share of the net pension liability	\$	5,163
PENNVEST's covered-empoyee payroll	\$	2,072
PENNVEST's proportionate share of the net pension liability as a percentage of its covered-employee payroll		249.18%
Plan fiduciary net position as a percentage of the total pension liability		64.80%

* The amounts presented for the fiscal year were determined as of the calendar year-end (12/31) that occurred within the fiscal year. PENNVEST adopted GASB 68 on a prospective basis in fiscal year 2015; therefore only on year is presented in the above schedule.

Page 30

PENNSYLVANIA INFRASTRUCTURE INVESTMENT AUTHORITY SCHEDULE OF PENNVEST'S CONTRIBUTIONS PENNSYLVANIA STATE EMPLOYEES' RETIREMENT SYSTEM LAST 10 FISCAL YEARS* (IN THOUSANDS)

	 2015
Contractually required contribution	\$ 448
Contributions in relation to the contractually required contribution	 (448)
Contribution deficiency (excess)	\$ -
PENNVEST's covered-employee payroll	\$ 2,072
Contributions as a percentage of covered-employee payroll	21.62%

* PENNVEST adopted GASB 68 on a prospective basis in fiscal year 2015; therefore only on year is presented in the above schedule.

OTHER SUPPLEMENTAL INFORMATION

PENNSYLVANIA INFRASTRUCTURE INVESTMENT AUTHORITY NOTES TO FUND SCHEDULES YEARS ENDED JUNE 30, 2015 AND 2014 (IN THOUSANDS)

NOTE 1: GENERAL

The accompanying schedules present the activity for two of the five funds maintained by PENNVEST: the Federal Clean Water State Revolving Loan Fund which accounts for the financial activity resulting from capitalization grants received from the federal government under the State Revolving Loan Funds Program; and the Federal Drinking Water State Revolving Loan Fund which accounts for the financial activity resulting from grants received from the federal government under the State Revolving Loan Fund which accounts for the financial activity resulting from grants received from the federal government under the State Revolving Loan Fund Program. The activity resulting from the Commonwealth of Pennsylvania capital contributed to PENNVEST, and the 2010 and 1990 trust funds have not been presented in the schedules except for the transactions with these two funds. The schedules have been presented to comply with contractual arrangements with the funding sources.

NOTE 2: BASIS OF ACCOUNTING

The accompanying schedules are presented using the accrual basis of accounting, which is described in Note 1 of PENNVEST's financial statements.

NOTE 3: TRANSFER OF LOANS BETWEEN FUNDS

When PENNVEST transfers a loan receivable between the funds identified above, the loan transfer is recorded in contributed capital and the provision for credit losses related to the transferred loans is reflected as an adjustment to net position.

NOTE 4: ALLOWANCE FOR LOAN LOSSES

The allowance for loan losses was \$34,835 and \$4,727 for the Federal Clean Water State Revolving Loan Fund, and the Federal Drinking Water State Loan Fund, respectively at June 30, 2015 and \$30,792, and \$4,537, respectively at June 30, 2014.

NOTE 5: COMMITMENTS & CONTINGENT LIABILITIES

At June 30, 2015, PENNVEST had approved approximately \$300,568 and \$116,935, respectively, of Federal Clean Water and Federal Drinking Water loans that had not yet been disbursed. The monies needed to fund these loans will be generated from contributions by the federal government or the Commonwealth of Pennsylvania, revenue bonds, and principal repayments on existing loans.

Amounts received or receivable from grant agencies are subject to audit and adjustments by grantor agencies, principally the federal governments. Any disallowed claims, including amounts already collected, may constitute a liability of the applicable funds. The amount, if any, of expenses that may be disallowed by the grantor cannot be determined at this time, although PENNVEST expects such amounts, if any, to be immaterial.

PENNSYLVANIA INFRASTRUCTURE INVESTMENT AUTHORITY FEDERAL CLEAN WATER STATE REVOLVING LOAN FUND SCHEDULES OF NET POSITION YEARS ENDED JUNE 30, 2015 AND 2014 (IN THOUSANDS)

	 2015	 2014
ASSETS Restricted investment - securities lending collateral Investments	\$ 9,663 619,372	\$ 14,401 584,211
Loans receivable, gross Allowance for loan losses Accrued interest receivable Due from the Commonwealth of Pennsylvania	 1,362,502 (34,835) 1,778 57	 1,305,663 (30,792) 1,638 <u>60</u>
Total Assets	\$ 1,958,537	\$ 1,875,181
LIABILITIES Accounts payable Due to the Commonwealth of Pennsylvania Unearned Revenue Securities lending obligations	\$ 23 204 - 9,663	\$ 511 66 - 14,379
Total Liabilities	\$ 9,890	\$ 14,956
NET POSITION Restricted for federal clean water revolving loan fund	\$ 1,948,647	\$ 1,860,225

PENNSYLVANIA INFRASTRUCTURE INVESTMENT AUTHORITY FEDERAL CLEAN WATER STATE REVOLVING LOAN FUND SCHEDULES OF REVENUES, EXPENSES, AND CHANGES IN NET POSITION YEARS ENDED JUNE 30, 2015 AND 2014 (IN THOUSANDS)

	2015		2014	
Operating Revenues Interest on loans receivable Other federal grants Other	\$	17,594 682 22	\$	18,354 2,275 181
Operating Revenues Before Provision for Loan Loss		18,298		20,810
Provision for loan losses		4,058		9,609
Net Operating Revenues		14,240		11,201
Operating Expenses Administration Other state and federal "principal forgiveness" to program participants		2,907 6,726		3,634 8,215
Total Operating Expenses		9,633		11,849
Operating Income/(Loss)		4,607		(648)
Nonoperating Revenues Investment income Total Nonoperating Revenue Income before Capital Contributions		17,601 17,601 22,208		38,050 38,050 37,402
Capital contributions: ARRA federal Other federal and state		- 66,214		911 61,164
Total Capital Contributions		66,214		62,075
Increase In Net Position		88,422		99,477
Net Position - Beginning of Year		1,860,225		1,760,748
Net Position - End of Year	\$	1,948,647	\$	1,860,225

PENNSYLVANIA INFRASTRUCTURE INVESTMENT AUTHORITY FEDERAL CLEAN WATER STATE REVOLVING LOAN FUND SCHEDULES OF CASH FLOWS YEARS ENDED JUNE 30, 2015 AND 2014 (IN THOUSANDS)

		2015		2014
Cash Elowa From Operating Activities				
Cash Flows From Operating Activities: Loan receipts from borrowers	\$	117,986	\$	104,524
Loan disbursements to borrowers	Ψ	(157,386)	Ψ	(145,645)
Cash paid to vendors		(3,254)		(3,221)
Other State and Federal "principal forgiveness" to program participants		(6,726)		(8,275)
Other receipts		(0,720) 22		(0,273)
Other federal grant receipts		682		2,281
Other rederal grant receipts		002		2,201
Net Cash Provided by/(Used In) Operating Activities		(48,676)		(50,180)
Cash Flows From Capital Financing Activities:				
ARRA federal grants received		-		911
Other federal and state grants received		66,214		61,164
Cash Provided By Capital Financing Activities		66,214		62,075
Cash Flows from Investing Activities:				
Receipts from/(Payments to) depositories		17,623		38,039
Net (purchases)/sales of State Treasury Common Investment Pool		(35,161)		(49,934)
Not (parenases)/sales of state measury common investment room		(00,101)		(+0,00+)
Cash Provided By (Used) In Investing Activities		(17,538)		(11,895)
Increase In Cash And Cash Equivalents		-		-
Cash and Cash Equivalents, Beginning of Year				
Cash and Cash Equivalents, End of Year	\$	-	\$	-
Reconciliation of Operating Income to Net Cash Provided by/(Used in)				
Operating Activities:				
Operating income/(loss)	\$	4,607	\$	(648)
Adjustments to reconcile operating income to net cash				
used in operating activities:				
Loan disbursements		(157,386)		(145,645)
Loan repayments		100,532		86,797
Provision for loan losses		4,058		9,609
Accrued interest		(140)		(627)
Due from the Commonwealth of Pennsylvania (Net)		141		(25)
Due from the federal government		-		6
Unearned revenue		-		(60)
Accounts payable and accrued liabilities		(488)		413
Total adjustments		(53,283)		(49,532)
Net Cash Provided By/(Used In) Operating Activities	\$	(48,676)	\$	(50,180)

PENNSYLVANIA INFRASTRUCTURE INVESTMENT AUTHORITY FEDERAL DRINKING WATER STATE REVOLVING LOAN FUND SCHEDULES OF NET POSITION JUNE 30, 2015 AND 2014 (IN THOUSANDS)

	2015		 2014
ASSETS			
Restricted investment - securities lending collateral	\$	2,577	\$ 3,152
Investments		169,441	155,554
Loans receivable, gross		470,053	451,610
Allowance for loan losses		(4,727)	(4,537)
Accrued interest receivable		680	909
Due from federal government		1,175	 2,234
Total Assets	\$	639,199	\$ 608,922
LIABILITIES			
Accounts payable	\$	5	\$ 23
Vouchers payable		1,731	1,806
Securities lending obligations		2,577	 3,148
Total Liabilities	\$	4,313	\$ 4,977
NET POSITION			
Restricted for federal drinking water revolving loan fund	\$	634,886	\$ 603,945

PENNSYLVANIA INFRASTRUCTURE INVESTMENT AUTHORITY FEDERAL DRINKING WATER STATE REVOLVING LOAN FUND SCHEDULES OF REVENUES, EXPENSES, AND CHANGES IN NET POSITION YEARS ENDED JUNE 30, 2015 AND 2014 (IN THOUSANDS)

	 2015	 2014
Operating Revenues Interest on loans receivable ARRA federal grants Other federal grants	\$ 7,739 - 8,164	\$ 7,912 234 10,546
Operating Revenues Before Provision for Loan Loss	 15,903	 18,692
Provision for loan losses	 190	 441
Net Operating Revenues	 15,713	 18,251
Operating Expenses Administration Other state and federal "principal forgiveness" to program participants	 8,307 9,000	 10,136 7,750
Total Operating Expenses	 17,307	 17,886
Operating Income	 (1,594)	 365
Nonoperating Revenues (Expenses) Investment income Total Nonoperating Revenues Income before Capital Contributions	 3,839 3,839 2,245	 9,585 9,585 9,950
Capital contributions: Other federal and state	 28,696	 22,386
Total Capital Contributions	 28,696	 22,386
Increase In Net Position	30,941	32,336
Net Position - Beginning of Year	 603,945	 571,609
Net Position - End of Year	\$ 634,886	\$ 603,945

PENNSYLVANIA INFRASTRUCTURE INVESTMENT AUTHORITY FEDERAL DRINKING WATER STATE REVOLVING LOAN FUND SCHEDULES OF CASH FLOWS YEARS ENDED JUNE 30, 2015 AND 2014 (IN THOUSANDS)

		2015	2014	
Cash Flows From Operating Activities: Loan receipts from borrowers Loan disbursements to borrowers Cash paid to vendors ARRA "principal forgiveness" to program participants Other state and federal "principal forgiveness" to program ARRA federal grant receipts Other federal grant receipts	\$	42,927 (53,402) (8,400) - (9,000) - 9,223	\$	43,743 (61,513) (8,381) (234) (7,516) 234 10,235
Net Cash Used In Operating Activities		(18,652)		(23,432)
Cash Flows From Capital Financing Activities: Other federal and state grants received		28,696		22,386
Cash Provided By Capital Financing Activities		28,696		22,386
Cash Flows From Investing Activities: Receipts from/(Payments to) depositories Net (purchases)/sales of State Treasury Common Investment Pool Cash Used In Investing Activities		3,843 (13,887) (10,044)		9,583 (8,537) 1,046
u u u u u u u u u u u u u u u u u u u		(10,011)		.,
Increase In Cash And Cash Equivalents		-		-
Cash and Cash Equivalents, Beginning of Year		-		-
Cash and Cash Equivalents, End of Year	\$	-	\$	-
Reconciliation of Operating Income to Net Cash Used In Operating Activities: Operating income	\$	(1,594)	\$	365
Adjustments to reconcile operating income to net cash used in operating activities: Loan disbursements	Ψ	(53,402)	Ψ	(61,513)
Loan repayments		34,959		36,145
Provision for loan losses		190		441
Interest receivable on loans		229		(314)
Due to/from the federal government		1,059		(311)
Accounts payable and accrued liabilities		(93)		1,755
Total adjustments	¢	(17,058)	¢	(23,797)
Net Cash Used In Operating Activities	\$	(18,652)	\$	(23,432)

PENNSYLVANIA INFRASTRUCTURE INVESTMENT AUTHORITY SCHEDULES OF DELINQUENT LOANS CLEAN WATER PROGRAM ON-LOT LOANS FEDERAL CLEAN WATER PROGRAM (UNAUDITED)

June 30, 2015

Federal Clean Water Program On-Lot Loans

Loan Number	nquent iount	jinal Loan alance	 Balance at 30, 2014
823500	\$ 73	\$ 11,470	\$ 67
2012029	89	7,036	1,386
1839422	197	19,900	13,695
1498955	96	19,414	12,034
2743342	106	21,501	20,059
2807154	91	14,443	13,235
959460	74	 11,752	359
	\$ 726	\$ 105,516	\$ 60,835

June 30, 2014

Federal Clean Water Program On-Lot Loans

Loan Number	inquent mount	ginal Loan Balance	 Balance at e 30, 2014
823500 2316008 1151109 1439868	\$ 145 482 94 130	\$ 11,470 17,839 11,248 25,000	\$ 356 14,879 431 21,323
	\$ 851	\$ 65,557	\$ 36,989

Zelenkofske Axelrod LLC

INDEPENDENT AUDITORS' REPORT ON INTERNAL CONTROL OVER FINANCIAL REPORTING AND ON COMPLIANCE AND OTHER MATTERS BASED ON AN AUDIT OF FINANCIAL STATEMENTS PERFORMED IN ACCORDANCE WITH *GOVERNMENT AUDITING STANDARDS*

Board of Directors

Pennsylvania Infrastructure Investment Authority

We have audited, in accordance with the auditing standards generally accepted in the United States of America and the standards applicable to financial audits contained in *Government Auditing Standards* issued by the Comptroller General of the United States, the financial statements of the Pennsylvania Infrastructure Investment Authority ("PENNVEST"), a component unit of the Commonwealth of Pennsylvania as of and for the year ended June 30, 2015, and the related notes to the financial statements, which collectively comprise PENNVEST's basic financial statements, and have issued our report thereon dated October 27, 2015.

Internal Control Over Financial Reporting

In planning and performing our audit of the financial statements, we considered PENNVEST's internal control over financial reporting (internal control) to determine the audit procedures that are appropriate in the circumstances for the purpose of expressing our opinion on the financial statements, but not for the purpose of expressing an opinion on the effectiveness of PENNVEST's internal control. Accordingly, we do not express an opinion on the effectiveness of PENNVEST's internal control.

A *deficiency in internal control* exists when the design or operation of a control does not allow management or employees, in the normal course of performing their assigned functions, to prevent, or detect and correct, misstatements on a timely basis. A *material weakness* is a deficiency, or a combination of deficiencies, in internal control, such that there is a reasonable possibility that a material misstatement of the entity's financial statements will not be prevented, or detected and corrected on a timely basis. A *significant deficiency* is a deficiency, or a combination of deficiencies, in internal control such that there is a reasonable possibility that a material misstatement of the entity's financial statements will not be prevented, or detected and corrected on a timely basis. A *significant deficiency* is a deficiency, or a combination of deficiencies, in internal control that is less severe than a material weakness, yet important enough to merit attention by those charged with governance.

Our consideration of internal control was for the limited purpose described in the first paragraph of this section and was not designed to identify all deficiencies in internal control that might be material weaknesses or, significant deficiencies. Given these limitations, during our audit we did not identify any deficiencies in internal control that we consider to be material weaknesses. However, material weaknesses may exist that have not been identified.

Compliance and Other Matters

As part of obtaining reasonable assurance about whether PENNVEST's financial statements are free from material misstatement, we performed tests of its compliance with certain provisions of laws, regulations, contracts, and grant agreements, noncompliance with which could have a direct and material effect on the determination of financial statement amounts. However, providing an opinion on compliance with those provisions was not an objective of our audit, and accordingly, we do not express such an opinion. The results of our tests disclosed no instances of noncompliance or other matters that are required to be reported under *Government Auditing Standards*.

Harrisburg	Philadelphia	Pittsburgh	Greensburg
330 Sir Thomas Court, Suite 100	2370 York Road, Suite A-5	3800 McKnight E. Drive, Suite 3805	210 Tollgate Hill Road
Harrisburg, PA 17109	Jamison, Pa 18929	Pittsburgh, PA 15237	Greensburg, PA 15601
717.561.9200 Fax 717.561.9202	215.918.2277 Fax 215.918.2302	412.367.7102 Fax 412.367.7103	724.834.2151 Fax 724.834.5969

Zelenkofske Axelrod LLC

Purpose of this Report

The purpose of this report is solely to describe the scope of our testing of internal control and compliance and the results of that testing, and not to provide an opinion on the effectiveness of the entity's internal control or on compliance. This report is an integral part of an audit performed in accordance with *Government Auditing Standards* in considering the entity's internal control and compliance. Accordingly, this communication is not suitable for any other purpose.

Lebenhopste apeline LLC

ZELENKOFSKE AXELROD LLC

Harrisburg, Pennsylvania October 27, 2015



PENNSYLVANIA INFRASTRUCTURE INVESTMENT AUTHORITY

Pennsylvania Infrastructure Investment Authority 22 South Third Street Harrisburg, Pennsylvania 17101 www.pennvest.state.pa.us