



## Table of Contents

## PAGE

- 1 Statement from the Chair
- 2 Board of Directors and Staff
- 3 Fiscal Year 2013/2014 Program Highlights
- 3 Programmatic Accomplishments
- 6 Benefits Created by PENNVEST Funding
- 8 Administrative Improvements
- 8 Staff Professional Activities
- 10 Projects Funded: 1988–2014 (by County)
- 61 Independent Auditors' Report

# Governor Tom Corbett



## Statement from the Chair

s to PENNVEST continuing to **A** build on its performance from past fiscal years, the PENNVEST Board approved a total of \$239 million in new funding for 54 drinking water, wastewater, and non-point source construction projects during FY 2013/2014, of which \$197.7 million was in low interest loans and \$41.3 million in grants. This brought PENNVEST's total funding since its inception in 1988 to more than \$7.39 billion. In addition to this project funding, PENNVEST also continued its nutrient credit trading program. In the four auctions held in FY 2013/2014, a total of 105,595 nitrogen and phosphorous

credits were traded, representing that many pounds of nutrients removed from the Chesapeake Bay watershed.

The projects funded during FY 2013/2014 created important benefits for the Commonwealth and its citizens, both environmentally and economically. For example, 12 projects approved this year brought drinking water systems into compliance with water quality and safety requirements. Twenty-two wastewater projects served to improve local stream conditions while eight projects eliminated malfunctioning on-lot septic systems that were discharging waste into streams and other publicly accessible areas. As to economic development improvements, 54 projects approved this year led to the creation of more than 3,197 full-time jobs and stimulated more than \$22.5 million in private investment all across the Commonwealth.

One significant financial assistance innovation that the PENNVEST Board adopted during FY 2013/2014 was the creation of a loan guaranty program. Under this



William Sasso, Chair

initiative, PENNVEST will be able to quaranty loans that communities take out from banks or by issuing bonds. The benefit to them of the PENNVEST quaranty will be a lower interest rate. The higher the interest rate the community would otherwise pay, the greater will be the benefit conferred by the PENNVEST guaranty. From the recipient's point of view, the value of a PEN-NVEST quaranty can be anywhere from one fourth to three fourths the value of a 1.0 percent loan. From PENNVEST's perspective, a guaranty costs the program about one tenth the amount in terms of capacity used as does a loan. So this

program can be seen as a win-win for both PENNVEST and the communities it serves. The groundwork laid in this fiscal year will allow for the full implementation of the PENNVEST guaranty program in the coming fiscal years, and will add yet another tool that PENNVEST can use to help the communities of Pennsylvania.

As it always has during its 26-year history, PENNVEST will continue to work towards realizing the Governor's twin goals of a cleaner environment and the creation of meaningful jobs for thousands of Pennsylvanians. The PENNVEST Board will work together with the PENNVEST staff to ensure the fulfillment of this vision in the coming fiscal year. These efforts promise to bring continued benefits, both financial and environmental, to the communities that PENNVEST serves and to Pennsylvania as a whole. These benefits not only accrue to today's Pennsylvanians, but to future generations as well.

## Board of Directors and Staff



William Sasso



Christopher Abruzzo
Vice Chair/Secretary of
Environmental Protection



**M. Joel Bolstein**Water and Sewer Industry



Anthony DeLuca Pennsylvania House of Representatives



**Donald Genusso** Engineering Community



Bruce Hottle At-Large Member



Richard A. Kasunic Senate of Pennsylvania



Tim Moury Local Government



Donna Oberlander
Pennsylvania
House of Representatives



**Sheri L. Phillips** Secretary of General Services



C. Alan Walker Secretary of Community and Economic Development



**Donald C. White** Senate of Pennsylvania



Charles B. Zogby
Secretary/Treasurer/
Secretary of the Budget



Loren Blickstein,

Lou Buffington.



THIRD ROW: Paul Marchetti, Shawn Weis, Tess Schlupp, Jayne Blake, Dave Henning.
FOURTH ROW: Larry Gasparato, Brion Johnson, Israel Sexton, Rod Glass, Mike Schaffner, Steve Anspach, Bob Gill.
NOT PICTURED: Patrick Crowell, John Moore, Heather Myers, Jan Napoli.

## Fiscal Year 2013/2014 Program Highlights

## **Programmatic Accomplishments**

During FY 2013/2014, PENNVEST continued its clean water project funding as well as its nutrient credit trading program. As to the latter, PENNVEST worked with the Department of Environmental Protection and its credit auction administrator, Markit Inc., to conduct three forward and one spot auction during the fiscal year. The dates and summary results of these auctions were as follows:

#### FORWARD AUCTIONS:

## **September 11, 2013**

- Nitrogen: 62,000 credits sold for prices from \$1.36 to \$2.87 per credit
- Phosphorous: 800 credits sold for \$2.33 per credit

### March 19, 2014

- Nitrogen: 2,000 credits sold for \$2.51 per credit

### June 11, 2014

 Nitrogen: 40,000 credits sold for prices from \$2.01 to \$2.27 per credit

#### **SPOT AUCTION:**

- November 6, 2013
- Nitrogen: 775 credits sold for \$2.50 per credit
- Phosphorous: 20 credits sold for \$2.38 per credit

As to PENNVEST's normal project funding activities, for the fiscal year as a whole, taking all funding sources into account, a total of 55 projects were provided with \$235 million in financing. Of this total, \$198 million was in the form of low interest loans while \$37 million was in the form of grants. These projects were as follows:

Board Meeting Date   Project Name	County	Loan	Grant	Project T	ype
July 16, 2013	-				_
Kittanning-Plumcreek Water Authority	Armstrong	\$0	\$150,000	W-MA	D
Duncansville Municipal Authority	Blair	\$2,500,000	\$0	W-MA	C
Johnstown Redevelopment Authority	Cambria	\$2,480,500	\$0	S-MA	C
Clearfield Municipal Authority (Wastewater)	Clearfield	\$16,128,455	\$3,871,545	S-MA	C
Capital Region Water	Dauphin	\$26,000,000	\$0	S-MA	C
City of Harrisburg	Dauphin	\$900,000	\$0	S-M	C
Pennsylvania American Water Company	Dauphin	\$19,000,000	\$0	S-PIO	C
Township of Cromwell	Huntingdon	\$1,118,277	\$298,390	S-M	C
Indiana County Municipal Services Authority	Indiana	\$2,230,054	\$2,169,946	W-MA	C
Indiana County Municipal Services Authority	Indiana	\$1,031,145	\$1,508,855	W-MA	C
East Vandergrift Borough	Westmoreland	\$3,681,737	\$901,263	S-M	C
October 23, 2013					
Pittsburgh Water and Sewer Authority	Allegheny	\$2,720,000	\$0	NPS-MA	С
Pittsburgh Water and Sewer Authority	Allegheny	\$2,300,000	\$0	S-MA	C
Altoona Water Authority	Blair	\$6,525,000	\$0	S-MA	C
Northern Cambria Municipal Authority	Cambria	\$3,458,776	\$0	W-MA	C
Emporium Water Company	Cameron	\$2,500,000	\$0	W-PIO	C
Hawthorn Redbank Redbank Municipal Authority	Clarion	\$739,251	\$2,642,499	S-MA	C
Huston Township Water Authority	Clearfield	\$645,000	\$0	W-MA	C
Girard Borough	Erie	\$6,100,000	\$0	S-M	C
The Municipal Authority of the Borough of Union City	Erie	\$3,094,763	\$4,405,237	W-MA	C
Saltsburg Borough	Indiana	\$1,602,665	\$1,582,335	S-M	C
Samuel K. Glick	Lancaster	\$0	\$270,188	NPS-PNIC	) C
West Branch Regional Authority	Lycoming	\$3,924,600	\$0	S-MA	C

Board Meeting Date   Project Name	County	Loan	Grant	Project T	ype
Shenango Township Municipal Authority	Mercer	\$1,275,000	\$0	S-MA	D
Howe Township Municipal Authority	Perry	\$460,000	\$0	S-MA	D
Cranaleith Spiritual Center	Philadelphia	\$160,000	\$0	NPS-PNIC	) C
North Warren Municipal Authority	Warren	\$2,280,000	\$0	W-MA	C
Municipal Authority of the City of New Kensington	Westmoreland	\$6,739,150	\$0	W-MA	С
January 21, 2014					
Benuel P. King	Adams	\$0	\$327,147	NPS-PNIC	) C
Munhall Sanitary Sewer Municipal Authority	Allegheny	\$5,835,000	\$0	S-MA	C
City of Johnstown	Cambria	\$10,900,000	\$0	S-M	C
Boggs Township	Clearfield	\$0	\$2,645,758	W-M	C
Middletown Borough Authority	Dauphin	\$1,275,000	\$0	W-MA	C
Hickory Township, Forest County	Forest	\$0	\$575,000	S-M	C
Municipal Authority of the Borough of Carmichaels	Greene	\$610,000	\$0	W-MA	C
Lancaster City	Lancaster	\$5,500,000	\$0	S-M	C
Foster Township	McKean	\$4,808,300	\$0	S-M	C
Bethlehem City	Montour	\$9,487,000	\$0	S-M	C
Point Township Sewer Authority	Northumberland	\$1,055,202	\$7,478,480	S-MA	C
Schuylkill County Municipal Authority	Schuylkill	\$4,000,000	\$0	W-MA	C
Borough of Trafford	Westmoreland	\$1,804,716	\$3,695,284	S-M	С
April 22, 2014					
Township of Wilkins	Allegheny	\$537,000	\$0	S-M	С
West Providence Township Municipal Authority	Bedford	\$5,500,000	\$0	S-MA	C
Canton Borough Authority	Bradford	\$5,318,670	\$4,012,330	S-MA	C
Glendale Valley Municipal Authority	Cambria	\$0	\$1,290,000	W-MA	C
Glendale Valley Municipal Authority	Cambria	\$695,400	\$524,600	S-MA	C
Upper Yoder Township Authority	Cambria	\$7,831,615	\$668,385	S-MA	C
Hawthorn Redbank Redbank Municipal Authority	Clarion	\$1,905,795	\$1,437,705	S-MA	C
Hickory Township	Forest	\$370,500	\$279,500	S-M	C
Marlin Becker	Lancaster	\$0	\$619,208	NPS-PNIC	) C
Mount Hope Nazarene Retirement Community	Lancaster	\$883,659	\$0	S-PNIO	C
Borough of Smethport Authority	McKean	\$805,000	\$0	S-MA	C
Danville Municipal Authority	Mifflin	\$7,809,000	\$0	S-MA	C
Hemlock Farms Community Association	Pike	\$1,200,000	\$0	W-PNIO	С

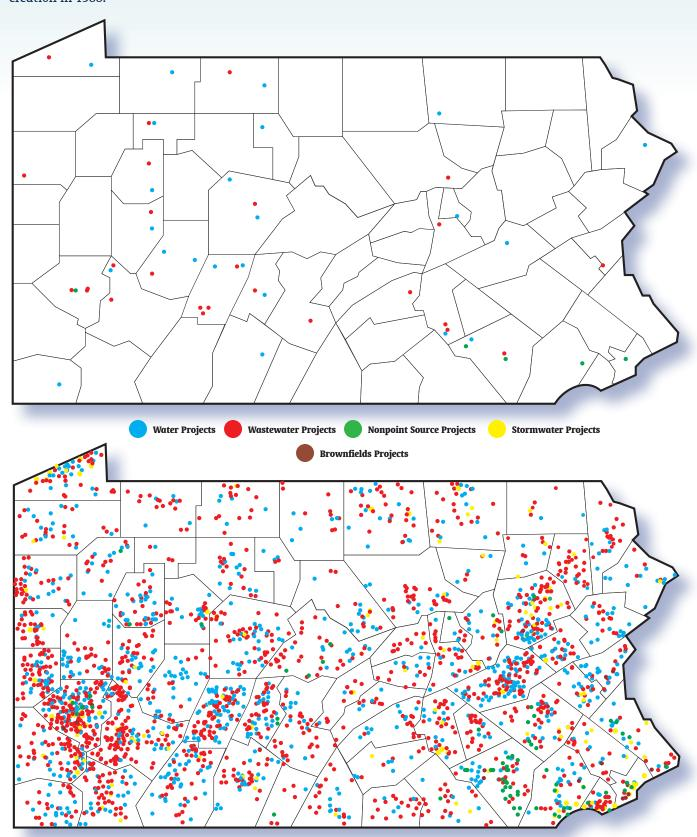
Project type key: S = Sewer M = Municipality

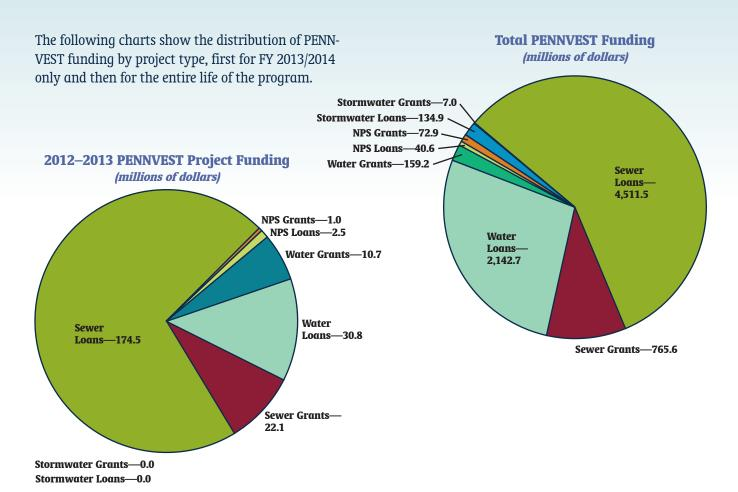
W = Water MA = Municipal Authority

NPS = Non-Point Source C = Construction

D = Design

The following maps show the distribution of the projects approved during FY 2013/2014, as well as all projects approved by the Board since PENNVEST's creation in 1988.



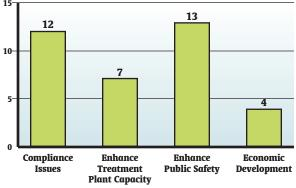


## Benefits created by PENNVEST funding

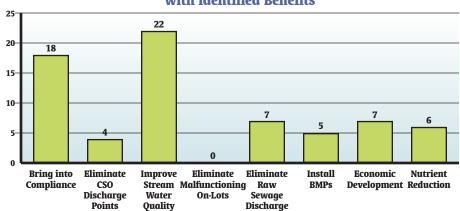
As is always the case, PENNVEST's funding is intended to generate both environmental and economic benefits for the Commonwealth. We use a variety of measures to document the program's contributions to the Commonwealth's wellbeing.

These benefits generated by PENNVEST funding are shown graphically in the following two charts.

# Number of Drinking Water Projects with Identified Benefits

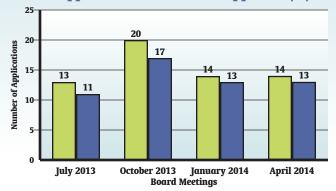




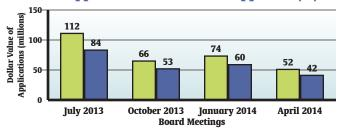


The following graphs show the demand for funding that the PENNVEST Board faced at each of its funding meetings during FY 2013/2014, relative to the number of projects and amounts of funding that the Board was able to approve at each meeting. As was the case in the prior fiscal year, the interest in water infrastructure funding all across Pennsylvania was much greater than the funding available to PENNVEST to meet that demand.

## Applications Received vs. Approved (#)

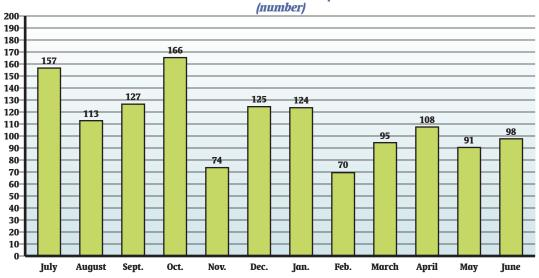


## Applications Received vs. Approved (#)

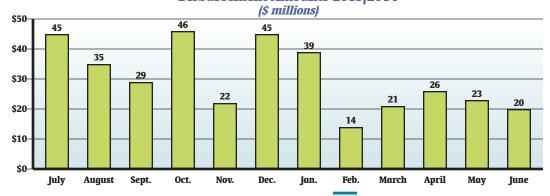


After Board approval, funding recipients enter into formal funding agreements with PENNVEST and commence construction of their approved projects. PENNVEST disburses funds to them monthly as construction occurs. During the past fiscal year, PENNVEST staff processed a total of 1,060 disbursements for \$297 million. The monthly distribution of these disbursements, both in numbers and dollar amounts, are as follows:

## Disbursements 2013/2014



#### **Disbursement Amounts 2013/2014**



Finally, the following chart shows the sources of the funding that PENNVEST uses to finance the drinking water, wastewater, storm water, and non-point source projects that it finances every year. This funding includes not only the Commonwealth General Obligation bond proceeds approved by a number of referenda, the most recent being in 2008, but also the normal capitalization grants proceeds that PENNVEST received from the U.S. Environmental Protection Agency. Last fiscal year, the amounts received were \$53.0 million for wastewater projects and \$24.7 million for drinking water projects. The chart displays the sources of PENNVEST's funding since the program's inception in 1988.

## Administrative Improvements

As has been the case for several years, PENNVEST continued its commitment to use technology for more efficient and less costly operations during FY 2013/2014. Our efforts continue to be placed on the implementation of new technology and methods that increase cyber-security, improve accessibility, and reduce IT ownership costs. We continue to coordinate with the IT structures and innovations implemented in other agencies throughout the Commonwealth to ensure that we all work together to maximize our effectiveness and minimize costs for our various constituencies.

One significant innovation that PENNVEST undertook during FY 2013/2014 was the development and implementation of an electronic signature solution for our disbursements to funding recipients. This allows us 24/7 access to the disbursement process and facilitates our getting our dollars out to funding recipients more quickly than before. This development will also be useful as a model for other aspects of our program where "wet signatures" are currently required, thus eventually streamlining and speeding up those related processes as well.

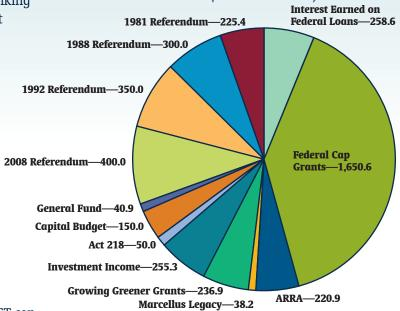
## Staff Professional Activities

## **Awards and Recognition**

PENNVEST staff members often receive professional recognition and awards during the course of each year. Of note during FY 2013/2014 is the following for PENNVEST's Information Technology staff:

 Outstanding Leadership & Innovation Award given by Government Technology Publications and the Commonwealth of PA Office of Administration — December 2013





## **Memberships and Leadership Positions**

PENNVEST staff members were involved in a number of important programs and initiatives during FY 2013/14. Among the activities and organizations with which we were involved were:

- Chair of the Office of General Counsel Finance and Bankruptcy Practice Group
- Co-Chair of the Professional Development Subcommittee of the Pennsylvania Bar Association Government Lawyers Committee
- Chesapeake Bay Program Trading and Offsets Workgroup
- Office of General Counsel, Transactions Practice Group
- Office of General Counsel, Technology Practice Group
- Office of General Counsel, Records Access Management Committee
- Three Rivers Wet Weather Finance Committee
- University of Pittsburgh Regional Water Management Task Force
- Westmoreland County Smart Growth Task Force
- DEP's Technical Assistance Committee
- Appalachian Regional Commission Project Review Committee
- Society of Women Environmental Professionals
- Women in the Environment

- Council of Infrastructure Finance Authorities Legislative Committee and Communications Committee
- Penn's Corner Alternative Wastewater Committee
- Schuylkill Action Network
- American Society of Civil Engineers
- Water Environment Association
- U.S. Army Corps of Engineers Ohio River Basin Group Enterprise and Infrastructure Committee
- Leadership Development Institute Alumni Association
- PA Recovery Resource Team: Infrastructure Recovery Workgroup Lead

- Westmoreland County Conservation District Storm Water Management Advisory Committee
- Government Finance Officers Association
- American Water Resources Association
- President Water Coalition of the Lehigh Valley
- Master Watershed Steward Program leader
- Environmental Advisory Councils
- Perkiomen Watershed Conservancy
- Pennsylvania Environmental Council
- Pennsylvania Organization for Watersheds and Rivers

# Projects Funded: 1988–2014 (by county)

Project	Purpose	Sewer/Water	Approved	Loan	Grant
ADAMS					
Abbottstown Paradise Joint Sewer Authority	Construction	S-MA	Oct-88	\$2,000,000	\$500,000
Abbottstown Paradise Joint Sewer Authority	Construction	S-MA	Nov-92	\$805,000	\$250,000
Benuel P. King	Construction	NPS-PNIO	Jan-14	\$0	\$327,147
Berwick Township	Construction	S-M	Jul-00	\$1,430,891	\$2,642,900
Berwick Township Municipal Authority	Construction	S-MA	Nov-94	\$3,397,935	\$0
Biglerville Borough Authority	Construction	W-MA	Jul-94	\$753,637	\$0
Biglerville Borough Authority	Construction	S-MA	Mar-13	\$994,996	\$1,100,504
Bonneauville Borough Municipal Authority	Construction	W-MA	Apr-90	\$155,000	\$0
Carroll Valley Sewer & Water Authority	Construction	S-MA	Apr-90	\$1,863,000	\$500,000
Dauberton Manor, Inc.	Construction	S-P	Nov-13	\$338,413	\$0
East Berlin Area Joint Authority	Construction	S-MA	Jul-13	\$5,130,000	\$0
Franklin Township	Construction	S-M	Nov-13	\$275,000	\$0
Franklin Township	Construction	S-M	Jan-13	\$6,674,198	\$825,802
Franklin Township Municipal Authority	Construction	W-MA	Mar-99	\$224,160	\$0
Gettysburg Energy & Nutrient Recovery Facility, LLC	Construction	S-PINO	Nov-13	\$11,000,000	\$0
Gettysburg Municipal Authority	Construction	W-MA	Apr-90	\$406,000	\$0
Gettysburg Municipal Authority	Construction	W-MA	Mar-98	\$3,942,500	\$0
Gettysburg Municipal Authority	Construction	S-MA	Jul-13	\$0	\$20,000
Hamilton Township	Construction	S-M	Jan-91	\$168,560	\$37,528
Hamilton Township	D&E	S-M	Jul-13	\$1,442,500	\$1,296,500
New Oxford Municipal Authority	Construction	S-MA	Jul-13	\$3,000,000	\$0
East Berlin Area Joint Authority	Construction	W-MA	Oct-12	\$1,600,000	\$0
Littlestown Borough Authority	Construction	S-MA	Oct-12	\$8,500,000	\$0
Tyrone Township	Construction	S-M	Apr-13	\$1,551,149	\$0
J			1	\$55,652,939	\$7,500,381
					\$63,153,320
ALLEGHENY					
Aleppo Township Authority	Construction	W-MA	Mar-94	\$121,000	\$0
Allegheny County Sanitation Authority	Construction	S-MA	Apr-13	\$11,775,000	\$0
Avalon Borough	Construction	S-M	Apr-13	\$1,350,000	\$750,000
Baldwin Borough	Construction	S-M	Jul-13	\$4,185,600	\$0
Baldwin Borough	Construction	F-M	Jul-13	\$205,050	\$0
Baldwin Borough	Construction	S-M	Jul-13	\$3,080,000	\$0
Baldwin Borough	Construction	S-M	Mar-13	\$4,597,900	\$0
Baldwin Borough	Construction	F-M	Jul-13	\$1,078,700	\$0
Baldwin Township	Construction	F-M	Nov-95	\$67,500	\$0
Bell Acres Borough	Construction	W-M	Jul-93	\$324,758	\$0
Bell Acres Borough	Construction	S-M	Mar-94	\$371,850	\$0
Bell Acres Borough	Construction	S-M	Mar-94	\$88,150	\$0
Borough of West Homestead	Construction	S-M	Oct-12	\$3,100,000	\$0
Botanic Garden of Western PA	Construction	NPS-PNIO	Jul-13	\$0	\$1,575,340
Brackenridge Borough	Construction	W-M	Aug-89	\$1,748,000	\$0
Brackenridge Borough	Construction	W-M	Jan-13	\$382,950	\$0
Brackenridge Borough	Construction	S-M	Apr-13	\$0	\$3,600,000
Braddock Borough	Construction	S-M	Apr-90	\$452,500	\$452,500
Brentwood Borough	Construction	S-M	Mar-93	\$330,000	\$0

Product	D	C	A1	T	Count
Project Brentwood Borough	Purpose Construction	Sewer/Water S-M	Approved Oct-13	<b>Loan</b> \$4,000,000	Grant \$0
Carnegie Borough	Construction	S-M	Mar-13	\$261,085	\$288,915
City of Pittsburgh	Construction	NPS-M	Oct-12	\$558,682	\$58,858
Clairton City	Construction	S-M	Apr-13	\$2,159,100	\$0,050
Collier Township Municipal Authority	Construction	S-MA	Apr-92	\$985,177	\$0
Coraopolis Water & Sewer Authority	Construction	S-MA	Oct-13	\$1,453,600	\$0
Coraopolis Water & Sewer Authority	Construction	W-MA	Jan-13	\$8,659,020	\$0
Crafton Borough	Construction	S-M	Sep-13	\$1,100,000	\$0
Crafton Borough	Construction	S-M	Oct-13	\$1,100,000	\$0
Creswell Heights Joint Authority	Construction	W-MA	Aug-89	\$850,000	\$0
Deer Creek Drainage Basin Authority	Construction	S-MA	Aug-89	\$190,000	\$0
Deer Creek Drainage Basin Authority	Construction	S-MA	Apr-91	\$4,860,250	\$0
Dravosburg Borough	Construction	F-M	Jul-95	\$99,909	\$0
Duquesne, City of	Construction	W-M	Jul-00	\$597,000	\$597,000
Duquesne, City of	Construction	W-M	Sep-13	\$2,600,000	\$0
Edgewater Properties, LP	Construction	S-PNIO	Apr-13	\$7,710,280	\$0
Edgewood Borough	Construction	F-M	Jul-13	\$158,520	\$0
Edgewood Borough	Construction	S-M	Jul-13	\$359,880	\$0
Edgeworth Borough Municipal Authority	Construction	W-MA	Jul-99	\$734,785	\$0
Edgeworth Borough Municipal Authority	Construction	W-MA	Jul-13	\$3,015,950	\$0
Emsworth Borough	Construction	S-M	Jan-13	\$695,000	\$0
Etna Borough	Construction	S-M	Sep-90	\$58,922	\$0
Etna Borough	Construction	S-M	Apr-13	\$550,220	\$0
Fawn Township	Construction	S-MA	Jan-91	\$302,500	\$302,500
Fawn Township	Construction	S-MA	Mar-95	\$2,132,750	\$250,000
Fawn Township	Construction	S-MA	Mar-00	\$1,218,610	\$332,000
Fawn Township	Construction	S-MA	Nov-13	\$324,000	\$0
Fawn Township Sewage Authority	Construction	S-MA	Oct-13	\$1,100,000	\$0
Findlay Township	Construction	S-M	Nov-97	\$194,722	\$0
Findlay Township	Construction	S-M	Jul-13	\$1,356,256	\$0
Findlay Township Water Authority	Construction	W-MA	Sep-90	\$322,383	\$0
Findlay Township Water Authority	Construction	W-MA	Jul-93	\$388,540	\$0
Forward Township	Construction	S-M	Mar-95	\$1,432,900	\$0
Forward Township	Construction	S-M	Mar-95	\$837,500	\$0
Fox Chapel Authority	Construction	W-MA	Jul-96	\$2,780,000	\$0
Fox Chapel Sanitary Authority	Construction	S-MA	Sep-90	\$1,725,941	\$0
Franklin Park Borough	Construction	W-M	Mar-89	\$52,000	\$0
Friends of the Pittsburgh Urban Forest	Construction	NPS-PNIO	Jul-13	\$0	\$274,393
Girtys Run Joint Sewer Authority	Construction	S-MA	Mar-98	\$10,721,000	\$0
Girtys Run Joint Sewer Authority Glassport Borough	Construction	S-MA	Mar-13	\$917,595	\$1,015,405
Hampton Township Sanitary Authority	Construction	S-M	Nov-97	\$819,903	\$0
Harmar Township Municipal Authority	Construction Construction	S-MA W-MA	Apr-91	\$4,634,825	\$0
Harmar Township Municipal Authority	Construction	W-MA	Jun-88 Jul-90	\$1,050,000 \$376,312	\$0 \$0
Harrison Township Water Authority	Construction	W-MA	Nov-95	\$647,150	\$0 \$0
Harrison Township Water Authority	Construction	W-MA	Mar-13	\$1,020,000	\$0
Homestead Borough	Construction	S-M	Apr-90	\$59,903	\$0
Indiana Township	Construction	S-M	Mar-89	\$162,000	\$0
Indiana Township	Construction	W-M	Dec-89	\$173,106	\$2,894
Indiana Township	Construction	W-M	Dec-89	\$208,600	\$208,600
Kilbuck Township	Construction	S-M	Jul-94	\$196,000	\$200,000
Leetsdale Borough Municipal Authority	Construction	S-MA	Nov-13	\$860,000	\$0
Leetsdale Borough Municipal Authority	Construction	S-MA	Jul-13	\$5,864,000	\$0
Leetsdale Borough Municipal Authority	Construction	S-MA	Oct-13	\$890,000	\$0
Lincoln Borough	Construction	S-M	Aug-89	\$17,102	\$0
Lincoln Borough	Construction	S-M	Jul-00	\$188,130	\$422,870
McCandless Township Sewer Authority	Construction	S-MA	Jul-13	\$10,771,070	\$422,870
McDonald Sewage Authority	Construction	S-MA	Apr-13	\$4,221,746	\$958,254
McDonald Sewage Authority	Construction	S-MA	Oct-88	\$1,126,247	\$476,493
		A	- 50 50	,,1	+ 1. 0, 150

Project	Purpose	Sewer/Water	Approved	Loan	Grant
McDonald Sewage Authority	Construction	S-MA	Mar-89	\$1,743,700	\$500,000
McKeesport City Municipal Authority	Construction	S-MA	Apr-13	\$18,412,500	\$18,412,500
McKeesport, City of	Construction	S-M	Apr-92	\$448,753	\$0
McKeesport, City of	Construction	S-M	Mar-13	\$2,000,000	\$0
McKeesport, City of	Construction	S-M	May-13	\$1,784,775	\$0
Millvale Borough	Construction	NPS-M	Jan-13	\$0	\$703,525
Monroeville Water Authority	Construction	W-MA	Dec-88	\$1,361,500	\$0
Moon Township Municipal Authority	Construction	S-MA	Jun-88	\$1,000,000	\$0
Moon Township Municipal Authority	Construction	S-MA	Apr-90	\$2,602,500	\$0
Moon Township Municipal Authority	Construction	S-MA	Oct-91	\$575,649	\$0
Moon Township Municipal Authority	Construction	S-MA	Mar-95	\$455,000	\$0
Moon Township Municipal Authority	Construction	S-MA	Mar-95	\$282,000	\$0
Mount Oliver Borough	Construction	F-M	Nov-00	\$982,715	\$0
Mount Oliver Borough	Construction	S-M	Nov-00	\$437,650	\$0
Mount Oliver Borough	Construction	F-M	Jul-13	\$1,523,260	\$0
Mount Oliver Borough	Construction	S-M	Apr-13	\$763,500	\$750,000
Mount Oliver Borough	Construction	S-M	Jul-13	\$575,000	\$0
Munhall Sanitary Sewer Municipal Authority	Construction	S-MA	Jan-14	\$5,835,000	\$0
Munhall Sanitary Sewer Municipal Authority	Construction	S-MA	Jul-13	\$7,109,000	\$0
Neville Township	Construction	S-M	Jul-13	\$0	\$3,012,900
Neville Township	Construction	S-M	Jan-13	\$997,800	\$0
Newbury Development Association	Construction	S-P	Oct-13	\$11,000,000	\$0
North Fayette Township	Construction	S-M	Oct-88	\$3,218,685	\$0
North Fayette Township	Construction	S-M	Mar-89	\$363,300	\$0
North Fayette Township	Construction	S-M	Jul-90	\$582,030	\$0
North Fayette Township	Construction	S-M	Nov-96	\$780,000	\$0
North Fayette Township	Construction	S-M	Jul-13	\$1,413,600	\$0
O'Hara Township	Construction	S-M	Mar-13	\$255,079	\$282,269
O'Hara Township	Construction	S-M	Jul-13	\$678,000	\$0
O'Hara Township	Construction	S-M	Jul-13	\$745,000	\$0
Oakdale Borough	Construction	W-M	Dec-88	\$350,000	\$350,000
Oakdale Municipal Authority	Construction	S-MA	Oct-88	\$1,242,911	\$288,709
Oakmont Borough	Construction	S-M	Sep-90	\$1,664,857	\$0
Oakmont Municipal Authority	Construction	W-MA	Aug-89	\$2,150,000	\$0
Ohio Township Sewer Authority	Construction	S-MA	Apr-90	\$256,500	\$0
Penn Hills Municipality	Construction	S-M	Mar-93	\$4,618,750	\$0
Pennsylvania American Water Company	Construction	W-PIO	Apr-13	\$2,449,689	\$0
Pennsylvania American Water Company	Construction	W-PIO	Apr-13	\$2,125,000	\$0
Pennsylvania American Water Company	Construction	W-PIO	Jul-13	\$2,125,000	\$0
Pittsburgh Water and Sewer Authority	Construction	NPS-MA	Oct-13	\$2,720,000	\$0
Pittsburgh Water and Sewer Authority	Construction	S-MA	Oct-13	\$2,300,000	\$0
Pittsburgh Water and Sewer Authority	Construction	F-MA	Nov-00	\$1,606,605	\$0
Pittsburgh Water and Sewer Authority	Construction	S-MA	Nov-00	\$200,000	\$0
Pittsburgh Water and Sewer Authority	Construction	W-MA	Mar-13	\$4,300,200	\$0
Pittsburgh Water and Sewer Authority	Construction	S-MA	Jul-13	\$3,805,100	\$0
Pittsburgh Water and Sewer Authority	Construction	W-MA	Mar-13	\$5,998,000	\$0
Pittsburgh Water and Sewer Authority	Construction	W-MA	Jul-13	\$4,821,500	\$0
Pittsburgh Water and Sewer Authority	Construction	F-MA	Nov-13	\$4,678,535	\$0
Pittsburgh Water and Sewer Authority	Construction	W-MA	Nov-13	\$3,472,500	\$0
Pittsburgh Water and Sewer Authority	Construction	S-MA	Oct-13	\$5,772,500	\$0
Pittsburgh Water and Sewer Authority	Construction	S-MA	Apr-13	\$10,264,250	\$0
Pittsburgh Water and Sewer Authority	Construction	W-MA	Apr-13	\$10,750,800	\$0
Pittsburgh Water and Sewer Authority	Construction	W-MA	Jul-13	\$11,655,000	\$0
Pittsburgh Water and Sewer Authority	Construction	S-MA	Jul-13	\$7,216,500	\$0 \$0
Pittsburgh Water and Sewer Authority	Construction	S-MA	Jan-13	\$4,145,000	\$0
Pittsburgh Water and Sewer Authority	Construction	W-MA	Jan-13	\$2,890,000	\$0 \$0
Pictsburgh Water and Sewer Authority	Construction	W-MA	Apr-13	\$4,960,000	\$0
Pleasant Hills Borough	Construction	F-M	Mar-99	\$561,195 \$448,054	\$0 \$0
Pleasant Hills Borough	Construction	S-M	Mar-99	\$448,054	\$0

Project	Purpose	Sewer/Water	Approved	Loan	Grant
Pleasant Hills Borough	Construction	S-M	Mar-00	\$2,424,592	\$0
Plum Borough Municipal Authority	Construction	S-M	Oct-88	\$11,000,000	\$0
Plum Borough Municipal Authority	Construction	S-MA	Mar-13	\$551,155	\$0
Reserve Township	Construction	W-M	Oct-88	\$175,000	\$0
Reserve Township	Construction	S-M	Dec-89	\$264,000	\$0
Reserve Township	Construction	W-M	Jul-13	\$423,593	\$0
Reserve Township	Construction	S-M	Mar-13	\$246,084	\$272,316
Richland Township	Construction	S-M	Apr-91	\$1,451,942	\$0
Richland Township Municipal Authority	Construction	W-MA	Nov-95	\$377,394	\$0
Scott Township	Construction	F-M	Mar-94	\$364,300	\$0
Scott Township	Construction	S-M	Jul-00	\$5,949,317	\$0
Sewickley Borough	Construction	S-M	Jul-13	\$6,626,100	\$0
Sewickley Borough Water Authority	Construction	W-MA	Mar-00	\$1,544,327	\$0
Sewickley Borough Water Authority	Construction	W-MA	Nov-13	\$4,587,663	\$0
Sewickley Hills Borough	Construction	W-M	Nov-95	\$160,750	\$0
Shaler Township	Construction	W-M	Apr-90	\$294,257	\$0
Shaler Township	Construction	W-M	Nov-13	\$3,355,500	\$0
Sharpsburg Borough	Construction	W-M	Oct-88	\$1,460,000	\$0
South Fayette Township Municipal Authority	Construction	S-MA	Oct-88	\$1,036,955	\$0
South Fayette Township Municipal Authority	Construction	S-MA	Mar-89	\$346,000	\$0
South Fayette Township Municipal Authority	Construction	S-MA	Apr-90	\$972,000	\$0
South Fayette Township Municipal Authority	Construction	S-MA	Nov-93	\$1,415,500	\$0
South Fayette Township Municipal Authority	Construction	S-MA	Nov-93	\$361,000	\$0
South Fayette Township Municipal Authority	Construction	S-MA	Nov-98	\$962,083	\$0
South Versailles Township	Construction	S-M	Nov-95	\$115,650	\$0
South Versailles Township	Construction	S-M	Jul-13	\$103,720	\$0
Springdale Borough	Construction	NPS-M	Apr-13	\$745,305	\$0
Springdale Borough	Construction	W-M	Sep-90	\$326,787	\$0
Springdale Borough	Construction	S-M	Apr-92	\$228,035	\$0
Township of Wilkins	Construction	S-M	Apr-14	\$537,000	\$0
Urban Redevelopment Authority of Pittsburgh	Construction	NPS-MA	Nov-13	\$11,000,000	\$0
Versailles Borough	Construction	S-M	Jul-13	\$195,500	\$0
West Deer Township	Construction	W-M	Dec-89	\$282,500	\$0
West Deer Township	Construction	W-M	Sep-90	\$112,950	\$112,950
West Deer Township	Construction	W-M	Jul-93	\$227,045	\$29,367
West Elizabeth Sanitary Authority	D&E	S-MA	Mar-13	\$46,995	\$52,005
West Elizabeth Sanitary Authority	Construction	S-MA	Jul-13	\$1,744,737	\$259,013
West Mifflin Borough	Construction	S-M	Apr-90	\$216,630	\$0
West Mifflin Sanitary Sewer Municipal Authority	Construction	S-MA	Mar-13	\$799,157	\$884,343
West Mifflin Sanitary Sewer Municipal Authority	Construction	S-MA	Jul-13	\$1,237,000	di O
Western Allegheny County Municipal Authority	Construction	W-MA	Apr-90	\$510,000	\$0
Western Allegheny County Municipal Authority	Construction	W-MA	Mar-98	\$400,000	\$0
Western PA Conservancy	Construction	NPS-PNIO	Jul-13	\$0	\$2,400,000
Wilkinsburg Borough	Construction	NPS-M	Nov-13	\$0	\$500,000
Wilkinsburg-Penn Joint Water Authority	Construction	W-MA	Nov-94	\$1,598,750	\$0
				\$379,360,844	\$40,375,919
ADVICED OVICE					\$419,736,763
ARMSTRONG	0	0.1.5	7 1 40	to 100 000	÷= 1= =00
Apollo Borough	Construction	S-M	Jul-13	\$3,402,393	\$547,732
Apollo Borough	Construction	S-M	Apr-13	\$0	\$7,016,230
Armstrong Conservation District	Construction	NPS-PNIO	Jul-13	\$0	\$1,676,800
Brady's Bend Township Water and Sewer Authority	Construction	W-MA	Jul-13	\$1,575,388	\$643,787
Buffalo Township Municipal Authority	Construction	W-MA	Mar-13	\$2,426,400	\$0
Buffalo Township Municipal Authority	Construction	W-MA	Apr-13	\$7,200,000	\$0
Cadogan Township	Construction	S-MA	Nov-13	\$344,179	\$2,557,242
Dayton Borough	Construction	W-M	Mar-99	\$260,332	\$0
East Franklin Township	Construction	S-M	Apr-13	\$1,084,569	\$9,396,646
Eastern Armstrong County Municipal Authority	Construction	W-MA	Jul-90	\$131,765	\$105,615

Project	Purpose	Sewer/Water	Approved	Loan	Grant
Eastern Armstrong County Municipal Authority	Construction	W-MA	Mar-95	\$1,630,250	\$0
Ford City Borough	Construction	W-M	Oct-88	\$242,000	\$250,000
Ford City Borough	Construction	S-MA	Sep-90	\$742,160	\$250,000
Ford City Borough	Construction	W-M	Jul-95	\$186,126	\$0
Ford City Borough Sewage Disposal Authority	Construction	S-MA	Apr-13	\$1,570,000	\$0
Freeport Borough	Construction	S-M	Jul-95	\$253,948	\$0
Gilpin Township Municipal Authority	Construction	W-MA	Nov-92	\$225,000	\$0
Gilpin Township Municipal Authority	Construction	W-MA	Mar-94	\$270,000	\$0
Indiana County Municipal Services Authority	Construction	S-MA	Jul-13	\$51,667	\$2,253,333
Kiski Valley Water Pollution Control Authority	Construction	S-MA	Mar-13	\$2,173,200	\$0
Kittanning Borough Municipal Authority	Construction	S-MA	Sep-90	\$823,002	\$0
Kittanning Borough Municipal Authority	Construction	S-MA	Jul-99	\$6,669,300	\$0
Kittanning Borough Municipal Authority	Construction	S-MA	Sep-13	\$1,217,452	\$772,548
Kittanning Borough Municipal Authority	Construction	S-MA	Oct-13	\$4,332,187	\$929,153
Kittanning Borough Municipal Authority	Construction	S-MA	Apr-13	\$1,375,000	\$5,525,000
Kittanning-Plumcreek Water Authority	D&E	W-MA	Jul-13	\$0	\$150,000
Kittanning Suburban Joint Water Authority	Construction	W-MA	Apr-13	\$3,211,117	\$0
Kittanning Suburban Joint Water Authority	D&E	W-MA	Dec-89	\$291,700	\$0
Kittanning Suburban Joint Water Authority	Construction	W-MA	Apr-91	\$3,998,900	\$0
Kittanning Suburban Joint Water Authority	Construction	W-MA	Mar-96	\$2,216,251	\$0
Kittanning Suburban Joint Water Authority	Construction	W-MA	Mar-13	\$2,265,500	\$2,265,500
Kittanning-Plumcreek Water Authority	Construction	W-MA	Jul-13	\$1,742,000	\$0
Leechburg Borough	Construction	S-M	Jul-96	\$79,198	\$0
Leechburg Borough	D&E	S-M	Jul-13	\$227,581	\$0
Leechburg Borough	Construction	S-M	Nov-13	\$2,172,419	\$0
Mahoning Township	Construction	S-M	Nov-13	\$2,197,150	\$1,978,000
Mahoning Township	Construction	S-M	Oct-13	\$1,085,122	\$0
Mahoning Township	Construction	S-M	Oct-13	\$775,000	\$597,346
Manor Township Joint Municipal Authority	D&E	S-MA	Apr-90	\$85,000	\$0
Manor Township Joint Municipal Authority	Construction	S-MA	Apr-91	\$3,724,000	\$500,000
Manor Township Joint Municipal Authority	Construction	W-MA	Jul-97	\$389,000	\$0
Manor Township Joint Municipal Authority	Construction	S-MA	Nov-13	\$2,872,000	\$0
North Apollo Borough	Construction	S-M	Mar-13	\$1,488,907	\$0
Parker Area Water Authority	Construction	W-MA	Jul-95	\$458,100	\$0
Pine Township	Construction	S-M	Oct-13	\$4,094,334	\$1,201,999
Rayburn Township Joint Municipal Authority	D&E	S-MA	Oct-00	\$325,000	\$0
Rayburn Township Joint Municipal Authority	Construction	S-MA	May-13	\$172,325	\$2,649,700
Rural Valley Borough	Construction	W-M	Jul-13	\$432,698	\$227,302
Rural Valley Borough	Construction	W-M	Mar-13	\$1,381,967	\$1,020,033
Shannock Valley General Services Authority	D&E	S-MA	Oct-91	\$285,562	\$0
South Bethlehem Borough	Construction	S-M	Oct-00	\$329,196	\$380,454
South Buffalo Township Municipal Authority	Construction	W-MA	Jul-90	\$2,299,726	\$11,334
West Kittanning Municipal Authority	Construction	W-MA	Mar-94	\$300,000	\$0
Westmoreland County Municipal Authority	Construction	W-MA	Mar-13	\$337,000	\$399,800
Westmoreland County Municipal Authority	Construction	W-MA	Mar-13	\$651,850	\$0
Worthington-West Franklin Joint Municipal Authority		S-MA	Mar-99	\$350,000	\$0
Worthington-West Franklin Joint Municipal Authority		S-MA	Nov-13	\$1,899,656	\$1,025,344
West Hills Area Water Pollution Control Authority	Construction	S-MA	Jul-12	\$10,435,500	\$0
		3 1.21	J 41 12	\$90,760,077	\$44,080,898
				,. 00,011	\$134,840,975
BEAVER					,,, _, _, _
Aliquippa Municipal Water Authority	Construction	W-MA	Oct-88	\$900,000	\$0
Aliquippa Municipal Water Authority  Aliquippa Municipal Water Authority	Construction	S-MA	Oct-91	\$452,475	\$0 \$0
Aliquippa Municipal Water Authority  Aliquippa Municipal Water Authority	Construction	W-MA	Mar-94	\$300,000	\$0 \$0
Aliquippa Municipal Water Authority  Aliquippa Municipal Water Authority	Construction	S-MA	Nov-94	\$300,000	\$0 \$0
Aliquippa Municipal Water Authority  Aliquippa Municipal Water Authority	Construction	W-MA	Jul-00	\$4,393,092	\$0 \$0
Ambridge Borough Municipal Authority	Construction	S-MA	Jul-00 Jul-13	\$4,393,092	
					\$0 \$0
Ambridge Borough Municipal Authority	Construction	S-MA	Oct-13	\$1,355,000	\$0

Project Ambridge Borough Municipal Authority	t i
Baden Borough MABBConstructionS-MAOct-13\$9,915,500Baden BoroughConstructionW-MDec-89\$275,660Baden BoroughConstructionW-MJul-95\$1,392,600Baden BoroughConstructionW-MJul-13\$1,450,000Baden Borough Municipal AuthorityConstructionS-MApr-13\$2,441,000Baden Borough Municipal AuthorityConstructionS-MMar-93\$4,586,500Beaver Falls CityConstructionS-MMor-91\$452,475Beaver Falls CityConstructionS-MNov-95\$5,932,745Beaver Falls Municipal AuthorityConstructionW-MAJul-90\$336,172Beaver Falls Municipal AuthorityConstructionW-MAJul-91\$2,880,700Beaver Falls Municipal AuthorityConstructionW-MANov-92\$1,256,500Beaver Falls Municipal AuthorityConstructionW-MAApr-13\$9,167,940Big Beaver Municipal AuthorityD&ES-MAMar-97\$2,08,370Big Beaver Municipal AuthorityConstructionS-MAJul-98\$729,150Big Beaver Municipal AuthorityConstructionS-MAJul-98\$729,150Big Beaver Municipal AuthorityConstructionS-MAJul-98\$809,492\$454,865Center Township Sewer AuthorityConstructionS-MAJul-98\$700,000Center Township Sewer AuthorityConstructionS-MANov-93\$206,000Center Township Sewer Authority	
Baden Borough Baden Borough Construction Baden Borough Municipal Authority Construction S-M Nov-93 S45,86,500 Baden Borough Mor-93 S45,86,500 Baden Borough Mor-93 S45,86,500 Baden Borough Mor-95 S5,932,745 Baden Borough Baden Borough Mor-95 S5,932,745 Baden Borough Baden Borough Mor-95 S5,932,745 Baden Borough Baden Borough Mor-96 S45,475 Baden Borough Baden Borough Mor-96 S45,2475 Baden Baden Borough Baden Borough Baden Borough Baden Borough Baden Borough Baden Borough Municipal Authority Construction W-MA Dal-99 S45,80,700 Baden Borough Baden Borough Baden Borough Baden Borough Baden Borough Construction S-MA Dal-99 S45,475 Baden Baden Borough Baden Borough Baden Borough Baden Borough Baden Borough Baden Borough Ball-13 S4,241,000 S-MA Dal-99 S20,500 S20,600 Center Township Sewer Authority Construction S-MA Dal-98 S20,600 Construction S-MA Aug-89 S205,000 Center Township Sanitary Authority Construction S-MA Aug-89 S205,000 Chippewa Township Sanitary Authority Construction S-MA Nov-93 S20,000,000 Chippewa Township Sanitary Authority Construction S-MA Nov-93 S20,000,000 Chippewa Township Sanitary Authority Construction S-MA Mar-93 S20,000,000 Construction S-MA Mar-93 S20,000,000 Construction S-MA Mar-93 S20,000,000 Construction S-MA Mar-93 S20,500 S20,600 Construction S-MA Nov-93 S20,000,000 Construction S-MA Nov-93 S20,000,000 Construction S-MA Nov-93 S20,000,000 Construction S-MA Nov-93 S20,000,000 S20,5000 S20,5000 S20,5000 S20,5000 S20,5000 S20,5000 S20	\$0
Baden BoroughConstructionW-MJul-95\$1,392,600Baden BoroughConstructionW-MJul-13\$1,450,000Baden Borough Municipal AuthorityConstructionS-MAApr-13\$2,441,000Baden Borough Municipal AuthorityConstructionS-MMar-93\$4,586,500Beaver Falls CityConstructionS-MOct-91\$452,475Beaver Falls CityConstructionS-MNov-95\$5,932,745Beaver Falls Municipal AuthorityConstructionW-MAJul-90\$336,172Beaver Falls Municipal AuthorityConstructionW-MAJul-90\$336,172Beaver Falls Municipal AuthorityConstructionW-MANov-92\$1,256,500Beaver Falls Municipal AuthorityConstructionW-MAMor-93\$2,514,475Beaver Falls Municipal AuthorityConstructionW-MAApr-13\$9,167,940Big Beaver Municipal AuthorityD&ES-MAMar-97\$208,370Big Beaver Municipal AuthorityConstructionS-MAJul-98\$729,150Big Beaver Municipal AuthorityConstructionS-MAJul-98\$809,492\$454,Center Township Sewer AuthorityConstructionS-MAMar-89\$700,000Center Township Sewer AuthorityConstructionS-MAMor-93\$206,000Center Township Sewer AuthorityConstructionS-MAMor-93\$206,000Center Township Sewer AuthorityConstructionS-MAAug-89\$265,300Ch	\$0
Baden BoroughConstructionW-MJul-13\$1,450,000Baden BoroughConstructionW-MApr-13\$2,441,000Baden Borough Municipal AuthorityConstructionS-MAMar-93\$4,586,500Beaver Falls CityConstructionS-MNov-95\$452,475Beaver Falls CityConstructionS-MNov-95\$5,932,745Beaver Falls Municipal AuthorityConstructionW-MAJul-90\$336,172Beaver Falls Municipal AuthorityConstructionW-MAJul-90\$336,172Beaver Falls Municipal AuthorityConstructionW-MAMor-98\$2,514,475Beaver Falls Municipal AuthorityConstructionW-MAMor-98\$2,514,475Beaver Falls Municipal AuthorityConstructionW-MAApr-13\$9,167,940Big Beaver Municipal AuthorityD&ES-MAJul-98\$729,150Big Beaver Municipal AuthorityConstructionS-MAJul-98\$729,150Big Beaver Municipal AuthorityConstructionS-MAJul-98\$809,492\$454,Big Beaver Municipal AuthorityConstructionS-MAJul-98\$700,000Center Township Sewer AuthorityConstructionS-MAJul-13\$647,481Center Township Sewer AuthorityConstructionS-MANov-93\$206,000Center Township Sewer AuthorityConstructionS-MANov-93\$20,000Center Township Sewer AuthorityConstructionS-MANov-93\$20,000,000Chip	\$0
Baden Borough Baden Borough Municipal Authority Construction S-MA Mar-93 S4,586,500 Beaver Falls City Construction S-M Oct-91 S452,475 Beaver Falls City Construction S-M Nov-95 S5,932,745 Beaver Falls Municipal Authority Construction W-MA Jul-90 S336,172 Beaver Falls Municipal Authority Construction W-MA Jul-90 S336,172 Beaver Falls Municipal Authority Construction W-MA Jul-90 S336,172 Beaver Falls Municipal Authority Construction W-MA Jul-91 S2,880,700 Beaver Falls Municipal Authority Construction W-MA Mar-91 S2,880,700 Beaver Falls Municipal Authority Construction W-MA Mar-93 S2,514,475 Beaver Falls Municipal Authority Construction W-MA Apr-13 S9,167,940 Big Beaver Municipal Authority D&E S-MA Mar-97 S208,370 Big Beaver Municipal Authority Construction S-MA Jul-98 S729,150 Big Beaver Municipal Authority Construction S-MA Jul-13 S647,481 Center Township Sewer Authority Construction S-MA Mar-89 S700,000 Center Township Sewer Authority Construction S-MA Mar-89 S700,000 Center Township Sewer Authority Construction S-MA Mar-89 S206,000 Center Township Sewer Authority Construction S-MA Aug-89 S265,300 Chippewa Township Sanitary Authority Construction S-MA Nov-93 S200,000,000 Chippewa Township Sanitary Authority Construction S-MA Nov-93 S205,305 East Rochester Borough Construction S-MA Mar-94 S2,823,342 Economy Borough Municipal Authority Construction S-MA Mar-94 S2,823,3	\$0
Baden Borough Municipal Authority Construction S-M Oct-91 S452,475 Beaver Falls City Construction S-M Nov-95 S5,932,745 Beaver Falls Municipal Authority Construction W-MA Jul-90 S336,172 Beaver Falls Municipal Authority Construction W-MA Jul-90 S336,172 Beaver Falls Municipal Authority Construction W-MA Nov-92 S1,256,500 Beaver Falls Municipal Authority Construction W-MA Nov-92 S2,880,700 Beaver Falls Municipal Authority Construction W-MA Nov-92 S2,56,500 Beaver Falls Municipal Authority Construction W-MA Mar-98 S2,514,475 Beaver Falls Municipal Authority Construction W-MA Mar-98 S2,514,475 Beaver Falls Municipal Authority D&E S-MA Mar-97 S208,370 Big Beaver Municipal Authority Construction S-MA Jul-98 S729,150 Big Beaver Municipal Authority Construction S-MA Jul-98 S809,492 S454, Big Beaver Municipal Authority Construction S-MA Jul-13 S647,481 Center Township Sewer Authority Construction S-MA Nov-93 S206,000 Center Township Sewer Authority Construction S-MA Nov-93 S206,000 Center Township Sewer Authority Construction S-MA Mar-13 S801,400 Center Township Sanitary Authority Construction S-MA Mar-13 S801,400 Chippewa Township Sanitary Authority Construction S-MA Nov-93 S206,000 Chippewa Township Sanitary Authority Construction S-MA Nov-93 S206,000 Chippewa Township Sanitary Authority Construction S-MA Nov-93 S206,000 Chippewa Township Sanitary Authority Construction S-MA Nov-93 S20,000,000 Chippewa Township Sanitary Authority Construction S-MA Nov-93 S4,432,437 Conway Borough Construction S-M Nov-93 S4,432,437 Conway Borough Construction S-M Mar-94 S2,823,342 Economy Borough Municipal Authority Construction S-MA Mar-94 S2,823,342 Economy Borough Municipal Auth	\$0
Beaver Falls City Beaver Falls City Construction S-M Nov-95 S5,932,745 Beaver Falls Municipal Authority Construction W-MA Jul-90 S336,172 Beaver Falls Municipal Authority Construction W-MA Nov-95 S5,932,745 Beaver Falls Municipal Authority Construction W-MA Jul-90 S336,172 Beaver Falls Municipal Authority Construction W-MA Nov-92 S1,256,500 Beaver Falls Municipal Authority Construction W-MA Mar-98 S2,514,475 Beaver Falls Municipal Authority Construction W-MA Apr-13 S9,167,940 Big Beaver Municipal Authority D&E S-MA Mar-97 S208,370 Big Beaver Municipal Authority Construction S-MA Jul-98 S809,492 S454, Big Beaver Municipal Authority Construction S-MA Jul-98 S809,492 S454, Big Beaver Municipal Authority Construction S-MA Jul-13 S647,481 Center Township Sewer Authority Construction S-MA Nov-93 S200,000 Center Township Sewer Authority Construction S-MA Nov-93 S200,000 Center Township Sewer Authority Construction S-MA Mar-89 S700,000 Center Township Sewer Authority Construction S-MA Mar-89 S700,000 Center Township Sewer Authority Construction S-MA Nov-93 S200,000 Center Township Sewer Authority Construction S-MA Mar-93 S20,000 Construction S-MA Nov-93 S20,000,000 Chippewa Township Sanitary Authority Construction S-MA Nov-93 S20,000,000 Chippewa Township Sanitary Authority Construction S-MA Nov-93 S4,432,437 Conway Borough Construction S-MA Nov-93 S4,432,437 Conway Borough Construction S-MA Nov-93 S4,432,437 Conway Borough Construction S-MA Mar-94 S2,955,035 East Rochester Borough Construction S-MA Mar-94 S2,823,342 Economy Borough Municipal Authority Construction S-MA Mar-94 S2,823,342 Economy Borough Municipal Authority Construction S-MA Mar-94 S2,823,342 Economy Borough Municipal Authority Construction S-MA Mar-94 S976,500 Economy Borough Municipal Authority Construction S-MA Nov-92 S946,543	\$0
Beaver Falls Municipal Authority Beaver Falls Municipal Authority Construction Big Beaver Municipal Authority D&E S-MA Mar-97 S208,370 Big Beaver Municipal Authority Construction Big Beaver Municipal Authority Construction S-MA Jul-98 S729,150 Big Beaver Municipal Authority Construction S-MA Jul-98 S809,492 S454, Big Beaver Municipal Authority Construction S-MA Mar-99 S206,000 Center Township Sewer Authority Construction S-MA Mor-93 S206,000 Center Township Sewer Authority Construction S-MA Mor-93 S206,000 Center Township Sewer Authority Construction S-MA Mar-13 S801,400 Chippewa Township Sanitary Authority Construction S-MA Nov-93 S20,000,000 Chippewa Township Sanitary Authority Construction S-MA Nov-93 S4,432,437 Conway Borough Construction S-M Mar-93 S159,568 S155, East Rochester Borough Construction S-M Mar-94 S2,823,342 Economy Borough Municipal Authority Construction S-MA Mar-94 S2,823,342 Economy Borough Municipal Authority Construction S-MA Mar-94 S2,823,342 Economy Borough Municipal Authority Construction S-MA Mar-93 S15,702,645 Freedom Borough Municipal Authority Construction S-MA Nov-92 S946,543	\$0
Beaver Falls Municipal Authority Construction Beaver Falls Municipal Authority Construction Cons	\$0
Beaver Falls Municipal Authority Construction Beaver Falls Municipal Authority Construction Cons	\$0
Beaver Falls Municipal Authority  Beaver Falls Municipal Authority  Big Beaver Municipal Authority  Construction  S-MA  Jul-98  \$729,150  Big Beaver Municipal Authority  Construction  S-MA  Jul-98  \$809,492  \$454,  Big Beaver Municipal Authority  Construction  S-MA  Jul-13  \$647,481  Center Township Sewer Authority  Construction  S-MA  Mor-89  \$700,000  Center Township Sewer Authority  Construction  S-MA  Nov-93  \$206,000  Center Township Sewer Authority  Construction  S-MA  Mur-13  \$801,400  Chippewa Township Sanitary Authority  Construction  S-MA  Nov-93  \$20,000,000  Chippewa Township Sanitary Authority  Construction  S-MA  Nov-93  \$20,000,000  Chippewa Township Sanitary Authority  Construction  S-MA  Nov-93  \$20,000,000  Chippewa Township Sanitary Authority  Construction  S-MA  Nov-93  \$2,955,035  East Rochester Borough  Construction  S-M  Nov-13  \$32,955  \$532,000  Economy Borough Municipal Authority  Construction  S-MA  Mar-94  \$180,205  Economy Borough Municipal Authority  Construction  S-MA  Mar-94  \$976,500  Economy Borough Municipal Authority  Construction  S-MA  Mar-13  \$980,000  Hopewell Township  Construction  S-MA  Nov-92  \$946,543	\$0
Beaver Falls Municipal Authority  Big Beaver Municipal Authority  Big Beaver Municipal Authority  Big Beaver Municipal Authority  Big Beaver Municipal Authority  Construction  S-MA  Jul-98  \$729,150  Big Beaver Municipal Authority  Construction  S-MA  Jul-98  \$809,492  \$454,  Big Beaver Municipal Authority  Construction  S-MA  Jul-13  \$647,481  Center Township Sewer Authority  Construction  S-MA  Mar-89  \$700,000  Center Township Sewer Authority  Construction  S-MA  Nov-93  \$206,000  Center Township Sewer Authority  Construction  S-MA  Jul-96  \$302,100  Center Township Sewer Authority  Construction  S-MA  Mar-13  \$801,400  Chippewa Township Sanitary Authority  Construction  S-MA  Aug-89  \$265,300  Chippewa Township Sanitary Authority  Construction  S-MA  Nov-93  \$20,000,000  Chippewa Township Sanitary Authority  Construction  S-MA  Nov-93  \$4,432,437  Conway Borough  Construction  S-M  Mar-93  \$159,568  \$155,  East Rochester Borough  Construction  S-M  Nov-13  \$532,000  Economy Borough Municipal Authority  Construction  S-MA  Mar-94  \$2,823,342  Economy Borough Municipal Authority  Construction  S-MA  Mar-94  \$976,500  Economy Borough Municipal Authority  Construction  S-MA  Mar-13  \$980,000  Hopewell Township  Construction  S-M  Nov-92  \$946,543	\$0
Big Beaver Municipal Authority  Big Beaver Municipal Authority  Construction  S-MA  Jul-98  \$729,150  Big Beaver Municipal Authority  Construction  S-MA  Jul-98  \$809,492  \$454,  Big Beaver Municipal Authority  Construction  S-MA  Jul-13  \$647,481  Center Township Sewer Authority  Construction  S-MA  Mar-89  \$700,000  Center Township Sewer Authority  Construction  S-MA  Mov-93  \$206,000  Center Township Sewer Authority  Construction  S-MA  Mur-13  \$801,400  Center Township Sewer Authority  Construction  S-MA  Mur-13  \$801,400  Chippewa Township Sanitary Authority  Construction  S-MA  Nov-93  \$20,000,000  Chippewa Township Sanitary Authority  Construction  S-MA  Nov-93  \$20,000,000  Chippewa Township Sanitary Authority  Construction  S-MA  Nov-93  \$4,432,437  Conway Borough  Construction  S-MA  Nov-93  \$4,432,437  Construction  S-MA  Nov-93  \$4,432,437  Construction  S-MA  Nov-93  \$2,955,035  East Rochester Borough  Construction  S-M  Mar-93  \$159,568  \$155,  East Rochester Borough  Construction  S-M  Nov-13  \$532,000  Economy Borough Municipal Authority  Construction  S-MA  Mar-94  \$2,823,342  Economy Borough Municipal Authority  Construction  S-MA  Mar-94  \$976,500  Economy Borough Convey College Authority  Construction  S-MA  Mar-13  \$15,702,645  Freedom Borough Convey College Authority  Construction  S-MA  Nov-92  \$946,543	\$0
Big Beaver Municipal Authority  Big Beaver Municipal Authority  Construction  S-MA  Jul-98  \$809,492  \$454,  Big Beaver Municipal Authority  Construction  S-MA  Jul-13  \$647,481  Center Township Sewer Authority  Construction  S-MA  Mar-89  \$700,000  Center Township Sewer Authority  Construction  S-MA  Mov-93  \$206,000  Center Township Sewer Authority  Construction  S-MA  Mov-93  \$206,000  Center Township Sewer Authority  Construction  S-MA  Mu-13  \$801,400  Center Township Sewer Authority  Construction  S-MA  Aug-89  \$265,300  Chippewa Township Sanitary Authority  Construction  S-MA  Nov-93  \$20,000,000  Chippewa Township Sanitary Authority  Construction  S-MA  Nov-93  \$4,432,437  Conway Borough  Construction  S-MA  Apr-13  \$2,955,035  East Rochester Borough  Construction  S-M  Mar-93  \$159,568  \$155,  East Rochester Borough  Construction  S-M  Mov-13  \$532,000  Economy Borough Municipal Authority  Construction  S-MA  Mar-94  \$2,823,342  Economy Borough Municipal Authority  Construction  S-MA  Mar-94  \$976,500  Economy Borough Convey College Authority  Construction  S-MA  Mar-13  \$980,000  Hopewell Township  Construction  S-M  Nov-92  \$946,543	\$0
Big Beaver Municipal Authority Construction S-MA Jul-98 S809,492 S454, Big Beaver Municipal Authority Construction Center Township Sewer Authority Construction Cons	\$0
Big Beaver Municipal Authority Center Township Sewer Authority Center Township Sanitary Authority Center Township Sanitary Authority Construction Chippewa Township Sanitary Authority Construction Chippewa Township Sanitary Authority Construction Chippewa Township Sanitary Authority Construction Construction Conway Borough Construction Constructio	\$0
Center Township Sewer Authority Construction Chippewa Township Sanitary Authority Construction Chippewa Township Sanitary Authority Construction Chippewa Township Sanitary Authority Construction Construction Conway Borough Conway Borough Construction Constructio	
Center Township Sewer Authority Construction Chippewa Township Sanitary Authority Construction Const	\$0
Center Township Sewer Authority Center Township Sewer Authority Construction Chippewa Township Sanitary Authority Chippewa Township Sanitary Authority Chippewa Township Sanitary Authority Construction Constru	\$0
Center Township Sewer Authority Chippewa Township Sanitary Authority Chippewa Township Sanitary Authority Chippewa Township Sanitary Authority Construction	\$0
Chippewa Township Sanitary Authority Construction S-MA Nov-93 \$20,000,000 Chippewa Township Sanitary Authority Construction S-MA Nov-93 \$20,000,000 Chippewa Township Sanitary Authority Construction S-MA Nov-93 \$4,432,437 Conway Borough Construction W-M Apr-13 \$2,955,035 East Rochester Borough Construction S-M Nov-13 \$532,000 Economy Borough Construction W-M Jul-90 \$180,205 Economy Borough Municipal Authority Construction S-MA Mar-94 \$2,823,342 Economy Borough Municipal Authority Construction S-MA Mar-94 \$976,500 Economy Borough Municipal Authority Construction S-MA Mar-13 \$15,702,645 Freedom Borough Convey College Authority Construction S-MA Jan-13 \$980,000 Hopewell Township Construction S-M Nov-92 \$946,543	\$0
Chippewa Township Sanitary Authority Construction Chippewa Township Sanitary Authority Construction Chippewa Township Sanitary Authority Construction Constructio	\$0
Chippewa Township Sanitary Authority Construction Conway Borough Construction East Rochester Borough Construction Construction Construction Construction Construction Construction S-M Mar-93 S159,568 S155, East Rochester Borough Construction Constructio	\$0
Conway Borough  East Rochester Borough  Construction  S-M  Mar-93  \$159,568  \$155,  East Rochester Borough  Construction  S-M  Nov-13  \$532,000  Economy Borough  Construction  W-M  Jul-90  \$180,205  Economy Borough Municipal Authority  Construction  S-MA  Mar-94  \$2,823,342  Economy Borough Municipal Authority  Construction  S-MA  Mar-94  \$976,500  Economy Borough Municipal Authority  Construction  S-MA  Mar-13  \$15,702,645  Freedom Borough Convey College Authority  Construction  S-MA  Jan-13  \$980,000  Hopewell Township  Construction  S-M  Nov-92  \$946,543	\$0
East Rochester Borough Construction S-M Mar-93 \$159,568 \$155, East Rochester Borough Construction S-M Nov-13 \$532,000 Economy Borough Construction W-M Jul-90 \$180,205 Economy Borough Municipal Authority Construction S-MA Mar-94 \$2,823,342 Economy Borough Municipal Authority Construction S-MA Mar-94 \$976,500 Economy Borough Municipal Authority Construction S-MA Mar-13 \$15,702,645 Freedom Borough Convey College Authority Construction S-MA Jan-13 \$980,000 Hopewell Township Construction S-M Nov-92 \$946,543	\$0
East Rochester Borough Construction S-M Nov-13 \$532,000 Economy Borough Construction W-M Jul-90 \$180,205 Economy Borough Municipal Authority Construction S-MA Mar-94 \$2,823,342 Economy Borough Municipal Authority Construction S-MA Mar-94 \$976,500 Economy Borough Municipal Authority Construction S-MA Mar-13 \$15,702,645 Freedom Borough Convey College Authority Construction S-MA Jan-13 \$980,000 Hopewell Township Construction S-M Nov-92 \$946,543	\$0
Economy Borough Construction W-M Jul-90 \$180,205 Economy Borough Municipal Authority Construction S-MA Mar-94 \$2,823,342 Economy Borough Municipal Authority Construction S-MA Mar-94 \$976,500 Economy Borough Municipal Authority Construction S-MA Mar-13 \$15,702,645 Freedom Borough Convey College Authority Construction S-MA Jan-13 \$980,000 Hopewell Township Construction S-M Nov-92 \$946,543	
Economy Borough Municipal Authority Construction S-MA Mar-94 \$2,823,342  Economy Borough Municipal Authority Construction S-MA Mar-94 \$976,500  Economy Borough Municipal Authority Construction S-MA Mar-13 \$15,702,645  Freedom Borough Convey College Authority Construction S-MA Jan-13 \$980,000  Hopewell Township Construction S-M Nov-92 \$946,543	\$0
Economy Borough Municipal Authority Construction S-MA Mar-94 \$976,500 Economy Borough Municipal Authority Construction S-MA Mar-13 \$15,702,645 Freedom Borough Convey College Authority Construction S-MA Jan-13 \$980,000 Hopewell Township Construction S-M Nov-92 \$946,543	\$0
Economy Borough Municipal Authority Construction S-MA Mar-13 \$15,702,645  Freedom Borough Convey College Authority Construction S-MA Jan-13 \$980,000  Hopewell Township Construction S-M Nov-92 \$946,543	\$0
Freedom Borough Convey College Authority Construction S-MA Jan-13 \$980,000 Hopewell Township Construction S-M Nov-92 \$946,543	\$0
Hopewell Township Construction S-M Nov-92 \$946,543	\$0
	\$0
Hopewell Township Construction S-M Nov-00 \$1,147,000	\$0 \$0
Hopewell TownshipConstructionS-MNov-00\$1,147,000Hopewell TownshipConstructionS-MJul-13\$6,000,000	\$0 \$0
Hopewell Township Construction S-M Nov-13 \$770,000	\$0
Industry Borough Construction S-M Mar-93 \$2,618,800	\$0
Industry Borough Construction S-M Mar-93 \$743,000	\$0
Koppel Borough Construction S-MA Nov-13 \$2,058,570	\$0
Mary A. & Wayne M. Parish Construction S-P Jul-97 \$224,550	\$0
Midland Borough Construction S-M Apr-90 \$70,672	\$0
Monaca Borough Construction W-M Oct-88 \$1,841,283	\$0
Monaca Borough Construction F-M Mar-94 \$501,218	\$0
Monaca Borough Construction W-M Nov-13 \$1,997,800	\$0
Monaca Borough Construction W-M Oct-13 \$4,200,000	\$0
Moon Township Municipal Authority Construction S-MA Jul-13 \$4,700,000	\$0
New Sewickley Township Municipal Authority Construction S-MA Mar-89 \$1,162,750 \$500,	
New Sewickley Township Municipal Authority Construction S-MA Jul-99 \$727,900	\$0
New Sewickley Township Municipal Authority Construction W-MA Jul-13 \$872,250	\$0
North Sewickley Township Sewer Authority Construction W-MA Sep-90 \$396,167	\$0
North Sewickley Township Sewer Authority D&E S-MA Oct-91 \$350,000	\$0
North Sewickley Township Sewer Authority Construction S-MA Jul-93 \$1,768,500	\$0
North Sewickley Township Sewer Authority Construction S-MA Jul-93 \$2,728,200 \$250,	
North Sewickley Township Sewer Authority D&E S-MA Jul-13 \$996,900	\$0
North Sewickley Township Sewer Authority Construction S-MA Jul-13 \$10,003,100	\$0
Patterson Township Construction S-M Dec-89 \$1,250,000	\$0
Patterson Township Municipal Authority Construction S-MA Jan-91 \$651,841	\$0
Pennsylvania American Water Company Construction W-P Mar-00 \$4,500,000	\$0

Rochester Township Sewer Authority	roject	Purpose	Sewer/Water	Approved	Loan	Grant
Rochester Borough Sewer and Maintenance Authority         Construction         S-MA (Jul-19 Se) (2022,400 Purport Township Municipal Authority         Construction         S-MA (Jul-98 Sev22,400 Purport Township Municipal Authority         Construction         S-MA (Jul-98 Sev22,400 Purport Township Municipal Authority         Construction         S-MA (Jul-18 Sev22,400 Purport Township Municipal Authority         S-MA (Jul-18 Sev24 Sev22,400 Purport Township Municipal Authority         S-MA (Jul-18 Sev24 Sev22,400 Purport Township Municipal Authority         S-MA (Jul-19 Sev24 Sev22,400 Purport Township Municipal Authority         S-MA (Jul-19 Sev24 Sev24,400 Purport Township Municipal Authority         S-MA (Jul-19 Sev24,400 Purport Township Municipal Authority         S-MA (Jul-18 Sev34,400 Purport Township Municipal Authority         S-MA (Jul-18 Sev34,400 Purport Township Municipal Authority         S-MA (Jul-19 Sev34,400 Purport Township Municipal Authority         S-MA (Jul-19 Sev34,400 Purport Township Municipal Authority         S-MA (Jul-18 Sev34,000 Purport Township Municipal Authority         S-MA (Jul-19 Sev34,000 Purport Townsh	Potter Township	Construction	W-M	Apr-90	\$1,105,000	\$(
Rochester Township Sewer Authority         Construction         S-MA Jul-95 (1974)         \$202,400 (1974)           Vamport Township Municipal Authority         Construction         W-MA Jun-88 (1974)         \$154,170           North Sewickley Township Sewer Authority         Construction         S-MA Jul-12 (1974)         \$1,472,283 (1974)           STORTH Sewickley Township Sewer Authority         Construction         S-MA Jul-12 (1974)         \$1,472,283 (1974)           SEDFORD         S-MA Jul-13 (1974)         \$1,472,283 (1974)         \$1,772,283 (1974)           BEDFORD         S-MA Jul-19 (1974)         \$300,000         \$1,000           Bedford Borough Municipal Authority         Construction (1974)         \$340,000         \$1,000           Bedford Borough Municipal Authority         Construction (1974)         \$340,000	•	Construction	S-MA	_		\$2,295,000
Vanport Township Municipal Authority			S-MA		\$202,400	\$(
Namport Township Municipal Authority	<u> </u>					\$(
Rochester Borough Sewer & Maintenance Authority	· ·					\$(
Separation   Sema   Apr-13   \$1,495,803   \$55,815,083,309   \$11,285,803   \$1576,083,309   \$11,285,80	1 1					\$1,379,71
BEDFORD	·					\$590,394
BEDFORD	north seviciney to whomp sever fluctionity	construction	0 1111	11p1 13		\$11,283,37
BedFord Brough Municipal Authority					Ψ103,003,303	\$176,366,680
Bedford Borough Municipal Authority	BEDFORD					41.0,000,00
Bedford Borough Municipal Authority         Construction         S-MA         Mar-13         \$5,100,000         \$1,00           Bedford Borough Municipal Authority         Construction         S-MA         Jul-13         \$4,900,000           Bedford Borough Water Authority         Construction         S-MA         Jul-96         \$846,000           Bedford Township Municipal Authority         Construction         S-MA         Jul-96         \$348,000           Bedford Township Municipal Authority         Construction         W-MA         Jul-96         \$348,000           Bedford Township Municipal Authority         Construction         W-MA         Nov-13         \$1,330,000           Bedford Township Municipal Authority         Construction         W-MA         Jul-13         \$1,652,000           Bedford Township Municipal Authority         Construction         W-MA         Jul-13         \$3,785,000           Bedford Township Municipal Authority         Construction         W-MA         Jul-13         \$3,785,000           Bedford Township Municipal Authority         Construction         S-MA         Jul-13         \$3,785,000           Bedford Township Municipal Authority         Construction         S-MA         Jul-13         \$3,785,000           Bedford Township Municipal Authority         Construction		D&E	S-MA	Tul-99	\$300,000	\$
Bedford Borough Municipal Authority Bedford Borough Municipal Authority Construction Construction Construction Construction Construction S-MA Jul-96 Se46,000 Bedford Township Municipal Authority Construction Construction Construction W-MA Jul-96 Se46,000 Bedford Township Municipal Authority Construction Construction Construction W-MA Jul-96 Se46,000 Bedford Township Municipal Authority Construction Construction Construction W-MA Jul-96 Se46,000 Bedford Township Municipal Authority Construction W-MA Jul-13 Se45,000 Bedford Township Municipal Authority Construction W-MA Jul-13 Se45,000 Bedford Township Municipal Authority Construction W-MA Jul-13 Se80,000 Bedford Township Municipal Authority Construction W-MA Jul-13 Se80,000 Bedford Township Municipal Authority Construction W-MA Jul-13 Se83,308 Broad Top Township Broad Top Township Construction NFS-M Jul-13 Se83,308 Seroad Top Township Construction NFS-M Jul-13 Se83,308 Seroad Top Township Construction NFS-M Jul-19 Se86,000 Sex Powled Area Joint Municipal Authority Construction NFS-M Jul-13 Se83,308 Seroad Top Township Construction NFS-M Jul-19 Se86,000 Sex Powled Area Joint Municipal Authority Construction S-MA Jul-19 Se86,000 Sex Powled Area Joint Municipal Authority Construction NFS-M Jul-19 Sex Powled Area Joint Municipal Authority Construction S-MA May-13 Sex,000 Chestnut Ridge Area Joint Municipal Authority Construction S-MA May-13 Sex,000 Chestnut Ridge Area Joint Municipal Authority Construction S-MA Jul-99 Sex,126,000 Chestnut Ridge Area Joint Municipal Authority Construction S-MA Jul-13 Sex,000 Sex Powled Construction NFS-M Nov-13 Sex,000 Sex Powled Constructio		Construction				\$1,000,00
Bedford Borough Water Authority Bedford Township Municipal Authority Construction Chestnut Ridge Area Joint Municipal Authority Construction East Providence Township Municipal Authority Construction Ewerett Borough Area Municipal Authority Construction Ewerett Borough Mu						\$1,000,00
Redford Township Municipal Authority Construction Bedford Township Municipal Authority Construction S-MA Jul-96 S348,000 Bedford Township Municipal Authority Construction S-MA Nov-13 S1,330,000 Bedford Township Municipal Authority Construction S-MA Nov-13 S1,330,000 Bedford Township Municipal Authority Construction S-MA Jul-13 S1,680,000 Bedford Township Municipal Authority Construction S-MA Jul-13 S1,052,000 Bedford Township Municipal Authority Construction S-MA Jul-13 S3,785,000 Bedford Township Municipal Authority Construction S-MA Jul-13 S833,308 Broad Top Township Municipal Authority Construction S-MA Jul-13 S833,308 Broad Top Township Township Municipal Authority Construction S-MA Jul-13 S833,308 Broad Top Township Township Municipal Authority Construction S-MA Jul-13 S833,308 Broad Top Township Construction S-MA Jul-13 S833,308 S1 Construction S-MA Jul-13 S833,308 S1 Construction S-MA Jul-19 S5,328,300 Chestnut Ridge Area Joint Municipal Authority Construction Chestnut Ridge Area Joint Municipal Authority Construction S-MA Jul-98 S7,581,400 Chestnut Ridge Area Joint Municipal Authority Construction Chestnut Ridge Area Joint Municipal Authority Construction S-MA Jul-99 S2,432,600 Chestnut Ridge Area Joint Municipal Authority Construction S-MA Jul-98 S7,581,400 Chestnut Ridge Area Joint Municipal Authority Construction S-MA Jul-99 S2,432,600 Chestnut Ridge Area Joint Municipal Authority Construction S-MA Aug-89 S1,763,100 East Providence Township Municipal Authority Construction S-MA Jul-13 S806,667 S65 Seat St. Clair Township Municipal Authority Construction S-MA Jul-13 S806,667 S65 Seat St. Clair Township Municipal Authority Construction S-MA Jul-13 S2,892,620 S82,735 Everett Borough Area Municipal Authority Construction S-MA Jul-13 S2,892,620 S83,718 Everett Borough Area Municipal Authority Construction S-MA Jul-13 S2,892,620 S83,718 S82,892,800 S83,718 S84,800 S84,800 S85,800				U		\$
Bedford Township Municipal Authority Construction Bedford Township Municipal Authority Construction Construction Construction W-MA Nov-13 S1,330,000 Bedford Township Municipal Authority Construction W-MA Jan-13 S1,680,000 Bedford Township Municipal Authority Construction W-MA Jan-13 S1,052,000 Bedford Township Municipal Authority Construction W-MA Jan-13 S3,785,000 Bedford Township Municipal Authority Construction W-MA Jan-13 S3,785,000 Bedford Township Municipal Authority Construction W-MA Jul-13 S3,785,000 Bedford Township Municipal Authority Construction NPS-M Jul-13 S3,388 Broad Toy Township Municipal Authority Construction NPS-M Jul-13 S3,282,300 Chestnut Ridge Area Joint Municipal Authority Construction Chestnut Ridge Area Joint Municipal Authority Construction Chestnut Ridge Area Joint Municipal Authority Construction S-MA Jul-98 S2,432,600 Chestnut Ridge Area Joint Municipal Authority Construction S-MA May-13 S3,918,000 Chestnut Ridge Area Joint Municipal Authority Construction S-MA May-13 S2,267,400 East Providence Township Municipal Authority Construction S-MA Jul-09 S1,029,000 East Providence Township Municipal Authority Construction S-MA Jul-03 S3,188,000 S6667 S668 East Providence Township Municipal Authority Construction S-MA Jul-13 S80,667 S669 East Providence Township Municipal Authority Construction S-MA Jul-13 S80,667 S669 East Providence Township Municipal Authority Construction S-MA Jul-13 S80,667 S669 East Providence Township Municipal Authority Construction S-MA Jul-13 S80,667 S669 East Providence Township Municipal Authority Construction S-MA Jul-13 S80,667 S669 East Providence Township Municipal Authority Construction S-MA Jul-13 S80,667 S669 East Providence Township Municipal Authority Construction S-MA Jul-13 S80,667 S669 East Providence Township Municipal Authority Construction S-MA Jul-13 S80,667 S669 East Providence Township Municipal	· · · · · · · · · · · · · · · · · · ·					\$
Bedford Township Municipal Authority Construction Bedford Township Municipal Authority Construction W-MA Nov-13 S450,000 Bedford Township Municipal Authority Construction W-MA Jan-13 S1,052,000 Bedford Township Municipal Authority Construction S-MA Jan-13 S1,052,000 Bedford Township Municipal Authority Construction W-MA Jan-13 S3,785,000 Bedford Township Municipal Authority Construction W-MA Jul-13 S3,785,000 Bedford Township Municipal Authority Construction W-MA Jul-13 S3,785,000 Bedford Township Municipal Authority Construction W-MA Jul-13 S3,785,000 Bedford Township Municipal Authority Construction S-MA Jul-13 S833,308 S1 Chestnut Ridge Area Joint Municipal Authority Construction S-MA Mor-97 S5,328,300 Chestnut Ridge Area Joint Municipal Authority Construction Chestnut Ridge Area Joint Municipal Authority Construction S-MA Jul-98 S7,581,400 Chestnut Ridge Area Joint Municipal Authority Construction S-MA Mor-13 S2,267,400 East Providence Township Municipal Authority Construction S-MA Mor-13 S2,267,400 East Providence Township Municipal Authority Construction S-MA Jul-90 S1,029,000 East Providence Township Municipal Authority Construction S-MA Jul-13 S806,667 S68 East St. Clair Township Municipal Authority Construction S-MA Jul-13 S806,667 S68 Everett Borough Construction S-MA Jul-13 S806,667 S68 Everett Borough Construction S-MA Jul-13 S806,667 S68 Everett Borough Area Municipal Authority Construction S-MA Jul-13 S806,667 S68 Everett Borough Area Municipal Authority Construction S-MA Jul-13 S806,667 S68 S68 Everett Borough Area Municipal Authority Construction S-MA Jul-13 S806,667 S68 S69 Everett Borough Area Municipal Authority Construction S-MA Jul-13 S806,667 S68 S69 Everett Borough Area Municipal Authority Construction S-MA Jul-13 S806,667 S68 S69 Everett Borough Area Municipal Authority Construction S-MA Jul-13 S806,667 S68 S69 Everett Borough Area Municipal Authority Construction S-MA Mar-13 S2,892,620 S88 S89 S89 S89 S89 S89 S89 S89 S89 S89						\$
Bedford Township Municipal Authority Construction Bedford Township Municipal Authority Construction Construction S-MA Jan-13 S1,680,000 Bedford Township Municipal Authority Construction S-MA Jul-13 S3,785,000 Bedford Township Municipal Authority Construction S-MA Jul-13 S3,785,000 Bedford Township Municipal Authority Construction S-MA Jul-13 S3,785,000 Bedford Township Municipal Authority Construction S-MA Jul-13 S0 S1 Chestnut Ridge Area Joint Municipal Authority Construction Chestnut Ridge Area Joint Municipal Authority Construction S-MA Jul-99 S2,432,600 Chestnut Ridge Area Joint Municipal Authority Construction S-MA Jul-99 S2,432,600 Chestnut Ridge Area Joint Municipal Authority Construction S-MA Mar-13 S3,918,000 Chestnut Ridge Area Joint Municipal Authority Construction S-MA Mar-13 S2,267,400 East Providence Township Municipal Authority Construction S-MA Aug-89 S1,763,100 East Providence Township Municipal Authority Construction S-MA Aug-89 S1,763,100 East Providence Township Municipal Authority Construction S-MA Apr-90 S729,047 S26 East St. Clair Township Municipal Authority Construction S-MA Apr-90 S729,047 S26 Everett Borough Construction S-MA Apr-90 S729,047 S26 Everett Borough Area Municipal Authority Construction S-MA Apr-90 S729,047 S26 Everett Borough Area Municipal Authority Construction S-MA Mar-13 S2,825,000 Hyndman Borough Construction S-MA Mar-13 S2,825,000 Hyndman Borough Construction S-MA Apr-90 S37,761 S85 Everett Borough Area Municipal Authority Construction S-MA Apr-90 S37,781 S85 Everett Borough Area Municipal Authority Construction S-MA Apr-90 S37,781 S85 Everett Borough Area Municipal Authority Construction S-MA Apr-90 S37,781 S85 Everett Borough Area Municipal Authority Construction S-MA Apr-90 S37,781 S85 S80,000 S80,785 S80,						\$
Bedford Township Municipal Authority Construction S-MA Jul-13 S3,785,000 Bedford Township Municipal Authority Construction S-MA Jul-13 S33,785,000 Bedford Township Municipal Authority Construction NPS-M Jul-13 S3,785,000 Chestnut Ridge Area Joint Municipal Authority Construction S-MA Mar-97 S5,328,300 Chestnut Ridge Area Joint Municipal Authority Construction S-MA Jul-98 S7,581,400 Chestnut Ridge Area Joint Municipal Authority Construction S-MA May-13 S3,918,000 Chestnut Ridge Area Joint Municipal Authority Construction S-MA May-13 S3,918,000 Chestnut Ridge Area Joint Municipal Authority Construction S-MA May-13 S2,267,400 East Providence Township Municipal Authority Construction S-MA Jul-99 S1,763,100 East Providence Township Municipal Authority Construction S-MA Jul-13 S806,667 S65 East St. Clair Township Municipal Authority Construction S-MA Jul-13 S806,667 S66 East St. Clair Township Municipal Authority Construction S-MA Jul-13 S806,667 S66 East St. Clair Township Municipal Authority Construction S-MA Jul-13 S806,667 S66 East St. Clair Township Municipal Authority Construction S-MA Jul-13 S297,350 Everett Borough Construction S-MA Jul-13 S297,350 Everett Borough Area Municipal Authority Construction S-MA Jul-13 S2,892,620 Hyndman Borough Construction S-MA Mar-13 S2,892,620 Hyndman Borough Construction S-MA Apr-90 S33,718 Hyndman Borough Construction S-MA Apr-90 S33,718 Everett Borough Municipal Authority Construction S-MA Apr-90 S33,718 S80 S80 S80 S80 S80 S80 S80 S80 S80 S8	1 1					\$
Bedford Township Municipal Authority  Construction  S-MA  Jan-13  \$1,052,000  Bedford Township Municipal Authority  Construction  W-MA  Jul-13  \$380,000  Bedford Township Municipal Authority  Construction  W-MA  Jul-13  \$3,785,000  Bedford Township Municipal Authority  Construction  NPS-M  Jul-13  \$3,785,000  Bedford Township Municipal Authority  Construction  NPS-M  Jul-13  \$5,328,308  SCONSTRUCTION  NPS-M  Jul-13  \$5,328,300  Chestnut Ridge Area Joint Municipal Authority  Construction  S-MA  Jul-98  \$7,581,400  Chestnut Ridge Area Joint Municipal Authority  Construction  Chestnut Ridge Area Joint Municipal Authority  Construction  Chestnut Ridge Area Joint Municipal Authority  Construction  S-MA  Jul-98  \$7,581,400  Chestnut Ridge Area Joint Municipal Authority  Construction  S-MA  May-13  \$3,918,000  Chestnut Ridge Area Joint Municipal Authority  Construction  S-MA  May-13  \$2,267,400  Beast Providence Township Municipal Authority  Construction  S-MA  Aug-89  \$1,763,100  Beast Providence Township Municipal Authority  Construction  S-MA  Jul-10  \$80,667  \$66  \$66  Set St. Clair Township Municipal Authority  Construction  S-MA  Jul-10  \$80,667  \$66  \$66  Set St. Clair Township Municipal Authority  Construction  S-MA  Jul-13  \$806,667  \$66  Set St. Clair Township Municipal Authority  Construction  S-MA  Apr-90  \$729,047  \$22  Everett Borough  Construction  P-M  Nov-13  \$27,750  Set Set Providence Township Municipal Authority  Construction  S-MA  Apr-90  \$729,047  \$26  Everett Borough Area Municipal Authority  Construction  S-MA  Apr-90  \$73,750  Set Set St. Clair Township Municipal Authority  Construction  S-MA  Apr-90  \$73,750  Set Set St. Apr-90  S						\$
Bedford Township Municipal Authority Construction W-MA Jul-13 S3,880,000 Bedford Township Municipal Authority Construction W-MA Jul-13 S3,785,000 Bedford Township Municipal Authority Construction S-MA Jul-13 S3,883,308 Broad Top Township Chestnut Ridge Area Joint Municipal Authority Construction Chestnut Ridge Area Joint Municipal Authority Construction Chestnut Ridge Area Joint Municipal Authority Construction S-MA Jul-98 S7,581,400 Chestnut Ridge Area Joint Municipal Authority Construction S-MA Jul-99 S2,432,600 Chestnut Ridge Area Joint Municipal Authority Construction Chestnut Ridge Area Joint Municipal Authority Construction S-MA May-13 S3,918,000 Chestnut Ridge Area Joint Municipal Authority Construction S-MA May-13 S3,918,000 Chestnut Ridge Area Joint Municipal Authority Construction S-MA May-13 S3,918,000 Chestnut Ridge Area Joint Municipal Authority Construction S-MA May-13 S3,918,000 Chestnut Ridge Area Joint Municipal Authority Construction S-MA May-13 S3,918,000 East Providence Township Municipal Authority Construction S-MA Jul-00 S1,029,000 East Providence Township Municipal Authority Construction S-MA Api-90 S729,047 S26 Everett Borough Construction F-M Nov-13 S297,350 Everett Borough Area Municipal Authority Construction F-M Nov-13 S297,350 Everett Borough Area Municipal Authority Construction S-MA May-13 S2,892,620 Hyndman Borough Construction S-M May-13 S2,892,620 Hyndman Borough D&E W-M Api-90 S33,718 Hyndman Borough D&E W-M Api-90 S33,718 Hyndman Borough Construction W-M Aug-89 S20,000 Experiment Municipal Authority Construction S-MA Api-90 S33,718 S22,500 Saxton Borough Municipal Authority Construction S-MA Api-90 S32,718 S22,500 Saxton Borough Municipal Authority Construction S-MA Api-90 S37,78 S3,78 S6C Schellsburg Municipal Authority Construction S-MA Api-90 S92,500 Saxton Borough Municipal Authority Construction S-MA Api-91 S71,637 S5C Saxton Borough Municipal Authority Construction S-MA Api-91 S71,637 S5C Saxton Borough Municipal Authority Construction S-MA Api-90 S92,500 S75,631,624 S7	1 1					\$
Bedford Township Municipal Authority  Construction  S-MA  Jul-13  S3,785,000  Bedford Township Municipal Authority  Construction  NPS-M  Jul-13  S0  S2  Chestnut Ridge Area Joint Municipal Authority  Construction  S-MA  Mon-97  S5,328,300  Chestnut Ridge Area Joint Municipal Authority  Construction  S-MA  Jul-98  S7,581,400  Chestnut Ridge Area Joint Municipal Authority  Construction  S-MA  Jul-98  S2,432,600  Chestnut Ridge Area Joint Municipal Authority  Construction  S-MA  Jul-98  S2,432,600  Chestnut Ridge Area Joint Municipal Authority  Construction  S-MA  Mur-13  S3,918,000  Chestnut Ridge Area Joint Municipal Authority  Construction  S-MA  Mur-13  S2,267,400  Bast Providence Township Municipal Authority  Construction  S-MA  Jul-08  S1,029,000  East Providence Township Municipal Authority  Construction  S-MA  Jul-13  S806,667  S65  S65  S65  S65  S65  S65  S65						\$
Bedford Township Municipal Authority Construction Broad Top Township Construction Chestmut Ridge Area Joint Municipal Authority Construction				U		\$
Broad Top Township Chestnut Ridge Area Joint Municipal Authority Construction S-MA Mar-97 S5,228,300 Chestnut Ridge Area Joint Municipal Authority Construction Chestnut Ridge Area Joint Municipal Authority Construction S-MA Jul-98 S7,581,400 Chestnut Ridge Area Joint Municipal Authority Construction S-MA Jul-99 S2,432,600 Chestnut Ridge Area Joint Municipal Authority Construction S-MA May-13 S2,918,000 Chestnut Ridge Area Joint Municipal Authority Construction S-MA May-13 S3,918,000 Chestnut Ridge Area Joint Municipal Authority Construction S-MA May-13 S2,267,400 East Providence Township Municipal Authority Construction S-MA Jul-00 S1,029,000 East Providence Township Municipal Authority Construction S-MA Jul-13 S806,667 S65 East St. Clair Township Municipal Authority Construction S-MA Apr-90 S729,047 S26 Everett Borough Construction NPS-M Jul-13 S805,667 S65 Everett Borough Area Municipal Authority Construction NPS-M Jul-13 S805,667 S65 Everett Borough Area Municipal Authority Construction NPS-M Jul-13 S805,667 S65 Everett Borough Area Municipal Authority Construction NPS-M Jul-13 S805,667 S65 Everett Borough Area Municipal Authority Construction NPS-M Jul-13 S805,667 S65 Everett Borough Area Municipal Authority Construction NPS-M Jul-13 S82,892,620 Hyndman Borough Construction NPS-M Mar-13 S82,892,620 Hyndman Borough NPM Apr-90 S83,718 Hyndman Borough NPM Apr-90 S83,718 New Enterprise Water Association Construction NP-M Mar-93 S82,822 S25 New Enterprise Water Association Construction NP-M Mar-93 S82,000 Saxton Borough Municipal Authority Construction NP-M Mar-93 S82,000 Saxton Borough Municipal Authority Construction NP-M Mar-93 S82,000 Saxton Borough Municipal Authority Construction NP-M Mar-93 S82,000 S82 S82 S83 S84 S97 S94,000 S84 S85,000 S84 S87,5631,624 S85 S83,13 S8ERKS						\$
Chestnut Ridge Area Joint Municipal Authority Chestnut Ridge Area Joint Municipal Authority Construction Constru						\$35,07
Chestnut Ridge Area Joint Municipal Authority Construction S-MA May-13 S2,432,600 Chestnut Ridge Area Joint Municipal Authority Construction S-MA May-13 S2,267,400 East Providence Township Municipal Authority Construction S-MA Aug-89 S1,763,100 East Providence Township Municipal Authority Construction S-MA Jul-00 S1,029,000 East Providence Township Municipal Authority Construction S-MA Jul-13 S806,667 S65 East St. Clair Township Municipal Authority Construction S-MA Aug-89 S1,763,100 East Providence Township Municipal Authority Construction S-MA Jul-13 S806,667 S65 East St. Clair Township Municipal Authority Construction S-MA Apr-90 S729,047 S26 Everett Borough Construction F-M Nov-13 S297,350 Everett Borough Area Municipal Authority Construction NPS-M Jul-13 S0 S13 Everett Borough Area Municipal Authority Construction W-MA Jul-13 S522,500 Hopewell Township Construction W-M Aug-89 S1,763,100 S85 Everett Borough Area Municipal Authority Construction W-MA Apr-90 S73,761 S85 Everett Borough Area Municipal Authority Construction W-M Aug-89 S200,000 Hyndman Borough D&E W-M Apr-90 S33,718 Hyndman Borough Construction W-M Aug-89 S520,000 S6xton Borough Municipal Authority Construction W-M Aug-89 S520,000 S6xton Borough Municipal Authority Construction W-M Aug-89 S520,000 S6xton Borough Municipal Authority Construction S-MA Apr-90 S33,718 S22,500 S6xellsburg Municipal Authority Construction S-MA Apr-90 S75,631,624 S75,631,624 S75,631,624 S75,631,624 S75,631,624 S75,631,624 S75,631,624 S75,631,624 S75,631,624						
Chestnut Ridge Area Joint Municipal Authority Chestnut Ridge Area Joint Municipal Authority Chestnut Ridge Area Joint Municipal Authority Construction Construction Construction Construction S-MA May-13 S2,267,400  East Providence Township Municipal Authority Construction Construction Construction S-MA Mug-89 S1,763,100  East Providence Township Municipal Authority Construction Construction Construction S-MA Jul-00 S1,029,000  East Providence Township Municipal Authority Construction Construction Construction S-MA Aug-89 S1,763,100  East St. Clair Township Municipal Authority Construction S-MA Apr-90 S729,047 S26  Everett Borough Construction F-M Nov-13 S297,350  Everett Borough Construction NPS-M Jul-13 S0 S13  Everett Borough Area Municipal Authority Construction S-MA Mar-13 S773,761 S85  Everett Borough Area Municipal Authority Construction S-MA Mar-13 S22,500 Hopewell Township Construction W-M Aug-89 S200,000 Hyndman Borough Construction W-M Aug-89 S200,000 Hyndman Borough Construction W-M Aug-89 S200,000  Hyndman Borough Construction W-M Aug-89 S200,000 Saxton Borough Municipal Authority Construction W-M Aug-80 S25  S25  S25  S25  S26  S27  S28  S27  S28  S28  S29  S29  S29  S29  S29  S29						\$
Chestnut Ridge Area Joint Municipal Authority Chestnut Ridge Area Joint Municipal Authority Construction Chestnut Ridge Area Joint Municipal Authority Construction East Providence Township Municipal Authority Construction Cons						\$
Chestnut Ridge Area Joint Municipal Authority East Providence Township Municipal Authority Construction East Providence Township Municipal Authority Construction East St. Clair Township Municipal Authority Construction East St. Clair Township Municipal Authority Construction Everett Borough Everett Borough Everett Borough Everett Borough Construction Everett Borough Area Municipal Authority Construction Everett Borough				U		\$
East Providence Township Municipal Authority East St. Clair Township Municipal Authority Construction East St. Clair Township Municipal Authority Construction East St. Clair Township Municipal Authority Construction Everett Borough Everett Borough Everett Borough Everett Borough Area Municipal Authority Construction Everett Borough Everett Borough Everett Borough Everett Borough Area Municipal Authority Construction Everett Borough Everet						\$
East Providence Township Municipal Authority Construction East Providence Township Municipal Authority Construction East Providence Township Municipal Authority Construction East St. Clair Township Municipal Authority Construction Everett Borough Construction Everett Borough Everett Borough Everett Borough Area Municipal Authority Construction Everett Borough Area Municipal Authority Everett Borough Everett Borough Area Municipal Authority Everett Borough Everet						\$
East Providence Township Municipal Authority Construction East St. Clair Township Municipal Authority Construction Everett Borough Construction Everett Borough Construction Everett Borough Everett Borough Area Municipal Authority Construction Everett Borough Everett Borough Everett Borough Area Municipal Authority Construction Everett Borough				_		\$
East St. Clair Township Municipal Authority Everett Borough Everett Borough Everett Borough Construction F-M Nov-13 S297,350 Everett Borough Everett Borough Construction NPS-M Jul-13 S0 \$12 Everett Borough Area Municipal Authority Construction Everett Borough Municipal Every	1 1			U		\$
Everett Borough Everett Borough Everett Borough Everett Borough Everett Borough Everett Borough Area Municipal Authority Construction Everett Borough Mar-13 Sp2,892,620 Hyndman Borough Construction Everett Borough Evereth Everett Borough Evereth Everet						\$693,33
Everett Borough Everett Borough Area Municipal Authority Everett Borough Area Municipal Authority Everett Borough Area Municipal Authority Construction Everett Borough Area Municipal Authority D&E W-M Apr-90 S2,892,620 Hyndman Borough Hyndman Borough D&E W-M Apr-90 S33,718 Hyndman Borough More S580,282 S25 New Enterprise Water Association Construction W-M Mar-93 S580,282 S25 New Enterprise Water Association Construction W-M Mar-93 S529,000 Saxton Borough Municipal Authority Construction S-MA Nov-13 S410,000 Saxton Borough Municipal Authority Construction S-MA Jan-13 S1,464,000 S3,76 Schellsburg Municipal Authority D&E S-M Apr-90 S92,500 Schellsburg Municipal Authority Construction S-MA Apr-91 S710,871 S50 Snake Spring Township Municipal Authority D&E W-MA Jul-00 S250,000 Snake Spring Township Municipal Authority Construction S-MA Nov-13 S193,700 Snake Spring Township Municipal Authority Construction S-MA Apr-14 S5,500,000 West Providence Township Municipal Authority Construction W-MA Mar-13 S492,000 S75,631,624 S75,631,624 S75,631,624 S75,631,624 S75,631,624 S75,631,624	2 2			_		\$268,74
Everett Borough Area Municipal Authority  Everett Borough Area Municipal Authority  Construction  Co						\$
Everett Borough Area Municipal Authority  Hopewell Township  Construction  S-M  Mar-13  \$2,892,620  Hyndman Borough  Hyndman Borough  Byndman Borough  Hyndman Borough  Construction  Construction  W-M  Mar-93  \$580,282  \$25  \$25  New Enterprise Water Association  Construction  Construction  W-MA  Mar-93  \$529,000  Saxton Borough Municipal Authority  Construction  S-MA  Nov-13  \$410,000  Saxton Borough Municipal Authority  Construction  S-MA  Mar-13  \$2,250,000  Scatton Borough Municipal Authority  Construction  S-MA  Jan-13  \$1,464,000  \$3,76  Saxton Borough Municipal Authority  Construction  S-MA  Apr-90  \$92,500  Schellsburg Municipal Authority  Construction  S-MA  Apr-91  \$710,871  \$50  Snake Spring Township Municipal Authority  D&E  W-MA  Jul-00  \$250,000  Snake Spring Township Municipal Authority  D&E  W-MA  Jul-00  \$250,000  Snake Spring Township Municipal Authority  Construction  S-MA  Nov-13  \$193,700  Snake Spring Township Municipal Authority  Construction  S-MA  Apr-14  \$5,500,000  West Providence Township Municipal Authority  Construction  S-MA  Apr-14  \$5,500,000  \$75,631,624  \$75,631,624  \$75,631,624  \$75,631,624						\$137,80
Hopewell Township Construction Hyndman Borough Construction Hyndman Borough D&E W-M Apr-90 S33,718 Hyndman Borough Construction W-M Apr-90 S33,718 Hyndman Borough Construction W-M Mar-93 S580,282 S25 New Enterprise Water Association Construction W-P Jul-13 S1,200,000 Saxton Borough Municipal Authority Construction S-MA Nov-13 S410,000 Saxton Borough Municipal Authority Construction W-MA Mar-13 S2,250,000 Saxton Borough Municipal Authority Construction S-MA Jan-13 S2,250,000 Schellsburg Municipal Authority D&E S-M Apr-90 S92,500 Schellsburg Municipal Authority Construction S-MA Apr-91 S710,871 S50 Snake Spring Township Municipal Authority D&E W-MA Jul-00 S258,000 Snake Spring Township Municipal Authority Construction S-MA Nov-13 S193,700 Snake Spring Township Municipal Authority Construction S-MA Nov-13 S193,700 Snake Spring Township Municipal Authority Construction S-MA Nov-13 S193,700 Snake Spring Township Municipal Authority Construction S-MA Nov-13 S193,700 Snake Spring Township Municipal Authority Construction S-MA Apr-14 S5,500,000 West Providence Township Municipal Authority Construction W-MA Mar-13 S492,000 S75,631,624 S75,631,624 S75,631,624 S75,631,624 S75,631,624 S75,631,624						\$856,23
Hyndman Borough Hyndman Borough D&E W-M Apr-90 \$33,718 Hyndman Borough Construction W-M Mar-93 \$580,282 \$25 New Enterprise Water Association Construction W-P Jul-13 \$1,200,000 Saxton Borough Municipal Authority Construction S-MA Nov-13 \$410,000 Saxton Borough Municipal Authority Construction S-MA Mar-13 \$2,250,000 Saxton Borough Municipal Authority Construction S-MA Jan-13 \$1,464,000 \$3,76 Schellsburg Municipal Authority D&E S-M Apr-90 \$92,500 Schellsburg Municipal Authority Construction S-MA Apr-91 \$710,871 \$50 Snake Spring Township Municipal Authority D&E W-MA Jul-00 Saxton Borough Municipal Authority Construction S-MA Apr-91 \$710,871 \$50 Snake Spring Township Municipal Authority D&E W-MA Jul-00 \$250,000 Snake Spring Township Municipal Authority Construction S-MA Nov-13 \$193,700 Snake Spring Township Municipal Authority Construction S-MA Nov-13 \$193,700 Snake Spring Township Municipal Authority Construction S-MA Apr-14 \$5,500,000 West Providence Township Municipal Authority Construction W-MA Mar-13 \$492,000 Woodbury Water Authority Construction W-MA Mar-13 \$492,000 S75,631,624 \$7,56 \$83,13						\$
Hyndman Borough  Hyndman Borough  Construction  W-M  Mar-93  \$580,282  \$250,000  Saxton Borough Municipal Authority  Construction  Saxton Borough Municipal Authority  Saxton Borough Municipal Authority  Construction  Saxton Borough Municipal Authority  Saxton Borough Municipal Authority  Construction  Saxton Borough Municipal Authority  Saxton Borough Municipal Authority  Construction  Saxton Borough Municipal Authority  Saxton Borough Municipal Authority  Construction  Saxton Borough Municipal Authority  Saxton Borough Municipal Authority  Construction  Saxton Borough Municipal Authority	•					\$
Hyndman Borough  New Enterprise Water Association  Saxton Borough Municipal Authority  Saxton Borough Municipal Authority  Construction  Saxton Borough Municipal Saxton	· ·					\$
New Enterprise Water Association  Construction  W-P  Jul-13  \$1,200,000  Saxton Borough Municipal Authority  Construction  S-MA  Nov-13  \$410,000  Saxton Borough Municipal Authority  Construction  S-MA  Mar-93  \$529,000  Saxton Borough Municipal Authority  Construction  S-MA  Mar-13  \$2,250,000  Saxton Borough Municipal Authority  Construction  S-MA  Jan-13  \$1,464,000  \$3,76  Schellsburg Municipal Authority  D&E  S-M  Apr-90  \$92,500  Schellsburg Municipal Authority  Construction  S-MA  Apr-91  \$710,871  \$50  Snake Spring Township Municipal Authority  D&E  W-MA  Jul-00  \$250,000  Snake Spring Township Municipal Authority  Construction  S-MA  Nov-13  \$193,700  Snake Spring Township Municipal Authority  Construction  S-MA  Apr-14  \$5,500,000  West Providence Township Municipal Authority  Construction  W-MA  Mar-13  \$492,000  \$75,631,624  \$7,50  \$83,13  BERKS	•			-		\$
Saxton Borough Municipal Authority  Construction Saxton Borough Municipal Authority Construction Saxton Borough Municipal Authority Construction Saxton Borough Municipal Authority Construction Saxton Borough Municipal Authority Construction Saxton Borough Municipal Authority Construction Saxton Borough Municipal Authority Construction Saxton Borough Municipal Authority Construction Saxton Borough Municipal Authority Saxton Borough Municipal Authority Construction Saxton Borough Municipal Authority Saxton Borough Municipal Authority D&E Saxton Borough Municipal Authority D&E Saxton Borough Municipal Authority Construction Saxton Borough Municipal Authority D&E Saxton Borough Municipal Authority Construction Saxton Borough Municipal Authority Saxton Borough Municipal Authority Construction Saxton Borough Municipal Authority Construction Saxton Borough Municipal Authority Saxton Borough Municipal Authority Construction Saxton Borough Municipal Saxton Saxton Borou						\$250,00
Saxton Borough Municipal Authority  Saxton Borough Municipal Authority  Construction  S-MA  Mar-13  \$2,250,000  Saxton Borough Municipal Authority  Construction  S-MA  Jan-13  \$1,464,000  \$3,76  Schellsburg Municipal Authority  D&E  S-M  Apr-90  \$92,500  Schellsburg Municipal Authority  Construction  S-MA  Apr-91  \$710,871  \$50  Snake Spring Township Municipal Authority  D&E  W-MA  Jul-00  \$250,000  Snake Spring Township Municipal Authority  Construction  S-MA  Nov-13  \$193,700  Snake Spring Township Municipal Authority  Construction  S-MA  Nov-13  \$193,700  Snake Spring Township Municipal Authority  Construction  S-MA  Nov-13  \$193,700  Snake Spring Township Municipal Authority  Construction  S-MA  Apr-14  \$5,500,000  West Providence Township Municipal Authority  Construction  W-MA  Mar-13  \$492,000  \$75,631,624  \$7,50  \$83,13  BERKS						\$
Saxton Borough Municipal Authority  Construction Saxton Borough Municipal Authority Construction Saxton Borough Municipal Authority Construction Saxton Borough Municipal Authority Construction Saxton Borough Municipal Authority Construction Saxton Borough Municipal Authority Saxton Borough Municipal Authority D&E Saxton Borough Municipal Authority Construction Saxton Borough Municipal Authority D&E Saxton Borough Municipal Authority Construction Saxton Borough Municipal Authority Saxton Borough Municipal Authority Construction Saxton Borough Municipal Saxton Saxton Borough Munic				Mar-93		\$
Saxton Borough Municipal Authority  Schellsburg Municipal Authority  D&E  S-M  Apr-90  \$92,500  Schellsburg Municipal Authority  Construction  S-MA  Apr-91  \$710,871  \$50  Snake Spring Township Municipal Authority  D&E  W-MA  Jul-00  \$250,000  Snake Spring Township Municipal Authority  Construction  S-MA  Nov-13  \$193,700  Snake Spring Township Municipal Authority  Construction  S-MA  Nov-13  \$193,700  Snake Spring Township Municipal Authority  Construction  S-MA  Nov-13  \$3,000,000  W-MA  Jun-13  \$3,000,000  Snake Spring Township Municipal Authority  Construction  S-MA  Apr-14  \$5,500,000  Woodbury Water Authority  Construction  W-MA  Mar-13  \$492,000  \$75,631,624  \$7,50  \$83,13						\$
Schellsburg Municipal Authority  D&E  W-MA  Jul-00  \$250,000  \$193,700  Snake Spring Township Municipal Authority  Construction  W-MA  Jan-13  \$3,000,000  West Providence Township Municipal Authority  Construction  W-MA  Mar-13  \$492,000  \$75,631,624  \$7,50  \$83,13		Construction	W-MA	Mar-13	\$2,250,000	\$
Schellsburg Municipal Authority  Some Spring Township Municipal Authority  Construction  Some Some Marcha  Jan-13  \$3,000,000  West Providence Township Municipal Authority  Construction  Some Marcha  Apr-14  \$5,500,000  Woodbury Water Authority  Construction  Woman  Woman  Some Spring Township Municipal Authority  Construction  Some Marcha  Apr-14  Some Spring Township Municipal Authority  Some Marcha  Some Spring Township Municipal Authority  Construction  Some Marcha  Some Marcha  Some Spring Township Municipal Authority  Construction  Some Marcha  Some M						\$3,766,00
Snake Spring Township Municipal Authority  Snake Spring Township Municipal Authority  D&E  W-MA  Jul-00  \$250,000  Snake Spring Township Municipal Authority  Construction  S-MA  Nov-13  \$193,700  Snake Spring Township Municipal Authority  Construction  W-MA  Jan-13  \$3,000,000  West Providence Township Municipal Authority  Woodbury Water Authority  Construction  Construction  W-MA  Mar-14  \$5,500,000  W-MA  Mar-13  \$492,000  \$75,631,624  \$7,500  \$83,130  BERKS				-		\$
Snake Spring Township Municipal Authority  Snake Spring Township Municipal Authority  Construction  S-MA  Nov-13  \$193,700  Snake Spring Township Municipal Authority  Construction  W-MA  Jan-13  \$3,000,000  West Providence Township Municipal Authority  Construction  W-MA  Apr-14  \$5,500,000  Woodbury Water Authority  Construction  W-MA  Mar-13  \$492,000  \$75,631,624  \$7,50  \$83,13				_		\$500,00
Snake Spring Township Municipal Authority  Construction S-MA Nov-13 \$193,700 Snake Spring Township Municipal Authority Construction W-MA Jan-13 \$3,000,000 West Providence Township Municipal Authority Construction W-MA Mar-14 \$5,500,000 W-MA Mar-13 \$492,000 \$75,631,624 \$7,50 \$83,13		Construction	S-MA	Mar-96	\$588,000	\$
Snake Spring Township Municipal Authority  West Providence Township Municipal Authority  Construction  S-MA  Apr-14  \$5,500,000  Woodbury Water Authority  Construction  W-MA  Mar-13  \$492,000  \$75,631,624  \$7,500  \$83,130  BERKS	Snake Spring Township Municipal Authority	D&E	W-MA	Jul-00	\$250,000	\$
West Providence Township Municipal Authority Woodbury Water Authority Construction W-MA Apr-14 \$5,500,000 \$492,000 \$75,631,624 \$7,50 \$83,13	Snake Spring Township Municipal Authority	Construction	S-MA	Nov-13	\$193,700	\$
West Providence Township Municipal Authority Construction W-MA Apr-14 \$5,500,000 W-MA Mar-13 \$492,000 \$75,631,624 \$7,50 \$83,13	Snake Spring Township Municipal Authority	Construction	W-MA	Jan-13	\$3,000,000	\$
Woodbury Water Authority         Construction         W-MA         Mar-13         \$492,000           \$75,631,624         \$7,50           \$83,13   BERKS						\$
\$75,631,624 \$7,50 \$83,13 BERKS				_		\$
\$83,13 BERKS	J					\$7,507,18
BERKS					, ,	\$83,138,81
Al	BERKS					<u> </u>
Alsace lownsnip D&E S-M Nov-13 \$450.310	Alsace Township	D&E	S-M	Nov-13	\$450,310	\$

Project	Purpose	Sewer/Water	Approved	Loan	Grant
Alsace Township	Construction	S-M	Jul-13	\$3,221,293	\$242,297
Amity Township	Construction	S-M	Jan-13	\$686,019	\$242,297
Berks County Conservation District	Construction	NPS-MA	Oct-13	\$764,980	\$0
Berks County Conservation District	Construction	NPS-MA	Oct-13	\$300,514	\$0
Berks County Conservation District	Construction	NPS-MA		\$300,314	\$1,913,294
Bern Township Municipal Authority			Apr-13		
	Construction	S-MA	Mar-94	\$2,750,135	\$0
Bern Township Municipal Authority	Construction	S-MA	Jul-13	\$742,265	\$0
Bern Township Municipal Authority	Construction	S-MA	Nov-13	\$4,849,578	\$0
Bernville Borough	Construction	S-M	Mar-99	\$3,491,498	\$175,000
Bethel Township Municipal Authority	Construction	S-MA	Apr-13	\$5,724,558	\$715,768
Boyertown Borough	Construction	S-M	Oct-91	\$361,980	\$0
Christman Lake	Construction	S-P	Jul-00	\$1,693,000	\$0
Colebrookdale Township	Construction	F-M	Jul-97	\$187,482	\$0
Colebrookdale Township	Construction	F-M	Jul-13	\$630,000	\$0
Colebrookdale Township	Construction	F-M	Mar-13	\$310,000	\$0
Douglas Township	Construction	S-M	Nov-97	\$2,159,000	\$0
East Penn Manufacturing Co., Inc.	Construction	S-P	Oct-13	\$6,416,800	\$0
Exeter Township	Construction	F-M	Jul-13	\$299,193	\$0
Fisherman's Paradise (Wm. E. Brady dba Castle Lake)	Construction	S-P	Nov-95	\$50,000	\$0
Fleetwood Borough Authority	Construction	S-MA	Dec-88	\$1,472,671	\$0
Fleetwood Borough Authority	Construction	W-MA	Apr-90	\$841,663	\$0
Geigertown Water Company	Construction	W-P	Jul-99	\$170,997	\$0
Lenhartsville Borough	Construction	S-M	Nov-13	\$516,764	\$789,691
Lenhartsville Borough	Construction	S-M	Mar-13	\$636,514	\$1,214,091
Maidencreek Township Water Authority	Construction	W-MA	Aug-89	\$624,750	\$0
Martin Retirement Village	Construction	S-P	Jul-13	\$267,693	\$0
Maxatawny Township Municipal Authority	Construction	S-MA	Nov-97	\$1,311,910	\$0
Maxatawny Township Municipal Authority	Construction	S-MA	Jul-13	\$3,359,551	\$0
Oley Township Municipal Authority	Construction	W-MA	Dec-88	\$200,000	\$0
Oley Township Municipal Authority	Construction	W-MA	Apr-90	\$190,000	\$0
Perry Township Municipal Authority	Construction	S-MA	Mar-94	\$3,579,239	\$250,000
Perry Township Municipal Authority	Construction	S-MA	Nov-13	\$1,825,378	\$0
Reading Area Water Authority	Construction	W-MA	Jul-90	\$20,000,000	\$0
Reading Area Water Authority	Construction	W-MA	Jul-97	\$2,819,500	\$0
Reading Area Water Authority	Construction	W-MA	Jul-13	\$6,550,000	\$0
Reading City	Construction	S-M	Apr-13	\$10,013,950	\$0
Richmond Township	Construction	S-M	Mar-13	\$3,156,762	\$673,238
Richmond Township	Construction	S-M	Oct-13	\$1,600,200	\$075,250
Richmond Township	Construction	S-M	Oct-13	\$631,849	\$1,095,351
Shoemakersville Borough	Construction	W-M	Mar-89	\$189,000	\$1,095,551
Shoemakersville Borough	Construction	W-M	Nov-99	\$1,600,000	\$0 \$0
Sinking Springs Borough	Construction	F-M			\$0 \$0
			Jul-13	\$740,500	
Sinking Springs Borough	Construction	S-M	Apr-13	\$5,500,000	\$0 ¢0
Strausstown Borough	D&E	S-M	Mar-13	\$268,500	\$0
Strausstown Borough	Construction	S-M	Oct-13	\$3,153,018	\$464,724
Tilden Township	Construction	S-M	Apr-13	\$5,345,000	\$0
Topton Borough	Construction	S-M	Jul-00	\$2,114,000	\$0
Tulpehocken Township	D&E	S-M	Nov-00	\$468,000	\$0
Western Berks Water Authority	Construction	W-MA	Jul-13	\$3,123,918	\$0
Womelsdorf-Robesonia Joint Authority	Construction	W-MA	Jul-90	\$752,625	\$0
				\$118,112,557	\$7,533,454
					\$125,646,011
BLAIR					
Allegheny Township Sewer and Water Authority	Construction	S-MA	Jul-97	\$4,819,000	\$0
Allegheny Township Sewer and Water Authority	Construction	S-MA	Nov-00	\$675,250	\$2,025,750
Altoona City Authority	Construction	S-MA	Jun-88	\$9,476,225	\$0
Altoona City Authority	Construction	W-MA	Oct-88	\$2,700,000	\$0
Altoona City Authority	Construction	S-MA	Mar-89	\$11,209,400	\$0
Theodia City nationity	Constituction	O IVIII	mui 0)	Ψ11,205,700	ψU

Project	Purpose	Sewer/Water	Approved	Loan	Grant
Altoona City Authority	Construction	W-MA	Jul-92	\$9,018,400	\$0
Altoona City Authority	Construction	W-MA	Mar-93	\$5,000,000	\$0 \$0
					\$0 \$0
Altoona City Authority	Construction	W-MA	Mar-94	\$20,000,000	
Altoona City Authority	Construction	W-MA	Mar-13	\$5,850,000	\$0
Altoona City Authority	Construction	W-MA	Mar-13	\$1,500,000	\$0
Altoona City Authority	Construction	W-MA	Jul-90	\$3,520,000	\$250,000
Altoona Water Authority	Construction	S-MA	Oct-13	\$6,525,000	\$0
Altoona Water Authority	Construction	S-MA	Oct-13	\$20,000,000	\$0
Altoona Water Authority	Construction	W-MA	Jan-13	\$6,631,965	\$0
Altoona Water Authority	Construction	S-MA	Apr-13	\$10,000,000	\$10,000,000
BCRD	Construction	S-PIO	Nov-13	\$10,000,000	\$0
Bellwood Borough	Construction	W-M	Nov-92	\$640,200	\$0
Bellwood Borough Authority	Construction	S-MA	Jul-13	\$3,500,000	\$0
Blair County Conservation District	Construction	NPS-MA	Oct-12	\$366,993	\$0
Blair County Conservation District	Construction	NPS-MA	Oct-12	\$318,506	\$0
Blair Township Water and Sewer Authority	Construction	S-MA	Apr-90	\$55,000	\$0
Duncansville Municipal Authority	Construction	W-MA	Jul-13	\$2,500,000	\$0
Duncansville Municipal Authority	Construction	W-MA	Nov-92	\$452,400	\$0
Duncansville Municipal Authority	Construction	S-MA	Oct-13	\$4,228,654	\$1,015,199
Frankstown Township	Construction	S-M	Mar-00	\$490,500	\$0
Freedom Township Water and Sewer Authority	D&E	S-MA	Jul-90	\$81,284	\$0
Freedom Township Water and Sewer Authority	Construction	S-MA	Jul-92	\$1,474,016	\$0
Freedom Township Water and Sewer Authority	Construction	S-MA	Nov-99	\$971,000	\$0
Freedom Township Water and Sewer Authority	Construction	W-MA	Jul-13	\$960,624	\$1,509,876
Freedom Township Water and Sewer Authority	Construction	S-MA	Oct-13	\$13,158,354	\$1,915,042
Greenfield Township Municipal Authority	D&E	W-MA	Aug-89	\$50,300	\$0
Greenfield Township Municipal Authority	Construction	S-MA	Mar-97	\$9,407,960	\$0
Greenfield Township Municipal Authority	Construction	W-MA	Sep-90	\$620,979	\$193,171
Greenfield Township Municipal Authority	Construction	W-MA	Jul-13	\$6,430,260	\$833,740
Hollidaysburg Borough Authority	Construction	W-MA	Nov-93	\$730,000	\$0
Hollidaysburg Borough Authority	Construction	W-MA	Nov-13	\$1,615,000	\$0
Hollidaysburg Sewer Authority	Construction	S-MA	Nov-13	\$2,308,965	\$0
Martinsburg Municipal Authority	Construction	W-MA		\$370,143	\$0 \$0
			Apr-90 Mar-93	\$4,792,135	
Martinsburg Municipal Authority	Construction	S-MA			\$0
Martinsburg Municipal Authority	Construction	W-MA	Jul-13	\$2,362,749	\$0
Newry Borough	Construction	F-M	Jul-95	\$40,000	\$0
Northern Blair County Regional Sewer Authority	Construction	S-MA	Nov-93	\$1,720,787	\$0
Northern Blair County Regional Sewer Authority	Construction	S-MA	Mar-96	\$381,422	\$0
Northern Blair County Regional Sewer Authority	Construction	S-MA	Mar-96	\$741,378	\$0
Northern Blair County Regional Sewer Authority	Construction	S-MA	Jul-99	\$600,000	\$0
Northern Blair County Regional Sewer Authority	Construction	S-MA	Jul-99	\$200,000	\$0
Northern Blair County Regional Sewer Authority	Construction	S-MA	Nov-99	\$1,509,100	\$0
Northern Blair County Regional Sewer Authority	Construction	S-MA	Jul-13	\$1,682,000	\$0
Northern Blair County Regional Sewer Authority	Construction	S-MA	Jul-13	\$1,054,000	\$0
Roaring Spring Municipal Authority	Construction	S-MA	Oct-88	\$2,317,019	\$0
Roaring Spring Municipal Authority	Construction	W-MA	Nov-94	\$3,321,483	\$0
Tyrone Borough	Construction	W-M	Nov-92	\$5,006,000	\$0
Williamsburg Municipal Authority	D&E	W-MA	Jul-95	\$258,000	\$0
Williamsburg Municipal Authority	Construction	W-MA	Nov-96	\$3,942,000	\$0
Williamsburg Municipal Authority	Construction	S-MA	Mar-13	\$536,411	\$593,589
Williamsburg Municipal Authority	Construction	S-MA	Oct-12	\$11,189,406	\$1,622,088
				\$219,310,268	\$19,958,455
					\$239,268,723
BRADFORD					, ,
Aqua PA	Construction	W-P	Mar-00	\$270,177	\$0
Aqua PA Aqua PA	Construction	W-P	Mar-00	\$302,942	\$0 \$0
Aqua PA Aqua PA	Construction	W-P			
-			Jul-13	\$843,227	\$0
Aqua PA	Construction	W-PIO	Nov-13	\$9,955,500	\$0

Project	Purpose	Sewer/Water	Approved	Loan	Grant
Athens Township Authority	Construction	S-MA	Dec-88	\$1,095,000	\$0
Athens Township Authority	Construction	S-MA	Sep-90	\$4,371,000	\$500,000
Athens Township Authority	Construction	S-MA	Nov-95	\$1,077,600	\$300,000
Athens Township Authority	Construction	S-MA	Jul-98	\$1,077,000	\$0
Athens Township Authority	Construction	W-MA	Jul-98	\$480,710	\$0
Bradford County	Construction	S-M	Nov-00		
· · · · · · · · · · · · · · · · · · ·				\$895,352	\$0
Bucks County Conservation District	Construction	NPS-MA	Apr-14	\$129,406	\$0
Canton Borough Authority	Construction	S-MA	Apr-14	\$5,318,670	\$4,012,330
Canton Borough Authority	Construction	S-MA	Jul-13	\$3,633,012	\$0
Claymac Equities, LLC	Construction	W-P	Mar-13	\$237,315	\$0
DeMorgan Acres Mobile Home Park	Construction	S-P	Sep-90	\$121,968	\$0
GTE Products Corporation	Construction	S-P	Jul-90	\$6,352,000	\$0
Herrick Township	D&E	S-M	Dec-89	\$29,150	\$29,150
Herrick Township	Construction	S-M	Jan-91	\$239,314	\$130,613
New Albany Borough	Construction	W-M	Jul-13	\$30,888	\$1,172,412
Sayre Borough	Construction	S-M	Sep-90	\$2,561,000	\$500,000
Sayre Borough	Construction	F-M	Nov-93	\$1,475,000	\$0
Smithfield Township Authority	D&E	S-MA	Nov-13	\$203,660	\$0
Smithfield Township Authority	Construction	S-MA	Nov-13	\$396,778	\$1,879,527
South Creek Township	Construction	S-M	Jul-13	\$0	\$1,175,937
South Creek Township	D&E	S-M	Nov-13	\$404,300	\$0
Standing Stone Township	Construction	NPS-M	Jul-13	\$0	\$120,000
Standing Stone Township	Construction	NPS-M	Jul-13	\$0	\$220,000
Terrace Hills Mobile Home Park	Construction	S-P	Nov-95	\$65,000	\$0
Towanda Municipal Authority	Construction	S-MA	Dec-89	\$2,795,000	\$500,000
Towanda Municipal Authority	Construction	W-MA	Mar-95	\$517,150	\$0
Towanda Municipal Authority	Construction	W-MA	Jul-95	\$796,300	\$0
Towanda Municipal Authority	Construction	S-MA	Jul-13	\$3,800,950	\$0
Troy Borough	Construction	W-M	Mar-13	\$1,528,048	\$467,540
Troy Township Sewer & Water Authority	Construction	S-MA	Jul-00	\$468,004	\$341,414
Ulster Municipal Authority	Construction	W-MA	Apr-13	\$2,066,757	\$1,524,243
			•	\$53,517,213	\$12,573,166
					\$66,090,379
BUCKS					
Aqua PA	Construction	W-P	Mar-99	\$5,501,660	\$0
Aqua PA	Construction	W-P	Jul-13	\$4,562,625	\$0
Aqua PA	Construction	W-P	Jan-13	\$2,443,000	\$0
Bensalem Redevelopment, LP	Construction	S-P	Nov-13	\$5,331,650	\$0
Bristol Township	Construction	S-M	Oct-13	\$9,000,000	\$0
Bristol Township Authority	Construction	S-MA	Jul-13	\$5,500,000	\$0
Bucks County Conservation District	Construction	NPS-MA	Apr-13	\$129,406	\$0
Bucks County Conservation District	Construction	NPS-MA	Jul-12	\$157,627	\$122,078
Bucks County Water and Sewer Authority	Construction	S-M	Dec-89	\$3,865,000	\$500,000
Chalfont Borough	Construction	W-M	Mar-99	\$259,300	\$300,000
Doylestown Commons Condo Authority	Construction	W-IVI	Jul-90	\$14,049	\$0
Dublin Borough	D&E	W-M	Dec-89	\$54,000	\$30,000
Dublin Borough Durham Village Residents Association	Construction	S-M W-P	Nov-13	\$548,250	\$0
	Construction		Jun-88	\$30,000	\$0
Greentop Park, Inc.	Construction	S-P	Jul-94	\$264,500	\$0 \$0
Hulmeville Municipal Authority	Construction	W-MA	Sep-90	\$1,011,181	\$0
Ivyland Borough	Construction	F-M	Mar-13	\$187,771	\$0
Langhorne Manor Borough	Construction	S-M	Dec-89	\$3,400,000	\$500,000
Lower Bucks County Joint Municipal Authority	Construction	S-MA	Mar-99	\$787,594	\$0
Lower Bucks County Joint Municipal Authority	Construction	S-MA	Mar-00	\$822,826	\$0
Middletown Township	Construction	F-M	Mar-99	\$542,500	\$0
Morrisville Borough Municipal Authority	Construction	S-MA	Apr-91	\$9,553,275	\$0
Perkasie Borough Authority	Construction	W-MA	Dec-89	\$720,000	\$0
Quakertown Borough	Construction	W-M	May-13	\$5,974,300	\$0

Project	Purpose	Sewer/Water	Approved	Loan	Grant	
Quakertown Borough	Construction	S-M	May-13	\$3,712,608	\$0	
Richlandtown Borough	Construction	W-M	Apr-13	\$884,324	\$0	
Sellersville Borough	Construction	F-M	Jul-95	\$150,000	\$0	
Sellersville Borough	Construction	W-M	Mar-13	\$1,453,000	\$0	
Sellersville Borough	Construction	W-M	Apr-13	\$377,119	\$0	
Sellersville Borough	Construction	NPS-M	Apr-13	\$157,245	\$157,245	
Tinicum Township	Construction	NPS-M	Jul-13	\$157,245	\$600,000	
Warminster Township Municipal Authority	Construction	S-MA	Mar-96	\$410,625	\$000,000	
West Rockhill Township	Construction	NPS-M	Jul-13	\$410,025	\$51,075	
west kockilli lowliship	Collstruction	INP 3-IVI	Jui-13	\$67,805,435	\$1,960,398	
				\$67,603,433	\$1,960,396	
BUTLER					\$69,760,600	
Adams Township Municipal Water Authority	Construction	W-MA	Oct-00	\$5,962,000	\$0	
Adams Township Municipal Water Authority  Adams Township Municipal Water Authority	Construction	W-MA				
Bonnie Brook Homes, Inc.			Jan-13	\$2,446,407	\$53,593	
•	Construction	S-P	Jul-00	\$100,000	\$0	
Breakneck Creek Regional Authority	Construction	S-MA	Apr-91	\$8,390,000	\$0	
Breakneck Creek Regional Authority	Construction	S-MA	Apr-91	\$3,000,000	\$0	
Bruin Borough	D&E	W-M	Jul-94	\$127,500	\$0	
Bruin Borough	Construction	W-M	Nov-95	\$922,613	\$175,000	
Buffalo Township Municipal Authority	Construction	S-MA	Aug-89	\$163,500	\$163,500	
Buffalo Township Municipal Authority	Construction	S-MA	Dec-89	\$1,053,882	\$0	
Buffalo Township Municipal Authority	Construction	W-MA	Apr-91	\$554,911	\$0	
Buffalo Township Municipal Authority	Construction	S-MA	Nov-96	\$10,171,920	\$0	
Buffalo Township Municipal Authority	Construction	W-MA	Nov-98	\$283,675	\$0	
Butler Area Sewer Authority	Construction	S-MA	Sep-90	\$888,561	\$0	
Butler Area Sewer Authority	Construction	S-MA	Jul-13	\$5,930,400	\$0	
Butler Area Sewer Authority	Construction	S-MA	Jan-13	\$7,301,800	\$0	
Butler Area Sewer Authority	Construction	S-MA	Mar-13	\$5,137,285	\$0	
Butler Area Sewer Authority	Construction	S-MA	Jul-13	\$13,087,500	\$0	
Chicora Borough Sewer Authority	D&E	S-MA	Jul-94	\$300,900	\$0	
Connoquenessing Borough Authority	Construction	W-MA	Jul-98	\$140,700	\$0	
Connoquenessing Borough Authority	Construction	S-M	Nov-00	\$1,000,739	\$451,121	
Cranberry Township Municipal Sewer & Water Auth.	Construction	W-MA	Oct-88	\$444,000	\$0	
E.J. Gulick Mobile Home Park	Construction	W-P	Jul-98	\$60,000	\$0	
E.J. Gunck Moone nome Furk  Evans City Borough	Construction	W-M	Dec-88	\$200,000	\$0	
. •						
Evans City Borough	Construction	W-M	Mar-96	\$708,000	\$0	
Evans City Borough	Construction	W-M	Nov-97	\$400,000	\$0	
Evans City Borough	Construction	S-M	Jul-13	\$1,929,200	\$0	
Harmony Borough Water Authority	Construction	W-MA	May-13	\$140,000	\$0	
Kennedy Mobile Home Park	Construction	W-P	Jul-13	\$43,812	\$0	
Mars Borough	Construction	W-M	Jul-99	\$650,000	\$0	
Middlesex Township	D&E	S-M	Mar-13	\$804,000	\$0	
Middlesex Township	Construction	S-M	May-13	\$10,196,000	\$0	
Municipal Authority of Buffalo Township	Construction	S-MA	Jul-12	\$1,560,670	\$0	
Pennsylvania American Water Company	Construction	W-P	Oct-00	\$6,435,000	\$0	
Pennsylvania American Water Company	Construction	W-P	Jul-13	\$5,995,000	\$0	
Petrolia Water and Sewer Authority	D&E	W-MA	Apr-90	\$40,000	\$0	
Port O' Call Recreation Club	Construction	S-P	Mar-99	\$355,032	\$0	
Prospect Borough	Construction	S-M	Apr-13	\$1,000,000	\$0	
Prospect Borough	Construction	S-M	Mar-13	\$575,000	\$575,000	
Saxonburg Area Authority	Construction	W-MA	Nov-94	\$686,000	\$575,000	
Saxonburg Area Authority	Construction	S-MA			\$0	
			Mar-13	\$24,949,610		
Winfield Township	Construction	S-M	Nov-13	\$4,639,530	\$671,645	
Zelienople Borough	Construction	W-M	Jul-96	\$2,016,500	\$0 #2,000,050	
				\$130,791,647	\$2,089,859	
\$132,881,506						
CAMBRIA						
Adams Township Municipal Authority	Construction	S-MA	Jul-13	\$400,143	\$0	

Project	Durmogo	Sewer/Water	Approved	Loan	Grant
Adams Township Municipal Authority	Purpose Construction	S-MA	Mar-13	\$452,271	\$0
Adams Township Water Authority	Construction	W-M	Oct-13	\$700,000	\$0
Adams Township Water Authority  Adams Township Water Authority	Construction	W-MA	Jun-88	\$400,000	\$0
Adams Township Water Authority	Construction	W-MA	Mar-13	\$649,500	\$0
Blacklick Valley Municipal Authority	D&E	W-MA	Aug-89	\$19,300	\$0
Blacklick Valley Municipal Authority	Construction	W-MA	Apr-90	\$421,800	\$250,000
Blacklick Valley Municipal Authority	Construction	W-MA	Jul-98	\$1,261,000	\$250,000
Blacklick Valley Municipal Authority	Construction	W-MA	Jul-13	\$2,938,000	\$0
Brownstown Borough	Construction	S-M	Jan-13	\$1,975,504	\$2,624,496
Cambria Somerset Authority	Construction	W-MA	Jul-13	\$1,767,285	\$0
Cambria Township	Construction	F-M	Mar-13	\$368,243	\$0
Cambria Township Sewer Authority	Construction	S-MA	Oct-91	\$2,925,000	\$0
Cambria Township Sewer Authority	Construction	S-MA	Jul-13	\$1,800,000	\$0
Cambria Township Sewer Authority	Construction	S-MA	Jul-13	\$1,300,000	\$0
Carrolltown Borough Municipal Authority	Construction	W-MA	Sep-90	\$1,141,545	\$0
Carrolltown Borough Municipal Authority	Construction	W-MA	Nov-97	\$1,645,888	\$0
City of Johnstown	Construction	S-M	Jan-14	\$10,900,000	\$0
City of Johnstown	Construction	S-M	Jul-12	\$10,898,000	\$0
City of Johnstown	Construction	S-M	Apr-13	\$10,900,000	\$0
Cresson Borough	Construction	S-M	Mar-95	\$531,500	\$0
Cresson Borough Municipal Authority	Construction	W-MA	Mar-95	\$636,500	\$250,000
Cresson Borough Municipal Authority	Construction	S-MA	Jul-13	\$3,323,745	\$576,255
Cresson Borough Municipal Authority	Construction	W-MA	Oct-13	\$2,370,000	\$0
Cresson Borough Municipal Authority	Construction	S-MA	Apr-13	\$1,270,973	\$2,299,780
Cresson Borough Municipal Authority	Construction	S-MA	Jul-13	\$0	\$4,399,000
Cresson Township Municipal Authority	Construction	W-MA	Apr-13	\$800,000	\$0
Cresson Township Municipal Authority	Construction	W-MA	Apr-13	\$1,335,000	\$0
Cresson Township Municipal Authority	Construction	W-MA	Oct-12	\$602,321	\$897,679
Croyle Township Water Authority	Construction	W-MA	May-13	\$418,800	\$0
Daisytown Borough	Construction	S-M	Aug-89	\$685,568	\$173,278
Dale Borough	Construction	S-M	Apr-13	\$660,000	\$5,275,000
East Carroll Township	Construction	S-M	Oct-00	\$167,890	\$340,410
East Conemaugh Borough	Construction	S-M	Jul-13	\$1,030,623	\$5,369,377
East Taylor Municipal Authority	Construction	W-MA	Mar-98	\$790,000	\$0
Ebensburg Borough Municipal Authority	Construction	S-MA	Dec-89	\$4,400,000	\$0
Ebensburg Borough Municipal Authority	Construction	W-MA	Nov-93	\$320,000	\$0
Ebensburg Borough Municipal Authority	Construction	W-MA	Nov-13	\$4,300,000	\$0
Ebensburg Borough Municipal Authority	Construction	S-MA	Jul-13	\$2,300,000	\$0
Ebensburg Borough Municipal Authority	Construction	S-MA	Oct-13	\$900,000	\$0
Ebensburg Water Improvement Project	Construction	W-M	Apr-13	\$5,050,000	\$0
Ferndale Borough	Construction	S-M	Jul-13	\$2,787,990	\$0
Forest Hills Municipal Authority	D&E	S-MA	Jul-90	\$81,284	\$0
Forest Hills Municipal Authority	Construction	S-MA	Oct-91	\$1,149,716	\$500,000
Forest Hills Municipal Authority	D&E	S-MA	Mar-95	\$350,000	\$0
Forest Hills Municipal Authority	Construction	S-MA	Jul-97	\$19,650,000	\$0
Franklin Borough	Construction	S-M	Apr-13	\$65,045	\$2,819,955
Gallitzin Borough	Construction	W-M	Aug-89	\$2,250,000	\$250,000
Gallitzin Water Authority	Construction	W-MA	Jul-13	\$2,929,094	\$1,570,906
Glendale Valley Municipal Authority	Construction	W-MA	Apr-14	\$0	\$1,290,000
Glendale Valley Municipal Authority	Construction	S-MA	Apr-14	\$695,400	\$524,600
Glendale Valley Municipal Authority	Construction	W-MA	Apr-13	\$850,000	\$0
Greater Johnstown Water Authority	Construction	W-MA	Jul-90	\$4,740,000	\$250,000
Greater Johnstown Water Authority	Construction	W-MA	Jan-91	\$8,115,000	\$0
Greater Johnstown Water Authority	Construction	W-MA	Nov-92	\$5,500,000	\$0
Greater Johnstown Water Authority	Construction	W-MA	Nov-98	\$4,073,563	\$0
Greater Johnstown Water Authority	Construction	W-MA	Nov-13	\$5,998,500	\$0
Greater Johnstown Water Authority	Construction	W-MA	Jul-13	\$9,815,750	\$0
Hastings Area Sewer Authority	Construction	S-MA	Jul-99	\$3,852,147	\$250,000
Hastings Municipal Authority	Construction	W-MA	Mar-96	\$1,301,000	\$0

Highland Sewer and Water Authority	Project	Purpose	Sewer/Water	Approved	Loan	Grant
Highland Sewer and Water Authority		_	<u>'</u>	Approved		
Highland Sewer and Water Authority						
Indiana County Municipal Services Authority   D&E   SAMA   Mur-13   \$1,757,800   \$1,757,800   \$1,757,800   \$1,055,000   \$0,055,000   \$1,055,000				U		
Jockson East Taylor Sever Authority						
Jockson East Taylor Sewer Authority						
Jockson East Raylor Sewer Authority						
Jockson East Raylor Sewer Authority						
Jockson Township Water Authority						
Jackson Township Water Authority				-		
Johnstown City						
Johnstown City						
Johnstown City	-					
Johnstown Redevelopment Authority	· ·					
Johnstown Redevelopment Authority	· ·					
Johnstown Redevelopment Authority						
Lilly Borough						
Lilly Borough						
Lilly Borough   Construction   W-M   Nov-92   \$929,200   \$0	•					
Lilly Borough Sewer Authority				-		
Loretto Borough	· · ·					
Loretto Borough   Construction   S-M   Jul-13   \$375,000   \$0						
Lower Yoder Township	•					
Nanty Glo Sanitary Sewer Authority						
Nanty Glo Sanitary Sewer Authority	-					
Nanty Glo Water Authority         Construction         W-MA         Mar-89         \$3,500,000         \$0           Nonty Glo Water Authority         Construction         W-MA         Mor1-13         \$3,488,204         \$0           Northern Cambria Municipal Authority         Construction         W-MA         Nov-13         \$3,698,000         \$0           Northern Cambria Municipal Authority         Construction         W-MA         Nov-13         \$382,000         \$0           Patton Borough         Construction         W-M         Oct-88         \$75,000         \$75,000           Patton Borough         Construction         W-M         Mor-89         \$241,500         \$241,500           Patton Municipal Authority         Construction         S-MA         Nov-13         \$3,277,900         \$1,000,000           Pottage Area Sewer Authority         Construction         S-MA         Nov-13         \$3,277,900         \$1,000,000           Portage Area Sewer Authority         Construction         S-MA         Jul-97         \$3,260,000         \$0           Portage Area Sewer Authority         Construction         S-MA         Jul-13         \$9,826,500         \$0           Portage Borough Municipal Authority         Construction         S-MA         Jul-13         \$9,82						
Nanty Glo Water Authority         Construction         W-MA         Mar-13         \$3,988,204         \$0           Northern Cambria Municipal Authority         Construction         W-MA         Nort-13         \$3,458,776         \$0           Northern Cambria Municipal Authority         Construction         W-MA         Nov-13         \$8,500,000         \$0           Northern Cambria Municipal Authority         Construction         W-MA         Jul-13         \$382,000         \$0           Patton Borough         Construction         W-M         Mcr-88         \$75,000         \$75,000           Patton Municipal Authority         Construction         S-MA         Nov-13         \$2,2760,000         \$0           Pedtagasus Sewer Authority         Construction         S-MA         Jul-97         \$3,260,000         \$0           Portage Area Sewer Authority         Construction         S-MA         Jul-197         \$3,260,000         \$0           Portage Area Sewer Authority         Construction         S-MA         Jul-13         \$975,255         \$0           Portage Area Sewer Authority         Construction         S-MA         Jul-13         \$975,250         \$0           Portage Borough Municipal Authority         Construction         S-MA         Jul-13         \$97	·					
Northern Cambria Municipal Authority         Construction         W-MA         Oct-13         \$3,458,776         \$0           Northern Cambria Municipal Authority         Construction         W-MA         Nov-13         \$8,500,000         \$0           Northern Cambria Municipal Authority         Construction         W-MA         Jul-13         \$382,000         \$0           Patton Borough         Construction         W-M         Mar-89         \$241,500         \$21,500           Patton Municipal Authority         Construction         W-MA         Nov-13         \$3,277,900         \$1,000,000           Pottoga Area Sewer Authority         Construction         S-MA         Jul-97         \$3,260,000         \$0           Portage Area Sewer Authority         Construction         S-MA         Jul-13         \$975,250         \$0           Portage Area Sewer Authority         Construction         S-MA         Jul-13         \$975,250         \$0           Portage Brough Municipal Authority         Construction         S-MA         Jul-13         \$975,250         \$0           Portage Borough Municipal Authority         Construction         W-MA         Jun-88         \$2,742,496         \$0           Portage Borough Municipal Authority         Construction         W-MA         Mar-0						
Northern Cambria Municipal Authority  Construction  W-MA  Jul-13  S382,000  S0  Patton Borough  Construction  W-M  Oct-88  S75,000  S75,000  Patton Borough  Construction  W-M  Oct-88  S75,000  S241,500  Patton Municipal Authority  Construction  W-M  Mar-89  S241,500  S241,500  Patton Municipal Authority  Construction  S-MA  Nov-13  S2,776,000  S0  Petton Municipal Authority  Construction  W-M  Nov-13  S2,760,000  S0  Pegasus Sewer Authority  Construction  S-MA  Mar-96  S1,579,654  S0  Portage Area Sewer Authority  Construction  S-MA  Jul-13  S975,250  S0  Portage Area Sewer Authority  Construction  S-MA  Jul-13  S975,250  S0  Portage Borough Municipal Authority  Construction  S-MA  Jul-13  S9,826,500  S0  Portage Borough Municipal Authority  Construction  W-MA  Mar-96  S1,579,654  S0  Portage Borough Municipal Authority  Construction  W-MA  Jul-13  S975,250  S0  Portage Borough Municipal Authority  Construction  W-MA  Mar-00  S1,500,000  S0  Portage Borough Municipal Authority  Construction  W-MA  Mar-13  S750,000  S0  Reade Township Municipal Authority  D&E  W-MA  Sep-90  S281,540  S0  Saint Francis College  Construction  W-P  Mar-98  S2,194,897  S0  Saint Francis College  Construction  W-P  Mar-98  S2,194,897  S0  Saint Francis College  Construction  W-MA  Mar-13  S762,387  S762,387  S762,387  S762,387  S762,387  S762,387  Southwestern Cambria County Water Authority  Construction  W-MA  Apr-14  S7,831,615  S688,385  Upper Yoder Township Authority  Construction  S-MA  Jul-13  S875,000  S0  West Branch Sewer Authority  Construction  S-MA  Apr-14  S7,831,615  S688,385  Upper Yoder Township Authority  Construction  S-MA  Mar-00  S0  S0  West Branch Sewer Authority  Construction  S-MA  Apr-14  S875,000  S0  West Branch Sewer Authority  Construction  S-MA  Mar-00  S00  S0  West Branch Sewer Authority  Construction  S-MA  Mar-00  S07,850  S0  S0  West Branch Sewer Authority  Construction  S-MA  Mar-00  S0  S0  S0  S0  S0  S0  S0  S0  S0						
Northern Cambria Municipal Authority Construction Patton Borough Construction Construction Construction W-M Cot-88 S75,000 S75,000 Patton Borough Construction W-M Mar-89 S241,500 S241,500 S241,500 Patton Municipal Authority Construction S-MA Nov-13 S2,760,000 S0 Pegasus Sewer Authority Construction Construction Construction S-MA Sul-19 S2,760,000 S0 Portage Area Sewer Authority Construction S-MA Mar-96 S1,579,654 S0 Portage Area Sewer Authority Construction S-MA Jul-97 S3,260,000 S0 Portage Area Sewer Authority Construction S-MA Jul-13 S975,250 S0 Portage Area Sewer Authority Construction S-MA Jul-13 S9,826,500 S0 Portage Borough Municipal Authority Construction S-MA Jul-13 S9,826,500 S0 Portage Borough Municipal Authority Construction W-MA Mar-00 S1,500,000 S0 Portage Borough Municipal Authority Construction W-MA Mar-13 S750,000 S0 Portage Borough Municipal Authority Construction W-MA Mar-13 S750,000 S0 Soint Francis College D&E W-P Jul-90 S120,420 S0 Saint Francis College Construction W-P Mar-98 S307,850 S0 Saint Francis College Construction W-P Mar-98 S307,850 S0 Sankertown Sewer Authority Construction W-MA Jul-13 S762,387 S762,387 Southwestern Cambria County Water Authority Construction W-MA Jul-13 S875,000 S0 Spangler Municipal Authority Construction W-MA Jul-13 S2,714,533 S585,467 Stonycreek Township Authority Construction S-MA Nov-13 S875,000 S0 Upper Yoder Township Authority Construction S-MA Nov-13 S875,000 S0 West Branch Sewer Authority Construction S-MA Mar-00 S80,000 S0 West Branch Sewer Authority Construction S-MA Nov-00 S230,000 S0 Westmont Borough Construction S-M Nov-00 S230,000 S0 S326,634,117 S39,016,684						
Patton Borough         Construction         W-M         Oct-88         \$75,000         \$75,000           Patton Borough         Construction         W-M         Mar-89         \$241,500         \$241,500           Patton Municipal Authority         Construction         S-MA         Nov-13         \$3,277,900         \$1,000,000           Potrage Area Sewer Authority         Construction         S-MA         Jul-97         \$3,260,000         \$0           Portage Area Sewer Authority         Construction         S-MA         Mur-96         \$1,579,654         \$0           Portage Area Sewer Authority         Construction         S-MA         Jul-13         \$975,250         \$0           Portage Area Sewer Authority         Construction         S-MA         Jul-13         \$975,250         \$0           Portage Area Sewer Authority         Construction         S-MA         Jul-13         \$975,250         \$0           Portage Borough Municipal Authority         Construction         S-MA         Jul-13         \$975,250         \$0           Portage Borough Municipal Authority         Construction         W-MA         Mar-13         \$750,000         \$0           Reade Township Municipal Authority         D&E         W-MA         \$29,90         \$281,540         \$0						
Patton Borough         Construction         W-M         Mar-89         \$241,500         \$241,500           Patton Municipal Authority         Construction         S-MA         Nov-13         \$3,277,900         \$1,000,000           Patton Municipal Authority         Construction         W-MA         Nov-13         \$2,760,000         \$0           Portage Sewer Authority         Construction         S-MA         Jul-97         \$3,260,000         \$0           Portage Area Sewer Authority         Construction         S-MA         Jul-13         \$975,250         \$0           Portage Area Sewer Authority         Construction         S-MA         Jul-13         \$9,826,500         \$0           Portage Borough Municipal Authority         Construction         W-MA         Jul-13         \$9,826,500         \$0           Portage Borough Municipal Authority         Construction         W-MA         Jul-88         \$2,742,496         \$0           Portage Borough Municipal Authority         Construction         W-MA         Mar-00         \$1,500,000         \$0           Reade Township Municipal Authority         D&E         W-MA         Sep-90         \$281,540         \$0           Saint Francis College         D&E         W-P         Jul-90         \$120,420						
Patton Municipal Authority Construction Patton Municipal Authority Construction Pegasus Sewer Authority Construction Portage Area Sewer Authority Construction S-MA Jul-97 S3,260,000 S0 Portage Area Sewer Authority Construction S-MA Jul-13 S975,250 S0 Portage Area Sewer Authority Construction S-MA Jul-13 S975,250 S0 Portage Borough Municipal Authority Construction Portage Borough Municipal Authority Construction W-MA Jun-88 S2,742,496 S0 Portage Borough Municipal Authority Construction W-MA Jun-88 S2,742,496 S0 Portage Borough Municipal Authority Construction W-MA Mar-13 S750,000 S0 Reade Township Municipal Authority D&E W-MA Sep-90 S281,540 S0 Saint Francis College D&E W-P Jul-90 S120,420 S0 Saint Francis College Construction W-P Mar-98 S2,194,897 S0 Saint Francis College Construction W-P Mar-98 S207,850 S0 Sankertown Sewer Authority Construction S-MA Mar-13 S762,387 Southwestern Cambria County Water Authority Construction S-MA Mar-13 S762,387 S762,387 Southwestern Cambria County Water Authority Construction S-MA Mar-13 S762,387 S762,387 Southwestern Cambria County Water Authority Construction S-MA Mar-13 S762,387 S762,387 S762,387 Southwestern Cambria County Water Authority Construction S-MA Mar-13 S762,387 S762,387 S762,387 S762,387 S762,387 S762,387 S762,387 S0	<u> </u>					
Patton Municipal Authority Pegasus Sewer Authority Construction Portage Area Sewer Authority Construction Portage Borough Municipal Authority D&E W-MA Sep-90 S281,540 S0 Saint Francis College D&E W-P Jul-90 S120,420 S0 Saint Francis College Construction W-P Mar-98 S2,194,897 S0 Saint Francis College Construction W-P Mar-98 S207,850 S0 Sankertown Sewer Authority Construction S-MA Mar-13 S762,387 S762,387 Southwestern Cambria County Water Authority Construction S-MA Jul-13 S762,387 Stonycreek Township Construction W-MA Jul-13 S2,714,533 S585,467 Stonycreek Township Authority Construction S-MA Apr-14 S7,831,615 S668,385 Upper Yoder Township Authority Construction S-MA Nov-93 S226,670 S0 West Branch Sewer Authority Construction S-MA Aug-89 S896,550 S0 Westmont Borough Construction S-M Nov-00 S666,500 S0 Westmont Borough Construction S-M Nov-00 S666,500 S0 S326,634,117 S39,016,684						
Pegasus Sewer Authority Portage Area Sewer Authority Construction Portage Borough Municipal Authority Down W-MA Portage Borough Municipal Authority Down W-P Portage Borough Municipal Authority Pown Mar-13 Pown Mar-13 Pown Mar-13 Pown Mar-13 Pown Mar-13 Pown Mar-14 Pown Mar-14 Pown Mar-13 Pown Mar-14 Pown Mar-13 Pown Mar-14 Pown						
Portage Area Sewer Authority Construction S-MA Jul-13 S975,250 S0 Portage Area Sewer Authority Construction S-MA Jul-13 S975,250 S0 Portage Area Sewer Authority Construction S-MA Jul-13 S9,826,500 S0 Portage Borough Municipal Authority Construction W-MA Jun-88 S2,742,496 S0 Portage Borough Municipal Authority Construction W-MA Mar-00 S1,500,000 S0 Portage Borough Municipal Authority Dost Reade Township Municipal Authority Dost W-MA Sep-90 S281,540 S0 Saint Francis College Dost Saint Francis College Construction W-P Mar-98 S2,194,897 S0 Saint Francis College Construction W-P Mar-98 S307,850 S0 Sankertown Sewer Authority Construction W-P Mar-98 S307,850 S0 Sankertown Sewer Authority Construction S-MA Mar-13 S762,387 S762,387 Southwestern Cambria County Water Authority Construction W-MA Oct-88 S395,500 S0 Spangler Municipal Authority Construction W-MA Jul-13 S2,714,533 S585,467 Stonycreek Township Construction S-MA Apr-14 S7,831,615 S668,385 Upper Yoder Township Authority Construction S-MA Mar-00 S800,000 S0 West Branch Sewer Authority Construction W-M Aug-89 S896,550 S0 Westmont Borough Construction S-M Nov-00 S326,634,117 S39,016,684	_ v					
Portage Area Sewer Authority Construction Portage Area Sewer Authority Construction S-MA Jul-13 S9,826,500 S0 Portage Borough Municipal Authority Construction Reade Township Municipal Authority D&E W-MA Sep-90 S281,540 S0 Saint Francis College D&E W-P Jul-90 S120,420 S0 Saint Francis College Construction W-P Mar-98 S20,194,897 S0 Saint Francis College Construction W-P Mar-98 S307,850 S0 Sankertown Sewer Authority Construction S-MA Mar-13 S762,387 S762,387 S762,387 Southwestern Cambria County Water Authority Construction W-MA Oct-88 S395,500 S0 Spangler Municipal Authority Construction W-MA Jul-13 S2,714,533 S585,467 Stonycreek Township Construction S-M Nov-13 S875,000 S0 Upper Yoder Township Authority Construction S-MA Apr-14 S7,831,615 S668,385 Upper Yoder Township Authority Construction S-MA Nov-93 S226,670 S0 West Branch Sewer Authority D&E S-MA Jul-92 S350,000 S0 West Branch Sewer Authority Construction W-M Aug-89 S896,550 S0 Westmont Borough Construction F-M Nov-00 S231,000 S0 Westmont Borough Construction S-M Nov-00 S236,634,117 S39,016,684	J J					
Portage Area Sewer Authority  Portage Borough Municipal Authority  Portage Borough Municipal Authority  Portage Borough Municipal Authority  Portage Borough Municipal Authority  Construction  Portage Borough Municipal Authority  Construction  Portage Borough Municipal Authority  Construction  Reade Township Municipal Authority  D&E  W-MA  Sep-90  S281,540  S0  Saint Francis College  D&E  W-P  Jul-90  S120,420  S0  Saint Francis College  Construction  W-P  Mar-98  S2,194,897  S0  Saint Francis College  Construction  W-P  Mar-98  S307,850  S0  Sankertown Sewer Authority  Construction  S-MA  Mar-13  S762,387  S762,387  S762,387  Southwestern Cambria County Water Authority  Construction  S-MA  Mar-13  S762,387  S762,387  Southwestern Cambria County Water Authority  Construction  S-MA  Oct-88  S395,500  S0  Spangler Municipal Authority  Construction  S-MA  Nov-13  S875,000  S0  Upper Yoder Township Authority  Construction  S-MA  Apr-14  S7,831,615  S668,385  Upper Yoder Township Authority  Construction  S-MA  Mar-00  S800,000  S0  West Branch Sewer Authority  Construction  W-M  Aug-89  S896,550  S0  Westmont Borough  Construction  S-M  Nov-00  S231,000  S0  Westmont Borough  Construction  S-M  Nov-00  S236,634,117  S39,016,684	•					
Portage Borough Municipal Authority Construction Portage Borough Municipal Authority Construction W-MA Mar-00 \$1,500,000 \$0 Portage Borough Municipal Authority Construction W-MA Mar-13 \$750,000 \$0 Reade Township Municipal Authority D&E W-MA Sep-90 \$281,540 \$0 Saint Francis College D&E W-P Jul-90 \$120,420 \$0 Saint Francis College Construction W-P Mar-98 \$2,194,897 \$0 Saint Francis College Construction W-P Mar-98 \$307,850 \$0 Sankertown Sewer Authority Construction S-MA Mar-13 \$762,387 \$762,387 Southwestern Cambria County Water Authority Construction W-MA Oct-88 \$395,500 \$0 Spangler Municipal Authority Construction W-MA Jul-13 \$2,714,533 \$585,467 Stonycreek Township Authority Construction S-MA Apr-14 \$7,831,615 \$668,385 Upper Yoder Township Authority Construction S-MA Nov-93 \$226,670 \$0 Upper Yoder Township Authority Construction W-MA Jul-92 \$350,000 \$0 West Branch Sewer Authority Construction W-M Aug-89 \$896,550 \$0 Westmont Borough Construction S-M Nov-00 \$231,000 \$0 Westmont Borough Construction S-M Nov-00 \$2326,634,117 \$39,016,684	· · · · · · · · · · · · · · · · · · ·					
Portage Borough Municipal Authority  Portage Borough Municipal Authority  Reade Township Municipal Authority  Reade Township Municipal Authority  D&E  W-MA  Sep-90  Saint Francis College  Saint Francis College  Saint Francis College  Construction  W-P  Mar-98  Saint Francis College  Construction  S-MA  Mar-13  Sr62,387  Sr62,387  Southwestern Cambria County Water Authority  Construction  S-MA  Mar-13  Sr62,387  Sr62,387  Southwestern Cambria County Water Authority  Construction  W-MA  Oct-88  Sapp-500  Spangler Municipal Authority  Construction  S-M  Nov-13  Sep-90  Salt,540  So  So  So  So  So  Sonkertown Sewer Authority  Construction  S-MA  Mar-13  Sr62,387  Sr62,387  Sr62,387  Sr62,387  Sr62,387  Sr62,387  Southwestern Cambria County Water Authority  Construction  W-MA  Oct-88  Sapp-500  So  Spangler Municipal Authority  Construction  S-M  Nov-13  Sep-90  Salt,540  So  So  So  So  So  Southwestern Cambria  Sep-90  Salt,540  So  So  So  So  So  Southwestern Cambria  Sep-90  Salt,540  So  So  So  So  So  So  So  So  So  S	· ·			-		
Portage Borough Municipal Authority  Reade Township Municipal Authority  D&E  W-MA  Sep-90  \$281,540  \$0  Saint Francis College  D&E  W-P  Jul-90  \$120,420  \$0  Saint Francis College  Construction  W-P  Mar-98  \$2,194,897  \$0  Saint Francis College  Construction  W-P  Mar-98  \$307,850  \$0  Sankertown Sewer Authority  Construction  S-MA  Mar-13  \$762,387  \$762,387  \$762,387  Southwestern Cambria County Water Authority  Construction  W-MA  Oct-88  \$395,500  \$0  Spangler Municipal Authority  Construction  W-MA  Jul-13  \$2,714,533  \$585,467  Stonycreek Township  Construction  S-M  Nov-13  \$875,000  \$0  Upper Yoder Township Authority  Construction  S-MA  Apr-14  \$7,831,615  \$668,385  Upper Yoder Township Authority  Construction  S-MA  Nov-93  \$226,670  \$0  Upper Yoder Township Authority  Construction  S-MA  Mar-00  \$800,000  \$0  West Branch Sewer Authority  D&E  S-MA  Jul-92  \$350,000  \$0  West Carroll Township Water and Sewer Authority  Construction  W-M  Aug-89  \$896,550  \$0  Westmont Borough  Construction  S-M  Nov-00  \$231,000  \$0  Westmont Borough  Construction  S-M  Nov-00  \$326,634,117  \$39,016,684						
Reade Township Municipal Authority  Saint Francis College  D&E  W-P  Jul-90  \$120,420  \$0  Saint Francis College  Construction  W-P  Mar-98  \$2,194,897  \$0  Saint Francis College  Construction  W-P  Mar-98  \$307,850  \$0  Sankertown Sewer Authority  Construction  S-MA  Mar-13  \$762,387  \$762,387  \$762,387  Southwestern Cambria County Water Authority  Construction  W-MA  Oct-88  \$395,500  \$0  Spangler Municipal Authority  Construction  W-MA  Jul-13  \$2,714,533  \$585,467  Stonycreek Township  Construction  S-M  Nov-13  \$875,000  \$0  Upper Yoder Township Authority  Construction  S-MA  Apr-14  \$7,831,615  \$668,385  Upper Yoder Township Authority  Construction  S-MA  Nov-93  \$226,670  \$0  West Branch Sewer Authority  D&E  S-MA  Jul-92  \$350,000  \$0  West Carroll Township Water and Sewer Authority  Construction  W-M  Aug-89  \$896,550  \$0  Westmont Borough  Construction  S-M  Nov-00  \$326,634,117  \$39,016,684						
Saint Francis College  Saint Francis College  Construction  W-P  Mar-98  \$2,194,897  \$0  Saint Francis College  Construction  W-P  Mar-98  \$307,850  \$0  Sankertown Sewer Authority  Construction  S-MA  Mar-13  \$762,387  \$762,387  \$762,387  Southwestern Cambria County Water Authority  Construction  S-MA  Mar-13  \$2,714,533  \$585,467  Stonycreek Township  Construction  Upper Yoder Township Authority  Construction  S-MA  Apr-14  \$7,831,615  \$668,385  Upper Yoder Township Authority  Construction  S-MA  Nov-93  \$226,670  \$0  Upper Yoder Township Authority  Construction  S-MA  Mar-00  \$800,000  \$0  West Branch Sewer Authority  D&E  S-MA  Jul-92  \$350,000  \$0  Westmont Borough  Construction  S-M  Nov-00  \$326,634,117  \$39,016,684					•	
Saint Francis College Construction W-P Mar-98 \$2,194,897 \$0 Saint Francis College Construction W-P Mar-98 \$307,850 \$0 Sankertown Sewer Authority Construction S-MA Mar-13 \$762,387 \$762,387 Southwestern Cambria County Water Authority Construction W-MA Oct-88 \$395,500 \$0 Spangler Municipal Authority Construction W-MA Jul-13 \$2,714,533 \$585,467 Stonycreek Township Construction S-M Nov-13 \$875,000 \$0 Upper Yoder Township Authority Construction S-MA Apr-14 \$7,831,615 \$668,385 Upper Yoder Township Authority Construction S-MA Nov-93 \$226,670 \$0 Upper Yoder Township Authority Construction S-MA Mar-00 \$800,000 \$0 West Branch Sewer Authority D&E S-MA Jul-92 \$350,000 \$0 West Carroll Township Water and Sewer Authority Construction W-M Aug-89 \$896,550 \$0 Westmont Borough Construction S-M Nov-00 \$231,000 \$0 Westmont Borough Construction S-M Nov-00 \$326,634,117 \$39,016,684	· · · · · · · · · · · · · · · · ·					
Saint Francis College Construction Sankertown Sewer Authority Construction Sankertown Sewer Authority Construction Sankertown Sewer Authority Construction Sankertown Sewer Authority Southwestern Cambria County Water Authority Construction Sankertown Sewer Authority Construction Sankertown Sewer Authority Construction Sankertown	o de la constanta de la consta					
Sankertown Sewer Authority  Southwestern Cambria County Water Authority  Construction  S-MA  Mar-13  \$762,387  \$762,387  \$50uthwestern Cambria County Water Authority  Construction  W-MA  Oct-88  \$395,500  \$0  Spangler Municipal Authority  Construction  S-MA  Nov-13  \$875,000  \$0  Upper Yoder Township Authority  Construction  S-MA  Apr-14  \$7,831,615  \$668,385  Upper Yoder Township Authority  Construction  S-MA  Nov-93  \$226,670  \$0  Upper Yoder Township Authority  Construction  S-MA  Mar-00  \$800,000  \$0  West Branch Sewer Authority  D&E  S-MA  Jul-92  \$350,000  \$0  West Carroll Township Water and Sewer Authority  Construction  W-M  Aug-89  \$896,550  \$0  Westmont Borough  Construction  S-M  Nov-00  \$231,000  \$0  \$326,634,117  \$39,016,684						
Southwestern Cambria County Water Authority  Spangler Municipal Authority  Construction  W-MA  Jul-13  \$2,714,533  \$585,467  Stonycreek Township  Construction  Upper Yoder Township Authority  Construction  S-MA  Apr-14  \$7,831,615  \$668,385  Upper Yoder Township Authority  Construction  S-MA  Nov-93  \$226,670  \$0  Upper Yoder Township Authority  Construction  S-MA  Mar-00  \$800,000  \$0  West Branch Sewer Authority  D&E  S-MA  Jul-92  \$350,000  \$0  West Carroll Township Water and Sewer Authority  Construction  W-M  Aug-89  \$896,550  \$0  Westmont Borough  Construction  S-M  Nov-00  \$321,000  \$0  \$326,634,117  \$39,016,684	o de la companya del companya de la companya de la companya del companya de la co					
Spangler Municipal Authority Construction Stonycreek Township Construction S-M Nov-13 Storycreek Township Upper Yoder Township Authority Construction S-MA Apr-14 S7,831,615 S668,385 Upper Yoder Township Authority Construction S-MA Nov-93 S226,670 S0 Upper Yoder Township Authority Construction S-MA Mar-00 S800,000 S0 West Branch Sewer Authority D&E S-MA Jul-92 S350,000 S0 West Carroll Township Water and Sewer Authority Construction W-M Aug-89 S896,550 S0 Westmont Borough Construction S-M Nov-00 S231,000 S0 S326,634,117 S39,016,684	·					
Stonycreek Township Upper Yoder Township Authority Construction S-M Apr-14 \$7,831,615 \$668,385 Upper Yoder Township Authority Construction Upper Yoder Township Authority Upper Yoder Township Authority D&E S-MA Jul-92 \$350,000 \$0 West Branch Sewer Authority D&E S-MA Jul-92 \$350,000 \$0 West Carroll Township Water and Sewer Authority Construction W-M Aug-89 \$896,550 \$0 Westmont Borough Construction F-M Nov-00 \$231,000 \$0 \$326,634,117 \$39,016,684						
Upper Yoder Township Authority Construction S-MA Apr-14 \$7,831,615 \$668,385 Upper Yoder Township Authority Construction Upper Yoder Township Authority Construction S-MA Nov-93 \$226,670 \$0 West Branch Sewer Authority D&E S-MA Jul-92 \$350,000 \$0 West Carroll Township Water and Sewer Authority Construction W-M Aug-89 \$896,550 \$0 Westmont Borough Construction F-M Nov-00 \$231,000 \$0 \$326,634,117 \$39,016,684				-		
Upper Yoder Township Authority Construction S-MA Nov-93 \$226,670 \$0 Upper Yoder Township Authority Construction S-MA Mar-00 \$800,000 \$0 West Branch Sewer Authority D&E S-MA Jul-92 \$350,000 \$0 West Carroll Township Water and Sewer Authority Construction W-M Aug-89 \$896,550 \$0 Westmont Borough Construction F-M Nov-00 \$231,000 \$0 \$0 \$0 \$0 \$0 \$0 \$0 \$0 \$0 \$0 \$0 \$0						
Upper Yoder Township AuthorityConstructionS-MAMar-00\$800,000\$0West Branch Sewer AuthorityD&ES-MAJul-92\$350,000\$0West Carroll Township Water and Sewer AuthorityConstructionW-MAug-89\$896,550\$0Westmont BoroughConstructionF-MNov-00\$231,000\$0Westmont BoroughConstructionS-MNov-00\$666,500\$0Westmont Borough\$326,634,117\$39,016,684				_		
West Branch Sewer AuthorityD&ES-MAJul-92\$350,000\$0West Carroll Township Water and Sewer AuthorityConstructionW-MAug-89\$896,550\$0Westmont BoroughConstructionF-MNov-00\$231,000\$0Westmont BoroughConstructionS-MNov-00\$666,500\$0\$326,634,117\$39,016,684						
West Carroll Township Water and Sewer AuthorityConstructionW-MAug-89\$896,550\$0Westmont BoroughConstructionF-MNov-00\$231,000\$0Westmont BoroughConstructionS-MNov-00\$666,500\$0\$326,634,117\$39,016,684						
Westmont Borough         Construction         F-M         Nov-00         \$231,000         \$0           Westmont Borough         Construction         S-M         Nov-00         \$666,500         \$0           \$326,634,117         \$39,016,684	· · · · · · · · · · · · · · · · · · ·					
Westmont Borough         Construction         S-M         Nov-00         \$666,500         \$0           \$326,634,117         \$39,016,684				-		
\$326,634,117 \$39,016,684						
	Westmont Borough	Construction	S-M	Nov-00		
\$365,650,801					\$326,634,117	
						\$365,650,801

Project	Purpose	Sewer/Water	Approved	Loan	Grant
CAMERON					
Emporium Water Company	Construction	W-PIO	Oct-13	\$2,500,000	\$0
Emporium Water Company	Construction	W-P	Jul-94	\$2,104,100	\$0
Emporium Water Company	D&E	W-P	Nov-13	\$305,780	\$0
Mid-Cameron Authority	Construction	S-MA	Jul-13	\$8,111,500	\$0
Mid-Cameron Authority	Construction	S-MA	Mar-13	\$4,405,085	\$2,636,615
				\$17,426,465	\$2,636,615
					\$20,063,080
CARBON					
Banks Township Municipal Authority	D&E	S-MA	Mar-00	\$160,000	\$0
Banks Township Municipal Authority	Construction	S-MA	Nov-13	\$1,825,336	\$193,436
Bowmanstown Borough	D&E	S-M	Apr-92	\$126,000	\$0
Bowmanstown Borough Authority	Construction	W-MA	Mar-13	\$950,188	\$349,812
Central Carbon Municipal Authority	Construction	S-MA	Nov-99	\$16,234,562	\$0
East Penn Township	Construction	S-M	Apr-13	\$36,000	\$3,773,800
East Side Borough	Construction	S-M	Mar-99	\$512,050	\$0
East Side Borough	Construction	S-M	Mar-99	\$267,900	\$175,000
Franklin Township	Construction	S-M	Nov-99	\$2,603,729	\$250,000
Franklin Township	Construction	S-M	Nov-99	\$1,556,250	\$0
Jim Thorpe Borough	Construction	W-M	Oct-88	\$1,734,225	\$0
Jim Thorpe Borough	Construction	W-M	Mar-96	\$617,300	\$0
Jim Thorpe Borough	Construction	S-M	Mar-96	\$1,041,300	\$0
Jim Thorpe Borough	Construction	W-M	Jul-97	\$1,594,590	\$0
Jim Thorpe Borough	Construction	S-M	Jul-13	\$2,242,100	\$0
Jim Thorpe Borough	Construction	S-M	Jul-13	\$185,000	\$0
Jim Thorpe Borough	Construction	W-M	Mar-13	\$5,034,400	\$0
Jim Thorpe Borough	Construction	S-M	Jan-13	\$1,700,950	\$0
Jim Thorpe Borough	Construction	W-M	Jul-13	\$0	\$1,470,000
Kidder Township	Construction	S-M	Mar-13	\$11,000,000	\$0
Kline Banks McAdoo Regional Authority	D&E	S-MA	Jul-00	\$294,000	\$0
Kline Banks McAdoo Regional Authority	Construction	S-MA	Nov-13	\$4,245,000	\$0
Kline Township Municipal Authority	Construction	W-MA	Jul-13	\$4,245,000	\$0
Kline Township Municipal Authority	Construction	S-MA	Nov-13	\$4,015,090	\$296,810
Lansford Borough	Construction	F-M	Nov-95	\$604,290	\$0
Lansford-Coaldale Joint Water Authority	D&E	W-MA	Nov-93	\$350,000	\$0
Lansford-Coaldale Joint Water Authority	Construction	W-MA	Mar-95	\$3,349,930	\$0
Lansford-Coaldale Joint Water Authority	Construction	W-MA	Jul-13	\$2,101,267	\$0
Lehighton Sewage Authority	Construction	S-M	Mar-00	\$1,750,000	\$0
Lehighton Water Authority	Construction	W-MA	Nov-92	\$4,745,340	\$0
Lehighton Water Authority	Construction	W-MA	Nov-93	\$1,430,320	\$0
Lehighton Water Authority	Construction	W-MA	Nov-97	\$2,157,871	\$0
Little Washington Wastewater Company	Construction	S-P	Mar-99	\$3,251,000	\$0
Mahoning Township Municipal Authority	Construction	S-MA	Nov-99	\$1,037,500	\$0
Mahoning Township Municipal Authority	Construction	S-MA	Nov-99	\$2,088,000	\$250,000
Meadowcrest Estates, Inc.	Construction	W-P	Apr-92	\$39,000	\$39,000
Nesquehoning Borough	Construction	S-M			\$39,000
Nesquehoning Borough Authority	Construction		Jan-91	\$5,184,725	
		W-MA	Jul-94	\$3,864,000	\$0
Weatherly Municipal Authority	Construction	W-MA	Jul-90	\$62,719	\$62,719
Weatherly Municipal Authority	Construction	S-MA	Nov-93	\$2,284,500	\$0
Weissport Municipal Authority	Construction	S-MA	Mar-00	\$20,754	\$1,000,000
				\$96,542,186	\$7,860,577 \$104,402,763
CENTRE					\$104,402,763
Aaronsburg Water Pipes, Inc.	Construction	W-P	Mar-00	\$778,050	\$0
Boggs Township	Construction	W-M	Mar-99	\$710,000	\$0
Centre County Conservation District	Construction	NPS-MA	Apr-13	\$710,000	\$431,465
Centre County Conservation District	Construction	NPS-MA	Apr-13	\$0 \$0	\$638,697
Centre County Conservation District	Construction	NPS-MA	Apr-13	\$0 \$0	\$486,577
Centre Country Conservation District	Collect action	ML2-MIN	Whi-12	\$0	\$400,577

Duoisat	Винторо	Corventillator	Annuovod	Logn	Cuant
Project Centre County Conservation District	Purpose Construction	Sewer/Water	Approved	Loan \$0	Grant \$636,842
Centre Hall Potter Sewer Authority	Construction	NPS-MA S-MA	Apr-13 Jul-95	\$4,844,620	\$030,042
Ferguson Township Authority	Construction	S-MA	Apr-90	\$1,301,800	\$0 \$0
Gregg Township Sewer Authority	D&E	S-MA	Sep-90	\$1,301,800	\$0
Gregg Township Water Authority	Construction	W-MA	Apr-13	\$1,755,000	\$0
Gregg Township Water Authority	Construction	W-MA	Oct-13	\$1,654,364	\$100,636
Haines-Woodward Municipal Authority	Construction	W-MA	Apr-13	\$536,188	\$143,812
Howard Borough Council	Construction	W-M	Nov-92	\$441,873	\$0
Huston Township Authority	D&E	S-MA	Mar-13	\$172,650	\$0
Huston Township Authority	Construction	S-MA	May-13	\$469,723	\$1,723,627
Lemont Water Company	Construction	W-P	Mar-89	\$1,035,200	\$0
Madisonburg Water Works	Construction	W-P	Oct-13	\$624,954	\$125,046
Mid-Centre County Authority	Construction	S-MA	Jul-13	\$6,700,000	\$0
Millheim Borough	Construction	W-M	Jan-13	\$240,016	\$1,638,984
Mountaintop Area Municipal Authority	D&E	S-MA	Jul-92	\$350,000	\$0
Mountaintop Area Municipal Authority	Construction	S-MA	Mar-94	\$6,359,810	\$250,000
Nittany Water Company	Construction	W-P	Apr-92	\$358,487	\$0
Penn Township	D&E	S-M	Mar-13	\$117,000	\$0
Penn Township	Construction	S-M	Mar-13	\$474,506	\$872,044
Philipsburg Borough	Construction	S-M	Mar-13	\$1,030,980	\$0
Philipsburg Borough	Construction	S-M	May-13	\$2,100,000	\$0
Philipsburg Borough	Construction	S-M	Apr-13	\$6,048,629	\$4,925,508
Philipsburg Borough	Construction	S-M	Jul-13	\$6,385,468	\$0
Port Matilda Borough Authority	Construction	S-MA	Jul-13	\$0	\$1,500,000
Port Matilda Borough Authority	Construction	S-MA	Aug-89	\$545,800	\$500,000
Potter Township	Construction	S-M	Jul-13	\$423,661	\$0
Rush Township	Construction	S-M	Aug-89	\$194,000	\$0
Rush Township	Construction	W-M	Nov-13	\$0	\$526,763
Rush Township	Construction	S-M	Mar-13	\$1,414,400	\$0
Rush Township	Construction	S-M	Apr-13	\$1,891,650	\$0
South Philipsburg Borough	D&E	S-M	Mar-93	\$100,600	\$0
Spring Township Authority	Construction	W-MA	Nov-13	\$2,305,355	\$0
Spring-Benner-Walker Joint Authority	Construction	S-MA	Mar-99	\$4,192,879	\$0
Spring-Benner-Walker Joint Authority	Construction	S-MA	Jul-90	\$1,483,034	\$0
Walker Township Water Association	Construction	W-P	Aug-89	\$409,000	\$0
Moshannon Valley Joint Sewer Authority	Construction	S-MA	Apr-13	\$1,400,000	\$0
				\$58,991,875	\$14,500,001
					\$73,491,876
CHESTER					
Aqua PA	Construction	W-P	Mar-00	\$415,250	\$0
Aqua PA	Construction	W-P	Mar-00	\$791,483	\$0
Aqua PA	Construction	W-P	Jul-00	\$920,802	\$0
Aqua PA	Construction	W-P	Jul-00	\$1,174,916	\$0
Aqua PA	Construction	W-P	Nov-00	\$1,395,973	\$0
Aqua PA	Construction	W-P	Nov-13	\$9,582,806	\$0
Aqua PA	Construction	W-P	Jan-13	\$2,225,000	\$0
Avondale Borough	Construction	W-M	Mar-13	\$89,485	\$0
Avondale Borough	Construction	S-M	Jul-13	\$4,480,000	\$0
Chester County Conservation District	Construction	NPS-MA	Jul-13	\$0	\$1,832,839
Chester County Conservation District	Construction	NPS-MA	Jul-13	\$0	\$339,245
Chester County Conservation District	Construction	NPS-MA	Nov-13	\$0	\$1,001,843
Chester County Conservation District	Construction	NPS-MA	Apr-13	\$0	\$1,505,664
Chester County Conservation District	Construction	NPS-MA	Oct-12	\$95,572	\$22,509
Chester County Conservation District	Construction	NPS-MA	Oct-12	\$1,522,052	\$0
Chester County Conservation District	Construction	NPS-MA	Oct-12	\$100,287	\$0 \$0
Chester County Conservation District	Construction	NPS-MA	Oct-12	\$186,095	\$0 \$0
Coatesville City Authority	Construction	S-MA	Mar-95	\$1,935,663	\$0 \$0
Dilworthtown Partners, LLC	Construction	S-P	Nov-13	\$619,000	\$0

Project	Purpose	Sewer/Water	Approved	Loan	Grant
Downingtown Municipal Water Authority	Construction	W-MA	Jul-92	\$4,189,500	\$0
East Vincent Municipal Authority	D&E	S-MA	Nov-92	\$350,000	\$0 \$0
East Vincent Municipal Authority	Construction	S-MA	Nov-93	\$3,775,200	\$0
Franklin Water Company	Construction	W-P	Dec-88	\$106,050	\$0
Historic Yellow Springs, Inc.	Construction	S-P	Jul-99	\$99,985	\$0
Kennett Square Borough	Construction	W-M	Jul-96	\$500,000	\$0
Malvern Hill Associates, LP	Construction	S-P	Jan-13	\$11,000,000	\$0 \$0
New Garden Township Sewer Authority	Construction	S-MA	Apr-90	\$1,000,000	\$0
North Coventry Municipal Authority	Construction	S-MA	Nov-97	\$5,407,585	\$0 \$0
Oxford Area Sewer Authority	Construction	S-M	Oct-13		\$0 \$0
Oxford Borough	Construction	W-M	Nov-95	\$4,339,073	\$0 \$0
Pennsylvania American Water Company	Construction			\$2,255,000	\$0 \$0
		W-PIO	Mar-13	\$9,936,500	
Phoenixville Borough Poe's Mobile Home Park	Construction	W-M	Aug-89	\$5,253,027	\$0 ©0
	Construction	S-P	Mar-99	\$111,500	\$0
South Coatesville Borough	Construction	S-M	Jul-98	\$2,238,000	\$0 \$0
Thomas L. Frederick dba The Coventry	Construction	S-P	Mar-13	\$51,201	\$0
Trammel Crow Northeast Metro, Inc.	Construction	S-P	Mar-13	\$1,493,763	\$0
Trammel Crow Northeast Metro, Inc.	Construction	W-P	Mar-13	\$912,500	\$0
Tredyffrin Township	Construction	NPS-M	Jul-13	\$0	\$523,974
West Dairies, Inc.	Construction	S-P	Sep-90	\$257,389	\$0
				\$78,888,657	\$5,226,074
					\$84,114,731
CLARION					
Armstrong Conservation District	Construction	NPS-MA	Apr-13	\$0	\$1,870,671
Clarion Area Authority	Construction	S-MA	Apr-92	\$784,780	\$0
Clarion Township General Authority	Construction	W-MA	Apr-91	\$433,974	\$0
East Brady Borough	Construction	S-M	Jul-13	\$451,500	\$0
East Brady Borough	Construction	S-M	Apr-13	\$0	\$3,510,135
Foxburg Area Water and Sewer Authority	Construction	S-MA	Apr-92	\$150,000	\$0
Foxburg Area Water and Sewer Authority	Construction	S-MA	Jul-13	\$241,800	\$0
Foxburg Area Water and Sewer Authority	Construction	S-MA	Jul-13	\$0	\$2,200,000
Hawthorn Redbank Redbank Municipal Authority	Construction	S-MA	Apr-14	\$1,905,795	\$1,437,705
Hawthorn Redbank Redbank Municipal Authority	Construction	S-MA	Oct-13	\$739,251	\$2,642,499
Hawthorn Redbank Redbank Municipal Authority	Construction	W-MA	Apr-13	\$1,069,359	\$1,388,846
Hawthorn Redbank Redbank Municipal Authority	Construction	S-MA	Apr-13	\$5,317,558	\$1,748,422
Knox Borough	Construction	W-M	Jul-94	\$478,000	\$0
Knox Borough	Construction	S-M	Oct-13	\$2,285,000	\$0
Lake Lucy Sewage Association	Construction	S-PINO	Apr-13	\$366,954	\$74,036
Limestone Township General Municipal Authority	D&E	W-MA	May-13	\$571,500	\$0
Limestone Township General Municipal Authority	Construction	W-MA	Jul-13	\$7,488,000	\$0
New Bethlehem Borough	Construction	S-M	Mar-99	\$477,235	\$175,000
New Bethlehem Borough	D&E	S-M	Jul-00	\$175,000	\$175,000
New Bethlehem Borough	Construction	S-M	Jul-13	\$971,164	\$329,223
Paint Elk Joint Sewer Authority	Construction	S-MA	Jan-13	\$1,750,000	\$0
Paint Township Municipal Water Authority	Construction	W-M	Nov-96	\$490,400	\$143,400
Paint Township Municipal Water Authority	D&E	W-MA	Mar-13	\$188,000	\$115,100
Paint Township Municipal Water Authority	Construction	W-MA	Jul-13	\$1,238,990	\$151,310
Pennsylvania American Water Company	Construction	W-P	Jul-97	\$2,200,000	\$151,510
Pennsylvania American Water Company	Construction	W-P	Nov-99	\$4,300,000	\$0 \$0
Pennsylvania American Water Company	Construction	W-P		\$9,335,500	\$0 \$0
		W-P	Nov-13		
Pennsylvania American Water Company  Redhank Valley Municipal Authority	Construction		Nov-13	\$2,860,000	\$0 \$0
Redbank Valley Municipal Authority	D&E	W-MA	Mar-13	\$50,000	\$0
Redbank Valley Municipal Authority	D&E	S-MA	Jul-13	\$540,000	\$0
Redbank Valley Municipal Authority	Construction	W-MA	May-13	\$576,500	\$0
Redbank Valley Municipal Authority	D&E	W-MA	Jan-13	\$612,450	\$0
Redbank Valley Municipal Authority	Construction	W-MA	Jul-13	\$7,688,089	\$1,069,911
Redbank Valley Municipal Authority	Construction	W-MA	Apr-13	\$0	\$2,799,550
Redbank Valley Municipal Authority	Construction	S-MA	Mar-13	\$1,142,592	\$3,187,408

Project	Purpose	Sewer/Water	Approved	Loan	Grant
Redbank Valley Municipal Authority	Construction	W-MA	Jan-13	<b>Louit</b> \$0	\$1,360,000
Redbank Valley Municipal Authority	Construction	W-MA	Jul-13	\$346,000	\$1,500,000
Redbank Valley Municipal Authority	Construction	S-MA	Apr-13	\$340,000	\$6,200,000
Rimersburg Borough Municipal Authority	Construction	W-MA	Jan-13	\$1,458,825	\$0,200,000
Rimersburg Borough Municipal Authority	Construction	S-MA	Sep-90	\$755,594	\$0
Rimersburg Borough Municipal Authority	Construction	W-MA	Apr-13	\$1,468,825	\$0
Sligo Borough Authority	D&E	S-MA	Mar-95	\$1,408,825	\$0
Washington Township Municipal Authority	Construction	S-MA	Aug-89	\$115,000	\$115,000
Washington Township Municipal Authority	Construction	S-MA	Oct-12	\$1,780,634	\$419,366
West Freedom Water Association	Construction	W-P	Nov-98	\$1,760,634	\$419,366
West Freedom Water Association	Construction	W-P	Jul-00	\$69,761	\$302,839
West Freedom water Association	Collsti uction	VV-P	Jui-00	\$63,163,030	\$302,639
				ψοσ,1οσ,οσο	\$94,463,351
CLEARFIELD					<b>\$51,100,001</b>
Ansonville Water Authority	D&E	W-MA	May-13	\$0	\$152,100
Ansonville Water Authority	D&E	W-MA	Nov-13	\$194,063	\$159,937
BCI Municipal Authority	D&E	S-MA	Jan-91	\$350,000	\$133,337
BCI Municipal Authority	Construction	S-MA	Mar-93	\$1,150,000	\$0
BCI Municipal Authority	Construction	W-MA	Jul-13	\$293,200	\$0
BCI Municipal Authority	Construction	W-MA	Jan-13	\$576,762	\$298,238
Boggs Township	D&E	S-M	Mar-95	\$270,920	\$290,230
Boggs Township	Construction	W-M			\$2,645,758
1	D&E	W-M	Jan-14	\$0	
Bradford Township			Apr-13	\$185,000	\$0
Bradford Township	Construction	W-M	Jan-13	\$1,210,646	\$751,681
Burnside Borough	Construction	S-M	May-13	\$1,239,750	\$1,660,250
Chester Hill Borough	Construction	S-M	Jul-13	\$1,209,071	\$790,929
Clearfield Borough	Construction	S-M	Jul-13	\$10,880,000	\$0
Clearfield Borough	Construction	S-M	Jul-13	\$2,600,000	\$1,000,000
Clearfield Borough	Construction	S-M	May-13	\$11,000,000	\$0
Clearfield Borough	Construction	S-M	Jul-13	\$5,500,000	\$0
Clearfield Municipal Authority	Construction	W-MA	Apr-13	\$3,003,000	\$0
Clearfield Municipal Authority	Construction	W-MA	Oct-88	\$10,670,000	\$0
Clearfield Municipal Authority	Construction	W-MA	Apr-90	\$6,163,331	\$0
Clearfield Municipal Authority	Construction	W-MA	Apr-90	\$4,506,669	\$0
Clearfield Municipal Authority	Construction	S-MA	Nov-13	\$2,120,000	\$0
Clearfield Municipal Authority	Construction	W-MA	Nov-13	\$21,046	\$703,954
Clearfield Municipal Authority (Drinking Water)	Construction	W-MA	Apr-13	\$10,994,600	\$0
Clearfield Municipal Authority (Wastewater)	Construction	S-MA	Jul-13	\$16,128,455	\$3,871,545
Cooper Township Municipal Authority	Construction	W-MA	Jul-94	\$989,300	\$0
Cooper Township Municipal Authority	D&E	S-MA	Nov-97	\$350,000	\$0
Cooper Township Municipal Authority	Construction	S-MA	Mar-00	\$1,355,000	\$0
Cooper Township Municipal Authority	Construction	S-MA	Mar-00	\$2,520,000	\$1,000,000
Cooper Township Municipal Authority	Construction	W-MA	Apr-13	\$2,225,046	\$0
Curwensville Municipal Authority	Construction	S-MA	Jun-88	\$1,000,000	\$0
Curwensville Municipal Authority	Construction	S-MA	Apr-90	\$905,000	\$0
Curwensville Municipal Authority	Construction	S-MA	Nov-13	\$1,465,000	\$0
Decatur Township	Construction	S-M	Jul-97	\$2,961,600	\$215,400
DuBois, City of	Construction	S-M	Jun-88	\$2,830,000	\$0
DuBois, City of	Construction	F-M	Mar-96	\$147,717	\$0
DuBois, City of	Construction	S-M	Mar-96	\$799,350	\$0
DuBois, City of	Construction	S-M	Nov-00	\$300,000	\$0
DuBois, City of	Construction	W-M	Nov-13	\$434,723	\$0
DuBois, City of	Construction	S-M	Mar-13	\$1,484,050	\$1,642,241
Ferguson Township	Construction	NPS-M	Jul-13	\$0	\$142,380
Girard Township	D&E	S-MA	Mar-95	\$71,100	\$0
Girard Township Municipal Authority	Construction	S-MA	Jul-98	\$492,440	\$454,528
Graham Township	Construction	W-M	Nov-13	\$170,699	\$124,301
Houtzdale Borough	Construction	S-M	Jul-13	\$2,050,200	\$374,800
110 at Laure Dollough	constituction	0 111	Jul 13	ψ <u>1</u> ,030, <u>1</u> 00	φ31 1,000

Project	Purpose	Sewer/Water	Approved	Loan	Grant		
Houtzdale Municipal Authority	D&E	W-MA	Apr-92	\$147,000	\$0		
Houtzdale Municipal Authority	Construction	W-MA	Nov-94	\$6,172,562	\$0		
Houtzdale Municipal Authority	Construction	W-MA	Oct-13	\$9,311,500	\$0		
Huston Township Water Authority	Construction	W-M	Nov-95	\$482,100	\$175,000		
Huston Township Water Authority	Construction	W-MA	Oct-13	\$645,000	\$0		
Irvona Municipal Authority	Construction	W-MA	Mar-93	\$560,000	\$0		
Irvona Municipal Authority	Construction	W-MA	May-13	\$1,022,805	\$889,195		
Karthaus-Burnside Joint Sewer Authority	Construction	S-MA	Jan-13	\$5,753,704	\$3,446,296		
Lawrence Township	Construction	S-M	Jul-13	\$3,399,737	\$0		
Lawrence Township	Construction	S-M	Jul-13	\$3,855,000	\$0		
Mahaffey Borough Municipal Authority	D&E	S-MA	Apr-13	\$2,200,000	\$0		
Morris Township Municipal Authority	D&E	S-MA	Jul-93	\$229,475	\$0		
Morris Township Municipal Authority	Construction	S-MA	Mar-13	\$1,216,000	\$1,274,364		
Moshannon Valley Joint Sewer Authority	Construction	S-MA	Mar-13	\$4,860,000	\$0		
Muddy Run Regional Authority	Construction	S-MA	Jul-13	\$398,334	\$1,126,666		
Ord Sewer Authority	Construction	S-MA	Mar-13	\$10,645,000	\$6,355,000		
Penn Township	D&E	S-M	Jul-92	\$68,900	\$0		
Penn Township	Construction	S-M	Nov-93	\$656,330	\$250,000		
Pennsylvania American Water Company	Construction	W-P	Mar-13	\$6,650,000	\$0		
Pike Township Municipal Authority	Construction	W-MA	Apr-90	\$209,884	\$209,884		
Pike Township Municipal Authority	Construction	W-MA	Apr-92	\$4,000,000	\$0		
Sandy Township Municipal Authority	Construction	S-MA	Nov-13	\$970,000	\$0		
Sandy Township Municipal Authority	Construction	S-MA	Jul-13	\$4,800,000	\$0		
Total Environmental Solutions, Inc.	Construction	S-P	Mar-13	\$3,108,000	\$0		
Wallaceton Boggs Municipal Authority	D&E	S-MA	Jul-98	\$277,960	\$0		
Wallaceton Boggs Municipal Authority	Construction	S-MA	Mar-00	\$907,540	\$1,000,000		
Wallaceton Municipal Authority	Construction	W-MA	Oct-13	\$2,819,283	\$769,417		
Westover Borough	Construction	S-M	Nov-13	\$1,002,000	\$1,548,000		
Westover Municipal Authority	Construction	W-MA	Mar-13	\$0	\$900,000		
Woodland Bigler Area Authority	Construction	S-M	Nov-92	\$3,091,949	\$250,000		
Woodward Township Sewer and Water Authority	Construction	S-MA	Apr-13	\$4,165,635	\$3,984,365		
				\$196,443,436	\$38,166,229 \$234,609,665		
CLINTON					\$254,005,005		
64 Water Company	Construction	W-P	Jul-95	\$485,500	\$0		
Avis Borough	Construction	F-M	Mar-13	\$439,225	\$0		
Castanea Township	Construction	S-M	Jul-13	\$844,841	\$0		
Central Clinton County Water	Construction	W-MA	Mar-93	\$15,826,872	\$0		
Chapman Township Water Authority	D&E	W-MA	May-13	\$125,000	\$0		
Clinton County	Construction	S-M	Oct-13	\$1,716,446	\$0		
Crawford Township Authority	Construction	W-MA	Nov-97	\$569,843	\$0		
Lock Haven City	Construction	S-M	Jan-13	\$18,074,732	\$10,000,000		
Lock Haven City	Construction	S-M	Jul-13	\$2,638,730	\$0		
Lock Haven City	Construction	W-M	Jul-13	\$1,222,000	\$0		
Lock Haven City	Construction	W-M	Apr-13	\$6,122,000	\$0		
Loganton Borough	Construction	W-M	Mar-89	\$255,800	\$0		
Loganton Borough	Construction	W-M	Nov-13	\$185,100	\$0		
Loganton Borough Authority	D&E	S-MA	Jul-93	\$169,300	\$0		
Mill Hall Borough	Construction	S-M	Oct-13	\$3,618,440	\$0		
Pine Creek Municipal Authority	Construction	S-MA	Jul-13	\$6,411,442	\$0		
Porter Township Municipal Authority	Construction	W-MA	Mar-13	\$724,000	\$0		
Suburban Lock Haven Water Authority	Construction	W-MA	Jul-13	\$418,832	\$381,168		
Suburban Lock Haven Water Authority	Construction	W-MA	Jul-95	\$699,875	\$150,125		
Suburban Lock Haven Water Authority	Construction	W-MA	Jul-13	\$3,469,000	\$150,125		
Wayne Township	Construction	F-M	Jul-13	\$360,519	\$0		
Western Clinton County Municipal Authority	Construction	S-MA	Nov-00	\$1,325,000	\$930,000		
Western Clinton County Municipal Authority	Construction	S-MA	Jul-13	\$788,685	\$950,000		
\$66,491,182 \$11,461,293							
\$77,952,475							

Project	Purpose	Sewer/Water	Approved	Loan	Grant
COLUMBIA	•				
Aqua PA	Construction	W-P	Jul-13	\$2,042,000	\$0
Benton Municipal Water and Sewer Authority	Construction	W-MA	Nov-99	\$427,147	\$0
Berwick Area Joint Sewer Authority	Construction	NPS-MA	Jan-13	\$2,553,318	\$0
Berwick Area Joint Sewer Authority	Construction	F-MA	Jul-13	\$2,287,174	\$4,576,313
Berwick Area Joint Sewer Authority	Construction	NPS-MA	Apr-13	\$5,593,226	\$0
Berwick Area Joint Sewer Authority	Construction	S-MA	Sep-90	\$211,324	\$0
Berwick Area Joint Sewer Authority	Construction	S-MA	Apr-92	\$4,914,950	\$0
Berwick Area Joint Sewer Authority	Construction	S-MA	Mar-93	\$1,637,382	\$250,000
Berwick Area Joint Sewer Authority	Construction	S-MA	Jul-13	\$1,201,710	\$0
Berwick Area Joint Sewer Authority	Construction	S-MA	Mar-13	\$2,040,551	\$2,258,060
Berwick Area Joint Sewer Authority	Construction	S-MA	Mar-13	\$4,852,780	\$0
Conyngham Township	Construction	S-M	Oct-13	\$7,004,374	\$1,681,584
Mifflin Township	Construction	F-M	Jul-97	\$407,419	\$0
Mifflin Township Water Authority	Construction	W-MA	Apr-13	\$1,246,350	\$0
Millville Borough Municipal Authority	Construction	S-MA	Apr-92	\$483,000	\$0
Millville Borough Municipal Authority	Construction	W-MA	Jul-94	\$483,000	\$0
Millville Borough Municipal Authority	Construction	S-MA	Nov-00	\$894,000	\$894,000
Millville Borough Municipal Authority	D&E	W-MA	Mar-13	\$570,900	\$0
Millville Borough Municipal Authority	Construction	W-MA	Mar-13	\$1,213,311	\$321,489
Millville Borough Municipal Authority	Construction	W-MA	Oct-13	\$1,354,458	\$517,892
Scott Township Authority	Construction	S-MA	Apr-90	\$6,913,229	\$0
				\$48,331,603	\$10,499,338
					\$58,830,941
CRAWFORD					
Cambridge Area Joint Authority	Construction	S-MA	Mar-13	\$550,200	\$0
Cambridge Area Joint Authority	Construction	S-MA	Jan-13	\$6,439,150	\$0
Cambridge Springs, Borough of	Construction	W-M	Apr-92	\$1,374,587	\$0
Cambridge Springs, Borough of	Construction	W-M	Nov-98	\$1,062,500	\$0
Cochranton Borough	Construction	W-M	Sep-90	\$987,200	\$250,000
Cochranton Borough	Construction	W-M	Mar-98	\$268,000	\$0
Cochranton Borough	D&E	S-M	Jul-13	\$526,500	\$0
Cochranton Borough	Construction	S-M	Oct-13	\$7,586,099	\$1,759,701
Conneaut Lake Borough Municipal Authority	Construction	W-MA	Mar-13	\$1,371,539	\$988,461
Conneaut Lake Joint Municipal Authority	Construction	S-MA	Sep-90	\$188,280	\$0
Conneaut Lake Joint Municipal Authority	Construction	S-MA	Jul-95	\$710,180	\$0
Conneaut Lake Joint Municipal Authority	Construction	S-MA	Jul-13	\$572,490	\$0
Conneautville Borough	Construction	W-M	Jul-13	\$940,000	\$0
Conneautville Borough	Construction	W-M	Jun-88	\$200,000	\$0
Conneautville Borough	Construction	W-M	Jul-13	\$1,275,000	\$0
Conneautville Borough	Construction	W-M	Jan-13	\$125,000	\$0
Linesville Municipal Authority	Construction	S-MA	Sep-90	\$242,625	\$242,625
Linesville Pine Joint Municipal Authority	D&E	S-MA	May-13	\$877,300	\$0
Linesville Pine Joint Municipal Authority	Construction	S-MA	Oct-13	\$4,796,459	\$5,886,241
Meadville Area Sewer Authority	Construction	S-MA	Nov-96	\$16,632,700	\$0
Meadville Area Sewer Authority	Construction	W-MA	Jul-13	\$4,820,000	\$0
North & South Shenango Joint Municipal Authority	Construction	S-MA	Mar-93	\$1,500,000	\$0
Northwest Crawford County Sewer Authority	Construction	S-MA	Sep-90	\$393,500	\$393,500
Northwest Crawford County Sewer Authority	Construction	S-MA	Jul-13	\$373,334	\$0
Oil Creek Township	Construction	S-M	Sep-90	\$270,381	\$49,913
Sadsbury Township	Construction	NPS-M	Jul-13	\$0	\$98,000
Saegertown Borough	Construction	W-M	Nov-96	\$725,000	\$0
Titusville Municipal Authority	Construction	W-MA	Dec-89	\$2,100,000	\$0
Titusville, City of	Construction	F-M	Mar-00	\$3,345,360	\$0
Titusville, City of	Construction	S-M	Mar-00	\$330,000	\$0
Titusville, City of	Construction	F-M	Oct-00	\$2,545,360	\$1,000,000
Titusville, City of	Construction	S-M	Jul-13	\$3,082,695	\$0
Titusville, City of	Construction	S-M	Apr-13	\$845,000	\$0

Project	Purpose	Sewer/Water	Approved	Loan	Grant
Vernon Township Sanitary Authority	Construction	S-MA	Mar-95	\$313,090	\$0
Vernon Township Sanitary Authority	Construction	S-MA	Nov-97	\$755,000	\$0
Vernon Township Sanitary Authority	Construction	S-MA	Jul-13	\$3,470,100	\$0
Vernon Township Water Authority	Construction	W-MA	Apr-90	\$3,190,000	\$0
Vernon Township Water Authority	Construction	W-MA	Oct-91	\$189,092	\$0
Vernon Township Water Authority	Construction	W-MA	Oct-91	\$65,300	\$0
i J				\$75,039,021	\$10,668,441
					\$85,707,462
CUMBERLAND					
Aqua PA	Construction	W-P	Nov-13	\$677,839	\$0
Huckleberry Land Water Association	Construction	W-P	Oct-00	\$91,928	\$0
Middlesex Township Municipal Authority	D&E	S-M	Oct-00	\$49,320	\$0
Middlesex Township Municipal Authority	D&E	W-M	Oct-00	\$5,480	\$0
Monroe Township Municipal Authority	Construction	S-MA	Nov-94	\$3,687,800	\$0
Mount Holly Springs Borough Authority	Construction	W-MA	Aug-89	\$4,154,000	\$0
Municipal Authority of the Borough of Lemoyne	Construction	S-MA	Apr-13	\$11,000,000	\$0
Newville Borough Water and Sewer Authority	D&E	W-MA	Jul-90	\$198,868	\$50,000
Newville Borough Water and Sewer Authority	Construction	W-MA	Mar-94	\$3,964,000	\$0
Pennsylvania American Water Company	Construction	W-PIO	Oct-13	\$2,170,000	\$0
Shippensburg Borough Authority	Construction	S-MA	Mar-13	\$2,373,500	\$2,626,500
Shippensburg Borough Authority	Construction	S-MA	Mar-13	\$2,791,850	\$0
Southern Cumberland Water Association	Construction	W-P	Dec-89	\$50,000	\$0
Upper Mifflin Township	Construction	NPS-M	Jul-13	\$0	\$248,600
West Pennsboro Township Municipal Authority	Construction	S-MA	Nov-13	\$1,744,759	\$1,949,241
				\$32,959,344	\$4,874,341
				ф <b>о2,303,011</b>	\$37,833,685
DAUPHIN					
Capital Region Water	Construction	S-MA	Jul-13	\$26,000,000	\$0
Chesapeake Bay Foundation	Construction	NPS-PNIO	Jul-13	\$0	\$14,966,444
City of Harrisburg	Construction	S-M	Jul-13	\$900,000	\$0
Conewago Municipal Authority	Construction	S-MA	Jul-13	\$6,623,782	\$618,782
Conewago Township	Construction	S-M	Jul-13	\$2,843,334	\$1,906,666
Dauphin Borough Municipal Authority	Construction	S-MA	Apr-90	\$1,937,000	\$0
East Hanover Township	Construction	S-M	Nov-92	\$2,083,500	\$0
East Hanover Township	Construction	S-M	Nov-13	\$5,300,000	\$0
Elizabethville Area Authority	Construction	W-MA	Jul-93	\$639,835	\$0
Elizabethville Area Authority	Construction	S-MA	Nov-99	\$2,540,420	\$0
Elizabethville Area Authority	Construction	W-MA	Jul-13	\$600,000	\$0
Gratz Borough Municipal Authority	D&E	S-MA	Jul-98	\$291,000	\$0
Gratz Borough Municipal Authority	Construction	S-MA	Apr-13	\$0	\$1,000,000
Halifax Area Water Authority	Construction	W-MA	Apr-90	\$201,415	\$0
Halifax Area Water Authority	Construction	W-MA	Mar-00	\$835,000	\$0
Harrisburg Authority	Construction	W-MA	Jul-13	\$5,668,000	\$0
Harrisburg Authority	Construction	S-MA	Nov-94	\$7,501,500	\$0
Harrisburg Authority	Construction	F-MA	Mar-95	\$3,000,000	\$0
Harrisburg Authority	Construction	F-MA	Jul-95	\$214,000	\$0
Harrisburg Authority	Construction	S-MA	Mar-96	\$1,893,000	\$0
Harrisburg Authority	Construction	S-MA	Jul-13	\$1,880,000	\$0
Harrisburg City	Construction	S-M	Jul-13	\$1,227,860	\$0
Lower Paxton Township	Construction	S-M	Jul-13	\$16,630,000	\$0
Lykens Borough Authority	Construction	W-MA	Apr-92	\$2,498,260	\$0
Middletown Borough Authority	Construction	W-MA	Jan-14	\$1,275,000	\$0
Millersburg Area Authority	Construction	W-MA	Jul-93	\$1,098,000	\$0
Pennsylvania American Water Company	Construction	S-PIO	Jul-13	\$19,000,000	\$0
Pennsylvania American Water Company	Construction	W-PIO	Jul-12	\$2,250,000	\$0
Porter-Tower Joint Municipal Authority	Construction	S-MA	Apr-13	\$6,855,220	\$4,698,780
Royalton Borough	Construction	W-M	Nov-00	\$900,000	\$0
Steelton Borough	Construction	F-M	Nov-13	\$1,259,000	\$0
	contact detion	1 1/1	1.01 13	\$ 1,000,000	ΨΟ

Seelen Bronugh Authority	Project	Purpose	Sewer/Water	Approved	Loan	Grant
Steelend Borough Authority	· · · ·	_				
Susquehanna Township Authority				U		
Susquehanna Valley Organics Corporation				U		
Workshipton Township Water and Sewer Authority         Construction         S-MA         Jul-94         \$1,274,423         \$250,000         \$0           West Hanover Township Water and Sewer Authority         Construction         S-MA         Nov-94         \$2,475,000         \$0           West Hanover Township Water and Sewer Authority         Construction         S-MA         Nov-94         \$2,2475,000         \$0           Wiconisc Township         D8E         S-M         Nov-94         \$2,2475,000         \$3           Wiconisc Township         Construction         S-M         Oct-91         \$3,408,807         \$500,000           Williamstown Borough Water Authority         D8E         W-MA         Aug-89         \$33,700         \$52,394,6672           JELAWARE         Aqua PA         Construction         W-P         Nov-00         \$2,025,180         \$0           Aqua PA         Construction         W-P         Mor-13         \$3,195,874,63         \$0           Aqua PA         Construction         W-P         Mor-13         \$1,976,843         \$0           Aqua PA         Construction         W-P         Mor-13         \$1,978,463         \$0           Aqua PA         Construction         W-P         Apr-13         \$1,560,000         \$						
West Hanover Township Water and Sewer Authority         Construction         S-MA         Nov-94         \$95,475,00         \$0           West Hanover Township Water and Sewer Authority         Construction         S-MA         Nov-94         \$28,475,00         \$0           Wiconisco Township         One-91         S-M         Sep-90         \$77,463         \$0           Williamstown Borough Water Authority         D&E         S-M         Sep-90         \$33,700         \$50           Williamstown Borough Water Authority         D&E         W-M         Aug-89         \$33,700         \$50           DELAWARE         S         S         \$161,707,079         \$22,940,672         \$185,647,751           DELAWARE         Agua PA         Construction         W-P         Mor-00         \$2,025,180         \$0           Aqua PA         Construction         W-P         Mor-13         \$1,019,877         \$3           Aqua PA         Construction         W-P         Mor-13         \$1,019,877         \$3           Chadds Ford Township Sewer Authority         Construction         W-P         Apr-13         \$1,000,000         \$0           Chester County Conservation District         Construction         NPS-MA         Jan-13         \$0         \$1,274,95						
West Hanover Township Water and Sewer Authority         Construction         S-MA         Nov-94         \$2,475,000         \$9           Wiconisco Township         D&II         S-M         Sep-90         \$75,463         \$50,000           Wiconisco Township         D&II         S-M         Sep-90         \$75,463         \$50,000           Williamstown Borough Water Authority         DBE         W-MA         Aug-89         \$33,700         \$50,000           Williamstown Borough Water Authority         DELAWARE         V-MA         Aug-89         \$33,700         \$523,946,773           DELAWARE         Sep-20         SCONTINETION         W-P         Mor-00         \$2,025,180         \$0           Aqua PA         Construction         W-P         Mor-13         \$1,019,877         \$0           Aqua PA         Construction         W-P         Mor-13         \$1,019,877         \$0           Aqua PA         Construction         W-P         Apr-13         \$1,092,000         \$0           Brookhoven Borough         Construction         W-P         Apr-13         \$1,092,000         \$0           Chedste County Conservation District         Construction         PS-MA         Jan-13         \$0         \$1,274,595           Chester Coun						
West Hamover Township Water and Sewer Authority         Construction         S-MA         Nov-94         \$280,000         \$ 9.0           Wiconisco Township         DoBE         S-M         Sep-90         \$75,463         \$0           Williamstown Borough Water Authority         DBE         W-MA         Aug-89         \$33,200         \$50,000           Visual Prince of Construction         W-P         Nov-00         \$2,025,180         \$0           Agua PA         Construction         W-P         Nov-00         \$2,025,180         \$0           Aqua PA         Construction         W-P         Nov-13         \$1,19,877         \$0           Aqua PA         Construction         W-P         Nov-13         \$1,94,000         \$0           Chadds Ford Township Sewer Authority         Construction         W-P         Apr-13         \$1,560,000         \$0           Chester County Conservation District         Construction         NPS-MA         Jan-13         \$0         \$1,274,595           Chester County Conservation District         Construction         NPS-MA         Jan-13         \$0         \$1,274,595           Chester County Conservation District         Construction         NPS-MA         Jan-13         \$0         \$1,274,595						
Wiconisco Township         D&E         S-M         Oct-91         \$3,404,807         \$500,000           Williamstovn Borough Water Authority         D&E         W-MA         Aug.89         \$33,700         \$0           SIE, 707,079         \$23,940,672         <						
Williamstown Borough Water Authority         OBE         W-MA         Cct-91         \$33,000         \$30,000           DELAWARE         No.         \$161,707,079         \$223,940,672         \$185,647,751           DELAWARE         Construction         W-P         Mor-00         \$2,025,180         \$0           Aqua PA         Construction         W-P         Mor-13         \$3,785,463         \$10           Aqua PA         Construction         W-P         Mor-13         \$3,9785,463         \$10           Aqua PA         Construction         W-P         Apr-13         \$1,924,000         \$50           Chadds Ford Township Sewer Authority         Construction         W-P         Apr-13         \$1,924,000         \$50           Chester County Conservation District         Construction         S-MA         Jan-13         \$1,600,000         \$50           Chester County Conservation District         Construction         NPS-MA         Jan-13         \$0         \$1274,595           Chester County Conservation District         Construction         S-MA         Jul-13         \$0         \$2,274,595           Chester County Conservation District         Construction         S-MA         Jul-13         \$0         \$1,274,595           Chester County Co						
Williamstown Borough Water Authority   D&E   W-MA   Aug-89   \$33,700   \$22,940,672					·	
DELAWARE						· ·
DELAWARE	······································	242		1149 05		
DELAWARE   Aqua PA						
Aqua PA         Construction         W-P         Mar-13         \$1,019,877         \$0           Aqua PA         Construction         W-P         Nov-13         \$9,785,463         \$0           Brookhaven Borough         Construction         W-P         Nov-13         \$9,785,463         \$0           Brookhaven Borough         Construction         W-P         Mar-94         \$159,460         \$0           Chester County Conservation District         Construction         S-MA         Jan-13         \$1,600,000         \$0           Chester County Conservation District         Construction         S-MA         Jan-13         \$0         \$1,274,595           Chester County Conservation District         Construction         S-MA         Jan-13         \$0         \$986,671           Chester County Conservation District         Construction         S-MA         Jan-13         \$0         \$986,671           Chester County Regional Water Authority         Construction         S-MA         Jul-13         \$20,000,000         \$0           Delaware Valley Regional PCPHS         Construction         S-P         Nov-00         \$50,000,000         \$0           Eddystone Borough         Construction         S-P         Nov-00         \$30,000         \$0 <t< td=""><td>DELAWARE</td><td></td><td></td><td></td><td></td><td></td></t<>	DELAWARE					
Aqua PA         Construction         W-P (P)         Mar-13 (P)         \$1,019,877         \$0           Aqua PA         Construction         W-P (P)         Nov-13 (P)         \$9,785,463 (P)         \$0           Brookhaven Borough         Construction         W-P (P)         Apr-13 (P)         \$1,924,000 (P)         \$0           Brookhaven Borough         Construction         S-MA (P)         Jan-13 (P)         \$1,600,000 (P)         \$0           Chester County Conservation District         Construction (P)         S-MA (P)         Jan-13 (P)         \$0         \$1,274,595           Chester County Conservation District         Construction (P)         S-MA (P)         Jan-13 (P)         \$0         \$96,600,000 (P)         \$0           Chester County Regional Water Authority         Construction (P)         S-MA (P)         \$20,000 (P)         \$0         \$0         \$0         \$1,000,000 (P)         \$0         \$20         \$1,000,000 (P)         \$0         \$20	Agua PA	Construction	W-P	Nov-00	\$2,025,180	\$0
Aqua PA         Construction         W-P         Nov-13         \$9,785,463         \$0           Aqua PA         Construction         W-P         Apr-13         \$1,924,000         \$0           Brookhoven Borough         Construction         F-M         Mm-94         \$195,460         \$0           Chadds Ford Township Sewer Authority         Construction         NPS-MA         Jan-13         \$1,600,000         \$0           Chester County Conservation District         Construction         NPS-MA         Jan-13         \$0         \$12,74,595           Concord Township Sewer Authority         Construction         S-MA         Mar-99         \$600,000         \$0           Delaware County Regional Water Authority         Construction         S-MA         No-99         \$5,009,000         \$0           Delaware Vulley Regional PC/PHS         Construction         S-MA         No-99         \$5,009,000         \$0           Bagle Management Group Inc.         Construction         S-P         No-00         \$395,735         \$0           Eddystone Borough         Construction         S-P         Nov-00         \$395,735         \$0           Eddystone Borough         Construction         F-M         Mar-94         \$1,500,000         \$0 <t< td=""><td>-</td><td>Construction</td><td></td><td></td><td></td><td></td></t<>	-	Construction				
Agua PA	-					
Brookhaven Borough						
Chadds Ford Township Sewer Authority	•	Construction		_		
Chester County Conservation District						
Chester County Conservation District						
Construction   S-MA   Mar-99   \$600,000   \$0     Delaware County Reg. Water Quality Control Auth.   Construction   S-MA   Nov-99   \$5,009,000   \$0     Delaware County Regional Water Authority   Construction   S-MA   Nov-99   \$5,009,000   \$0     Delaware Valley Regional PC/PHS   Construction   NPS-MA   Jul-13   \$0   \$2,294,902     Bagle Management Group, Inc.   Construction   S-P   Nov-00   \$395,735   \$0     Baddystone Borough   Construction   S-P   Mar-94   \$1,500,000   \$0     FC Pennsylvania Stadium   Construction   S-PIO   Oct-13   \$1,636,084   \$0     FOlcroft Borough   Construction   F-M   Mar-96   \$1,062,000   \$0     Lansdowne Borough   Construction   F-M   Mar-96   \$1,062,000   \$0     Lansdowne Borough   Construction   F-M   Jul-00   \$1,483,500   \$0     Lower Chichester Township   Construction   F-M   Nov-95   \$1,166,000   \$0     Lower Chichester Township   Construction   F-M   Nov-95   \$1,166,000   \$0     Morton Borough   Construction   F-M   Nov-95   \$1,166,000   \$0     Morton Borough   Construction   F-M   Nov-96   \$590,000   \$0     Morton Borough   Construction   S-M   Mar-13   \$407,675   \$0     Prospect Park Borough   Construction   S-M   Apr-90   \$115,000   \$0     Prospect Park Borough   Construction   F-M   Nov-94   \$400,000   \$0     Ridley Park Borough   Construction   F-M   Nov-94   \$400,000   \$0     Ridley Township   Construction   F-M   Nov-94   \$12,242,500   \$0     Ridley Township   Construction   F-M   Nov-94   \$12,242,500   \$0     Ridley Township   Construction   F-M   Nov-94   \$12,242,500   \$0     Ridley Township   Construction   S-M   Apr-90   \$150,000   \$0     Ridley Township   Construction   S-M   Apr-90   \$150,000   \$0     Ridley Township   Construction   S-M   Apr-90   \$150,000   \$0     Ridley Township   Construction   S-M   Apr-90   \$12,250,000   \$0     Ridley Township   Construction   S-M   Apr-90   \$10,000   \$0     Ridley Township   Construction   S-M   Apr-90   \$10,000   \$0     Ridley Township   Construction   S-M   Apr-90   \$10,000   \$0     Ridley Township   Construction   S-M				-	\$0	
Delaware County Reg. Water Quality Control Auth.   Construction   S-MA   Jul-13   \$23,090,260   \$0   Delaware County Regional Water Authority   Construction   S-MA   Nov-99   \$5,009,000   \$0   \$0   Solution   S-MA   Mov-99   \$5,009,000   \$0   \$0   \$2,000   \$0   \$0   \$0   \$0   \$2,000   \$0   \$0   \$0   \$0   \$0   \$0   \$0					\$600,000	
Delaware County Regional Water Authority		Construction		Jul-13		\$0
Delaware Valley Regional PC/PHS						
Eagle Management Group, Inc.   Construction   S-P   Nov-00   \$395,735   \$0   Eddystone Borough   Construction   F-M   Mar-94   \$1,500,000   \$0   \$0   \$1,600,000   \$0   \$1,600,000   \$0   \$1,600,000   \$0   \$1,600,000   \$0   \$1,600,000   \$0   \$1,600,000   \$0   \$1,600,000   \$0   \$0   \$1,483,500   \$0   \$0   \$1,483,500   \$0   \$0   \$1,483,500   \$0   \$0   \$1,483,500   \$0   \$0   \$1,483,500   \$0   \$0   \$1,483,500   \$0   \$0   \$1,483,500   \$0   \$0   \$1,483,500   \$0   \$0   \$1,483,500   \$0   \$0   \$1,483,500   \$0   \$0   \$1,483,500   \$0   \$0   \$1,483,500   \$0   \$0   \$1,483,500   \$0   \$0   \$1,483,500   \$0   \$0   \$0   \$0   \$1,483,500   \$0   \$0   \$0   \$0   \$0   \$0   \$0						
Eddystone Borough		Construction	S-P		\$395,735	
FC Pennsylvania Stadium		Construction	F-M	Mar-94		\$0
Folcroft Borough  Lansdowne Borough  Construction  F-M  Jul-00  S1,483,500  S0  Lansdowne Borough  Construction  F-M  Jul-00  S2,412,500  S0  Lower Chichester Township  Construction  F-M  Nov-95  S1,166,000  S0  Lower Chichester Township  Construction  F-M  Nov-96  S590,000  S0  Morton Borough  Construction  S-M  Apr-90  S115,000  S0  Prospect Park Borough  Construction  F-M  Nov-94  S163,350  S0  Ridley Park Borough  Construction  F-M  Nov-94  S163,350  S0  Ridley Park Borough  Construction  F-M  Nov-94  S400,000  S0  Ridley Township  Construction  F-M  Nov-94  S650,000  S0  Ridley Township  Construction  F-M  Nov-94  S650,000  S0  Ridley Township  Construction  F-M  Nov-94  S11,242,500  S0  Ridley Township  Construction  F-M  Nov-94  S11,242,500  S0  Ridley Township  Construction  F-M  Nov-94  S11,242,500  S0  Southern Delaware County Authority  Construction  S-MA  Jul-97  S1,250,000  S0  Southern Delaware County Authority  Construction  S-MA  Jul-98  S681,266  S0  Southern Delaware County Authority  Construction  S-MA  Jul-98  S510,535  S0  Southern Delaware County Authority  Construction  S-MA  Jul-98  S510,535  S0  Southern Delaware County Authority  Construction  S-MA  Jul-98  S510,535  S0  Southern Delaware County Authority  Construction  S-MA  Jul-98  S510,535  S0  Southern Delaware County Authority  Construction  S-MA  Jul-13  S4,888,000  S0  Southern Delaware County Authority  Construction  S-MA  Jul-13  S4,888,000  S0  Southern Delaware County Authority  Construction  S-MA  Jul-13  S4,646,580  S0  S0  Southern Delaware County Authority  Construction  S-MA  Jul-13  S598,200  S0  Southern Delaware County Municipal Authority  Construction  S-MA  Mar-99  S758,733  S0  Upper Chichester Township  Construction  F-M  Nov-98  S184,950  S0  S134,750  S76,788,329  S4,690,918		Construction	S-PIO	Oct-13		\$0
Lansdowne Borough		Construction	F-M	Mar-96		\$0
Lansdowne Borough  Lower Chichester Township  Construction  F-M  Nov-95  \$1,166,000  \$0  Lower Chichester Township  Construction  F-M  Nov-96  \$590,000  \$0  Morton Borough  Construction  S-M  Apr-90  \$115,000  \$0  Prospect Park Borough  Construction  F-M  Nov-94  \$163,350  \$0  Ridley Park Borough  Construction  F-M  Nov-94  \$400,000  \$0  Ridley Township  Construction  F-M  Nov-94  \$400,000  \$0  Ridley Township  Construction  F-M  Nov-94  \$400,000  \$0  Ridley Township  Construction  F-M  Nov-94  \$163,350  \$0  Ridley Township  Construction  F-M  Nov-94  \$400,000  \$0  Ridley Township  Construction  F-M  Nov-94  \$1,242,500  \$0  S0  Ridley Township  Construction  F-M  Nov-94  \$1,242,500  \$0  S0  Ridley Township  Construction  F-M  Nov-94  \$1,242,500  \$0  S0  Ridley Township  Construction  F-M  Nov-94  \$1,250,000  \$0  S0  Southern Delaware County Authority  Construction  S-MA  Mar-96  \$10,535  \$0  Southern Delaware County Authority  Construction  S-MA  Mar-99  \$1,621,250  \$0  S0  Southern Delaware County Authority  Construction  S-MA  Jul-13  \$4,888,000  \$0  Southern Delaware County Authority  Construction  S-MA  Apr-13  \$500,000  \$0  Southern Delaware County Authority  Construction  S-MA  Apr-13  \$500,000  \$0  Southern Delaware County Authority  Construction  S-MA  Apr-13  \$500,000  \$0  Southern Delaware County Authority  Construction  S-MA  Apr-13  \$500,000  \$0  Southern Delaware County Authority  Construction  S-MA  Apr-13  \$500,000  \$0  Southern Delaware County Municipal Authority  Construction  S-MA  Apr-13  \$500,000  \$0  Southern Delaware County Municipal Authority  Construction  S-MA  Apr-13  \$500,000  \$0  Southern Delaware County Municipal Authority  Construction  S-MA  Apr-13  \$500,000  \$0  Southern Delaware County Municipal Authority  Construction  S-MA  Apr-13  \$500,000		Construction	F-M	Jul-00		\$0
Lower Chichester Township  Lower Chichester Township  Construction  F-M  Nov-95  S590,000  S0  Morton Borough  Construction  F-M  Nov-96  S590,000  S0  Morton Borough  Construction  S-M  Mar-13  S407,675  S0  Prospect Park Borough  Construction  F-M  Nov-94  S115,000  S0  Ridley Park Borough  Construction  Ridley Park Borough  Construction  Ridley Park Borough  Construction  Ridley Township  Construction  Ridley Township  Construction  Construction  F-M  Nov-94  S650,000  S0  Ridley Township  Construction  Ridley Township  Construction  Ridley Township  Construction  S-M  Mar-96  S1138,407  S0  Ridley Township  Construction  Ridley Township  Construction  S-MA  Mar-96  S510,535  S0  Southern Delaware County Authority  Construction  S-MA  Jul-98  S681,266  S0  Southern Delaware County Authority  Construction  S-MA  Jul-98  S510,535  S0  Southern Delaware County Authority  Construction  S-MA  Jul-98  S510,535  S0  Southern Delaware County Authority  Construction  S-MA  Jul-98  S510,535  S0  Southern Delaware County Authority  Construction  S-MA  Jul-98  S510,535  S0  Southern Delaware County Authority  Construction  S-MA  Jul-13  S4,888,000  S0  Southern Delaware County Authority  Construction  S-MA  Jul-13  S4,888,000  S0  Southern Delaware County Authority  Construction  S-MA  Jul-13  S500,000  S0  Southern Delaware County Authority  Construction  S-MA  Jul-13  S500,000  S0  Southern Delaware County Authority  Construction  S-MA  Jul-13  S500,000  S0  Southern Delaware County Authority  Construction  S-MA  Jul-13  S500,000  S0  Southern Delaware County Municipal Authority  Construction  S-MA  Jul-98  S567,289  S0  Southwest Delaware County Municipal Authority  Construction  S-MA  Mar-99  S758,733  S0  Upland Borough  Construction  F-M  Mar-00  S559,000  S0  Villanova University  Construction  NPS-PNIO  Jul-13  S0  S134,750		Construction	S-M	Jul-00		\$0
Lower Chichester Township  Construction  Morton Borough  Construction  S-M  Mar-13  \$407,675  \$0  Prospect Park Borough  Construction  P-M  Nov-94  \$115,000  \$0  Prospect Park Borough  Construction  P-M  Nov-94  \$163,350  \$0  Ridley Park Borough  Construction  R-M  Nov-94  \$400,000  \$0  Ridley Park Borough  Construction  R-M  Nov-94  \$650,000  \$0  Ridley Township  Construction  R-M  Ridley Township  Construction  S-MA  Ridley Township  Ridley Township  Ridley Township  Construction  S-MA  Ridley Township  Construction  R-M  Ridley Township  Construction  R-M  Ridley Township  Construction  R-M  Ridley Township  Construction  R-M  Ridley Township  Ridley		Construction	F-M		\$1,166,000	\$0
Prospect Park Borough Prospect Park Borough Prospect Park Borough Construction F-M Nov-94 \$163,350 \$0 Ridley Park Borough Construction Ridley Park Borough Construction Ridley Park Borough Construction Ridley Township Construction S-MA Mar-96 \$510,535 S0 Southern Delaware County Authority Construction S-MA Jul-98 \$681,266 \$0 Southern Delaware County Authority Construction S-MA Mar-99 \$1,621,250 \$0 Southern Delaware County Authority Construction S-MA Jul-13 \$4,888,000 \$0 Southern Delaware County Authority Construction S-MA Jul-13 \$4,888,000 \$0 Southern Delaware County Authority Construction S-MA Jul-13 \$4,888,000 \$0 Southern Delaware County Authority Construction S-MA Jul-13 \$598,200 \$0 Southern Delaware County Municipal Authority Construction S-MA Jul-98 \$567,289 \$0 Southwest Delaware County Municipal Authority Construction S-MA Mar-99 \$758,733 \$0 Upland Borough Construction F-M Nov-98 \$184,950 \$0 Upper Chichester Township Construction F-M Mar-00 \$559,000 \$134,750 \$76,788,329 \$4,690,918	Lower Chichester Township	Construction	F-M	Nov-96		\$0
Prospect Park Borough Ridley Park Borough Construction F-M Nov-94 \$400,000 \$0 Ridley Park Borough Construction F-M Nov-94 \$400,000 \$0 Ridley Park Borough Construction F-M Nov-94 \$650,000 \$0 Ridley Township Construction F-M Rov-94 Ridley Township Construction F-M Rov-94 \$1,242,500 \$0 Ridley Township Construction S-MA Rar-96 \$510,535 \$0 Routhern Delaware County Authority Construction S-MA Rul-98 \$510,535 \$0 Routhern Delaware County Authority Construction S-MA Rul-98 \$1,621,250 \$0 Routhern Delaware County Authority Construction S-MA Rul-13 \$4,888,000 \$0 Ridley Park Borough Ruloy-94 \$400,000 \$0 Ridley Park Borough S-MA Rul-97 \$1,224,500 \$0 Southern Delaware County Authority Construction S-MA Rul-98 \$1,621,250 \$0 Ruloy-94 \$1,621,250 \$0 Ruloy-95 \$1,621,250 \$0 Ruloy-95 \$1,621,250 \$0 Ruloy-96 \$1,621,250 \$0 Ruloy-96 \$1,621,250 \$0 Ruloy-97 \$1,621,250 \$0 Ruloy-98 \$1,621,250 \$0 Ruloy-99 \$1,	Morton Borough	Construction	S-M	Mar-13	\$407,675	\$0
Prospect Park Borough Ridley Park Borough Construction F-M Nov-94 \$400,000 \$0 Ridley Park Borough Construction F-M Nov-94 \$400,000 \$0 Ridley Park Borough Construction F-M Nov-94 \$650,000 \$0 Ridley Township Construction F-M Rov-94 Ridley Township Construction F-M Rov-94 \$1,242,500 \$0 Ridley Township Construction S-MA Rar-96 \$510,535 \$0 Routhern Delaware County Authority Construction S-MA Rul-98 \$510,535 \$0 Routhern Delaware County Authority Construction S-MA Rul-98 \$1,621,250 \$0 Routhern Delaware County Authority Construction S-MA Rul-13 \$4,888,000 \$0 Ridley Park Borough Ruloy-94 \$400,000 \$0 Ridley Park Borough S-MA Rul-97 \$1,224,500 \$0 Southern Delaware County Authority Construction S-MA Rul-98 \$1,621,250 \$0 Ruloy-94 \$1,621,250 \$0 Ruloy-95 \$1,621,250 \$0 Ruloy-95 \$1,621,250 \$0 Ruloy-96 \$1,621,250 \$0 Ruloy-96 \$1,621,250 \$0 Ruloy-97 \$1,621,250 \$0 Ruloy-98 \$1,621,250 \$0 Ruloy-99 \$1,	Prospect Park Borough	Construction	S-M	Apr-90	\$115,000	\$0
Ridley Park Borough Ridley Park Borough Construction F-M Nov-94 \$650,000 \$0 Ridley Township Construction Ridley Township Ridley Township Construction Ridley Township Ridley Township Construction Ridley Township Ri		Construction		_		
Ridley TownshipConstructionS-MSep-90\$138,407\$0Ridley TownshipConstructionF-MNov-94\$1,242,500\$0Ridley TownshipConstructionF-MJul-97\$1,250,000\$0Southern Delaware County AuthorityConstructionS-MAMar-96\$510,535\$0Southern Delaware County AuthorityConstructionS-MAJul-98\$681,266\$0Southern Delaware County AuthorityConstructionS-MAJul-98\$510,535\$0Southern Delaware County AuthorityConstructionS-MAMar-99\$1,621,250\$0Southern Delaware County AuthorityConstructionS-MAJul-13\$4,888,000\$0Southern Delaware County AuthorityConstructionS-MAJul-13\$4,646,580\$0Southern Delaware County AuthorityConstructionS-MAApr-13\$598,200\$0Southern Delaware County AuthorityConstructionS-MAJan-13\$500,000\$0Southwest Delaware County Municipal AuthorityConstructionS-MAJul-98\$567,289\$0Southwest Delaware County Municipal AuthorityConstructionS-MAMar-99\$758,733\$0Upland BoroughConstructionF-MNov-98\$184,950\$0Upper Chichester TownshipConstructionF-MMar-98\$900,000\$0Villanova UniversityConstructionNPS-PNIOJul-13\$0\$134,750	Ridley Park Borough	Construction	F-M	Nov-94	\$400,000	\$0
Ridley Township  Ridley Township  Ridley Township  Ridley Township  Construction  F-M  Jul-97  \$1,242,500  \$0  Southern Delaware County Authority  Construction  S-MA  Mar-96  \$510,535  \$0  Southern Delaware County Authority  Construction  S-MA  Jul-98  \$681,266  \$0  Southern Delaware County Authority  Construction  S-MA  Jul-98  \$510,535  \$0  Southern Delaware County Authority  Construction  S-MA  Mar-99  \$1,621,250  \$0  Southern Delaware County Authority  Construction  S-MA  Jul-13  \$4,888,000  \$0  Southern Delaware County Authority  Construction  S-MA  Jul-13  \$4,646,580  \$0  Southern Delaware County Authority  Construction  S-MA  Apr-13  \$598,200  \$0  Southern Delaware County Authority  Construction  S-MA  Jul-98  \$567,289  \$0  Southwest Delaware County Municipal Authority  Construction  S-MA  Jul-98  \$567,289  \$0  Southwest Delaware County Municipal Authority  Construction  S-MA  Mar-99  \$758,733  \$0  Upland Borough  Construction  F-M  Nov-98  \$184,950  \$0  Upper Chichester Township  Construction  F-M  Mar-98  \$900,000  \$0  \$134,750  Villanova University  Construction  NPS-PNIO  Jul-13  \$0  \$1,621,250  \$0  \$0  \$0  \$50  \$50  \$50  \$50  \$50	Ridley Park Borough	Construction	F-M	Nov-94	\$650,000	\$0
Ridley Township  Ridley Township  Ridley Township  Ridley Township  Construction  F-M  Jul-97  \$1,242,500  \$0  Southern Delaware County Authority  Construction  S-MA  Mar-96  \$510,535  \$0  Southern Delaware County Authority  Construction  S-MA  Jul-98  \$681,266  \$0  Southern Delaware County Authority  Construction  S-MA  Jul-98  \$510,535  \$0  Southern Delaware County Authority  Construction  S-MA  Mar-99  \$1,621,250  \$0  Southern Delaware County Authority  Construction  S-MA  Jul-13  \$4,888,000  \$0  Southern Delaware County Authority  Construction  S-MA  Jul-13  \$4,646,580  \$0  Southern Delaware County Authority  Construction  S-MA  Apr-13  \$598,200  \$0  Southern Delaware County Authority  Construction  S-MA  Jul-98  \$567,289  \$0  Southwest Delaware County Municipal Authority  Construction  S-MA  Jul-98  \$567,289  \$0  Southwest Delaware County Municipal Authority  Construction  S-MA  Mar-99  \$758,733  \$0  Upland Borough  Construction  F-M  Nov-98  \$184,950  \$0  Upper Chichester Township  Construction  F-M  Mar-98  \$900,000  \$0  \$134,750  Villanova University  Construction  NPS-PNIO  Jul-13  \$0  \$1,621,250  \$0  \$0  \$0  \$50  \$50  \$50  \$50  \$50		Construction		Sep-90		\$0
Ridley Township  Construction  F-M  Jul-97  \$1,250,000  \$0  Southern Delaware County Authority  Construction  S-MA  Mar-96  \$510,535  \$0  Southern Delaware County Authority  Construction  S-MA  Jul-98  \$681,266  \$0  Southern Delaware County Authority  Construction  S-MA  Jul-98  \$510,535  \$0  Southern Delaware County Authority  Construction  S-MA  Mar-99  \$1,621,250  \$0  Southern Delaware County Authority  Construction  S-MA  Jul-13  \$4,888,000  \$0  Southern Delaware County Authority  Construction  S-MA  Jul-13  \$4,646,580  \$0  Southern Delaware County Authority  Construction  S-MA  Apr-13  \$598,200  \$0  Southern Delaware County Authority  Construction  S-MA  Jan-13  \$500,000  \$0  Southwest Delaware County Municipal Authority  Construction  S-MA  Jul-98  \$567,289  \$0  Southwest Delaware County Municipal Authority  Construction  S-MA  Mar-99  \$758,733  \$0  Upland Borough  Construction  F-M  Nov-98  \$184,950  \$0  Upper Chichester Township  Construction  F-M  Mar-98  \$900,000  \$0  Villanova University  Construction  NPS-PNIO  Jul-13  \$0  \$134,750		Construction	F-M			\$0
Southern Delaware County Authority Construction S-MA Jul-98 \$681,266 \$0 Southern Delaware County Authority Construction S-MA Jul-98 \$510,535 \$0 Southern Delaware County Authority Construction S-MA Mar-99 \$1,621,250 \$0 Southern Delaware County Authority Construction S-MA Jul-13 \$4,888,000 \$0 Southern Delaware County Authority Construction S-MA Jul-13 \$4,646,580 \$0 Southern Delaware County Authority Construction S-MA Apr-13 \$598,200 \$0 Southern Delaware County Authority Construction S-MA Jan-13 \$500,000 \$0 Southwest Delaware County Municipal Authority Construction S-MA Jul-98 \$567,289 \$0 Southwest Delaware County Municipal Authority Construction S-MA Mar-99 \$758,733 \$0 Upland Borough Construction F-M Nov-98 \$184,950 \$0 Upper Chichester Township Construction F-M Mar-98 \$900,000 \$0 Upper Chichester Township Construction F-M Mar-98 \$900,000 \$0 Villanova University Construction NPS-PNIO Jul-13 \$0 \$134,750	Ridley Township	Construction	F-M	Jul-97	\$1,250,000	\$0
Southern Delaware County Authority  Southern Delaware County Authority  Construction  S-MA  Mar-99  \$1,621,250  \$0  Southern Delaware County Authority  Construction  S-MA  Mar-99  \$1,621,250  \$0  Southern Delaware County Authority  Construction  S-MA  Jul-13  \$4,888,000  \$0  Southern Delaware County Authority  Construction  S-MA  Jul-13  \$4,646,580  \$0  Southern Delaware County Authority  Construction  S-MA  Apr-13  \$598,200  \$0  Southern Delaware County Authority  Construction  S-MA  Jan-13  \$500,000  \$0  Southwest Delaware County Municipal Authority  Construction  S-MA  Jul-98  \$567,289  \$0  Southwest Delaware County Municipal Authority  Construction  S-MA  Mar-99  \$758,733  \$0  Upland Borough  Upper Chichester Township  Construction  F-M  Nov-98  \$184,950  \$0  Upper Chichester Township  Construction  F-M  Mar-00  \$559,000  \$0  Villanova University  Construction  NPS-PNIO  Jul-13  \$0  \$134,750		Construction	S-MA			\$0
Southern Delaware County Authority  Southern Delaware County Authority  Southern Delaware County Authority  Construction  S-MA  Jul-13  \$4,888,000  \$0  Southern Delaware County Authority  Construction  S-MA  Jul-13  \$4,646,580  \$0  Southern Delaware County Authority  Construction  S-MA  Apr-13  \$598,200  \$0  Southern Delaware County Authority  Construction  S-MA  Jan-13  \$500,000  \$0  Southwest Delaware County Municipal Authority  Construction  S-MA  Jul-98  \$567,289  \$0  Southwest Delaware County Municipal Authority  Construction  S-MA  Mar-99  \$758,733  \$0  Upland Borough  Upper Chichester Township  Construction  F-M  Mar-98  \$900,000  \$0  Upper Chichester Township  Construction  F-M  Mar-98  \$900,000  \$0  Villanova University  Construction  NPS-PNIO  Jul-13  \$0  \$134,750	Southern Delaware County Authority	Construction		Jul-98	\$681,266	\$0
Southern Delaware County Authority Construction S-MA Jul-13 \$4,888,000 \$0 Southern Delaware County Authority Construction S-MA Jul-13 \$4,646,580 \$0 Southern Delaware County Authority Construction S-MA Apr-13 \$598,200 \$0 Southern Delaware County Authority Construction S-MA Jul-13 \$500,000 \$0 Southwest Delaware County Municipal Authority Construction S-MA Jul-98 \$567,289 \$0 Southwest Delaware County Municipal Authority Construction S-MA Mar-99 \$758,733 \$0 Upland Borough Construction F-M Nov-98 \$184,950 \$0 Upper Chichester Township Construction F-M Mar-98 \$900,000 \$0 Upper Chichester Township Construction F-M Mar-98 \$900,000 \$0 Villanova University Construction NPS-PNIO Jul-13 \$0 \$134,750	Southern Delaware County Authority	Construction	S-MA	Jul-98	\$510,535	\$0
Southern Delaware County Authority Construction S-MA Jul-13 \$4,646,580 \$0 Southern Delaware County Authority Construction S-MA Apr-13 \$598,200 \$0 Southern Delaware County Authority Construction S-MA Jul-13 \$500,000 \$0 Southwest Delaware County Municipal Authority Construction S-MA Jul-98 \$567,289 \$0 Southwest Delaware County Municipal Authority Construction S-MA Mar-99 \$758,733 \$0 Upland Borough Construction F-M Nov-98 \$184,950 \$0 Upper Chichester Township Construction F-M Mar-98 \$900,000 \$0 Upper Chichester Township Construction F-M Mar-98 \$900,000 \$0 Villanova University Construction NPS-PNIO Jul-13 \$0 \$134,750	Southern Delaware County Authority	Construction	S-MA	Mar-99	\$1,621,250	\$0
Southern Delaware County Authority Construction S-MA Apr-13 S598,200 Southern Delaware County Authority Construction S-MA Jun-13 S500,000 S0 Southwest Delaware County Municipal Authority Construction S-MA Jul-98 S567,289 S0 Southwest Delaware County Municipal Authority Construction S-MA Mar-99 S758,733 S0 Upland Borough Construction F-M Nov-98 S184,950 S0 Upper Chichester Township Construction F-M Mar-98 S900,000 S0 Upper Chichester Township Construction F-M Mar-98 S900,000 S0 Villanova University Construction F-M Mar-00 S559,000 S0 \$134,750 \$76,788,329 \$4,690,918	Southern Delaware County Authority	Construction	S-MA	Jul-13	\$4,888,000	\$0
Southern Delaware County Authority  Southwest Delaware County Municipal Authority  Construction  S-MA  Jul-98  \$567,289  \$0  Southwest Delaware County Municipal Authority  Construction  S-MA  Jul-98  \$567,289  \$0  Construction  S-MA  Mar-99  \$758,733  \$0  Upland Borough  Construction  F-M  Nov-98  \$184,950  \$0  Upper Chichester Township  Construction  F-M  Mar-98  \$900,000  \$0  Upper Chichester Township  Construction  F-M  Mar-00  \$559,000  \$0  Villanova University  Construction  NPS-PNIO  Jul-13  \$0  \$134,750  \$76,788,329  \$4,690,918	Southern Delaware County Authority	Construction	S-MA	Jul-13	\$4,646,580	\$0
Southern Delaware County Authority  Southwest Delaware County Municipal Authority  Construction  S-MA  Jul-98  \$567,289  \$0  Southwest Delaware County Municipal Authority  Construction  S-MA  Mar-99  \$758,733  \$0  Upland Borough  Construction  Upper Chichester Township  Construction  Construction  F-M  Mar-98  \$900,000  \$0  Upper Chichester Township  Construction  F-M  Mar-00  \$559,000  \$0  Villanova University  Construction  NPS-PNIO  Jul-13  \$0  \$134,750  \$76,788,329  \$4,690,918	Southern Delaware County Authority	Construction	S-MA	Apr-13	\$598,200	\$0
Southwest Delaware County Municipal Authority Southwest Delaware County Municipal Authority Construction S-MA Jul-98 \$567,289 \$0 Upland Borough Construction Upper Chichester Township Uppe				_		
Upland Borough         Construction         F-M         Nov-98         \$184,950         \$0           Upper Chichester Township         Construction         F-M         Mar-98         \$900,000         \$0           Upper Chichester Township         Construction         F-M         Mar-00         \$559,000         \$0           Villanova University         Construction         NPS-PNIO         Jul-13         \$0         \$134,750           \$76,788,329         \$4,690,918	Southwest Delaware County Municipal Authority	Construction	S-MA	Jul-98	\$567,289	\$0
Upland Borough         Construction         F-M         Nov-98         \$184,950         \$0           Upper Chichester Township         Construction         F-M         Mar-98         \$900,000         \$0           Upper Chichester Township         Construction         F-M         Mar-00         \$559,000         \$0           Villanova University         Construction         NPS-PNIO         Jul-13         \$0         \$134,750           \$76,788,329         \$4,690,918	Southwest Delaware County Municipal Authority	Construction		-		\$0
Upper Chichester TownshipConstructionF-MMar-98\$900,000\$0Upper Chichester TownshipConstructionF-MMar-00\$559,000\$0Villanova UniversityConstructionNPS-PNIOJul-13\$0\$134,750\$76,788,329\$4,690,918	Upland Borough	Construction	F-M	Nov-98		\$0
Upper Chichester TownshipConstruction ConstructionF-M NPS-PNIOMar-00 Jul-13\$559,000 \$0\$0Villanova UniversityConstructionNPS-PNIOJul-13\$0\$134,750\$76,788,329\$4,690,918						
Villanova University         Construction         NPS-PNIO         Jul-13         \$0         \$134,750           \$76,788,329         \$4,690,918						
\$76,788,329 \$4,690,918						\$134,750
	•				\$76,788,329	
\$01,479,247						\$81,479,247

Fig.	Project	Purpose	Sewer/Water	Approved	Loan	Grant
Rox Township Water and Sewer Authority	ELK					
Rox Township Water and Sewer Authority	Fox Township Sewer Authority	Construction	S-MA	Jul-13	\$5,667,694	\$0
Horton Downship Municipal Authority   Onstruction   S-MA   Apr-91   S76-418   S0   Joy Township Authority   D-BE   S-MA   Apr-91   S194,000   S0   Joy Township Authority   D-BE   S-MA   Oct-91   S298,757   S488,416   Joy Township Authority   Construction   S-MA   Jul-97   S246,623   S0   Joy Township Authority   Construction   S-MA   Sep-13   S2,877,479   S1,519,095   S1,970,000   S0   Joy Township Authority   Construction   S-MA   Sep-13   S2,887,479   S1,519,095   S1,970,000   S0   Joy Township Municipal Authority   Construction   W-MA   Map-93   S389,500   S0   Johnsonburg Municipal Authority   Construction   S-MA   Jul-13   S3,879,446   S0   Johnsonburg Municipal Authority   Construction   S-MA   Jul-13   S3,879,446   S0   S12,611,000   S0   Johnsonburg Municipal Authority   Construction   S-MA   Oct-13   S2,551,000   S0   Johnsonburg Municipal Authority   Construction   S-MA   Apr-91   S4,889,000   S0   S0   Johnsonburg Municipal Authority   Construction   S-MA   Apr-91   S4,889,000   S0   S0   Johnsonburg Municipal Authority   Construction   S-MA   Jul-92   S40,000   S0   S0   Johnsonburg Municipal Authority   Construction   S-MA   Jul-93   S7,170,000   S0   S0   Johnsonburg Municipal Authority   Construction   W-MA   Map-13   S1,190,000   S0   S0   S0   S0   S0   S0   S0						
Grownship Authority	±					
Joy Township Authority				_		
Joy Township Authority						
Top Township Authority						
Joy Township Match Authority   Construction   S-MA   Oct-91   S456,073   S18,887   Joy Township Water Authority   Construction   W-MA   Oct-91   S456,073   S18,887   Joy Township Water Authority   Construction   W-MA   Mor-93   S585,000   S0   Johnsonburg Municipal Authority   Construction   W-MA   Mor-93   S585,000   S0   Johnsonburg Municipal Authority   Construction   W-MA   Jul-13   S487,870   S0   Johnsonburg Municipal Authority   Construction   W-MA   Jul-13   S487,870   S0   Johnsonburg Municipal Authority   Construction   S-MA   Oct-13   S2,551,000   S0   Johnsonburg Municipal Authority   Construction   S-MA   Apr-13   S2,551,000   S0   Johnsonburg Municipal Authority   Construction   S-MA   Apr-13   S0   S12,611,000   S0   Ridgway Municipal Authority   Construction   S-MA   Apr-91   S4,389,000   S0   Ridgway Municipal Authority   Construction   S-MA   Jul-93   S7,170,000   S0   Ridgway Township Municipal Authority   Construction   S-MA   Jul-93   S7,170,000   S0   Ridgway Township Municipal Authority   Construction   W-MA   Mor-93   S25,500   S0   Ridgway Township Municipal Authority   Construction   W-MA   Mor-13   S1,190,000   S0   Ridgway Township Municipal Authority   Construction   W-MA   Mor-13   S1,190,000   S0   Ridgway Township Municipal Authority   Construction   W-MA   Mor-13   S2,880,000   S0   Ridgway Township Municipal Authority   Construction   W-MA   Mor-13   S2,880,000   S0   S0   Ridgway Township Municipal Authority   Construction   W-MA   Mor-13   S2,880,000   S0   S0   Ridgway Township Municipal Authority   Construction   W-MA   Mor-13   S2,880,000   S0   S0   Ridgway Township Municipal Authority   Construction   S-MA   Jul-13   S2,880,000   S0   S0   Ridgway Township Municipal Authority   Construction   S-MA   Apr-90   S260,000   S0   S0   Ridgway Township Municipal Authority   Construction   S-MA   Apr-90   S260,000   S0   S0   Ridgway Township Municipal Authority   Construction   S-MA   Apr-90   S260,000   S0   Ridgway Township Municipal Authority   Construction   S-MA   Apr-90						
Joy Township Water Authority						
Joy Township Water Authority						
Johnsonburg Municipal Authority						
Johnsonburg Municipal Authority						
Johnsonburg Municipal Authority				_		
Johnsonburg Municipal Authority						
Johnsonburg Municipal Authority						
Jones Township Municipal Authority						
Ridgway Municipal Authority						
Ridgway Township Municipal Authority						
Ridgway Township Municipal Authority				_		
Ridgway Township Municipal Authority						
Ridgway Township Municipal Authority         Construction         W-MA         Mar-13         \$1,190,000         \$0           Ridgway Township Municipal Authority         Construction         W-MA         Mar-13         \$3,415,000         \$0           Ridgway Township Municipal Authority         Construction         W-MA         May-13         \$2,889,000         \$0           Saint Mary's Joint Water Authority         Construction         S-MA         Apr-90         \$260,000         \$0           Saint Mary's Municipal Authority         Construction         S-MA         Jul-13         \$5,500,8255         \$0           Saint Mary's Municipal Authority         Construction         S-MA         Jul-13         \$3,867,200         \$0           Corry City Municipal Authority         Construction         S-MA         Mar-13         \$2,880,330         \$0           Corry City Municipal Authority         Construction         S-MA         Mar-13         \$2,880,330         \$0           Corry City Municipal Authority         Construction         S-MA         Mar-13         \$7,885,712         \$0           Edinbrob Borough Municipal Authority         Construction         S-MA         Mar-13         \$2,880,330         \$0           Corry City Municipal Authority         Construction         S-MA						
Ridgway Township Municipal Authority						
Ridgway Township Municipal Authority						
Saint Mary's Joint Water Authority   Construction   S-MA   Apr-90   \$260,000   \$0   \$0   \$30   \$30   \$46,388,025   \$34,807,388   \$61,195,413   \$861,195,41						
Saint Mary's Municipal Authority   Construction   S-MA   Apr-90   \$260,000   \$0   \$0   \$0   \$0   \$0   \$0   \$0						
Saint Mary's Municipal Authority   Construction   S-MA   Jul-13   \$5,908,255   \$14,807,388   \$61,195,413						
ERIE				_		
Self.   Self	ount mary o manierpur menority	Collect action	<i>5</i> 1/11 1	jui 13		
Albion Borough Corry City Municipal Authority Construction S-MA Mar-13 S2,880,330 S0 Corry City Municipal Authority Construction S-MA Jul-13 S7,189,512 S0 Edinboro Borough Municipal Authority Construction S-MA Jul-13 S7,189,512 S0 Edinboro Water Authority Construction S-MA Jul-13 S765,500 S0 Edinboro Water Authority Construction W-MA Mar-97 S425,000 S0 Eric City Water Authority Construction W-MA Apr-90 S16,800,000 S0 Eric City Water Authority Construction W-MA Jul-91 S2,952,000 S0 Eric City Water Authority Construction W-MA Nov-00 S6,000,000 S0 Eric City Water Authority Construction W-MA Nov-00 S6,000,000 S0 Eric City Water Authority Construction W-MA Nov-00 S6,000,000 S0 Eric City Water Authority Construction W-MA Apr-13 S713,161 S4,736,829 Eric City Water Authority Construction W-MA Apr-13 S713,161 S4,736,829 Eric City Water Authority Construction W-MA Apr-13 S713,161 S4,736,829 Eric City Water Authority Construction W-MA Apr-13 S713,161 S4,736,829 Eric Sewer Authority Construction W-MA Jul-13 S8,915,618 S0 Eric Sewer Authority Construction S-M Dec-89 S337,500 S0 Eric Sewer Authority Construction S-M Nov-97 S4,804,871 S0 Eric Sewer Authority Construction S-M Mar-13 S110,000 S0 Eric Sewer Authority Construction S-M Mar-13 S110,000 S0 Girard Borough Construction S-M Oct-13 S6,100,000 S0 Girard Borough Construction S-M Oct-13 S6,100,000 S0 Girard Borough Construction S-M Oct-13 S861,380 S0 Lake City Municipal Sewer Authority Construction S-M Mar-95 S85,000 S0 Lake City Municipal Sewer Authority Construction S-M Mar-95 S85,000 S0 Lawrence Park Township Construction F-M Mar-13 S100,000 S0 Lawrence Park Township Construction F-M Mar-13 S300,000 S0 Lawrence Park Township Construction F-M Mar-13 S300,000 S0 Lawrence Park Township Construction F-M Mar-13 S300,000 S0 S0 Lawrence Park Township Construction F-M Mar-13 S300,000 S0					\$ 10,000,0 <u>20</u>	
Albion Borough Corry City Municipal Authority Construction Construction Construction Construction S-MA Mar-13 S2,880,330 S0 Corry City Municipal Authority Construction Edinboro Borough Municipal Authority Construction Construction Construction S-MA Jul-13 S7,189,512 S0 Edinboro Borough Municipal Authority Construction S-MA Jul-13 S7,189,512 S0 S0 Edinboro Water Authority Construction W-MA Mar-97 S425,000 S0 Erie City Water Authority Construction W-MA Apr-90 S16,800,000 S0 Erie City Water Authority Construction W-MA Oct-91 S2,498,688 S0 Erie City Water Authority Construction W-MA Nov-00 S6,000,000 S0 Erie City Water Authority Construction W-MA Nov-00 S6,000,000 S0 Erie City Water Authority Construction W-MA Apr-13 S713,161 S4,736,829 Erie City Water Authority Construction W-MA Apr-13 S713,161 S4,736,829 Erie City Water Authority Construction W-MA Jan-13 S8,915,618 S0 Erie County Conservation District Construction NPS-MA Jul-13 S0 S1,637,505 Erie Sewer Authority Construction S-M Dec-89 S337,500 S0 Erie Sewer Authority Construction S-M Nov-97 S4,804,871 S0 Erie Sewer Authority Construction S-M Mar-98 S2,156,877 S0 Freligh's Whispering Pines Mobile Home Park Construction S-M Oct-13 S6,100,000 S0 Girard Borough Construction S-M Oct-13 S6,100,000 S0 Girard Borough Construction S-M Oct-13 S8,000 S0 Lake City Municipal Sewer Authority Construction S-M Mar-95 S85,000 S0 Lake City Municipal Sewer Authority Construction S-M Mar-96 S103,980 S0 Lawrence Park Township Construction F-M Mar-96 S103,980 S0 Lawrence Park Township Construction F-M Mar-96 S492,169 S0 Lawrence Park Township Construction F-M Mar-96 S50,000 S0 Construction F-M Mar-96 S492,169 S0 Construction F-M Mar-96 S492,169 S0 Construction F-M Mar-96 S492,169 S0 Constructio	ERIE					. , ,
Corry City Municipal Authority Construction S-MA Jul-13 S2,880,330 S0 Corry City Municipal Authority Construction Edinboro Borough Municipal Authority Construction Edinboro Borough Municipal Authority Construction Edinboro Water Authority Construction Edinboro Water Authority Construction Eric City Water Authority Construction Eric County Conservation District Construction Eric Sewer Authority Eric Sewer Authority Eric Sewer Authority Er	Albion Borough	Construction	S-M	Jul-13	\$3,867,200	\$0
Corry City Municipal Authority Edinboro Borough Municipal Authority Construction Edinboro Water Authority Construction Eric City Water Authority Construction Eric County Conservation District Construction Eric Every Authority Construction Eric Sewer Authority Eric Sewer Authority Eric Sewer Authority Eri						
Edinboro Borough Municipal Authority Construction Edinboro Water Authority Construction Eric City Water Authority Construction Eric County Conservation District Construction Eric Evewer Authority Construction Eric Sewer Authority Construction Eric City Municipal Sewer Authority Construction Eric City Municipal Sewer Authority Construction Eric City Municipal Sewer Authority C						
Edinboro Water Authority Construction Eric City Water Authority Construction Constr						
Erie City Water Authority Construction W-MA Jan-91 S2,952,000 S0 Erie City Water Authority Construction W-MA Oct-91 S2,498,688 S0 Erie City Water Authority Construction W-MA Nov-00 S6,000,000 S0 Erie City Water Authority Construction W-MA Nov-00 S6,000,000 S0 Erie City Water Authority Construction W-MA Mar-13 S1,634,000 S0 Erie City Water Authority Construction W-MA Apr-13 S713,161 S4,736,829 Erie City Water Authority Construction W-MA Apr-13 S713,161 S4,736,829 Erie City Water Authority Construction W-MA Apr-13 S8,915,618 S0 Erie County Conservation District Construction NPS-MA Jul-13 S0 S1,637,505 Erie Sewer Authority Construction S-M Dec-89 S337,500 S0 Erie Sewer Authority Construction S-M Nov-97 S4,804,871 S0 Erie Sewer Authority Construction S-M Mar-98 S2,156,877 S0 Fairview Township Construction F-M Mar-13 S110,000 S0 Girard Borough Construction S-M Oct-13 S6,100,000 S0 Girard Borough Construction S-M Oct-13 S6,100,000 S0 Girard Borough Construction S-M Oct-13 S6,100,000 S0 Girard Borough Construction S-M Oct-13 S861,380 S0 Lake City Municipal Sewer Authority Construction F-MA Mar-95 S850,000 S0 Lawrence Park Township Construction F-M Mar-96 S103,980 S0 Lawrence Park Township Construction F-M Mar-13 S300,000 S0 McKean Borough Nov-96 S50,000 S0				-		
Erie City Water Authority Construction W-MA Dian-91 S2,952,000 S0 Erie City Water Authority Construction W-MA Oct-91 S2,498,688 S0 Erie City Water Authority Construction W-MA Nov-00 S6,000,000 S0 Erie City Water Authority Construction W-MA Mar-13 S1,634,000 S0 Erie City Water Authority Construction W-MA Apr-13 S713,161 S4,736,829 Erie City Water Authority Construction W-MA Jul-13 S8,915,618 S0 Erie County Conservation District Construction NPS-MA Jul-13 S0 S1,637,505 Erie Sewer Authority Construction S-M Dec-89 S337,500 S0 Erie Sewer Authority Construction S-M Nov-97 S4,804,871 S0 Erie Sewer Authority Construction S-M Mar-98 S2,156,877 S0 Fairview Township Construction F-M Mar-13 S110,000 S0 Freligh's Whispering Pines Mobile Home Park Construction S-P May-13 S161,000 S0 Girard Borough Construction S-M Oct-13 S6,100,000 S0 Girard Borough Construction S-M Oct-13 S86,100,000 S0 Girard Borough Construction S-M Oct-13 S86,1380 S0 Lake City Municipal Sewer Authority Construction S-M Oct-13 S86,1380 S0 Lake City Municipal Sewer Authority Construction S-M Oct-13 S86,1380 S0 Lawrence Park Township Construction S-M Mar-96 S103,980 S0 Lawrence Park Township Construction S-M Mar-96 S492,169 S0 Lawrence Park Township Construction F-M Mar-13 S300,000 S0 McKean Borough Nov-96 S50,000						
Erie City Water Authority Construction W-MA Nov-00 S6,000,000 S0 Erie City Water Authority Construction W-MA Nov-00 S6,000,000 S0 Erie City Water Authority Construction W-MA Apr-13 S713,161 S4,736,829 Erie City Water Authority Construction W-MA Apr-13 S713,161 S4,736,829 Erie City Water Authority Construction W-MA Jul-13 S8,915,618 S0 Erie County Conservation District Construction NPS-MA Jul-13 S0 S1,637,505 Erie Sewer Authority Construction S-M Nov-97 S4,804,871 S0 Erie Sewer Authority Construction S-M Nov-97 Fairview Township Construction F-M Mar-13 S110,000 S0 Freligh's Whispering Pines Mobile Home Park Construction F-M Oct-13 S6,100,000 S0 Girard Borough Construction S-M Oct-13 S6,100,000 S0 Girard Borough Construction S-M Oct-13 S861,380 S0 Lake City Municipal Sewer Authority Construction F-MA Mar-95 S85,000 S0 Lawrence Park Township Construction F-M Mar-96 S103,980 S0 Lawrence Park Township Construction S-M Oct-13 S300,000 S0 Lawrence Park Township Construction F-M Mar-96 S103,980 S0 Lawrence Park Township Construction F-M Mar-96 S50,000 S0 McKean Borough Nov-96 S50,000 S0	•			_		
Erie City Water Authority Construction W-MA Mor-13 S1,634,000 S0 Erie City Water Authority Construction W-MA Apr-13 S713,161 \$4,736,829 Erie City Water Authority Construction W-MA Apr-13 S713,161 S4,736,829 Erie City Water Authority Construction W-MA Jan-13 S8,915,618 S0 Erie County Conservation District Construction NPS-MA Jul-13 S0 \$1,637,505 Erie Sewer Authority Construction S-M Dec-89 S337,500 S0 Erie Sewer Authority Construction S-M Nov-97 S4,804,871 S0 Erie Sewer Authority Construction S-M Mar-98 S2,156,877 S0 Fairview Township Construction F-M Mar-13 S110,000 S0 Freligh's Whispering Pines Mobile Home Park Construction Girard Borough Construction S-M Oct-13 S6,100,000 S0 Girard Borough Construction S-M Oct-13 S861,380 S0 Lake City Municipal Sewer Authority Construction F-MA Mar-95 S85,000 S0 Lawrence Park Township Construction F-M Mar-96 S103,980 S0 Lawrence Park Township Construction S-M Mar-96 S492,169 S0 Lawrence Park Township Construction F-M Mar-13 S300,000 S0 McKean Borough Nov-96 S50,000 S0 S0						
Erie City Water Authority Construction W-MA Apr-13 S1,634,000 S0 Erie City Water Authority Construction W-MA Apr-13 S713,161 S4,736,829 Erie City Water Authority Construction W-MA Jan-13 S8,915,618 S0 Erie County Conservation District Construction NPS-MA Jul-13 S0 S1,637,505 Erie Sewer Authority Construction S-M Dec-89 S337,500 S0 Erie Sewer Authority Construction S-M Nov-97 S4,804,871 S0 Erie Sewer Authority Construction S-M Mar-98 S2,156,877 S0 Fairview Township Construction F-M Mar-13 S110,000 S0 Freligh's Whispering Pines Mobile Home Park Construction Girard Borough Construction S-M Oct-13 S6,100,000 S0 Girard Borough Construction S-M Oct-13 S1,007,000 S0 Girard Borough Construction S-M Oct-13 S861,380 S0 Lake City Municipal Sewer Authority Construction S-M Jul-99 S550,000 S0 Lawrence Park Township Construction S-M Mar-96 S103,980 S0 Lawrence Park Township Construction S-M Mar-96 S492,169 S0 Lawrence Park Township Construction F-M Mar-13 S300,000 S0 McKean Borough Nov-96 S50,000 S0	· · ·					
Erie City Water Authority Construction W-MA Jan-13 S713,161 \$4,736,829 Erie City Water Authority Construction W-MA Jan-13 S8,915,618 S0 Erie County Conservation District Construction NPS-MA Frei Sewer Authority Construction S-M Dec-89 S337,500 S0 Erie Sewer Authority Construction S-M Nov-97 S4,804,871 S0 Erie Sewer Authority Construction S-M Mar-98 S2,156,877 S0 Fairview Township Construction F-M Mar-13 S110,000 S0 Freligh's Whispering Pines Mobile Home Park Construction S-P May-13 S161,000 S0 Girard Borough Construction S-M Oct-13 S6,100,000 S0 Girard Borough Construction S-M Oct-13 S1,007,000 S0 Girard Borough Construction S-M Oct-13 S861,380 S0 Lake City Municipal Sewer Authority Construction S-M Mar-95 S85,000 S0 Lawrence Park Township Construction S-M Mar-96 S103,980 S0 Lawrence Park Township Construction S-M Mar-96 S492,169 S0 Lawrence Park Township Construction S-M Mar-96 S50,000 S0 McKean Borough Nov-96 S50,000 S0						
Erie City Water Authority  Construction  W-MA  Jan-13  \$8,915,618  \$0  Erie County Conservation District  Construction  NPS-MA  Jul-13  \$0  \$1,637,505  Erie Sewer Authority  Construction  S-M  Dec-89  \$337,500  \$0  Erie Sewer Authority  Construction  S-M  Nov-97  \$4,804,871  \$0  Erie Sewer Authority  Construction  Erie Sewer Authority  Construction  S-M  Mar-98  \$2,156,877  \$0  Fairview Township  Feligh's Whispering Pines Mobile Home Park  Construction  S-P  May-13  \$110,000  \$0  Freligh's Whispering Pines Mobile Home Park  Construction  S-P  May-13  \$161,000  \$0  Girard Borough  Construction  S-M  Oct-13  \$6,100,000  \$0  Girard Borough  Construction  S-M  Oct-13  \$861,380  \$0  Lake City Municipal Sewer Authority  Construction  F-MA  Mar-95  \$85,000  \$0  Lawrence Park Township  Construction  F-M  Mar-96  \$103,980  \$0  Lawrence Park Township  Construction  S-M  Mar-96  \$492,169  \$0  Lawrence Park Township  Construction  F-M  Mar-13  \$300,000  \$0  McKean Borough  Nov-96  \$50,000  \$0						
Erie County Conservation District Construction Construction Construction S-M Dec-89 S337,500 S0 Erie Sewer Authority Construction S-M Nov-97 S4,804,871 S0 Erie Sewer Authority Construction S-M Mar-98 S2,156,877 S0 Fairview Township Construction F-M Mar-13 S110,000 S0 Freligh's Whispering Pines Mobile Home Park Construction S-P May-13 S161,000 S0 Girard Borough Construction S-M Oct-13 S6,100,000 S0 Girard Borough Construction S-M Oct-13 S1,007,000 S0 Girard Borough Construction S-M Oct-13 S861,380 S0 Lake City Municipal Sewer Authority Construction F-MA Mar-95 S85,000 S0 Lawrence Park Township Construction S-M Mar-96 S103,980 S0 Lawrence Park Township Construction S-M Mar-96 S492,169 S0 McKean Borough D&E W-M Nov-96 S50,000 S0				_		
Erie Sewer Authority Construction S-M Dec-89 \$337,500 \$0 Erie Sewer Authority Construction S-M Nov-97 \$4,804,871 \$0 Erie Sewer Authority Construction S-M Mar-98 \$2,156,877 \$0 Fairview Township Construction F-M Mar-13 \$110,000 \$0 Freligh's Whispering Pines Mobile Home Park Construction S-P May-13 \$161,000 \$0 Girard Borough Construction S-M Oct-13 \$6,100,000 \$0 Girard Borough Construction S-M Oct-13 \$1,007,000 \$0 Girard Borough Construction S-M Oct-13 \$861,380 \$0 Lake City Municipal Sewer Authority Construction F-MA Mar-95 \$85,000 \$0 Lawrence Park Township Construction F-M Mar-96 \$103,980 \$0 Lawrence Park Township Construction S-M Mar-96 \$492,169 \$0 Lawrence Park Township Construction F-M Mar-96 \$300,000 \$0 Lawrence Park Township Construction F-M Mar-96 \$492,169 \$0 Lawrence Park Township Construction F-M Mar-13 \$300,000 \$0 McKean Borough Nov-96 \$50,000						
Erie Sewer Authority Construction S-M Nov-97 \$4,804,871 \$0 Erie Sewer Authority Construction S-M Mar-98 \$2,156,877 \$0 Fairview Township Construction F-M Mar-13 \$110,000 \$0 Freligh's Whispering Pines Mobile Home Park Construction S-P May-13 \$161,000 \$0 Girard Borough Construction S-M Oct-13 \$6,100,000 \$0 Girard Borough Construction S-M Oct-13 \$1,007,000 \$0 Girard Borough Construction S-M Oct-13 \$861,380 \$0 Lake City Municipal Sewer Authority Construction F-MA Mar-95 \$85,000 \$0 Lawrence Park Township Construction F-M Mar-96 \$103,980 \$0 Lawrence Park Township Construction S-M Mar-96 \$492,169 \$0 Lawrence Park Township Construction F-M Mar-96 \$492,169 \$0 Lawrence Park Township Construction F-M Mar-96 \$50,000 \$0	<b>3</b>					
Erie Sewer Authority Construction Fairview Township Construction F-M Mar-98 \$2,156,877 \$0 Fairview Township Construction F-M Mar-13 \$110,000 \$0 Freligh's Whispering Pines Mobile Home Park Construction S-P May-13 \$161,000 \$0 Girard Borough Construction S-M Oct-13 \$6,100,000 \$0 Girard Borough Construction S-M Oct-13 \$1,007,000 \$0 Girard Borough Construction S-M Oct-13 \$861,380 \$0 Lake City Municipal Sewer Authority Construction F-MA Mar-95 \$85,000 \$0 Lawrence Park Township Construction F-M Mar-96 \$103,980 \$0 Lawrence Park Township Construction F-M Mar-96 \$492,169 \$0 McKean Borough D&E W-M Nov-96 \$50,000 \$0	· · · · · · · · · · · · · · · · · · ·					
Fairview Township  Freligh's Whispering Pines Mobile Home Park  Construction  S-P  May-13  \$110,000  \$0  Girard Borough  Construction  S-M  Oct-13  \$1,007,000  \$0  Girard Borough  Construction  S-M  Oct-13  \$1,007,000  \$0  Girard Borough  Construction  S-M  Oct-13  \$861,380  \$0  Lake City Municipal Sewer Authority  Construction  F-MA  Mar-95  \$85,000  \$0  Lawrence Park Township  Construction  F-M  Mar-96  \$103,980  \$0  Lawrence Park Township  Construction  S-M  Mar-96  \$492,169  \$0  McKean Borough  D&E  W-M  Nov-96  \$50,000  \$0	· · · · · · · · · · · · · · · · · · ·					
Freligh's Whispering Pines Mobile Home Park  Girard Borough  Construction  S-M  Oct-13  \$6,100,000  \$0  Girard Borough  Construction  S-M  Oct-13  \$1,007,000  \$0  Girard Borough  Construction  S-M  Oct-13  \$86,1380  \$0  Lake City Municipal Sewer Authority  Construction  F-MA  Mar-95  May-13  \$161,000  \$0  \$0  Construction  S-M  Oct-13  \$861,380  \$0  Lake City Municipal Sewer Authority  Construction  F-MA  Mar-95  \$85,000  \$0  Lawrence Park Township  Construction  F-M  Mar-96  \$103,980  \$0  Lawrence Park Township  Construction  S-M  Mar-96  \$492,169  \$0  Lawrence Park Township  Construction  F-M  Mar-13  \$300,000  \$0  McKean Borough  D&E  W-M  Nov-96  \$50,000	3					
Girard Borough Construction S-M Oct-13 \$6,100,000 \$0 Girard Borough Construction S-M Oct-13 \$1,007,000 \$0 Girard Borough Construction S-M Oct-13 \$861,380 \$0 Lake City Municipal Sewer Authority Construction F-MA Mar-95 \$85,000 \$0 Lake City Municipal Sewer Authority Construction S-MA Jul-99 \$550,000 \$0 Lawrence Park Township Construction F-M Mar-96 \$103,980 \$0 Lawrence Park Township Construction S-M Mar-96 \$492,169 \$0 Lawrence Park Township Construction F-M Mar-13 \$300,000 \$0 McKean Borough D&E W-M Nov-96 \$50,000						
Girard Borough Construction S-M Oct-13 \$1,007,000 \$0 Girard Borough Construction S-M Oct-13 \$861,380 \$0 Lake City Municipal Sewer Authority Construction Lake City Municipal Sewer Authority Construction S-MA Jul-99 \$550,000 \$0 Lawrence Park Township Construction F-M Mar-96 \$103,980 \$0 Lawrence Park Township Construction S-M Mar-96 \$492,169 \$0 Lawrence Park Township Construction F-M Mar-13 \$300,000 \$0 McKean Borough D&E W-M Nov-96 \$50,000						
Girard Borough Lake City Municipal Sewer Authority Construction Construction F-MA Mar-95 S85,000 S0 Lake City Municipal Sewer Authority Construction Lake City Municipal Sewer Authority Construction Construction Construction F-M Mar-96 S103,980 S0 Lawrence Park Township Construction Construction Construction S-M Mar-96 S492,169 S0 Lawrence Park Township Construction F-M Mar-13 S300,000 S0 McKean Borough D&E W-M Nov-96 S50,000						
Lake City Municipal Sewer AuthorityConstructionF-MAMar-95\$85,000\$0Lake City Municipal Sewer AuthorityConstructionS-MAJul-99\$550,000\$0Lawrence Park TownshipConstructionF-MMar-96\$103,980\$0Lawrence Park TownshipConstructionS-MMar-96\$492,169\$0Lawrence Park TownshipConstructionF-MMar-13\$300,000\$0McKean BoroughD&EW-MNov-96\$50,000\$0						
Lake City Municipal Sewer AuthorityConstructionS-MAJul-99\$550,000\$0Lawrence Park TownshipConstructionF-MMar-96\$103,980\$0Lawrence Park TownshipConstructionS-MMar-96\$492,169\$0Lawrence Park TownshipConstructionF-MMar-13\$300,000\$0McKean BoroughD&EW-MNov-96\$50,000\$0						
Lawrence Park TownshipConstructionF-MMar-96\$103,980\$0Lawrence Park TownshipConstructionS-MMar-96\$492,169\$0Lawrence Park TownshipConstructionF-MMar-13\$300,000\$0McKean BoroughD&EW-MNov-96\$50,000\$0						
Lawrence Park TownshipConstructionS-MMar-96\$492,169\$0Lawrence Park TownshipConstructionF-MMar-13\$300,000\$0McKean BoroughD&EW-MNov-96\$50,000\$0						
Lawrence Park TownshipConstructionF-MMar-13\$300,000\$0McKean BoroughD&EW-MNov-96\$50,000\$0	•					
McKean Borough D&E W-M Nov-96 \$50,000 \$0	-					
	•					
	McKean Township Sewer Authority	D&E	S-MA	Nov-97	\$303,600	\$0

Project	Purpose	Sewer/Water	Approved	Loan	Grant
McKean Township Sewer Authority	Construction	S-MA	Jul-99	\$3,885,770	\$250,000
McKean Township Sewer Authority	Construction	S-MA	Jul-13	\$2,167,296	\$347,687
McKean Township Water Authority	Construction	W-MA	Mar-13	\$830,375	\$22,185
Middleboro Municipal Authority	Construction	S-MA	Nov-13	\$602,400	\$0
Millcreek Township	Construction	F-M	Mar-96	\$669,550	\$0
Millcreek Township Water Authority	Construction	W-MA	Jun-88	\$249,750	\$0
Millcreek Township Water Authority	D&E	W-MA	Mar-00	\$674,645	\$0
North East Borough	Construction	W-M	Oct-88	\$200,000	\$0
North East Borough	Construction	S-M	Nov-97	\$2,233,000	\$0
North East Borough Sewer Authority	D&E	S-MA	Nov-13	\$635,000	\$0
North East Borough Sewer Authority	Construction	S-MA	Jul-13	\$13,620,000	\$0
North East Borough Water Authority	D&E	W-MA	Nov-00	\$595,000	\$0
North East Borough Water Authority	Construction	W-MA	May-13	\$8,655,000	\$0
North East Township Water & Sewer Authority	Construction	S-MA	Apr-90	\$1,632,300	\$0
North East Township Water & Sewer Authority	D&E	S-MA	Sep-13	\$560,000	\$0
North East Township Water & Sewer Authority	Construction	S-MA	Nov-13	\$8,491,750	\$0
Ridgeville Water Company/P. Di Franco	Construction	W-P	Oct-88	\$24,500	\$0
Ridgeville Water Company/P. Di Franco	Construction	W-P	Apr-90	\$14,400	\$0
Ridgeville Water Company/P. Di Franco	Construction	W-P	Apr-91	\$13,349	\$0
Ridgeville Water Company/P. Di Franco	Construction	W-P	Mar-94	\$25,300	\$0
Summit Township	Construction	F-M	Jul-95	\$613,750	\$0
Summit Township Water Authority	Construction	W-MA	Aug-89	\$1,500,000	\$0
Summit Township Water Authority	Construction	W-MA	Jul-95	\$880,000	\$0
The Municipal Authority of the Borough of Union City	Construction	W-MA	Oct-13	\$3,094,763	\$4,405,237
Union City Borough Municipal Authority	Construction	S-MA	Jun-88	\$1,400,000	\$0
Union City Borough Municipal Authority	Construction	W-MA	Apr-90	\$140,338	\$0
Washington Township Sewer Authority	Construction	S-MA	Apr-13	\$6,152,689	\$0
Wayne Township Sewer Authority	Construction	S-MA	Nov-94	\$463,835	\$0
Wesleyville Borough	Construction	F-M	Mar-96	\$117,100	\$0
Wesleyville Borough	Construction	S-M	Mar-96	\$528,400	\$0
				\$132,534,646	\$11,399,443
					\$143,934,089
FAYETTE					
Albert Gallatin Municipal Authority	Construction	W-MA	Nov-92	\$1,237,400	\$0
Belle Vernon Borough	Construction	S-M	Mar-13	\$880,450	\$974,300
Belle Vernon Borough Municipal Authority	Construction	S-MA	Oct-13	\$3,447,462	\$0
Brownsville Municipal Authority	Construction	S-MA	Jul-13	\$7,515,500	\$0
Brownsville Municipal Authority	Construction	S-MA	Mar-13	\$3,560,000	\$0
Bullskin Township/Connellsville Township Joint Auth.	D&E	S-MA	Nov-98	\$350,000	\$0
Bullskin Township/Connellsville Township Joint Auth.		S-MA	Mar-13	\$1,281,900	\$0
Bullskin Township/Connellsville Township Joint Auth.	Construction	S-MA	Mar-13	\$250,000	\$1,000,000
Colonial Joint Sewage Authority	D&E	S-MA	Nov-00	\$350,000	\$0
Colonial Joint Sewage Authority	Construction	S-MA	May-13	\$2,817,998	\$1,984,542
Connellsville City	Construction	F-M	Nov-98	\$167,500	\$0
Connellsville Municipal Authority	Construction	S-MA	Dec-88	\$5,100,000	\$500,000
Connellsville Municipal Authority	Construction	S-MA	Jul-13	\$2,590,000	\$0
Fairchance Borough	Construction	W-M	Oct-88	\$115,500	\$115,500
Fairchance Borough	Construction	W-M	Mar-89	\$247,650	\$247,650
Fairchance Borough	Construction	W-M	Nov-13	\$1,024,312	\$0
Fairchance Georges Joint Municipal Sewage Authority	Construction	S-MA	Jul-97	\$762,000	\$0
Fairchance Georges Joint Municipal Sewage Authority		S-MA	Jul-00	\$501,893	\$0
Fairchance Georges Joint Municipal Sewage Authority	Construction	S-MA	Nov-13	\$7,599,272	\$1,000,000
Franklin Fayette Sewer Authority	Construction	S-MA	Nov-13	\$897,190	\$1,543,285
Georges Creek Municipal Authority	Construction	S-MA	Mar-00	\$1,200,000	\$1,000,000
Greater Uniontown Joint Sewage Plant Authority	Construction	S-MA	Apr-90	\$789,000	\$0
Greater Uniontown Joint Sewage Plant Authority	Construction	S-MA	Sep-90	\$3,384,000	\$0
Greater Uniontown Joint Sewage Plant Authority	Construction	S-MA	Jul-13	\$14,807,670	\$0
Indian Creek Valley Water Authority	Construction	W-MA	Dec-89	\$815,000	\$250,000

Project	Purpose	Sewer/Water	Approved	Loan	Grant
Indian Creek Valley Water Authority	Construction	W-MA	Nov-93	\$2,701,100	\$0
Indian Creek Valley Water Authority	Construction	W-MA	Jul-13	\$1,100,000	\$1,962,000
Indian Creek Valley Water Authority	Construction	W-MA	May-13	\$3,200,000	\$0
Jefferson Township Authority	Construction	W-MA	Jul-13	\$605,300	\$0
Markleysburg Borough	Construction	S-M	May-13	\$41,403	\$2,467,597
Masontown Municipal Authority	Construction	S-MA	Nov-00	\$907,604	\$2,722,812
Menallen Township Sewer Authority	Construction	S-MA	Dec-89	\$1,271,500	\$500,000
Menallen Township Sewer Authority	Construction	S-MA	Jul-94	\$2,069,585	\$250,000
Menallen Township Sewer Authority	Construction	S-MA	Jul-96	\$592,280	\$0
Mountain Water Association	Construction	W-P	Jul-98	\$482,000	\$0
Nicholson Township	Construction	W-M	Jul-99	\$70,300	\$70,300
North Fayette County Municipal Authority	Construction	W-MA	Aug-89	\$1,500,000	\$0
North Fayette County Municipal Authority	Construction	W-MA	Nov-94	\$3,804,039	\$0
North Fayette County Municipal Authority	Construction	W-MA	Mar-97	\$1,150,000	\$0
North Union Township Municipal Services Authority	Construction	S-MA	Mar-94	\$436,500	\$0
North Union Township Municipal Services Authority	Construction	S-MA	Mar-95	\$1,552,581	\$0
North Union Township Municipal Services Authority	Construction	S-MA	May-13	\$5,925,000	\$0
Ohiopyle Borough	Construction	S-M	Apr-13	\$0	\$1,106,080
PA Environmental Council	Construction	NPS-PNIO	Jul-13	\$0	\$1,312,718
Penn Township	Construction	W-M	Dec-89	\$443,740	\$250,000
Perry Township	Construction	W-M	Sep-90	\$521,240	\$250,000
Perry Township	Construction	W-M	Jul-97	\$396,510	\$215,400
Perry Township Municipal Authority	Construction	S-MA	Mar-13	\$1,120,298	\$2,124,137
Perryopolis Area Joint Authority	Construction	S-MA	Apr-92	\$3,120,000	\$0
Perryopolis Area Joint Authority	Construction	S-MA	Nov-92	\$1,651,150	\$0
Pleasant Valley Water Authority	Construction	W-MA	Dec-89	\$690,627	\$0
Point Marion Borough	Construction	W-M	Dec-88	\$500,000	\$900,000
R. Bruce Fike & Sons Dairy, Inc.	Construction	S-P	Jul-97	\$850,000	\$0
South Connellsville Borough Municipal Authority	Construction	S-MA	Aug-89	\$100,000	\$0
South Connellsville Borough Municipal Authority	Construction	S-MA	Jul-00	\$209,000	\$0
Southwestern PA Water Authority	Construction	W-MA	Mar-13	\$5,923,000	\$0
Uniontown, City of	Construction	F-M	Mar-13	\$1,464,000	\$0
Uniontown, City of	Construction	S-M	Mar-13	\$4,311,600	\$0
Uniontown, City of	Construction	S-M	Oct-12	\$500,000	\$0
Washington Township Municipal Authority	Construction	W-MA	Dec-88	\$675,000	\$0
Washington Township Municipal Authority	Construction	W-MA	Nov-99	\$2,400,000	\$0
Washington Township Municipal Authority	D&E	S-MA	Nov-13	\$712,000	\$0
Washington Township Municipal Authority	Construction	S-MA	Oct-13	\$9,111,053	\$1,176,947
Westmoreland County Municipal Authority	Construction	W-MA	Apr-90	\$7,000,000	\$0
Yough Sanitary Authority	Construction	S-MA	Jan-13	\$928,550	\$623,950
			U	\$131,728,657	\$24,547,218
					\$156,275,875
FOREST					
Hickory Township	Construction	S-M	Jan-14	\$0	\$575,000
Hickory Township	Construction	S-M	Apr-14	\$370,500	\$279,500
Jenks Township Municipal Authority	D&E	S-MA	Apr-91	\$41,804	\$0
Jenks Township Municipal Authority	Construction	S-MA	Apr-92	\$1,298,767	\$250,000
jeme 10 manip manipul municipal		0 1.22	p. 52	\$1,711,071	\$1,104,500
				<b>42,</b> . 22,6. 2	\$2,815,571
FRANKLIN					+- <b>,</b> ,
Antrim Township Municipal Authority	Construction	W-MA	Jul-13	\$265,000	\$0
Antrim Township Municipal Authority  Antrim Township Municipal Authority	Construction	W-MA	Jan-13	\$1,863,430	\$0 \$0
Bear Valley Joint Authority	D&E	W-MA	Nov-00	\$1,003,430	\$0 \$0
Chambersburg Borough	Construction	W-MA	Jul-13	\$4,400,000	\$0 \$0
Dry Run Water Association	Construction	W-P	Nov-97	\$148,281	\$72,219
Greencastle Authority	Construction	S-MA	Dec-88	\$2,200,000	\$72,219
Greencastle Authority Greencastle Area, Franklin County Water Authority	Construction	W-MA	Nov-93	\$3,680,000	\$0 \$0
Greencastle Area, Franklin County Water Authority Greencastle Area, Franklin County Water Authority	Construction	W-MA	Jul-00	\$1,255,000	\$0 \$0
Greencustic fileu, Franklin County water Authority	Construction	A A _TATL	Jui-00	\$1,433,000	ψÜ

Project	Dunnoge	Correctives	Approved	Loan	Grant
Project Cuilford Water Authority	Construction	Sewer/Water	Approved		
Guilford Water Authority Mercersburg Borough	Construction Construction	W-MA S-M	Dec-88	\$10,000,000	\$0
Metal Township Municipal Authority			Jul-96	\$1,160,225	\$0 \$0
	D&E Construction	S-MA	Jul-96	\$147,100	\$0 \$17E 000
Metal Township Municipal Authority Metal Township Municipal Authority	Construction	S-MA	Jul-98	\$1,351,396	\$175,000
Metal Township Municipal Authority  Metal Township Municipal Authority	Construction	S-MA S-MA	Mar-13	\$290,487	\$1,457,000
Peters Township Municipal Auth. of Franklin County	Construction		Apr-13	\$612,500	\$0 \$0
Saint Thomas Township Municipal Authority	Construction	S-MA S-M	Jan-91	\$1,913,667 \$1,532,615	
Saint Thomas Township Municipal Authority		S-MA	Aug-89 Nov-94	\$1,532,615	\$500,000
Shippensburg Borough Authority	Construction Construction	W-MA		\$4,875,000	\$0 \$250,000
Washington Township Municipal Authority	Construction	S-MA	Aug-89 Nov-95	\$2,614,690	\$230,000
Waynesboro Borough Authority	Construction	S-MA	Jul-13	\$11,164,910	\$0 \$0
Waynesboro Borough Authority  Waynesboro Borough Authority	Construction	F-M	Jul-13	\$6,300,000	\$0 \$0
Waynesboro Borough Authority Waynesboro Borough Authority	Construction	S-MA	Jun-88	\$3,349,300	\$0 \$0
Waynesboro Borough Authority  Waynesboro Borough Authority	Construction	W-MA	Oct-91	\$3,552,000	\$0 \$0
Waynesboro Borough Authority  Waynesboro Borough Authority	Construction	W-MA	Jan-13	\$2,600,000	\$0 \$0
waynesboro boroagn Authority	Collstruction	AA-IAIV	Juii-13	\$65,821,143	\$2,454,219
				\$05,621,145	\$68,275,362
FULTON					ψυυ,Δ <i>ι</i>
Bethel Township	D&E	S-M	Mar-93	\$75,000	\$0
Bethel Township	Construction	S-M	Nov-93	\$305,502	\$96,898
Fulton County Conservation District	Construction	NPS-MA	Jul-13	\$0	\$837,131
Hustontown Joint Sewage Authority	Construction	S-MA	Mar-13	\$304,622	\$1,335,378
Hustontown Joint Sewage Authority	Construction	S-MA	Mar-13	\$636,646	\$704,509
McConnellsburg Borough Municipal Authority	Construction	W-MA	Aug-89	\$90,300	\$0
Todd Township	Construction	S-M	Jul-13	\$196,775	\$0
Total Township	Collott detion	<i>5</i> 1/1	jui 13	\$1,608,845	\$2,973,916
				+ <b>-,</b> ,	\$4,582,761
GREENE					
AMD Reclamation, Inc.	Construction	S-P	Jul-13	\$4,324,645	\$0
AMD Reclamation, Inc.	Construction	S-P	Nov-13	\$9,500,000	\$0
Blacksville Area Water and Sewer Authority	Construction	S-MA	Jul-92	\$98,258	\$98,258
Brave Water and Sewer Authority	Construction	W-MA	Dec-88	\$30,000	\$500,000
Brave Water and Sewer Authority	Construction	S-MA	Nov-94	\$232,970	\$0
Brave Water and Sewer Authority	Construction	S-MA	Nov-98	\$57,500	\$57,500
Carmichaels Borough Municipal Authority	Construction	W-MA	Jun-88	\$499,800	\$0
Carmichaels Borough Municipal Authority	Construction	W-MA	Mar-96	\$475,000	\$0
Carmichaels Borough Municipal Authority	Construction	W-MA	Mar-00	\$321,500	\$0
Center Township	D&E	S-M	May-13	\$122,500	\$0
Center Township	Construction	S-M	Nov-13	\$0	\$1,300,000
Dry Tavern Sewer Authority	Construction	S-MA	Dec-88	\$97,798	\$352,202
Dry Tavern Sewer Authority	Construction	S-MA	Dec-89	\$150,000	\$150,000
Dry Tavern Sewer Authority	Construction	S-MA	Mar-13	\$1,868,986	\$1,131,014
East Dunkard Water Association	Construction	W-PNIO	Mar-13	\$3,956,997	\$2,204,025
Franklin Township Sewer Authority	Construction	S-MA	Nov-13	\$1,300,000	\$0
Greene Cove Enterprises, Inc.	Construction	S-P	Mar-13	\$155,500	\$0
Greene Cove Enterprises, Inc.	Construction	S-P	Nov-13	\$330,000	\$0
Greensboro Monongahela Twp. Joint Sewer Authority	Construction	S-MA	Nov-94	\$895,000	\$250,000
Greensboro Monongahela Twp. Joint Sewer Authority	Construction	S-MA	Apr-13	\$1,350,261	\$4,255,922
Lower Ten Mile Joint Sewer Authority	Construction	S-MA	Nov-94	\$1,546,500	\$0
Mount Morris Water and Sewage Authority	Construction	W-MA	Mar-94	\$344,095	\$0
Municipal Authority of the Borough of Carmichaels	Construction	W-MA	Jan-14	\$610,000	\$0
Rices Landing Borough	D&E	S-M	Nov-97	\$170,000	\$0
Rices Landing Borough	Construction	S-M	Nov-98	\$1,314,500	\$802,670
Southwestern PA Water Authority	Construction	W-MA	Mar-89	\$6,500,000	\$0
Southwestern PA Water Authority	Construction	W-MA	Jan-91	\$804,400	\$0
Southwestern PA Water Authority	Construction	W-MA	Apr-92	\$10,627,000	\$0
Southwestern PA Water Authority	Construction	W-MA	Mar-97	\$3,320,312	\$0

Project	Purpose	Sewer/Water	Approved	Loan	Grant
Southwestern PA Water Authority	Construction	W-MA	Jul-13	\$71,250	\$535,600
Southwestern PA Water Authority	Construction	W-MA	Nov-13	\$1,836,000	\$2,150,000
Southwestern PA Water Authority	Construction	W-MA	Oct-13	\$5,216,000	\$2,130,000
Southwestern PA Water Authority	Construction	W-MA	Apr-13	\$2,521,900	\$0
Southwestern Pennsylvania Water Authority	Construction	W-MA	Jul-12	\$8,660,300	\$0
Waynesburg Borough	Construction	S-M	Dec-88	\$1,524,734	\$865,266
waynesburg boroagn	Collsti uction	2-141	DEC-00	\$70,833,706	\$14,652,457
				\$10,033,100	\$14,632,437
HUNTINGDON					\$05,100,105
Alexandria Borough Porter Twp. Joint Sewer Auth.	Construction	S-MA	Jul-13	\$1,087,889	\$3,104,311
Alexandria Borough Porter Twp. Joint Sewer Auth.	Construction	S-MA	Mar-93	\$1,351,000	\$0
Alexandria Borough Porter Twp. Joint Sewer Auth.	Construction	S-MA	Nov-13	\$9,070,000	\$0
Alexandria Borough Porter Twp. Joint Sewer Auth.	Construction	S-MA	Oct-13	\$4,752,081	\$2,617,919
Alexandria Borough Water Authority	Construction	W-MA	Aug-89	\$355,000	\$250,000
Alexandria Borough Water Authority	Construction	W-MA	May-13	\$995,422	\$454,578
Berg Electronics	Construction	S-P	Mar-95	\$1,425,875	\$0
Borough Of Huntingdon	Construction	W-M	Jan-13	\$12,275,475	\$2,779,525
Broad Top City Water Authority	Construction	W-MA	Dec-89	\$122,130	\$122,130
Broad Top City Water Authority	Construction	W-MA	Apr-13	\$1,150,953	\$1,949,047
Cromwell Township	D&E	S-M	Jul-13	\$1,130,555	\$1,545,047
Dudley-Carbon TwpCoalmont Joint Mun. Authority	D&E	S-MA	Mar-13	\$296,000	\$0
Dudley-Carbon TwpCoalmont Joint Mun. Authority	D&E	S-MA	Jul-13	\$65,000	\$0
Dudley-Carbon TwpCoalmont Joint Mun. Authority	Construction	S-MA	Jul-13	\$130,109	\$3,262,891
Dudley-Carbon TwpCoalmont Joint Mun. Authority	Construction	S-MA	Mar-13	\$1,464,000	\$5,202,891
Hopewell Township	D&E	S-M	Mar-13	\$1,404,000	\$0 \$0
Hopewell Township	Construction	S-M	Mar-13	\$375,394	\$514,481
Huntingdon Borough	Construction	W-M	Oct-91	\$6,014,750	\$314,481
Huntingdon Borough	Construction	S-M	Nov-94	\$773,200	\$250,000
	Construction	S-M			\$230,000
Huntingdon Borough		S-IVI	Nov-13	\$984,000	\$5,975,000
Huntingdon Borough Manleton Area Joint Municipal Authority	Construction D&E	S-MA	Jul-13 Mar-96	\$0 \$0E 610	
Mapleton Area Joint Municipal Authority  Mapleton Municipal Authority				\$95,619	\$90,881
1 1	Construction	W-MA	Jul-95	\$431,875	\$124,925
Mount Union Municipal Authority	D&E	S-MA	Jul-95	\$350,000	\$0
Mount Union Municipal Authority	Construction	S-MA	Mar-00	\$2,655,700	\$1,000,000
Mount Union Municipal Authority	Construction	S-MA	Jul-13	\$972,591	\$0
Oneida Township Orbisonia-Rockhill Joint Municipal Authority	Construction	S-M	Jul-90	\$549,603	\$500,000
	Construction	S-MA	Jul-98	\$290,695	\$0
Orbisonia-Rockhill Joint Municipal Authority	Construction	W-MA	Jul-98	\$1,008,574	\$0
Orbisonia-Rockhill Joint Municipal Authority	Construction	S-MA	Mar-13	\$900,899	\$1,691,767
Orbisonia-Rockhill Joint Municipal Authority	Construction	S-MA	Apr-13	\$0	\$2,781,912
Petersburg Borough Authority	Construction	W-MA	Jul-93	\$1,200,000	\$0
Petersburg Borough Authority	Construction	W-MA	Nov-13	\$919,855	\$280,145
Shirley Township General Authority	Construction	S-MA	Jul-00	\$729,318	\$499,982
Spring Creek Joint Sewer Authority	Construction	S-MA	Apr-13	\$0	\$2,120,000
Three Springs Borough	Construction	W-M	Nov-92	\$237,475	\$0
Township of Cromwell	Construction	S-M	Jul-13	\$1,118,277	\$298,390
Walker Township Municipal Authority	Construction	W-MA	Aug-89	\$1,877,023	\$0
Warriors Mark General Authority	Construction	W-MA	Mar-13	\$245,000	\$0
Wood-Broad Top-Wells Joint Municipal Authority	Construction	W-MA	Mar-96	\$781,550	\$243,650
Wood-Broad Top-Wells Joint Municipal Authority	Construction	S-MA	Jul-96	\$203,765	\$180,515
				\$57,488,497	\$31,092,049
INDIANA					\$88,580,546
Blairsville Municipal Authority	Construction	W-MA	Aug-89	\$850,000	\$250,000
Blairsville Municipal Authority	Construction	S-MA	Oct-91	\$4,165,000	\$250,000
Blairsville Municipal Authority	Construction	S-MA	Jul-13	\$3,000,000	\$10,455,044
Burrell Township Sewer Authority	D&E	S-MA	Apr-90	\$220,400	\$10,505,017
Burrell Township Sewer Authority	Construction	S-MA	Mar-95	\$3,098,246	\$0
burren township sewer Authority	Construction	2-1VIV	Mul-95	\$3,030,240	\$0

Central Indiana County   Dist   Same Authority   Construction   W-MA   Apr-90   \$365,500   \$0   \$0   \$0   \$0   \$0   \$0   \$0	Burrell Township Sewer Authority	Construction	S-MA	Mar-95	\$598,600	\$0
Central Indiana County Water Authority				Jan-91		\$0
Central Indiana County Water Authority						
Glen Campbell Borough   Construction   S-M   Jul-13   \$72,508   \$1,460,192   S1,601,092   Flightridge Water Authority   Construction   W-AM   Apr-13   \$1,512,391   \$2,170,609   S0   Flightridge Water Authority   Construction   W-AM   Nov-93   \$6,715,890   \$0   S0   Indiana County Municipal Services Authority   Construction   W-AM   Nov-93   \$6,715,890   \$0   S0   Indiana County Municipal Services Authority   Construction   W-AM   Jul-13   \$2,230,064   \$5,2169,946   S0   Indiana County Municipal Services Authority   Construction   W-AM   Jul-13   \$1,031,145   \$1,508,855   Indiana County Municipal Services Authority   Construction   W-AM   Jul-13   \$0   \$1,952,000   Indiana County Municipal Services Authority   Construction   W-AM   Jul-13   \$0   \$1,952,000   Indiana County Municipal Services Authority   Construction   W-AM   Nov-13   \$6,108,664   \$1,997,246   Indiana County Municipal Services Authority   Construction   W-AM   Nov-14   \$1,121,264   \$0   Indiana County Municipal Services Authority   Construction   W-AM   Nov-94   \$1,121,264   \$0   Indiana County Municipal Services Authority   Construction   W-AM   Nov-94   \$1,121,264   \$0   Indiana County Municipal Services Authority   Construction   W-AM   Nov-95   \$850,000   \$0   S0   Indiana County Municipal Services Authority   Construction   W-AM   Nov-94   \$1,121,264   \$0   Indiana County Municipal Services Authority   Construction   W-AM   Nov-94   \$1,127,400   \$0   \$2,770,000   \$2	· · · · · · · · · · · · · · · · · · ·			_		
Green Township Municipal Authority						
Highridge Water Authority					·	
Highridge Water Authority				_		
Indiana Borough   Indiana County Municipal Services Authority	•					
Indiana County Municipal Services Authority Indiana County Municipal Services Authority Construction W-MA Jul-13 SL, 220,054 SL, 159,9345 Indiana County Municipal Services Authority Construction W-MA Jul-13 SU, 31,145 SU, 33,480,000 Indiana County Municipal Services Authority Construction W-MA Jul-13 SU, 31,250,000 Indiana County Municipal Services Authority Indiana County Municipal Services Authority Indiana County Municipal Services Authority Construction W-MA Nov-13 SL, 267,878 SU, 104,100 Indiana County Municipal Services Authority Construction W-MA Nov-94 SL, 13,1264 SU, 104,100 Indiana County Municipal Services Authority Construction W-MA Nov-95 SSE0,000 SU, Indiana County Municipal Services Authority Construction W-MA Jul-02 SSE0,000 SU, Indiana County Municipal Services Authority Construction W-MA Jul-00 SSE5,000 SU, Indiana County Municipal Services Authority Construction W-MA Jul-10 SSE5,000 SU, Indiana County Municipal Services Authority Construction W-MA Jul-10 SSE7,700,000 SU, 770,000 Indiana County Municipal Services Authority Construction W-MA Nov-13 SSE7,700,000 SU, 770,000 Indiana County Municipal Services Authority Construction W-MA Nov-13 SSE7,700,000 SU, 770,000 Indiana County Municipal Services Authority Construction W-MA Nov-13 SSE7,700,000 SU, 770,000 SERVICES SU, 770						
Indiana County Municipal Services Authority Construction W-MA Jul-13 S0 S3,480,000 Indiana County Municipal Services Authority Construction W-MA Jul-92 S1,267,878 S0 Indiana County Municipal Services Authority Construction W-MA Nov-94 S1,131,264 S0 Indiana County Municipal Services Authority Construction W-MA Nov-95 S850,000 S0 Indiana County Municipal Services Authority Construction W-MA Nov-96 S450,000 S0 Indiana County Municipal Services Authority Construction W-MA Nov-98 S425,000 S0 Indiana County Municipal Services Authority D8-E S-MA Nov-00 S2,770,000 S2,770,000 Indiana County Municipal Services Authority Construction W-MA Nov-13 S166,867 S1,984,133 Indiana County Municipal Services Authority Construction W-MA Nov-13 S166,867 S1,984,133 Indiana County Municipal Services Authority Construction W-MA Nov-13 S254,227 S901,643 Indiana County Municipal Services Authority Construction W-MA Nov-13 S254,227 S901,643 Indiana County Municipal Services Authority Construction W-MA Nov-13 S254,227 S901,643 Indiana County Municipal Services Authority Construction W-MA Nov-13 S254,227 S901,643 Indiana County Municipal Services Authority Construction W-MA Nov-13 S254,227 S901,643 Indiana County Municipal Services Authority Construction W-MA Nov-13 S254,207 S901,643 S0 Indiana County Municipal Services Authority Construction W-MA Nov-13 S254,207 S901,643 S0 Indiana County Municipal Services Authority Construction W-MA Nov-13 S254,207 S901,643 S0 Indiana County Municipal Services Authority Construction W-MA Nov-13 S259,500 S0 S0 Indiana County Municipal Services Authority Construction W-MA Nov-13 S259,500 S0 S0 S0 Indiana County Municipal Authority Construction W-MA Nov-13 S259,500 S0 S						
Indiana County Municipal Services Authority Indiana County Municipal Authority Indiana County Municipal Authority Indiana County Municipal Authority Indiana County Municipal Authority Indiana County				-		
Indiana County Municipal Services Authority Indiana County Municipal Services	· · · · · · · · · · · · · · · · · · ·					
Indiana County Municipal Services Authority						
Indiana County Municipal Services Authority   Construction						
Indiana County Municipal Services Authority						
Indiana County Municipal Services Authority						
Indiana County Municipal Services Authority	-					
Indiana Country Municipal Services Authority   D&E   S-MA   Nov-00   \$2,770,000   \$2,770,000   Indiana Country Municipal Services Authority   D&E   S-MA   Nov-00   \$2,770,000   \$2,259,250   \$2,259,2						
Indiana County Municipal Services Authority						
Indiana County Municipal Services Authority Indiana County Municipal Services Authority Indiana County Municipal Services Authority Construction W-MA Nov-13 S17,4350 S0 Indiana County Municipal Services Authority Indiana County Municipal Services Authority Construction W-MA Oct-13 S3,952,496 S0 Indiana County Municipal Services Authority Construction W-MA Jul-13 S4,385,244 S1,389,938 Indiana County Municipal Services Authority Construction W-MA Jul-13 S4,385,244 S1,389,938 Indiana County Municipal Services Authority Construction S-MA Jul-13 S4,235,2000 S1,955,500 John E Kuntz D8E W-P Dec-89 S10,000 S0 John E Kuntz Construction U-MA Dec-89 S475,000 S0 Lower Indiana County Municipal Authority Construction U-MA Dec-89 S475,000 S0 Indiana County Municipal Authority Construction W-MA Dec-89 S475,000 S0 Saltsburg Borough Construction W-PA Aug-89 S140,000 S0 Saltsburg Borough Construction W-PA Mug-13 S260,000 S0 Westmoreland County Municipal Authority Construction W-PA Mug-13 S260,000 S0 Westmoreland County Municipal Authority Construction W-MA Mar-13 S260,000 S0 Westmoreland County Municipal Authority Construction W-MA Mar-98 S568,325 S0 Westmoreland County Municipal Authority Construction W-MA Mar-98 S568,325 S0 S0 Westmoreland County Municipal Authority Construction W-MA Mar-98 S568,325 S0 S0 S0 Westmoreland County Municipal Authority Construction W-MA Mar-98 S568,325 S0 S0 S0 Westmoreland County Municipal Authority Construction W-MA Mar-98 S568,325 S0 S0 S0 Westmoreland County Municipal Authority Construction W-MA Mar-98 S568,325 S0 S0 S0 S0 Westmoreland County Municipal Authority Construction W-MA Mar-98 S568,325 S0 S0 S0 Westmoreland County Municipal Authority Construction W-MA Mar-98 S568,325 S0						
Indiana County Municipal Services Authority						
Indiana County Municipal Services Authority						
Indiana County Municipal Services Authority Construction John E Kuntz D&E W-P Dec-89 S10,000 S0 John E Kuntz Lower Indiana County Municipal Authority Construction Lower Indiana County Municipal Authority Construction Lower Indiana County Municipal Authority Construction W-MA Dec-89 S475,000 S0 Lower Indiana County Municipal Authority Construction W-MA Mar-13 S680,500 S0 Pine Tree Mobile Home Park Construction W-MA Mar-13 S680,500 S0 Soltsburg Borough Construction W-MA Oct-13 S1,602,665 S1,582,335 Saltsburg Borough Construction W-MA Jul-13 S260,000 S0 Westmoreland County Municipal Authority Construction W-MA Mar-98 S568,325 S0 Westmoreland County Municipal Authority Construction W-MA Mar-98 S568,325 S0 Westmoreland County Municipal Authority Construction W-MA Mar-98 S568,325 S0 Westmoreland County Municipal Authority Construction W-MA Mar-98 S568,325 S0 Westmoreland County Municipal Authority Construction W-MA Mar-99 S568,325 S0 Westmoreland County Municipal Authority Construction W-MA Mar-99 S568,325 S0 Westmoreland County Municipal Authority Construction W-MA Mar-99 S568,325 S0 Westmoreland County Municipal Authority Construction W-MA Mar-99 S568,325 S0 S0 Westmoreland County Municipal Authority Construction W-MA Mar-99 S568,325 S0 S0 S0 S155,193,687 S155,193						
Indiana County Municipal Services Authority Indiana County Municipal Services Authority Construction Indiana County Municipal Services Authority Construction S-MA Iul-13 S2,539,500 S0 Indiana County Municipal Services Authority Construction John E Kuntz D&E W-P Dec-89 S10,000 S0 John E Kuntz Construction Lower Indiana County Municipal Authority Construction Lower Indiana County Municipal Authority Construction W-MA Dec-89 S14,5000 S0 Lower Indiana County Municipal Authority Construction W-MA Dec-89 S14,0000 S0 Saltsburg Borough Construction W-P Aug-89 S14,0000 S0 Saltsburg Borough Construction W-P Aug-89 S14,0000 S0 Saltsburg Borough Construction S-M Oct-13 S1,602,665 S1,582,335 Saltsburg Borough Construction W-MA Jul-33 S260,000 S0 Westmoreland County Municipal Authority Construction W-MA Jul-33 S204,000 S0 Westmoreland County Municipal Authority Construction W-MA Mar-98 S568,325 S0 Westmoreland County Municipal Authority Construction W-MA Mar-98 S568,325 S0 Westmoreland County Municipal Authority Construction W-MA Mar-98 S568,325 S0 Westmoreland County Municipal Authority Construction W-MA Mar-98 S2,595,000 S0 S1,500,000 S0 Saltsburg Borough W-P Aug-89 S140,000 S0 S0 Sultsburg Borough W-P Aug-89 S140,000 S0 S0 Westmoreland County Municipal Authority Construction W-MA Mar-98 S568,325 S0 Westmoreland County Municipal Authority Construction W-MA Mar-98 S8,6847,798 S38,345,889 S125,193,687  JEFFERSON Brockway Area Sewage Authority Construction W-MA Mar-13 S16,246,020 S0 Brookville Municipal Authority Construction W-MA Sep-90 S238,807 S0 Brookville Municipal Authority Construction W-MA Sp-90 S238,807 S0 Brookville Municipal Authority Construction S-MA Mar-13 S10,855,000 S0 Corsica Borough Corsica Borough Construction S-MA Mar-13 S10,855,000 S0 S0 Falls Creek Borough Municipal Authority Construction S-MA Mar-13 S10,850,000 S0 Falls Creek Borough Municipal Authority Construction S-MA Mar-13 S10,850,000 S0 Falls Creek Borough Municipal Authority Construction S-MA Mar-13 S10,850,000 S0 Falls Creek Borough Municipal Au	· -					
Indiana County Municipal Services Authority						
Indiana County Municipal Services Authority   D&E   W-P   Dec-89   \$10,000   \$0   \$0   \$1,955,500   \$10,000   \$0   \$1,955,500   \$10,000   \$0   \$10,000   \$	· -					
John F Kuntz						
John F. Kuntz Lower Indiana County Municipal Authority Construction Construction Construction Construction W-P Jul-90 S90,217 S0 Lower Indiana County Municipal Authority Construction Construction W-MA Mar-13 S680,500 S0 Pine Tree Mobile Home Park Construction W-P Aug-89 S140,000 S0 Saltsburg Borough Construction S-M Oct-13 S1,602,665 S1,582,335 Saltsburg Borough Construction W-MA Jul-13 S260,000 S0 Westmoreland County Municipal Authority Construction W-MA Jul-93 S204,000 S0 Westmoreland County Municipal Authority Construction W-MA Mar-98 S568,325 S0 Westmoreland County Municipal Authority Construction W-MA Mar-90 S2,595,325 S0 Westmoreland County Municipal Authority Construction W-MA Mar-13 S86,847,798 S38,345,889 S125,193,687  JEFFERSON  Brockway Area Sewage Authority Construction Brockway Borough Municipal Authority Construction W-MA Mar-13 S16,246,020 S0 Brockway Borough Municipal Authority Construction W-MA Mar-99 S2,38,807 S0 Brookville Municipal Authority Construction W-MA Sep-90 S23,807 S0 Brookville Municipal Authority Construction W-MA Jul-13 S10,855,000 S0 Corsica Borough D&E S-M Jul-96 S125,000 S0 Corsica Borough Construction S-MA Mar-13 S10,805 S632,800 S632,800 Falls Creek Borough Municipal Authority Construction S-MA Mar-13 S10,000 S0 S632,800 S632,800 Falls Creek Borough Municipal Authority D&E W-MA Mar-13 S10,000 S0 Falls Creek Borough Municipal Authority Construction S-MA Mar-13 S95,650 S0 Falls Creek Borough Municipal Authority Construction S-MA Nov-13 S1,660,500 S1,000,000 S0 Falls Creek Borough Municipal Authority Construction S-MA Nov-13 S1,660,500 S1,000,000 S0 Falls Creek Borough Municipal Authority Construction S-MA Nov-13 S1,660,500 S1,000,000 S0 Falls Creek Borough Municipal Authority Construction N-MA Nov-13 S1,660,500 S1,000,000 S0 Reynoldsville Borough Municipal Authority Construction N-MA Oct-91 S10,000 S9 S19,000 S9 S19,000 S9 S19,000 S9 S91,319 S9 S9 S90,000 S9 S9 S1246,400 S9						
Lower Indiana County Municipal Authority Lower Indiana County Municipal Authority Construction C						
Lower Indiana County Municipal Authority   Construction   W-MA   Mar-13   \$680,500   \$0						
Pine Tree Mobile Home Park Saltsburg Borough Construction S-M Oct-13 S1,602,665 S1,582,335 Saltsburg Borough Construction S-M Oct-13 S260,000 S0 Westmoreland County Municipal Authority Construction Westmoreland County Municipal Authority Construction Westmoreland County Municipal Authority Construction W-MA Mar-98 S568,325 S0 Westmoreland County Municipal Authority Construction W-MA Mar-00 S2,595,325 S0 Westmoreland County Municipal Authority Construction W-MA May-13 S363,652 S318,348 S86,847,798 S38,345,889 S125,193,687  JEFFERSON  Brockway Area Sewage Authority Construction Brockway Borough Municipal Authority Construction W-MA Mar-89 S945,000 S0 Brookville Municipal Authority Construction W-MA Jul-13 S10,855,000 S0 Corsica Borough D&E S-M Jul-96 S125,000 S0 Corsica Borough Construction S-M Nov-97 S636,800 S632,800 Falls Creek Borough Municipal Authority D&E S-MA Mar-13 S10,000 S0 S632,800 Falls Creek Borough Municipal Authority Construction S-MA Mar-13 S10,000 S0 Falls Creek Borough Municipal Authority Construction S-MA Mar-13 S10,000 S0 Falls Creek Borough Municipal Authority Construction S-MA Mar-13 S10,000 S0 Falls Creek Borough Municipal Authority D&E S-MA Mar-13 S10,000 S0 Falls Creek Borough Municipal Authority Construction S-MA Nov-13 S1,863,000 S0 Falls Creek Borough Municipal Authority Construction S-MA Nov-13 S1,860,500 S1,000,000 Falls Creek Borough Municipal Authority Construction S-MA Nov-13 S1,860,500 S1,000,000 Falls Creek Borough Municipal Authority Construction S-MA Nov-13 S1,940,000 S0 Falls Creek Borough Municipal Authority Construction S-MA Jul-13 S0 S750,000 Knox Township Municipal Authority Construction NPS-MA Jul-13 S0 S750,000 S190,000 Reynoldsville Borough Municipal Authority Construction W-MA Nov-92 S2,436,400 S0						
Saltsburg Borough Construction S-M Jul-13 S260,000 S0 Westmoreland County Municipal Authority Construction W-MA Jul-93 S204,000 S0 Westmoreland County Municipal Authority Construction W-MA Mar-98 S568,325 S0 Westmoreland County Municipal Authority Construction W-MA Mar-00 S2,595,325 S0 Westmoreland County Municipal Authority Construction W-MA Mar-01 S2,595,325 S0 Westmoreland County Municipal Authority Construction W-MA May-13 S363,652 S318,348 S86,847,798 S38,345,889 S125,193,687  JEFFERSON  Brockway Area Sewage Authority Construction Brockway Borough Municipal Authority Construction W-MA Mar-89 S945,000 S0 Brookville Municipal Authority Construction W-MA Sep-90 S238,807 S0 Brookville Municipal Authority Construction W-MA Jul-13 S10,855,000 S0 Corsica Borough D&E S-M Jul-96 S125,000 S0 Corsica Borough Municipal Authority Construction S-M Nov-97 S636,800 S632,800 Falls Creek Borough Municipal Authority D&E S-MA Mar-13 S100,000 S0 Falls Creek Borough Municipal Authority D&E S-MA Mar-13 S100,000 S0 Falls Creek Borough Municipal Authority D&E S-MA Mar-13 S100,000 S0 Falls Creek Borough Municipal Authority Construction S-M Nov-13 S1,863,000 S0 Falls Creek Borough Municipal Authority Construction S-MA Nov-13 S1,863,000 S0 Falls Creek Borough Municipal Authority Construction S-MA Nov-13 S1,860,500 S1,000,000 Falls Creek Borough Municipal Authority Construction NPS-MA Jul-13 S1,940,000 S0 Fefferson County Conservation District Construction NPS-MA Jul-13 S1,940,000 S0 Fefferson County Conservation District Construction NPS-MA Jul-13 S1,940,000 S10 S0 Reynoldsville Borough Municipal Authority Construction NPS-MA Jul-190 S91,319 S0 Reynoldsville Borough Municipal Authority Construction W-MA Nov-92 S2,436,400 S0	·					
Saltsburg Borough Westmoreland County Municipal Authority Construction W-MA Jul-93 \$204,000 \$0 Westmoreland County Municipal Authority Construction W-MA Mar-98 \$568,325 \$0 Westmoreland County Municipal Authority Construction W-MA Mar-00 \$2,595,325 \$0 Westmoreland County Municipal Authority Construction W-MA May-13 \$363,652 \$318,348 \$86,847,798 \$383,345,889 \$125,193,687   JEFFERSON Brockway Area Sewage Authority Construction Brockway Borough Municipal Authority Construction W-MA Mar-89 \$945,000 \$0 Brookville Municipal Authority Construction W-MA Sep-90 \$238,807 \$0 Brockwille Municipal Authority Construction W-MA Jul-13 \$10,855,000 \$0 Corsica Borough Corsica Borough Corsica Borough Municipal Authority Construction S-M Nov-97 \$636,800 \$632,800 Falls Creek Borough Municipal Authority D&E S-MA Mar-13 \$95,650 \$0 Bralls Creek Borough Municipal Authority Construction S-MA Mar-98 \$2,038,237 \$286,123 Falls Creek Borough Municipal Authority D&E S-MA Mar-13 \$100,000 \$0 Falls Creek Borough Municipal Authority Construction S-MA Nov-13 \$1,863,000 \$0 Falls Creek Borough Municipal Authority Construction S-MA Nov-13 \$1,863,000 \$0 Falls Creek Borough Municipal Authority Construction S-MA Nov-13 \$1,940,000 \$0 Falls Creek Borough Municipal Authority Construction S-MA Jul-13 \$1,940,000 \$0 Falls Creek Borough Municipal Authority Construction NPS-MA Jul-13 \$1,940,000 \$0 Falls Creek Borough Municipal Authority Construction NPS-MA Jul-13 \$1,940,000 \$0 Falls Creek Borough Municipal Authority Construction NPS-MA Jul-13 \$1,940,000 \$0 Falls Creek Borough Municipal Authority Construction NPS-MA Jul-13 \$1,940,000 \$0 Falls Creek Borough Municipal Authority Construction NPS-MA Jul-13 \$1,940,000 \$0 S0 Falls Creek Borough Municipal Authority Construction NPS-MA Jul-13 \$1,940,000 \$0 S0 S750,000 Knox Township Municipal Authority Construction NPS-MA Jul-13 \$1,940,000 \$1,940,000 \$1,940,000 \$1,940,000 \$1,940,000 \$1,940,000 \$1,940,000 \$1,940,000 \$1,940,000 \$1,940,000 \$1,940,000 \$1,940,000 \$1,940,000 \$1,940,000 \$1,940,000 \$1,940,000 \$1,940,000 \$1,940,00				-		
Westmoreland County Municipal Authority Westmoreland County Municipal Authority Construction Westmoreland County Municipal Authority Season Se						
Westmoreland County Municipal Authority Construction Westmoreland County Municipal Authority Westmoreland County Municipal Authority Construction Westmoreland County Municipal Authority Westmoreland County Municipal Authority Westmoreland County Municipal Authority Construction Westmoreland County Municipal Authority Westmoreland County Municipal Authority Construction Westmoreland County Municipal Authority Westmoreland County Municipal Authority Destmore Service Serv				-		
Westmoreland County Municipal Authority Construction W-MA May-13 S363,652 S318,348 S86,847,798 S38,345,889 S125,193,687  JEFFERSON Brockway Area Sewage Authority Construction Brockway Borough Municipal Authority Construction Brockwille Municipal Authority Construction Corsica Borough D&E S-M Jul-96 S125,000 S0 Corsica Borough Construction S-M Nov-97 S636,800 S632,800 Falls Creek Borough Municipal Authority D&E S-MA Mar-13 S10,855,000 S0 Construction S-MA Mar-98 S2,038,237 S286,123 Falls Creek Borough Municipal Authority D&E S-MA Mar-13 S100,000 S0 Falls Creek Borough Municipal Authority D&E W-MA Mar-13 S100,000 S0 Falls Creek Borough Municipal Authority Construction S-MA Nov-13 S1,863,000 S0 Falls Creek Borough Municipal Authority Construction S-MA Nov-13 S1,863,000 S0 Falls Creek Borough Municipal Authority Construction S-MA Nov-13 S1,940,000 S0 Falls Creek Borough Municipal Authority Construction N-MA Nov-13 S1,940,000 S0 Jefferson County Conservation District Construction N-MA Oct-91 S190,000 Reynoldsville Borough Municipal Authority D&E W-MA Jul-90 S91,319 S0 Reynoldsville Borough Municipal Authority Construction W-MA Nov-92 S2,436,400 S0						
Westmoreland County Municipal Authority  Construction  W-MA  May-13  \$363,652  \$318,348  \$86,847,798  \$38,345,889  \$125,193,687   Brockway Area Sewage Authority  Construction  Brockway Borough Municipal Authority  Construction  Brockwille Municipal Authority  Construction  Brockwille Municipal Authority  Construction  Brookville Municipal Authority  Construction  Brookville Municipal Authority  Construction  Construction  Brookville Municipal Authority  Construction  Brookville Municipal Authority  Construction  Corsica Borough  Corsica Borough  Construction  S-M  Nov-97  \$636,800  \$632,800  Falls Creek Borough Municipal Authority  D&E  S-MA  Mar-13  \$95,650  \$0  Falls Creek Borough Municipal Authority  D&E  W-MA  Mar-13  \$100,000  \$0  Falls Creek Borough Municipal Authority  Construction  S-MA  Nov-13  \$1,863,000  \$0  Falls Creek Borough Municipal Authority  Construction  S-MA  Nov-13  \$1,863,000  \$0  Falls Creek Borough Municipal Authority  Construction  S-MA  Nov-13  \$1,860,500  \$1,000,000  Falls Creek Borough Municipal Authority  Construction  S-MA  Nov-13  \$1,940,000  \$0  \$1,000,000  Falls Creek Borough Municipal Authority  Construction  NPS-MA  Jul-13  \$1,940,000  \$0  \$750,000  Reynoldsville Borough Municipal Authority  Construction  W-MA  Oct-91  \$190,000  \$190,000  Reynoldsville Borough Municipal Authority  D&E  W-MA  Nov-92  \$2,436,400  \$0						
JEFFERSON  Brockway Area Sewage Authority     Construction S-MA Mar-13 \$16,246,020 \$0 Brockway Borough Municipal Authority     Construction W-MA Mar-89 \$945,000 \$0 Brookville Municipal Authority     Construction W-MA Sep-90 \$238,807 \$0 Brookville Municipal Authority     Construction W-MA Jul-13 \$10,855,000 \$0 Corsica Borough D&E S-M Jul-96 \$125,000 \$0 Corsica Borough Construction S-M Nov-97 \$636,800 \$632,800 Falls Creek Borough Municipal Authority     Construction S-MA Mar-98 \$2,038,237 \$286,123 Falls Creek Borough Municipal Authority     D&E S-MA Mar-13 \$10,000 \$0 Falls Creek Borough Municipal Authority     D&E W-MA Mar-13 \$100,000 \$0 Falls Creek Borough Municipal Authority     Construction S-MA Nov-13 \$1,863,000 \$0 Falls Creek Borough Municipal Authority     Construction W-MA Nov-13 \$1,660,500 \$1,000,000 Falls Creek Borough Municipal Authority     Construction S-MA Jul-13 \$1,940,000 \$0 Jefferson County Conservation District Construction NPS-MA Jul-13 \$1,940,000 \$0 Reynoldsville Borough Municipal Authority     Construction W-MA Oct-91 \$190,000 \$100,000 Reynoldsville Borough Municipal Authority     D&E W-MA Jul-90 \$91,319 \$0 Reynoldsville Borough Municipal Authority     Construction W-MA Nov-92 \$2,436,400 \$0						
JEFFERSON  Brockway Area Sewage Authority Construction S-MA Mar-13 \$16,246,020 \$0 Brockway Borough Municipal Authority Construction W-MA Mar-89 \$945,000 \$0 Brookville Municipal Authority Construction W-MA Sep-90 \$238,807 \$0 Brookville Municipal Authority Construction W-MA Jul-13 \$10,855,000 \$0 Corsica Borough D&E S-M Jul-96 \$125,000 \$0 Corsica Borough Construction S-M Nov-97 \$636,800 \$632,800 Falls Creek Borough Municipal Authority Construction S-MA Mar-98 \$2,038,237 \$286,123 Falls Creek Borough Municipal Authority D&E S-MA Mar-13 \$95,650 \$0 Falls Creek Borough Municipal Authority D&E W-MA Mar-13 \$100,000 \$0 Falls Creek Borough Municipal Authority Construction S-MA Nov-13 \$1,863,000 \$0 Falls Creek Borough Municipal Authority Construction S-MA Nov-13 \$1,863,000 \$0 Falls Creek Borough Municipal Authority Construction W-MA Nov-13 \$1,660,500 \$1,000,000 Falls Creek Borough Municipal Authority Construction S-MA Jul-13 \$0 Jefferson County Conservation District Construction W-MA Oct-91 \$190,000 \$0 Knox Township Municipal Authority Construction W-MA Oct-91 \$190,000 \$190,000 Reynoldsville Borough Municipal Authority D&E W-MA Jul-90 \$91,319 \$0 Reynoldsville Borough Municipal Authority Construction W-MA Nov-92 \$2,436,400 \$0	Westmoreland County Municipal Authority	Construction	W-MA	May-13		
Brockway Area Sewage Authority Construction S-MA Mar-13 \$16,246,020 \$0 Brockway Borough Municipal Authority Construction W-MA Mar-89 \$945,000 \$0 Brookville Municipal Authority Construction W-MA Sep-90 \$238,807 \$0 Brookville Municipal Authority Construction W-MA Jul-13 \$10,855,000 \$0 Corsica Borough D&E S-M Jul-96 \$125,000 \$0 Corsica Borough Construction S-M Nov-97 \$636,800 \$632,800 Falls Creek Borough Municipal Authority Construction S-MA Mar-98 \$2,038,237 \$286,123 Falls Creek Borough Municipal Authority D&E S-MA Mar-13 \$95,650 \$0 Falls Creek Borough Municipal Authority D&E W-MA Mar-13 \$100,000 \$0 Falls Creek Borough Municipal Authority Construction S-MA Nov-13 \$1,863,000 \$0 Falls Creek Borough Municipal Authority Construction S-MA Nov-13 \$1,660,500 \$1,000,000 Falls Creek Borough Municipal Authority Construction S-MA Jul-13 \$1,940,000 \$0 Jefferson County Conservation District Construction W-MA Oct-91 \$190,000 \$190,000 Reynoldsville Borough Municipal Authority D&E W-MA Jul-90 \$91,319 \$0 Reynoldsville Borough Municipal Authority Construction W-MA Nov-92 \$2,436,400 \$0					\$86,847,798	
Brockway Area Sewage Authority Construction Brockway Borough Municipal Authority Construction Brockway Borough Municipal Authority Construction Brockway Borough Municipal Authority Construction Brookville Municipal Authority Construction Brown Brookville Municipal Authority Construction Brown Brown Brown Brookville Municipal Authority Dwe Brown Bro						\$125,193,687
Brockway Borough Municipal Authority  Construction  Brookville Municipal Authority  Construction  Source  Construction  Construction  Source  Construction  Construc						
Brookville Municipal Authority Construction W-MA Sep-90 \$238,807 \$0 Brookville Municipal Authority Construction W-MA Jul-13 \$10,855,000 \$0 Corsica Borough D&E S-M Jul-96 \$125,000 \$0 Corsica Borough Construction S-M Nov-97 \$636,800 \$632,800 Falls Creek Borough Municipal Authority D&E S-MA Mar-98 \$2,038,237 \$286,123 Falls Creek Borough Municipal Authority D&E W-MA Mar-13 \$95,650 \$0 Falls Creek Borough Municipal Authority D&E W-MA Mar-13 \$100,000 \$0 Falls Creek Borough Municipal Authority Construction S-MA Nov-13 \$1,863,000 \$0 Falls Creek Borough Municipal Authority Construction W-MA Nov-13 \$1,660,500 \$1,000,000 Falls Creek Borough Municipal Authority Construction S-MA Jul-13 \$0 \$750,000 Knox Township Municipal Authority Construction W-MA Oct-91 \$190,000 \$190,000 Reynoldsville Borough Municipal Authority D&E W-MA Nov-92 \$2,436,400 \$0			S-MA	Mar-13	\$16,246,020	\$0
Brookville Municipal Authority  Construction  D&E  S-M  Jul-96  \$125,000  \$0  Corsica Borough  Construction  S-M  Nov-97  \$636,800  \$632,800  Falls Creek Borough Municipal Authority  D&E  S-MA  Mar-98  \$2,038,237  \$286,123  Falls Creek Borough Municipal Authority  D&E  S-MA  Mar-13  \$95,650  \$0  Falls Creek Borough Municipal Authority  D&E  W-MA  Mar-13  \$100,000  \$0  Falls Creek Borough Municipal Authority  Construction  S-MA  Nov-13  \$1,863,000  \$0  Falls Creek Borough Municipal Authority  Construction  S-MA  Nov-13  \$1,660,500  \$1,000,000  Falls Creek Borough Municipal Authority  Construction  W-MA  Nov-13  \$1,940,000  \$0  \$750,000  Knox Township Municipal Authority  Construction  W-MA  Oct-91  \$190,000  \$190,000  Reynoldsville Borough Municipal Authority  D&E  W-MA  Nov-92  \$2,436,400  \$0		Construction				\$0
Corsica Borough Corsica Borough Construction Construction Construction S-M Nov-97 S636,800 S632,800 Falls Creek Borough Municipal Authority D&E S-MA Mar-98 S2,038,237 S286,123 Falls Creek Borough Municipal Authority D&E S-MA Mar-13 S95,650 S0 Falls Creek Borough Municipal Authority D&E W-MA Mar-13 S100,000 S0 Falls Creek Borough Municipal Authority Construction S-MA Nov-13 S1,863,000 S0 Falls Creek Borough Municipal Authority Construction W-MA Nov-13 S1,660,500 S1,000,000 Falls Creek Borough Municipal Authority Construction S-MA Jul-13 S1,940,000 S0 Jefferson County Conservation District Construction NPS-MA Jul-13 S0 S750,000 Knox Township Municipal Authority Construction W-MA Oct-91 S190,000 S190,000 Reynoldsville Borough Municipal Authority D&E W-MA Jul-90 S91,319 S0 Reynoldsville Borough Municipal Authority Construction W-MA Nov-92 S2,436,400 S0		Construction		Sep-90		\$0
Construction S-M Nov-97 \$636,800 \$632,800  Falls Creek Borough Municipal Authority D&E S-MA Mar-98 \$2,038,237 \$286,123  Falls Creek Borough Municipal Authority D&E S-MA Mar-13 \$95,650 \$0  Falls Creek Borough Municipal Authority D&E W-MA Mar-13 \$100,000 \$0  Falls Creek Borough Municipal Authority Construction S-MA Nov-13 \$1,863,000 \$0  Falls Creek Borough Municipal Authority Construction W-MA Nov-13 \$1,660,500 \$1,000,000  Falls Creek Borough Municipal Authority Construction S-MA Jul-13 \$1,940,000 \$0  Jefferson County Conservation District Construction NPS-MA Jul-13 \$0 \$750,000  Knox Township Municipal Authority Construction W-MA Oct-91 \$190,000 \$190,000  Reynoldsville Borough Municipal Authority D&E W-MA Jul-90 \$91,319 \$0  Reynoldsville Borough Municipal Authority Construction W-MA Nov-92 \$2,436,400 \$0	Brookville Municipal Authority	Construction	W-MA	Jul-13	\$10,855,000	\$0
Falls Creek Borough Municipal Authority  Falls Creek Borough Municipal Authority  D&E  S-MA  Mar-98  \$2,038,237  \$286,123  Falls Creek Borough Municipal Authority  D&E  W-MA  Mar-13  \$100,000  \$0  Falls Creek Borough Municipal Authority  Construction  Falls Creek Borough Municipal Authority  Construction  Falls Creek Borough Municipal Authority  Construction  W-MA  Nov-13  \$1,863,000  \$0  Falls Creek Borough Municipal Authority  Construction  W-MA  Nov-13  \$1,660,500  \$1,000,000  Falls Creek Borough Municipal Authority  Construction  S-MA  Jul-13  \$1,940,000  \$0  \$750,000  Knox Township Municipal Authority  Construction  W-MA  Oct-91  \$190,000  \$190,000  Reynoldsville Borough Municipal Authority  D&E  W-MA  Jul-90  \$91,319  \$0  Reynoldsville Borough Municipal Authority  Construction  W-MA  Nov-92  \$2,436,400  \$0	Corsica Borough	D&E	S-M	Jul-96	\$125,000	\$0
Falls Creek Borough Municipal Authority  D&E  W-MA  War-13  \$95,650  \$0  Falls Creek Borough Municipal Authority  D&E  W-MA  Wov-13  \$1,863,000  \$0  Falls Creek Borough Municipal Authority  Construction  Falls Creek Borough Municipal Authority  Construction  W-MA  Nov-13  \$1,863,000  \$1,000,000  Falls Creek Borough Municipal Authority  Construction  S-MA  Jul-13  \$1,940,000  \$0  \$0  Falls Creek Borough Municipal Authority  Construction  S-MA  Jul-13  \$1,940,000  \$0  \$750,000  Knox Township Municipal Authority  Construction  W-MA  Oct-91  \$190,000  \$190,000  Reynoldsville Borough Municipal Authority  D&E  W-MA  Jul-90  \$91,319  \$0  Reynoldsville Borough Municipal Authority  Construction  W-MA  Nov-92  \$2,436,400  \$0		Construction	S-M	Nov-97	\$636,800	\$632,800
Falls Creek Borough Municipal Authority  Construction  S-MA  Jul-13  \$1,940,000  \$0  \$1,000,000  \$0  Jefferson County Conservation District  Construction  NPS-MA  Jul-13  \$0  \$750,000  Knox Township Municipal Authority  Construction  W-MA  Oct-91  \$190,000  \$190,000  Reynoldsville Borough Municipal Authority  D&E  W-MA  Jul-90  \$91,319  \$0  Reynoldsville Borough Municipal Authority  Construction  W-MA  Nov-92  \$2,436,400  \$0		Construction	S-MA	Mar-98	\$2,038,237	\$286,123
Falls Creek Borough Municipal Authority  Falls Creek Borough Municipal Authority  Construction  W-MA  Nov-13  \$1,863,000  \$1,000,000  Falls Creek Borough Municipal Authority  Construction  S-MA  Jul-13  \$1,940,000  \$0  Jefferson County Conservation District  Construction  NPS-MA  Jul-13  \$0  \$750,000  Knox Township Municipal Authority  Construction  W-MA  Oct-91  \$190,000  \$190,000  Reynoldsville Borough Municipal Authority  D&E  W-MA  Jul-90  \$91,319  \$0  Reynoldsville Borough Municipal Authority  Construction  W-MA  Nov-92  \$2,436,400  \$0	Falls Creek Borough Municipal Authority	D&E	S-MA	Mar-13	\$95,650	\$0
Falls Creek Borough Municipal Authority Construction Falls Creek Borough Municipal Authority Construction S-MA Jul-13 \$1,940,000 \$0  Jefferson County Conservation District Construction NPS-MA Jul-13 \$0 \$750,000  Knox Township Municipal Authority Construction W-MA Oct-91 \$190,000 \$190,000  Reynoldsville Borough Municipal Authority D&E W-MA Jul-90 \$91,319 \$0  Reynoldsville Borough Municipal Authority Construction W-MA Nov-92 \$2,436,400 \$0	Falls Creek Borough Municipal Authority	D&E	W-MA	Mar-13	\$100,000	\$0
Falls Creek Borough Municipal Authority  Jefferson County Conservation District  Knox Township Municipal Authority  Reynoldsville Borough Municipal Authority  Construction  D&E  W-MA  Vul-13  \$1,940,000  \$750,000  \$190,000  \$100,000  \$1	Falls Creek Borough Municipal Authority	Construction	S-MA	Nov-13	\$1,863,000	\$0
Falls Creek Borough Municipal Authority  Jefferson County Conservation District  Knox Township Municipal Authority  Reynoldsville Borough Municipal Authority  Construction  D&E  W-MA  Vul-13  \$1,940,000  \$750,000  \$190,000  \$100,000  \$1		Construction	W-MA	Nov-13		\$1,000,000
Jefferson County Conservation DistrictConstructionNPS-MAJul-13\$0\$750,000Knox Township Municipal AuthorityConstructionW-MAOct-91\$190,000\$190,000Reynoldsville Borough Municipal AuthorityD&EW-MAJul-90\$91,319\$0Reynoldsville Borough Municipal AuthorityConstructionW-MANov-92\$2,436,400\$0						
Knox Township Municipal AuthorityConstructionW-MAOct-91\$190,000\$190,000Reynoldsville Borough Municipal AuthorityD&EW-MAJul-90\$91,319\$0Reynoldsville Borough Municipal AuthorityConstructionW-MANov-92\$2,436,400\$0		Construction				\$750,000
Reynoldsville Borough Municipal AuthorityD&EW-MAJul-90\$91,319\$0Reynoldsville Borough Municipal AuthorityConstructionW-MANov-92\$2,436,400\$0						
Reynoldsville Borough Municipal Authority Construction W-MA Nov-92 \$2,436,400 \$0						
keynolasvine Borougn Municipal Authority Construction F-M Mar-94 \$230,000 \$0	Reynoldsville Borough Municipal Authority	Construction	F-M	Mar-94	\$230,000	\$0

Purpose

Sewer/Water Approved

Loan

Grant

Project

Project	Purpose	Sewer/Water	Approved	Loan	Grant
Reynoldsville Sewage Authority	Construction	S-MA	Mar-13	\$2,200,000	\$0
Rose Township Municipal Authority	Construction	S-MA	Mar-13	\$1,768,660	\$1,060,588
Summerville Borough Municipal Authority	D&E	S-MA	Jul-96	\$175,000	\$0
Summerville Borough Municipal Authority	Construction	S-MA	Mar-98	\$1,499,377	\$286,123
Summerville Borough Municipal Authority	Construction	S-MA	Mar-00	\$1,067,000	\$1,000,000
Sykesville Borough Council	Construction	S-M	Mar-99	\$4,098,364	\$727,671
Winslow Township	Construction	W-M	Jan-13	\$1,675,496	\$759,004
Winslow Township	Construction	S-M	Jul-13	\$2,331,817	\$265,483
Winslow Township	Construction	W-M	Jul-13	\$2,178,691	\$255,809
White Wild Wild Hard	Constituction	** 111	jui 13	\$56,686,138	\$7,213,601
				ψ30,000,130	\$63,899,739
JUNIATA					
Delaware Township	Construction	S-M	Jan-13	\$422,331	\$0
East Waterford Sewer Authority	Construction	S-MA	May-13	\$563,733	\$444,136
Empire Kosher Poultry, Inc.	Construction	S-P	Jul-95	\$1,600,000	\$0
McAlisterville Area Joint Authority	Construction	W-MA	Jan-13	\$593,384	\$0
Mifflintown Municipal Authority	Construction	W-MA	Jul-13	\$7,137,000	\$0
Milford Township	D&E	S-M	Jul-13	\$122,500	\$0
Milford Township	Construction	S-M	Oct-13	\$1,640,146	\$470,854
Richfield Area Joint Authority	Construction	S-MA	Nov-97	\$2,785,832	\$395,668
Twin Boroughs Sanitary Authority	Construction	S-MA	Mar-99	\$476,000	\$595,008
Walker Township Municipal Authority	Construction	S-MA	Aug-89	\$692,745	\$0 \$0
walker lowliship Municipal Authority	Collstruction	2-IVIA	Aug-03	\$16,033,671	\$1,310,658
				\$10,033,071	\$1,310,636
LACKAWANNA					\$17,544,525
	Construction	CMA	Oct 12	¢Ω 72Ε Ω7Ω	¢Ω
Abington Regional Wastewater Authority	Construction	S-MA	Oct-12	\$9,735,970	\$0
Aqua PA	Construction	W-P	Nov-13	\$1,901,700	\$0
Aqua PA	Construction	W-P	Mar-13	\$1,151,300	\$0
Covington Township Sewer Authority	D&E	S-MA	Jul-90	\$351,225	\$0
Covington Township Sewer Authority	Construction	S-MA	Apr-92	\$1,187,500	\$0
Covington Township Sewer Authority	Construction	S-MA	Apr-92	\$5,778,415	\$250,000
Dempsey Uniform and Linen Supply, Inc.	Construction	S-P	Sep-13	\$661,000	\$0
East Benton Packing Company	Construction	S-P	Jul-93	\$153,000	\$0
Fell Township	Construction	S-M	Oct-91	\$2,315,000	\$500,000
Jefferson Township	D&E	S-M	Nov-92	\$350,000	\$0
Jefferson Township Sewer Authority	Construction	S-MA	Jul-96	\$10,650,000	\$0
Jefferson Township Sewer Authority	Construction	S-MA	Jul-13	\$11,000,000	\$0
Lackawanna County	Construction	F-M	Jul-97	\$244,008	\$0
Lackawanna River Basin Sewer Authority	Construction	S-MA	Sep-90	\$3,584,383	\$500,000
Lackawanna River Basin Sewer Authority	Construction	S-MA	Mar-94	\$4,680,000	\$0
Lackawanna River Basin Sewer Authority	Construction	S-MA	Jul-13	\$1,808,288	\$0
Lackawanna River Basin Sewer Authority	Construction	S-MA	Jul-13	\$30,673,263	\$0
Lower Lackawanna Valley Sanitary Authority	Construction	S-MA	Jul-13	\$3,142,940	\$0
Moosic Borough	Construction	S-M	Jul-90	\$1,181,480	\$0
Moscow Water Company	Construction	W-P	Dec-89	\$225,000	\$225,000
Olwen Heights	Construction	W-P	Jun-88	\$225,000	\$0
Olyphant Borough	Construction	S-M	Jul-13	\$2,715,000	\$0
PA Urban & Community Forestry Council	Construction	NPS-PNIO	Jul-13	\$0	\$300,000
Pennsylvania American Water Company	Construction	W-P	Oct-88	\$4,000,000	\$0
Pennsylvania American Water Company	Construction	W-P	Oct-88	\$3,000,000	\$0
Pennsylvania American Water Company	Construction	W-P	Mar-99	\$1,810,000	\$0
Roaring Brook Township Sewer Authority	Construction	S-MA	Jul-92	\$2,677,650	\$0
Roaring Brook Township Sewer Authority	D&E	S-MA	Mar-00	\$350,000	\$0
Scott Township Sewer and Water Authority	D&E	S-MA	Nov-94	\$350,000	\$0
Scranton City Sewer Authority	Construction	S-MA	Nov-00	\$5,314,000	\$0
Scranton City Sewer Authority	Construction	S-MA	Jul-13	\$4,947,000	\$0
Scranton City Sewer Authority	Construction	S-MA	Nov-13	\$2,874,649	\$0
				, ,	

Project	Purpose	Sewer/Water	Approved	Loan	Grant
Scranton City Sewer Authority	Construction	S-MA	Apr-13	\$4,703,000	\$0
Scranton City Sewer Authority Scranton City Sewer Authority	Construction	S-MA	Nov-13	\$17,697,528	\$0
South Abington Sewer Authority	Construction	S-MA	Dec-88	\$370,000	\$0
Spring Brook Township Sewer Authority	Construction	S-MA	Jul-92	\$399,655	\$0
Taylor Borough	Construction	S-MA			
· ·	Construction	W-P	Apr-90	\$263,725	\$0
Thornhurst Country Club Estates	Collstruction	VV-P	Aug-89	\$315,000	\$0
				\$146,730,839	\$1,775,000 \$148,505,839
LANCASTER					\$140,505,055
Akron Borough	Construction	W-M	Jul-13	\$600,000	\$0
Bion PA	Construction	S-P	Jan-13	\$7,754,000	\$0
Christiana Borough Authority	Construction	S-MA	Sep-90	\$1,357,488	\$500,000
Columbia Water Company	Construction	W-P	Sep-90	\$5,198,000	\$00,000
Columbia Water Company	Construction	W-M	Oct-13	\$15,250,000	\$0
Conoy Township	Construction	S-M	Jul-92	\$4,263,000	\$250,000
DMJ Partners, LLC	Construction	S-P	Jan-13	\$2,900,000	\$250,000
East Cocalico Township Authority	Construction	W-MA	Aug-89	\$2,300,000	\$0
East Donegal Township Municipal Authority	Construction	W-MA	Aug-89	\$371,000	\$0
East Donegal Township Municipal Authority	Construction	W-MA	Apr-92	\$267,899	\$0
East Earl Sewer Authority	Construction	S-M	Nov-13	\$2,388,200	\$0
East Hempfield Township	Construction	F-M	Mar-94	\$1,229,000	\$0
East Hempfield Township	Construction	F-M	May-13	\$1,229,000	\$0 \$0
Ephrata Borough Authority	Construction	S-MA			\$0 \$0
Georgetown Area Sewer Authority	D&E	S-MA	Jul-96 Nov-92	\$7,897,800 \$128,000	
					\$0
Georgetown Area Sewer Authority	Construction	S-MA	Mar-94	\$1,157,000	\$250,000
Horst Ventures, LLP	Construction	S-P	Jan-13	\$6,500,000	\$0
Lancaster City	Construction	S-M	Jan-14	\$5,500,000	\$0
Lancaster City	Construction	W-M	Mar-13	\$960,000	\$0
Lancaster City	Construction	S-M	May-13	\$1,558,289	\$0
Lancaster City	Construction	S-M	Jul-13	\$2,000,000	\$0
Lancaster City	Construction	NPS-M	Apr-13	\$7,000,000	\$0
Lancaster County Conservation District	Construction	NPS-MA	Jul-13	\$0	\$157,534
Lancaster County Conservation District	Construction	NPS-MA	Jul-13	\$0	\$657,050
Lancaster County Conservation District	Construction	NPS-MA	Jul-13	\$0	\$212,056
Lancaster County Conservation District	Construction	NPS-MA	Jul-13	\$0	\$176,210
Lancaster County Conservation District	Construction	NPS-MA	Jul-13	\$0	\$573,188
Lancaster County Conservation District	Construction	NPS-MA	Jul-13	\$0	\$163,213
Lancaster County Conservation District	Construction	NPS-MA	Oct-13	\$0	\$518,855
Lancaster County Conservation District	Construction	NPS-MA	Jan-13	\$0	\$579,775
Lancaster County Conservation District	Construction	NPS-MA	Jan-13	\$0	\$176,563
Lancaster County Conservation District	Construction	NPS-MA	Apr-13	\$0	\$1,002,715
Lancaster County Conservation District	Construction	NPS-MA	Apr-13	\$0	\$353,820
Lancaster County Conservation District	Construction	NPS-MA	Apr-13	\$0	\$296,360
Lancaster County Conservation District	Construction	NPS-MA	Apr-13	\$0	\$249,577
Lancaster County Conservation District	Construction	NPS-MA	Jul-13	\$0	\$495,000
Lancaster County Conservation District	Construction	NPS-MA	Jul-12	\$470,542	\$0
Lancaster County Conservation District	Construction	NPS-MA	Jul-12	\$0	\$131,613
Lancaster County Conservation District	Construction	NPS-MA	Jul-12	\$0	\$221,905
Lancaster County Conservation District	Construction	NPS-MA	Oct-12	\$213,590	\$50,304
Lancaster County Conservation District	Construction	NPS-MA	Jul-13	\$291,100	\$0
Lancaster County Conservation District	Construction	NPS-MA	Jul-13	\$213,000	\$0
Lancaster County Conservation District	Construction	NPS-MA	Nov-13	\$0	\$240,594
Lancaster County Conservation District	Construction	NPS-MA	Apr-13	\$0	\$425,397
Lancaster County Conservation District	Construction	NPS-MA	Apr-13	\$0	\$148,802
Leacock Township Sewer Authority	Construction	S-MA	Jan-91	\$1,296,400	\$500,000
Manheim Borough Authority	Construction	W-M	Mar-13	\$100,000	\$0
Manheim Borough Authority	Construction	W-M	Nov-13	\$1,300,000	\$0

D&E

Marietta Gravity Water Company

Jan-91

W-P

\$263,049

\$0

Project	Purpose	Sewer/Water	Approved	Loan	Grant
Marietta Gravity Water Company	Construction	W-P	Mar-94	\$1,027,306	\$0
Marlin Becker	Construction	NPS-PNIO	Apr-14	\$0	\$619,208
Mount Hope Nazarene Retirement Community	Construction	S-PNIO	Apr-14	\$883,659	\$0
New Holland Borough Authority	Construction	W-MA	Apr-91	\$3,166,500	\$0
Paradise Township Sewer Authority	Construction	S-MA	Nov-93	\$758,350	\$0
Salisbury Township	Construction	S-M	Nov-99	\$1,873,897	\$0
Salisbury Township	Construction	S-M	Mar-13	\$1,873,897	\$2,101,200
Samuel K. Glick	Construction	NPS-PNIO	Oct-13	\$1,090,000	\$2,101,200
Terre Hill Borough	Construction	S-M	Dec-88	\$355,000	\$270,188
West Cocalico Township Authority	Construction	W-MA	Jul-13	\$834,820	\$0 \$0
West Donegal Township Authority	Construction	W-MA	Apr-92	\$755,000	\$0 \$0
west Donegar Township Authority	Collstruction	AA-IATA	Ap1-92	\$93,030,689	\$11,321,127
				\$93,030,069	\$11,321,12 <i>1</i> \$104,351,816
LAWRENCE					\$104,331,616
Aqua PA	Construction	W-P	Oct-00	\$1,815,000	\$0
•					
Aqua PA	Construction	W-P	Oct-13	\$1,283,150	\$0
Bessemer Borough	D&E	S-M	Oct-91	\$350,000	\$0
Bessemer Municipal Authority	Construction	S-M	Mar-93	\$6,126,000	\$250,000
Ellport Borough/Lawrence County Sewer Authority	Construction	S-MA	Mar-13	\$3,150,000	\$0
Ellwood City Borough	D&E	S-M	Jul-13	\$970,500	\$0
Ellwood City Borough	Construction	S-M	Sep-13	\$19,029,500	\$0
Lawrence Hickory Municipal Authority	Construction	S-MA	Apr-13	\$4,333,700	\$0
Mahoning Township	D&E	S-M	May-13	\$1,680,000	\$0
Mahoning Township	Construction	S-M	Jul-13	\$8,382,787	\$1,024,713
Mahoning Township	Construction	S-M	Apr-13	\$0	\$7,556,690
Neshannock Township	Construction	S-M	Apr-90	\$157,135	\$0
New Castle Sanitary Authority	Construction	S-MA	Apr-90	\$563,675	\$0
North Beaver Township	Construction	S-M	Jul-90	\$534,600	\$500,000
North Beaver Township Municipal Authority	D&E	S-MA	Jul-99	\$175,000	\$175,000
North Beaver Township Municipal Authority	Construction	S-MA	Mar-13	\$4,290,602	\$1,000,000
Pennsylvania American Water Company	Construction	W-P	Mar-13	\$4,741,000	\$0
Pulaski Township	D&E	S-M	Nov-99	\$350,000	\$0
Pulaski Township Municipal Authority	D&E	S-MA	Jul-13	\$605,917	\$0
Pulaski Township Municipal Authority	Construction	S-MA	Nov-13	\$8,325,303	\$1,000,000
Shenango Township	Construction	W-M	Aug-89	\$942,950	\$0
Shenango Township	Construction	F-M	Nov-94	\$295,418	\$0
South New Castle Borough	Construction	F-M	Nov-13	\$97,091	\$0
Union Sewer & Disposal Authority	Construction	S-MA	Nov-94	\$1,890,000	\$0
Union Sewer & Disposal Authority	Construction	S-MA	Nov-94	\$1,200,000	\$0
Volant Borough	Construction	W-M	Apr-13	\$319,801	\$1,143,524
Wampum Borough	Construction	S-M	Jul-13	\$601,332	\$0
Wayne Township Municipal Authority	Construction	S-MA	Jul-90	\$240,406	\$242,094
Wayne Township Municipal Authority	Construction	S-MA	Nov-13	\$3,429,850	\$0
Wayne Township Municipal Authority	Construction	S-MA	Jan-13	\$5,637,337	\$0
Wilmington Township Sewer Authority	Construction	S-MA	Jul-90	\$499,819	\$499,818
Wilmington Township Sewer Authority  Wilmington Township Sewer Authority	Construction	S-MA	Mar-97	\$26,973	\$26,972
Wilmington Township Sewer Authority  Wilmington Township Sewer Authority	D&E	S-MA	Jul-13	\$113,000	\$131,250
	Construction				
Wilmington Township Sewer Authority	Construction	S-MA	May-13	\$1,854,801	\$930,014
				\$84,012,647	\$14,480,075 \$98,492,722
LEBANON					\$50,452,722
Annville Township	Construction	S-M	Oct-13	\$14,200,000	\$0
-					
CHP Acquisition	Construction	S-P	Nov-13	\$1,000,000	\$0
Cornwall Borough Lebanon County Municipal Auth.	Construction	S-MA	Apr-90	\$4,270,000	\$500,000
Cornwall Borough Lebanon County Municipal Auth.	Construction	S-MA	Jul-93	\$1,798,627	\$0
Farmers Pride, Inc.	Construction	S-P	Apr-90	\$1,205,000	\$0
Farmers Pride, Inc.	Construction	S-P	Mar-99	\$1,300,000	\$0
Fredericksburg Sewer and Water Authority	Construction	W-MA	Apr-91	\$1,873,313	\$250,000

Project	Purpose	Sewer/Water	Approved	Loan	Grant
Fredericksburg Sewer and Water Authority	Construction	W-MA	Mar-97	\$631,042	\$0
Fredericksburg Sewer and Water Authority	Construction	S-MA	Mar-13	\$2,918,558	\$288,628
Fredericksburg Sewer and Water Authority	Construction	S-MA	Apr-13	\$11,000,000	\$200,020
G&H 49ers, Inc. dba Keystone Protein	Construction	S-P	Jan-91	\$1,508,250	\$0
G&H 49ers, Inc. dba Keystone Protein	Construction	S-PIO	Apr-13	\$6,433,176	\$0
Heidelburg Township Municipal Authority	Construction	W-MA	Jul-92	\$230,000	\$0
Lebanon City	Construction	NPS-M	Apr-13	\$0	\$576,450
Lebanon City Authority	Construction	W-MA	Mar-89	\$10,500,000	\$0
North Lebanon Township Municipal Authority	Construction	S-MA	Jul-95	\$2,029,795	\$0
North Lebanon Township Municipal Authority	Construction	S-MA	Jan-13	\$566,018	\$1,645,893
Northern Lebanon County Authority	Construction	S-MA	Jul-13	\$600,023	\$1,015,055
Pennfield Corporation	Construction	S-P	Nov-95	\$469,000	\$0
Pennfield Corporation	Construction	S-P	Mar-96	\$748,350	\$0
South Annville Township Authority	Construction	S-MA	Jul-13	\$3,795,679	\$1,328,066
South Londonderry Township Municipal Authority	Construction	S-MA	Mar-99	\$2,281,250	\$1,520,000
West Cornwall Township Municipal Authority	Construction	S-MA	Apr-92	\$1,010,552	\$250,000
West Lebanon Township	Construction	W-M	Mar-13	\$3,542,000	\$250,000
west Lebunon lownship	Collstruction	A A -1AI	Mul-13	\$73,910,633	\$4,839,037
				\$75,910,055	\$78,749,670
LEHIGH					\$10,149,010
	Comptumention	7A7 3 4	0~4.00	#2 000 000	¢ο
Allentown City	Construction	W-M	Oct-88	\$2,090,000	\$0
Allentown City	Construction	W-M	Nov-13	\$8,612,681	\$0
Allentown City	Construction	W-M	Nov-13	\$672,000	\$0
Aqua PA	Construction	W-PIO	Jul-13	\$1,226,000	\$0
Catasauqua Borough	Construction	W-M	Jun-88	\$425,000	\$0
Catasauqua Borough	Construction	W-M	Mar-13	\$420,000	\$0
Coplay Borough	Construction	F-M	Jul-13	\$120,685	\$0
Coplay Whitehall Sewer Authority	Construction	S-MA	Jan-13	\$9,973,000	\$0
Emmaus Borough	Construction	W-M	Aug-89	\$334,450	\$0
Eugene H. Wolfgang Enterprises, Inc.	Construction	W-PNIO	Jul-13	\$195,000	\$0
Hanover Township	Construction	W-M	Dec-88	\$198,280	\$0
Heidelberg Heights Sewage Company	D&E	S-P	Jan-91	\$57,314	\$0
Lehigh County	Construction	NPS-MA	Jul-13	\$0	\$40,000
Lehigh County Authority	Construction	S-MA	Jul-13	\$2,931,170	\$0
Lehigh County Authority	Construction	W-MA	Nov-13	\$1,784,750	\$0
Lehigh County Authority	Construction	S-MA	Oct-88	\$1,157,400	\$0
Lehigh County Authority	Construction	S-MA	Nov-94	\$647,709	\$0
Lehigh County Authority	Construction	S-MA	Nov-95	\$3,809,593	\$0
Lehigh County Authority	Construction	S-MA	Nov-96	\$2,679,000	\$0
Lehigh County Authority	Construction	W-MA	Mar-13	\$3,300,000	\$0
Lehigh County Authority	Construction	S-MA	Jul-13	\$6,000,000	\$0
Lehigh County Conservation District	Construction	NPS-MA	Jul-13	\$0	\$100,000
Lower Milford Township	Construction	S-M	Oct-13	\$530,304	\$1,308,040
Macungie Borough Authority	Construction	W-MA	Aug-89	\$170,910	\$0
Northampton Borough Municipal Authority	Construction	W-MA	Jul-13	\$1,520,000	\$0
Slatington Borough	Construction	W-M	Dec-89	\$609,627	\$0
Slatington Borough Authority	Construction	S-M	Jul-13	\$2,329,820	\$4,721,780
South Whitehall Township	Construction	W-M	Aug-89	\$1,284,000	\$0
South Whitehall Township Authority	Construction	W-MA	Jul-13	\$481,750	\$0
Upper Saucon Sewer Treatment Authority	Construction	S-MA	Dec-88	\$8,713,484	\$0
Washington Township	Construction	S-M	Nov-97	\$5,787,305	\$0
Whitehall Township Authority	Construction	W-MA	Apr-90	\$431,000	\$0
			-	\$68,492,232	\$6,169,820
				•	\$74,662,052
LUZERNE					-
Aqua PA	Construction	W-P	Dec-88	\$156,000	\$52,000
Aqua PA	Construction	W-P	Oct-91	\$2,245,000	\$250,000
Aqua PA	Construction	W-P	Nov-13	\$321,522	\$250,000
	Colloct action	***	1.57 15	9501,500	ΨΟ

Duniant	Винново	Sewer/Water	Ammuowad	Logn	Cuant
Project Aqua PA	Purpose Construction	W-P	Approved Nov-13	<b>Loan</b> \$333,878	Grant \$0
Aqua PA	Construction	W-P	Nov-13	\$2,611,380	\$0
Aqua PA	Construction	W-P	Mar-13	\$2,311,200	\$0
Aqua PA	Construction	W-P	May-13	\$1,395,800	\$0
Aqua PA	Construction	W-P	Jan-13	\$1,078,000	\$0
Aqua PA	Construction	W-P	Oct-13	\$1,132,200	\$0
Aqua PA	Construction	W-P	Jan-13	\$882,000	\$0
Aqua PA	Construction	W-P	Jan-13	\$14,675,457	\$5,837,346
Bear Creek Village Borough	Construction	F-M	May-13	\$199,000	\$0
Butler Township	Construction	S-M	Mar-13	\$455,000	\$0
Butler Township	Construction	S-M	Nov-13	\$347,000	\$0
Butler Township	Construction	S-M	Jan-13	\$5,500,000	\$0
Butler Township	Construction	S-M	Apr-13	\$406,260	\$0
Butler Township Authority	Construction	S-MA	Jun-88	\$250,000	\$0
Conyngham Borough Authority	Construction	W-MA	Mar-95	\$645,300	\$0
Conyngham Borough Authority	Construction	S-MA	Jul-98	\$448,549	\$0
Conyngham Borough Authority	Construction	W-MA	Apr-13	\$1,268,500	\$0
Conyngham Twp./Luzerne Co. Redevelopment Auth.	D&E	S-M	Aug-89	\$180,000	\$0
Conyngham Twp./Luzerne Co. Redevelopment Auth.	Construction	S-M	Jan-91	\$1,334,800	\$500,000
Courtdale Borough	D&E	S-M	Apr-90	\$160,000	\$0
Courtdale Borough	Construction	S-M	Apr-92	\$1,835,000	\$250,000
Edwardsville Borough	Construction	F-M	Jul-98	\$129,822	\$0
Exeter Borough	Construction	S-M	Dec-89	\$3,647,000	\$500,000
Fairchild Semiconductor Corporation	Construction	S-P	Mar-96	\$1,000,000	\$0
Forty-Fort Borough	Construction	S-M	Mar-96	\$125,150	\$0
Foster Township	Construction	S-M	Jan-13	\$6,790,012	\$0
Foster Township	Construction	S-M	Oct-13	\$7,684,348	\$0
Freeland Borough	Construction	F-M	Jul-98	\$1,364,244	\$0
Freeland Borough	Construction	F-M	Mar-13	\$1,335,285	\$0
Freeland Borough	Construction	F-M	Apr-13	\$651,100	\$0
Freeland Borough Municipal Authority	Construction	W-MA	Jun-88	\$996,610	\$0
Freeland Borough Municipal Authority	Construction	W-MA	Nov-94	\$1,358,221	\$0
Freeland Borough Municipal Authority	Construction	W-MA	Nov-98	\$47,550	\$47,550
Freeland Borough Municipal Authority	Construction	W-MA	Jul-99	\$650,000	\$0
Freeland Borough Municipal Authority	Construction	W-MA	Jul-13	\$1,562,000	\$0
Greater Harleton CAN DO, Inc.	Construction	S-P	Mar-95	\$900,000	\$0
Greater Hazleton CAN DO, Inc. Greater Hazleton CAN DO, Inc.	Construction	W-P S-P	Mar-95	\$1,100,000	\$0 \$0
Greater Hazleton CAN DO, Inc.	Construction Construction	S-P S-P	Nov-98	\$1,000,000	\$0
Greater Hazleton CAN DO, Inc.	Construction	W-P	Nov-00 Mar-13	\$1,772,500	\$0 \$0
Greater Hazleton CAN DO, Inc.	Construction	S-P	Jul-13	\$1,717,000 \$459,669	\$0 \$0
Greater Hazleton CAN DO, Inc.	Construction	S-P	Mar-13	\$2,943,140	\$3,256,860
Greater Hazleton CAN DO, Inc.	Construction	W-P	May-13	\$427,900	\$3,230,800
Greater Hazleton Joint Sewer Authority	Construction	S-MA	Mar-13	\$284,820	\$315,180
Greater Hazleton Joint Sewer Authority	Construction	S-MA	Apr-13	\$33,600,000	\$0,180
Hanover Township	Construction	S-M	Oct-13	\$1,200,000	\$0
Hazle Township	Construction	F-M	Jul-13	\$1,274,040	\$0
Hazle Township Municipal Authority	Construction	S-MA	Apr-13	\$7,976,530	\$0
Hazleton City	Construction	S-M	Sep-90	\$1,298,017	\$0
Hazleton City	Construction	S-M	Oct-91	\$1,530,426	\$0
Hazleton City	Construction	S-M	Nov-94	\$1,445,586	\$0
Hazleton City	Construction	F-M	Oct-13	\$727,137	\$0
Hazleton City Authority	Construction	W-MA	Mar-89	\$650,000	\$0
Hazleton City Authority	D&E	W-MA	Apr-90	\$350,000	\$0
Hazleton City Authority  Hazleton City Authority	Construction	W-MA	Apr-91	\$19,650,000	\$0
Hazleton City Authority	Construction	W-MA	Jul-92	\$19,226,150	\$0
Hazleton City Authority	Construction	W-MA	Nov-96	\$189,700	\$38,400
Hazleton City Authority	Construction	W-MA	Jul-00	\$328,869	\$1,000,000
Hazleton City Authority	Construction	W-MA	Nov-00	\$2,890,000	\$0
JJ				. ,,	4.0

Project	Purpose	Sewer/Water	Approved	Loan	Grant
Hazleton City Authority	Construction	W-MA	Jul-13	\$0	\$2,828,000
Hazleton City Authority	Construction	W-MA	Apr-13	\$0	\$12,508,600
Hazleton City Authority	Construction	W-MA	Jul-12	\$5,917,075	\$0
Hazleton City Authority	Construction	W-MA	Oct-12	\$0	\$6,501,292
Jackson Township General Municipal Authority	Construction	S-MA	Jun-88	\$600,000	\$0
Jackson Township General Municipal Authority	Construction	S-MA	Jul-13	\$500,000	\$0
Laflin Borough	Construction	S-M	Mar-89	\$196,655	\$0
Laflin Borough	Construction	F-M	Nov-94	\$153,790	\$0
Lake Township	Construction	NPS-M	Jul-13	\$0	\$131,044
Little Washington Wastewater Company	Construction	S-P	Jul-93	\$3,441,000	\$250,000
Lower Lackawanna Valley Sanitary Authority	Construction	S-MA	Mar-93	\$2,003,150	\$0
Lower Lackawanna Valley Sanitary Authority	Construction	S-MA	Jul-94	\$222,500	\$0
Lower Lackawanna Valley Sanitary Authority	Construction	S-MA	Jul-13	\$985,501	\$0
Luzerne Conservation District	Construction	NPS-PNIO	Jul-13	\$0	\$185,000
Luzerne County Redevelopment Authority	Construction	S-MA	Jul-13	\$794,650	\$0
Milnesville Water Association	Construction	W-MA	Apr-90	\$10,000	\$0
Mountaintop Area Joint Sanitary Authority	Construction	S-MA	Mar-13	\$2,472,238	\$2,735,762
National Utilities, Inc.	Construction	W-P	Mar-89	\$225,000	\$225,000
Nescopeck Borough Authority	D&E	S-MA	Jul-95	\$257,314	\$0
Nescopeck Borough Authority	Construction	S-MA	Mar-00	\$2,365,587	\$1,000,000
Penn Lake Park Borough	Construction	S-M	May-13	\$2,021,700	\$0
Pennsylvania American Water Company	Construction	W-P	Apr-90	\$2,590,900	\$0
Pittston City	Construction	S-M	Apr-13	\$9,200,000	\$0
Pittston Township Sewer Authority	Construction	S-MA	Jul-92	\$242,500	\$0
Pittston Township Sewer Authority	Construction	S-MA	Mar-00	\$119,600	\$0
Plains Township Sewer Authority	Construction	S-MA	Jun-88	\$2,350,000	\$0
Plymouth Township	D&E	S-M	Mar-13	\$331,000	\$0
Salem Township	Construction	S-M	Oct-13	\$9,315,522	\$0
Shavertown Water Company Chickehings Parengh Conitons Course Authority	Construction	W-P	Oct-88	\$197,599	\$50,000
Shickshinny Borough Sanitary Sewer Authority	Construction	S-MA	Nov-95	\$661,333	\$0
Shickshinny Borough Sanitary Sewer Authority Sugar Notch Borough	Construction Construction	S-MA S-M	Nov-13	\$170,200 \$550,882	\$0
Sugarloaf Township	Construction	S-M	Aug-89 Aug-89	\$264,197	\$500,000 \$264,197
Warrior Run Borough	Construction	S-M	Aug-89	\$1,302,623	\$500,000
West Pittston Borough	Construction	F-M	Mar-00	\$1,502,025	\$300,000
West Pittston Borough	Construction	S-M	Oct-12	\$1,650,000	\$0
West Wyoming Borough	D&E	S-M	Aug-89	\$450,000	\$0
West Wyoming Borough	Construction	S-M	Jul-90	\$6,907,607	\$500,000
West Wyoming Borough	Construction	NPS-M	Nov-13	\$0,561,661	\$216,609
White Haven Borough	Construction	F-M	Jul-99	\$125,000	\$0
White Haven Municipal Authority	D&E	S-MA	Dec-89	\$196,000	\$0
White Haven Municipal Authority	D&E	W-MA	Dec-89	\$35,000	\$0
Wilbar Realty, Inc.	Construction	W-P	Apr-91	\$1,131,549	\$250,000
Wright Township	Construction	F-M	Nov-97	\$249,560	\$0
Wyoming Valley Sanitary Authority	Construction	S-MA	Nov-00	\$1,475,000	\$0
Wyoming Valley Sanitary Authority	Construction	S-MA	Mar-13	\$730,000	\$0
Wyoming Valley Sanitary Authority	Construction	S-MA	Mar-13	\$2,163,373	\$2,393,975
Yatesville Borough	D&E	S-M	Jul-90	\$22,718	\$0
Yatesville Borough	Construction	S-M	Apr-92	\$70,424	\$93,143
Yatesville Borough	Construction	F-M	Jul-13	\$600,000	\$0
				\$235,920,019	\$43,179,958
					\$279,099,977
LYCOMING					
Brady Township	Construction	S-M	Jul-13	\$1,124,236	\$702,064
Brady Township	Construction	S-M	Nov-13	\$414,000	\$0
DuBoistown Borough	Construction	S-M	Jul-13	\$2,679,000	\$0
Hughesville Borough	Construction	W-M	Nov-94	\$535,000	\$0
Hughesville Borough Authority	Construction	W-MA	Jan-13	\$1,680,000	\$0

Project	Purpose	Sewer/Water	Approved	Loan	Grant
Hughesville-Wolf Township Joint Municipal Authority	Construction	S-MA	Nov-92	\$2,882,705	\$0
Hughesville-Wolf Township Joint Municipal Authority	Construction	S-MA	Nov-92	\$2,470,000	\$0
Jersey Shore Borough	Construction	S-M	Mar-13	\$1,743,740	\$2,206,260
Jersey Shore Joint Water Authority	Construction	W-MA	Apr-91	\$79,786	\$2,200,200
Limestone Township Municipal Water Authority	Construction	W-MA	Nov-97	\$501,650	\$0
Loyalsock Township	Construction	S-M	Jul-92	\$959,493	\$0
Loyalsock Township	Construction	S-M	Oct-13	\$3,061,161	\$7,938,839
Loyalsock Township	Construction	S-M	Jan-13	\$3,979,230	\$1,297,069
Lycoming County Water and Sewer Authority	Construction	S-MA	Jul-98	\$644,629	\$1,257,009
Lycoming County Water and Sewer Authority	Construction	S-MA	Mar-13	\$1,335,500	\$175,000
Montgomery Water and Sewer Authority	Construction	W-MA	Apr-91	\$261,430	\$0
Montgomery Water and Sewer Authority	Construction	W-MA	Apr-13	\$1,260,000	\$0
Muncy Borough Municipal Authority	Construction	S-MA	Nov-95	\$1,582,400	\$0
Muncy Creek Township Sewer Authority	Construction	S-MA	Jul-13	\$2,235,158	\$0
Nippenose Township	Construction	S-MA	Jul-13	\$3,826,634	\$457,523
Old Lycoming Township Authority	Construction	S-MA	Mar-98	\$1,698,784	\$0
Old Lycoming Township Authority  Old Lycoming Township Authority	Construction	S-MA	Mar-98	\$1,080,000	\$0
Old Lycoming Township Authority  Old Lycoming Township Authority	Construction	S-MA	Jul-00	\$839,000	\$0 \$0
Picture Rocks Borough	Construction	F-M	Jul-99	\$120,000	\$0 \$0
Porter Township South Williamsport Borough	Construction	S-M	Apr-90	\$80,000	\$0
	Construction	S-M	Jul-13	\$5,968,428	\$1,567,572
Tiadaghton Valley Municipal Authority	Construction	S-MA	Jul-12	\$14,146,008	\$3,717,312
Waterville Water Association	Construction	W-P	Apr-91	\$63,908	\$0
West Branch Regional Authority	Construction	S-MA	Oct-13	\$3,924,600	\$0
West Branch Regional Authority	Construction	S-MA	Jan-13	\$22,969,626	\$5,491,723
Williamsport Municipal Water Authority	Construction	W-MA	Dec-89	\$20,000,000	\$0
Williamsport Sanitary Authority	Construction	S-MA	Jul-13	\$4,471,000	\$0
Williamsport Sanitary Authority	Construction	S-MA	Nov-13	\$30,000,000	\$0
Williamsport Sanitary Authority	Construction	S-MA	Jun-88	\$7,617,920	\$0
Williamsport Sanitary Authority	Construction	S-MA	Nov-99	\$6,167,000	\$0
Williamsport Sanitary Authority	Construction	S-MA	Apr-13	\$10,500,000	\$0
				\$162,902,026	\$23,553,362
					\$186,455,388
McKEAN					
Aiken Water Company	Construction	W-P	Jul-90	\$46,663	\$46,663
Borough of Smethport Authority	Construction	S-MA	Apr-14	\$805,000	\$0
Bradford City	Construction	F-M	Nov-98	\$2,200,235	\$0
Bradford Sanitation Authority	Construction	S-MA	Apr-13	\$15,598,357	\$3,146,643
Bradford Sanitation Authority	Construction	S-MA	Mar-13	\$189,880	\$210,120
Bradford Township Sewer Authority	Construction	S-MA	Apr-90	\$202,500	\$0
Foster Township	Construction	S-M	Jan-14	\$4,808,300	\$0
Foster Township	Construction	S-M	Jul-13	\$916,500	\$0
Hamilton Township	Construction	S-M	Aug-89	\$481,950	\$216,950
Hamlin Township	D&E	S-M	Oct-91	\$115,790	\$24,210
Hamlin Township	Construction	S-M	Jul-12	\$2,424,173	\$2,383,827
Hazel Hurst Water Company	Construction	W-P	Jul-95	\$360,998	\$150,125
Hazel Hurst Water Company	Construction	W-P	Nov-13	\$0	\$300,000
Kane Borough Authority	Construction	S-MA	Apr-92	\$5,000,000	\$0
Lafayette Township Sewer Authority	Construction	S-MA	Mar-89	\$1,523,000	\$0
Lewis Run Borough	Construction	W-M	Oct-88	\$350,000	\$0
Lewis Run Borough	Construction	W-M	Nov-94	\$350,000	\$0
Lewis Run Borough	Construction	W-M	Jul-97	\$194,744	\$147,391
Norwich Township	Construction	S-M	Oct-13	\$4,256,078	\$341,707
Norwich Township	Construction	S-M	Jul-13	\$2,030,634	\$1,010,504
Otto Township	D&E	S-M	Mar-94	\$350,000	\$0
Shonts Mobile Home Court	Construction	S-P	Nov-13	\$45,000	\$0
Smethport Borough Authority	Construction	W-M	Dec-89	\$500,000	\$0
Smethport Borough Authority	Construction	S-MA	Mar-95	\$712,000	\$0
officer port borough riacifority	Constituction	0 14171	11141 )	φ112,000	ΨΟ

Project	Purpose	Sewer/Water		Loan	Grant
Smethport Borough Authority	D&E	S-MA	Mar-96	\$172,000	\$0
Smethport Borough Authority	Construction	S-MA	Jul-99	\$3,245,000	\$0
				\$46,878,802	\$7,978,140
1 KIND CHIN					\$54,856,942
MERCER	2	TITE	4 00	#4 DEE 000	#0F0 000
Aqua PA	Construction	W-P	Apr-90	\$1,255,000	\$250,000
Aqua PA	Construction	W-P	Mar-94	\$604,500	\$0
Aqua PA	Construction	W-PIO	Jul-13	\$1,506,569	\$0
Buhl Community Water Company	Construction	W-P	Jul-98	\$530,825	\$0
Farrell City	D&E	S-M	Apr-91	\$60,330	\$0
Farrell City	Construction	S-M	Oct-91	\$794,345	\$0
Farrell City	Construction	S-M	Nov-93	\$94,600	\$0
Farrell City	Construction	S-M	Nov-97	\$2,100,000	\$0
Farrell City	Construction	S-M	Jul-13	\$735,000	\$0
Greenville Borough Municipal Authority	Construction	W-MA	Dec-88	\$1,500,000	\$0
Greenville Borough Municipal Authority	Construction	W-MA	Jul-13	\$1,073,700	\$0
Greenville Borough Municipal Authority	Construction	W-MA	Nov-13	\$4,501,000	\$0
Greenville Sanitary Authority	Construction	S-M	Jul-92	\$3,699,605	\$0
Grove City Borough	Construction	S-M	Sep-90	\$523,866	\$0
Grove City Borough	Construction	S-M	Apr-13	\$4,500,000	\$0
Grove City Borough	Construction	W-M	Apr-13	\$1,267,000	\$0
Hermitage Municipal Authority	Construction	S-M	Sep-90	\$436,739	\$0
Hermitage Municipal Authority	Construction	S-M	Mar-93	\$1,321,950	\$0
Hermitage Municipal Authority	Construction	S-M	Mar-13	\$13,788,203	\$0
Jackson Center Borough	Construction	S-M	Sep-90	\$60,640	\$30,070
Jamestown Municipal Authority	Construction	S-M	Nov-93	\$973,665	\$250,000
Jamestown Municipal Authority	Construction	W-M	Mar-13	\$2,690,976	\$1,000,000
John Koller & Son, Inc.	Construction	S-P	Apr-91	\$201,100	\$0
Living Word Christian Center	Construction	S-P	Jul-13	\$67,415	\$0
Mercer Borough	Construction	S-M	Mar-99	\$258,315	\$0
Mercer Water Company	Construction	W-P	Jun-88	\$870,000	\$0
Mercer Water Company	Construction	W-P	Jul-90	\$250,875	\$0
Reynolds Disposal Company	Construction	S-P	Apr-90	\$350,000	\$0
Reynolds Disposal Company	Construction	S-P	Mar-13	\$1,600,000	\$0
Rustic Acres Mobile Home Park	Construction	W-P	Jul-90	\$35,254	\$0
Sandy Lake Borough	Construction	W-M	Jan-13	\$712,260	\$0
Sandy Lake Borough	Construction	W-M	Oct-88	\$330,500	\$0
Sandy Lake Township	Construction	S-M	Apr-13	\$361,629	\$138,371
Sharon Tube Company	Construction	S-P	Nov-92	\$2,074,178	\$0
Sharon, City of	D&E	S-M	Aug-89	\$848,100	\$0
Sharon, City of	Construction	S-M	Apr-90	\$2,031,722	\$0
Sharon, City of	Construction	S-M	Apr-91	\$9,797,395	\$0
Sharon, City of	Construction	F-M	Jul-00	\$291,000	\$0
Sharon, City of	Construction	S-M	Jul-00	\$1,127,401	\$0
Sharon, City of	Construction	S-M	Jan-13	\$15,000,000	\$0
Sharpsville Borough	Construction	W-M	Jul-13	\$4,054,599	\$484,156
Shenango Township Municipal Authority	Construction	S-MA	Aug-89	\$12,009,000	\$500,000
Shenango Township Municipal Authority	D&E	S-MA	Oct-13	\$1,275,000	\$0
Stoneboro Borough	Construction	S-M	Apr-13	\$694,300	\$0
-			_	\$98,258,556	\$2,652,597
					\$100,911,153
MIFFLIN					
Brown Township Municipal Authority	Construction	S-MA	Jun-88	\$359,800	\$0
Burnham Borough	Construction	F-M	Jul-95	\$247,000	\$0
Burnham Borough Authority	Construction	S-MA	Jul-12	\$8,679,268	\$1,492,732
Derry Township Sanitary Sewer Authority	Construction	S-MA	Jan-13	\$4,605,672	\$0
Derry Township Sanitary Sewer Authority	Construction	S-MA	Nov-98	\$420,000	\$0
Granville Township	Construction	S-M	Oct-00	\$500,000	\$0
•					

Droject	Durmoco	CorverliMator	Approved	Logn	Cuant
Project Granville Township Municipal Authority	Purpose Construction	Sewer/Water S-MA	Approved Oct-91	<b>Loan</b> \$185,074	Grant \$185,073
Juniata Terrace Borough	Construction	S-MA	Mar-00	\$176,308	\$176,308
Lewistown Borough	Construction	S-M	Apr-13	\$8,730,500	\$8,730,500
Lewistown Borough Municipal Authority	Construction	W-MA	Nov-97	\$7,875,000	\$0,750,500
Newton-Wayne Joint Municipal Authority	D&E	S-MA	Sep-13	\$402,555	\$255,445
Newton-Wayne Joint Municipal Authority  Newton-Wayne Joint Municipal Authority	Construction	S-MA	Jul-13	\$8,370,053	\$1,121,967
Newton-Wayne Joint Municipal Authority  Newton-Wayne Joint Municipal Authority	Construction	S-MA	Jan-13	\$6,165,466	\$3,326,554
Oliver Township	Construction	S-MA	Oct-13	\$535,171	\$1,824,329
Union Township Municipal Authority	Construction	W-MA	Sep-90	\$203,363	\$1,824,329
Union Township Municipal Authority	Construction	W-MA	Nov-92	\$2,015,000	\$0
Union Township Municipal Authority	Construction	S-MA	Mar-96	\$489,781	\$0
omon township municipal Authority	Collsti uction	3-10111	Mul-90	\$49,960,011	\$17,112,908
				\$15,500,011	\$67,072,919
MONROE					<b>40.,0.2,51</b>
Aqua PA	Construction	W-P	May-13	\$1,253,000	\$0
Aqua PA	Construction	W-PIO	Oct-13	\$2,045,000	\$0
Aqua PA	Construction	W-PIO	Oct-13	\$3,856,510	\$0
Brodhead Creek Regional Authority	Construction	W-MA	Oct-91	\$10,170,000	\$0
Brodhead Creek Regional Authority	Construction	W-MA	Mar-98	\$1,531,175	\$0
Brodhead Creek Regional Authority	Construction	W-MA	Jul-13	\$3,568,017	\$0
Brodhead Creek Regional Authority	Construction	W-MA	Nov-13	\$5,995,000	\$0
Brodhead Creek Regional Authority	Construction	S-MA	Jul-13	\$10,000,000	\$0
Coolbaugh Township	Construction	S-M	Nov-94	\$10,414,800	\$0
Coolbaugh Township	Construction	S-M	Nov-94	\$585,200	\$0
Coolbaugh Township	Construction	S-M	Jan-13	\$1,831,383	\$415,406
Danville Municipal Authority	Construction	S-MA	Apr-14	\$7,809,000	\$0
Delaware Water Gap Borough	Construction	W-M	Mar-97	\$738,000	\$0
Delaware Water Gap Borough	Construction	W-M	Jul-13	\$180,000	\$0
East Stroudsburg Borough	Construction	W-M	Oct-13	\$943,000	\$0
East Stroudsburg Borough	Construction	S-M	Dec-88	\$5,519,600	\$0
East Stroudsburg Borough	Construction	W-M	Apr-13	\$1,214,000	\$0
Hector and Angela Marrero	Construction	S-P	Jul-90	\$367,650	\$0
Hector and Angela Marrero	Construction	W-P	Sep-90	\$140,192	\$0
Le Chateau Mont De Ville Residents Association	Construction	S-P	Jul-13	\$120,000	\$0
Manwalamink Water Company	Construction	W-P	Oct-88	\$200,000	\$0
Mount Pocono Municipal Authority	D&E	S-MA	Sep-90	\$133,732	\$0
Mount Pocono Municipal Authority	Construction	S-MA	Apr-91	\$2,020,600	\$500,000
Mountain Top East Property Owners Association	Construction	W-P	Nov-94	\$423,519	\$0
Mushroom Farms Property Owners Association	Construction	W-P	Oct-88	\$60,000	\$0
Pennsylvania American Water Company	Construction	W-P	Jun-88	\$463,000	\$0
Pennsylvania American Water Company	Construction	W-P	Sep-90	\$263,441	\$0
Pennsylvania American Water Company	Construction	W-P	Nov-96	\$8,863,441	\$0
Pennsylvania American Water Company	Construction	S-P	Jul-99	\$4,187,500	\$0
Pleasant View Lake Property Owners Association	Construction	W-P	Mar-89	\$44,000	\$0
Pocono Township	D&E	S-M	Oct-91	\$350,000	\$0
Pocono Township	Construction	S-M	Mar-13	\$0	\$11,700,000
Pocono Township	Construction	S-M	Nov-13	\$8,300,000	\$0
Robinwood Village Recreation & Maint. Fund, Inc.	Construction	W-P	Sep-13	\$270,300	\$0
Stillwater Sewer Corporation	Construction	S-P	Nov-00	\$1,343,000	\$0
Stroud Township	Construction	S-M	Oct-88	\$8,300,000	\$0
Stroudsburg Borough	Construction	S-M	Jun-88	\$1,162,800	\$0
Tobyhanna Township Municipal Sewer Authority	Construction	S-M	Mar-96	\$7,824,805	\$243,650
				\$112,491,665	\$12,859,056
					\$125,350,721
MONTGOMERY					
Aqua PA	Construction	W-P	Jul-13	\$883,025	\$0
Audubon Water Company	Construction	W-P	Mar-95	\$86,500	\$0
East Greenville Borough	Construction	W-M	Dec-88	\$200,000	\$0

Project	Purpose	Sewer/Water	Approved	Loan	Grant
East Greenville Borough	Construction	W-M	Nov-13	\$5,232,700	\$0
Hatfield Borough	Construction	S-M	Dec-88	\$1,277,176	\$472,824
Lower Moreland Township Authority	Construction	S-MA	Jun-88	\$2,164,930	\$172,024
Lower Perkiomen Valley Regional Sewer Authority	Construction	S-MA	Sep-13	\$25,000,000	\$0
Lower Pottsgrove Township Authority	Construction	S-MA	May-13	\$1,300,000	\$0
Molly's Run Country Kennels	Construction	S-P	Mar-13	\$189,650	\$0
Montgomery County Redevelopment Authority	Construction	S-MA	Jul-13	\$1,900,000	\$0
Norristown Municipal Waste Authority	Construction	S-MA	Apr-13	\$4,962,907	\$0
Pottstown Borough Authority	Construction	S-MA	Mar-95	\$1,957,500	\$0
Schwenksville Borough Authority	Construction	W-M	Jul-13	\$609,117	\$0
Schwenksville Borough Authority	Construction	F-M	May-13	\$80,000	\$0
Souderton Borough	Construction	S-M	Jun-88	\$10,900,000	\$0
Telford Borough Authority	Construction	W-MA	Mar-89	\$300,000	\$0
Towamencin Township	Construction	NPS-M	Jul-13	\$0	\$281,964
Upper Hanover Township Sewer Authority	Construction	S-MA	May-13	\$1,538,191	\$0
Upper Pottsgrove Township	Construction	S-M	Nov-92	\$915,950	\$0
Upper Pottsgrove Township	Construction	S-M	Nov-94	\$259,550	\$0
Upper Pottsgrove Township	Construction	S-M	Nov-94	\$160,450	\$0
Upper Pottsgrove Township	Construction	W-M	Jul-13	\$450,000	\$0
Upper Pottsgrove Township	Construction	S-M	Apr-13	\$5,028,780	\$0
West Conshohocken Municipal Authority	Construction	S-MA	Jul-13	\$604,000	\$0
Whitemarsh Township	Construction	NPS-M	Jul-13	\$004,000	\$618,485
wintemursh lownship	Collisti detion	141 2-141	Jui-15	\$66,000,426	\$1,373,273
				\$00,000,420	\$67,373,699
MONTOUR					ررور, درو <sub>ر</sub> راون
Cooper Township Municipal Authority	Construction	S-MA	Apr-13	\$3,850,000	\$0
Danville Municipal Authority	Construction	S-MA	Mar-13	\$5,850,000	\$12,119,000
DeLong Green Acres Personal Care Home	Construction	W-PNIO	Jul-13	\$50,000	\$12,119,000
Montour County Conservation District	Construction	NPS-MA	Apr-13	\$50,000	\$495,000
Valley Township Municipal Authority	Construction	S-MA	Apr-90	\$305,000	\$495,000
Valley Township Municipal Authority	Construction	S-MA	Nov-13	\$1,820,193	\$0 \$0
valley lownship mainerpar nathority	Collisti detion	3-101/1	1101-13	\$6,025,193	\$12,614,000
				ψ0,023,133	\$18,639,193
NORTHAMPTON					. , ,
Bangor Borough Authority	Construction	S-MA	Aug-89	\$8,285,200	\$0
Bangor Borough Authority	Construction	S-MA	Jul-13	\$678,500	\$0
Bath Borough Authority	Construction	W-MA	Nov-92	\$273,800	\$0
Bethlehem Authority	Construction	W-MA	Aug-89	\$1,150,000	\$0
Bethlehem Authority	Construction	W-MA	Jul-97	\$20,000,000	\$0
Bethlehem City	Construction	S-M	Jul-13	\$9,429,730	\$0
Bethlehem City	Construction	S-M	Jan-14	\$9,487,000	\$0
East Allen Municipal Authority	Construction	W-MA	Apr-13	\$3,739,936	\$0
East Allen Township Municipal Authority	Construction	W-MA	Nov-96	\$527,000	\$0
East Allen Township Municipal Authority	Construction	W-MA	Oct-13	\$2,300,628	\$0
East Bangor Municipal Authority	Construction	S-MA	Apr-92	\$1,335,579	\$250,000
East Bangor Municipal Authority	Construction	W-MA	Nov-95	\$500,000	\$0
Easton Suburban Water Authority	Construction	W-MA	Mar-89	\$525,000	\$0
Easton Suburban Water Authority	Construction	W-MA	Mar-98	\$1,395,000	\$0
Easton Suburban Water Authority	Construction	W-MA	Jul-13	\$7,546,000	\$0
Easton Suburban Water Authority	Construction	W-MA	Jul-13	\$10,000,000	\$0 \$0
Easton Suburban Water Authority	Construction	W-MA	Jan-13	\$3,186,000	\$0
Easton Suburban Water Authority	Construction	W-MA	Mar-13	\$5,270,000	\$0 \$0
Foulk Warehousing, Inc.	Construction	S-P	Oct-13	\$3,126,141	\$0
Lehigh Township Municipal Authority	Construction	S-MA	Nov-95	\$6,000,000	\$0 \$0
Lehigh Township Municipal Authority	Construction	S-MA	Nov-95	\$1,056,500	\$0
Lehigh Township Municipal Authority	Construction	W-MA	Jul-99	\$250,000	\$0
Lehigh Township Municipal Authority	Construction	W-MA	Nov-13	\$483,000	\$0 \$0
Lower Saucon Township	Construction	S-M	Jun-88	\$4,877,000	\$0 \$0
rower address townstilb	Construction	2-1/1	Juii-00	\$ <del>1</del> ,077,000	\$0

Project	Purpose	Sewer/Water	Approved	Loan	Grant
Nazareth Borough Municipal Authority	Construction	S-MA	Dec-89	\$790,000	\$0
Northampton Borough Municipal Authority	Construction	S-M	Jun-88	\$6,000,000	\$0
Northampton Borough Municipal Authority	Construction	W-MA	Nov-13	\$890,000	\$0
Portland Borough	D&E	S-M	Nov-13	\$270,200	\$0
Portland Borough	Construction	S-M	Sep-13	\$4,385,555	\$1,120,857
Portland Borough	Construction	S-M	Jul-13	\$8,118,435	\$728,211
Portland Borough Authority	Construction	W-MA	Jul-95	\$685,000	\$0
SDC Bethlehem Property	Construction	S-P	May-13	\$7,500,000	\$0
Stockertown Borough	Construction	S-M	Nov-92	\$756,000	\$0
Tatamy Borough Sewer Authority	Construction	S-MA	Apr-92	\$680,000	\$0
Tatamy Borough Sewer Authority	Construction	S-MA	Apr-92	\$2,200,000	\$250,000
Tishuk, Arlene (Riverby Corp./Riversedge MHP)	Construction	W-P	Nov-13	\$101,500	\$0
Walnutport Authority	Construction	W-MA	Dec-89	\$414,075	\$0
Wind Gap Municipal Authority	Construction	S-MA	Dec-88	\$2,950,000	\$0
•				\$137,162,779	\$2,349,068
					\$139,511,847
NORTHUMBERLAND					
Aqua PA	Construction	W-P	Mar-00	\$651,125	\$0
Aqua PA	Construction	W-P	Mar-13	\$671,700	\$0
Aqua PA	Construction	W-P	Nov-13	\$1,054,868	\$0
Aqua PA	Construction	W-P	Oct-13	\$1,708,100	\$0
Aqua PA	Construction	W-P	Oct-13	\$2,260,000	\$0
Astro Village Mobile Home Park	Construction	S-P	Apr-90	\$120,139	\$0
Coal Township	Construction	W-M	Sep-90	\$100,500	\$100,500
Delaware Township Municipal Authority	Construction	S-MA	Jul-93	\$774,400	\$0
Delaware Township Municipal Authority	Construction	S-MA	Jul-13	\$8,461,975	\$2,338,025
Furmano Foods–Waste to Energy	Construction	S-PIO	Oct-13	\$9,000,000	\$0
Kulpmont Marion Heights Joint Municipal Authority	Construction	S-MA	May-13	\$3,000,000	\$0
Lewis Township	Construction	S-M	Jul-13	\$2,731,352	\$2,311,903
Lower Mahanoy Township Municipal Authority	Construction	W-MA	Apr-91	\$186,500	\$186,500
Lower Mahanoy Township Municipal Authority	Construction	S-MA	Mar-13	\$1,452,100	\$0
Milton Regional Sewer Authority	Construction	S-MA	Mar-13	\$578,940	\$0
Milton Regional Sewer Authority	Construction	S-MA	Nov-13	\$1,480,435	\$1,651,780
Milton Regional Sewer Authority	Construction	S-MA	Nov-13	\$8,170,836	\$0
Mount Carmel Municipal Authority	Construction	F-MA	Jul-95	\$668,169	\$0
Mount Carmel Municipal Authority	Construction	S-MA	Mar-96	\$235,000	\$0
Mount Carmel Municipal Authority	Construction	S-MA	Mar-13	\$2,268,011	\$2,509,766
Mount Carmel Municipal Authority	Construction	S-MA	Apr-13	\$4,731,043	\$0
Mount Carmel Municipal Authority	Construction	S-MA	Apr-13	\$2,875,017	\$18,811,256
Mount Carmel Municipal Authority	Construction	S-MA	Oct-13	\$1,508,726	\$0
Mount Carmel Municipal Authority	Construction	F-MA	Jul-13	\$0	\$1,398,111
Northumberland Borough	Construction	S-M	Oct-88	\$605,494	\$0
Northumberland Borough	Construction	F-M	Nov-13	\$1,113,715	\$0
Point Township Sewer Authority	Construction	S-MA	Jan-14	\$1,055,202	\$7,478,480
Ralpho Township Municipal Authority	Construction	W-MA	Apr-90	\$490,000	\$0
Ralpho Township Municipal Authority	Construction	S-MA	Mar-93	\$1,976,199	\$0
Ralpho Township Municipal Authority	Construction	S-MA	Jul-13	\$1,988,000	\$0
Shamokin Township	D&E	S-M	Mar-93	\$30,800	\$0
Shamokin-Coal Township Joint Sewer Authority	Construction	S-MA	Jul-13	\$7,760,000	\$12,240,000
Sunbury City Municipal Authority	Construction	S-MA	Jul-00	\$15,000,000	\$0
Sunbury City Municipal Authority	Construction	S-MA	Jul-13	\$8,000,000	\$0
Sunbury City Municipal Authority	Construction	W-MA	Jul-13	\$3,324,114	\$0
Sunbury City Municipal Authority	Construction	S-MA	Mar-13	\$1,893,195	\$0
Sunnyside/Overlook Municipal Authority	Construction	S-MA	Mar-00	\$1,099,561	\$875,039
The Municipal Authority of the City of Sunbury	Construction	W-MA	Apr-13	\$3,085,000	\$675,059
Turbotville Borough Municipal Authority	Construction	W-MA	Mar-00	\$2,068,450	\$0
Zerbe Township	Construction	S-M	Apr-13	\$2,008,450	\$1,158,311
Let be 10 Wilding	Constituction	0 141	11p1 15	\$107,113,325	\$51,059,671

\$107,113,325 \$51,059,671 \$158,172,996

PERSY	Project	Purpose	Sewer/Water	Approved	Loan	Grant
Bloomfield Borough Water Authority	·		<u> </u>			
Bloomfield Borough Water Authority	Blain Borough	Construction	W-M	Mar-13	\$474,000	\$0
Duncamon Borough Municipal Authority			W-MA	Sep-90		
Bowe Township Municipal Authority   DRE   S-MA   Construction   S-P   Mar-13   S1,192,000   S0		Construction	S-MA			\$343,000
Exprosite Area Council, Boy Scouts of America   Construction   S-P   Mor-13   \$1,192,000   \$780,000   \$780,000   \$10	Duncannon Borough Municipal Authority	Construction	S-MA		\$572,000	\$0
Liverpool Municipal Authority	Howe Township Municipal Authority	D&E	S-MA	Oct-13	\$460,000	\$0
Liverpol Municipal Authority	Keystone Area Council, Boy Scouts of America	Construction	S-P	Mar-13	\$1,192,000	\$0
Marysville Brorough	Liverpool Municipal Authority	Construction	S-MA	Jul-00	\$780,000	\$780,000
Marysville Borough   Construction   S-M   Mar-96   \$4,800,000   \$0   Millerstown Borough   Construction   S-M   Apr-13   \$1,807,500   \$0   Millerstown Municipal Authority   Construction   S-M   Apr-13   \$1,807,500   \$0   New Buffalo Borough   Construction   S-M   Apr-13   \$1,807,500   \$0   New Buffalo Borough   Construction   S-M   Apr-13   \$1,007,500   \$0   New Buffalo Borough   Construction   W-MA   Jul-00   \$570,000   \$0   Newport Borough Water Authority   DeE   W-MA   Jul-13   \$2,000,000   \$0   Newport Borough Water Authority   Construction   W-MA   Jul-13   \$2,004,000   \$1,000   \$0   Newport Borough Water Authority   Construction   S-MA   Jul-13   \$2,004,000   \$1,000   \$0   Newport Borough Water Authority   Construction   S-MA   Jul-13   \$3,000,000   \$0   Newport Borough Water Authority   Construction   S-MA   Jul-13   \$3,000,000   \$0   Newport Borough Water Authority   Construction   S-MA   Jul-13   \$3,000,000   \$0   Newport Borough Water Authority   Construction   S-MA   Jul-13   \$3,000,000   \$0   Newport Borough Water Authority   Construction   S-MA   Jul-13   \$3,000,578   \$9,387,590   \$0   \$32,006,578   \$9,387,590   \$0   \$32,006,578   \$9,387,590   \$0   \$32,006,578   \$9,387,590   \$0   \$32,006,578   \$9,387,590   \$0   \$32,006,578   \$9,387,590   \$0   \$32,006,578   \$9,387,590   \$0   \$32,006,578   \$9,387,590   \$0   \$32,006,578   \$9,387,590   \$0   \$32,006,578   \$9,387,590   \$0   \$32,006,578   \$9,387,590   \$0   \$32,006,578   \$9,387,590   \$0   \$32,006,578   \$9,387,590   \$0   \$32,006,578   \$32,387,590   \$0   \$32,006,578   \$32,387,590   \$0   \$32,006,578   \$32,387,590   \$0   \$32,006,578   \$32,387,590   \$0   \$32,006,578   \$32,387,590   \$32,38		Construction	W-MA	Apr-13	\$969,823	\$0
Millerstown Borough   Construction   W-M   Jul-93   \$316,256   \$0   Millerstown Municipal Authority   Construction   S-MA   Apr-13   \$1,007,500   \$0   \$0   New Buffalo Borough   D&E   S-M   Jul-13   \$109,922   \$0   \$0   New Buffalo Borough   Construction   S-M   Oct-13   \$1,013,458   \$305,584   \$0   \$0   \$0   \$0   \$0   \$0   \$0   \$	Marysville Borough	Construction	S-M	Jan-13	\$4,262,343	\$982,043
Millerstown Municipal Authority   D&E   S-M   Jul-13   \$1,807,500   \$0	Marysville Borough	Construction	S-M	Mar-96	\$4,800,000	\$0
New Buffalo Borough   New Buffalo Borough   Construction   S-M   Oct-13   \$1,013,458   \$306,584	Millerstown Borough	Construction	W-M	Jul-93	\$316,256	\$0
New Buffalo Borough   Construction   S-M   Oct-12   \$52,000   \$0	Millerstown Municipal Authority	Construction	S-MA	Apr-13	\$1,807,500	\$0
Newport Borough Water Authority   D&E   W-MA   Jul-13   S250,000   S0	New Buffalo Borough	D&E	S-M	Jul-13	\$109,922	\$0
Newport Borough Water Authority   DRE   W-MA   Jul-13   \$250,000   \$0	New Buffalo Borough	Construction	S-M	Oct-13	\$1,013,458	\$306,584
Newport Borough Water Authority	Newport Borough Water Authority	Construction	W-MA	Jul-00	\$570,000	\$0
Penn Township Municipal Authority   D&E   S-MA   Jul-13   S380,000   S0	Newport Borough Water Authority	D&E	W-MA	Jul-13	\$250,000	\$0
Penn Township Municipal Authority   D&E   S-MA   Jul-13   \$380,000   \$0   S0   Penn Township Municipal Authority   Construction   S-MA   Jul-13   \$6,023,500   \$50   \$50   \$50   \$50,000   \$50   \$50   \$50,000   \$50   \$50   \$50,000   \$50   \$50,000   \$50   \$50,000   \$50   \$50,000   \$50   \$50,000   \$50   \$50,000   \$50   \$50,000   \$50   \$50,000   \$50   \$50,000   \$50   \$50,000   \$50   \$50   \$50,000   \$50   \$50   \$50,000   \$50	Newport Borough Water Authority	Construction	W-MA	Jul-13	\$436,856	\$7,018,965
Penn Township Municipal Authority		Construction	S-MA	Jan-91	\$2,004,000	\$157,000
PHILADELPHIA	Penn Township Municipal Authority	D&E	S-MA	Jul-13	\$380,000	\$0
PHILADELPHIA   1300 North Second I.P   Construction   S-P   Jan-13   \$7,601,250   \$0   Crandleith Spiritual Center   Construction   NPS-PNIO   Oct-13   \$160,000   \$0   S0   Delaware Valley Regional Planning Commission   Construction   NPS-MA   Oct-12   \$549,761   \$57,918   S7,918   Oct-13   S160,000   \$0   Delaware Valley Regional Planning Commission   Construction   NPS-MA   Oct-12   \$284,516   \$29,974   Delaware Valley Regional Planning Commission   Construction   NPS-MA   Oct-12   \$154,188   \$0   Delaware Valley Regional Planning Commission   Construction   NPS-MA   Oct-12   \$368,846   \$38,858   S0   Delaware Valley Regional Planning Commission   Construction   NPS-MA   Oct-12   \$368,846   \$38,858   S0   Delaware Valley Regional Planning Commission   Construction   NPS-MA   Oct-12   \$368,846   \$38,858   S0   Delaware Valley Regional Planning Commission   Construction   NPS-MA   Oct-12   \$368,846   \$38,858   S0   Delaware Valley Regional Planning Commission   Construction   NPS-MA   Oct-12   \$369,846   \$38,850   Delaware Valley Regional Planning Commission   Construction   NPS-MA   Oct-12   \$369,846   \$38,850   Oct-13   \$50,000   S0   S0   PS-Philadelphia Holdings, LLC   Construction   S-P   Apr-13   \$11,000,000   \$0   S0   PS-Philadelphia Holdings, LLC   Construction   S-P   Sep-13   \$5,000,000   \$0   S0   PA   Ceanways   Construction   NPS-PNIO   Jul-13   \$0   \$174,698   PA   Horticultural Society   Construction   NPS-PNIO   Jul-13   \$0   \$174,698   PA   Philadelphia Authority for Industrial Development   Construction   S-MA   Nov-93   \$397,291   \$0   Philadelphia Authority for Industrial Development   Construction   S-P   Nov-13   \$314,000,000   \$0   Philadelphia City   Construction   W-M   Nov-93   \$314,000,000   \$0   Philadelphia City   Construction   S-M   Oct-13   \$50,000,000   \$0   Philadelphia City   Construction   S-M   Apr-13   \$24,046   \$0   Philadelphia City   Construction   S-M   Apr-13   \$24,046   \$0   Philadelphia City   Construction   NPS-PNIO   Jul-13   \$0   \$2,000,000   \$0   Philadelphia	Penn Township Municipal Authority	Construction	S-MA	Jul-13	\$6,023,500	\$0
PHILADELPHIA					\$32,006,578	\$9,587,592
1300 North Second LP						\$41,594,170
Cranaleith Spiritual Center	PHILADELPHIA					
Cranaleith Spiritual Center	1300 North Second LP	Construction	S-P	Jan-13	\$7,601,250	\$0
Delaware Valley Regional Planning Commission   Construction   NPS-MA   Oct-12   \$549,761   \$57,918   Delaware Valley Regional Planning Commission   Construction   NPS-MA   Oct-12   \$284,516   \$29,974   Sp. 200,000   Sp. 200,	Cranaleith Spiritual Center	Construction	NPS-PNIO		\$160,000	\$0
Delaware Valley Regional Planning Commission   Construction   NPS-MA   Oct-12   \$284,516   \$29,974     Delaware Valley Regional Planning Commission   Construction   NPS-MA   Oct-12   \$154,188   \$0     Delaware Valley Regional Planning Commission   Construction   NPS-MA   Oct-12   \$368,846   \$38,858     Delaware Valley Regional Planning Commission   Construction   NPS-MA   Oct-12   \$368,846   \$38,858     Delaware Valley Regional Planning Commission   Construction   NPS-MA   Oct-12   \$322,367     Delaware Valley Regional Planning Commission   Construction   NPS-MA   Oct-12   \$322,367     Delaware Valley Regional Planning Commission   Construction   NPS-MA   Apr-13   \$0   \$407,704     Essington Avenue Partners, LLP   Construction   S-P   Apr-13   \$11,000,000   \$0     First Philadelphia Idlings, LLC   Construction   S-P   Oct-13   \$5,500,000   \$0     New Century Petroleum   Construction   S-P   Sep-13   \$5,090,000   \$0     PA Cleanways   Construction   NPS-PNIO   Jul-13   \$0   \$174,698     PA Horticultural Society   Construction   NPS-PNIO   Jul-13   \$0   \$1,838,500     Philadelphia Authority for Industrial Development   Construction   F-MA   Nov-93   \$397,291   \$0     Philadelphia Authority for Industrial Development   Construction   S-P   Nov-13   \$140,246   \$0     Philadelphia City   Construction   W-P   Nov-13   \$314,2246   \$0     Philadelphia City   Construction   W-P   Nov-13   \$314,725   \$0     Philadelphia City   Construction   W-M   Mar-98   \$6,700,000   \$0     Philadelphia City   Construction   F-M   Apr-13   \$30,000,000   \$0     Philadelphia City   Construction   S-M   Apr-13   \$4,286,603   \$0     Philadelphia City   Construction   S-M   Apr-13   \$4,286,603   \$0     Philadelphia City   Construction   NPS-M   Jul-13   \$0   \$2,2354,019     Schuylkill Center for Environmental Education   Construction   NPS-NIO   Jul-13   \$0   \$2,2354,019     Schuylkill Center for Environmental Education   Construction   W-P   Mar-13   \$2,249,960   \$0     Aqua PA   Construction   W-P   Mar-13   \$2,249,960   \$0		Construction	NPS-MA	Oct-12	\$549,761	\$57,918
Delaware Valley Regional Planning Commission   Construction   NPS-MA   Oct-12   \$154,188   \$0   Delaware Valley Regional Planning Commission   Construction   NPS-MA   Oct-12   \$236,846   \$38,858   Delaware Valley Regional Planning Commission   Construction   NPS-MA   Oct-12   \$212,310   \$22,367   Delaware Valley Regional Planning Commission   Construction   NPS-MA   Apr-13   \$0   \$407,704   Essington Avenue Partners, LLP   Construction   S-P   Apr-13   \$11,000,000   \$0   New Century Petroleum   Construction   S-P   Oct-13   \$5,500,000   \$0   New Century Petroleum   Construction   NPS-PNIO   Jul-13   \$0   \$174,698   PA   Horticultural Society   Construction   NPS-PNIO   Jul-13   \$0   \$1,838,500   Philadelphia Authority for Industrial Development   Construction   NPS-PNIO   Jul-13   \$0   \$1,838,500   Philadelphia Authority for Industrial Development   Construction   S-P   Nov-93   \$1,661,548   \$0   Philadelphia Authority for Industrial Development   Construction   S-P   Nov-13   \$1,42,246   \$0   Philadelphia Authority for Industrial Development   Construction   S-P   Nov-13   \$1,435,288   \$0   Philadelphia City   Construction   W-P   Nov-13   \$14,275   \$0   Philadelphia City   Construction   W-P   Nov-13   \$314,725   \$0   Philadelphia City   Construction   S-M   Apr-13   \$30,000,000   \$0   Philadelphia City   Construction   S-M   Apr-13   \$6,000,000   \$0   Philadelphia City   Construction   S-M   Apr-13   \$6,000,000   \$0   Philadelphia City   Construction   S-M   Apr-13   \$42,886,030   \$0   Philadelphia City   Construction   W-M   Apr-13   \$42,886,030   \$0   Philadelphia City   Construction   NPS-M   Jul-13   \$0   \$2,234,019   \$2,274,474,493   PIKE   Aqua PA   Construction   W-P   Mar-13   \$2,20,000   \$493,000   Aqua PA   Construction   W-P   Mar-13   \$2,249,960   \$0   \$0   Philadelphia City   Construction   W-P   Mar-13   \$2,249,960   \$0   \$0   Philadelphia City   Construction   W-P   Mar-13   \$2,249,960   \$0   Philadelphia City   Construction   W-P   Mar-13   \$2,249,960   \$0   Philadelphia City   Construction		Construction	NPS-MA	Oct-12		
Delaware Valley Regional Planning Commission Delaware Valley Regional Planning Commission Construction Delaware Valley Regional Planning Commission Construction Essington Avenue Partners, LLP Construction S-P Apr-13 S0 S407,704 Essington Avenue Partners, LLP Construction S-P Apr-13 S11,000,000 S0 New Century Petroleum Construction PA Cleanways Construction PA Cleanways Construction Philadelphia Authority for Industrial Development Philadelphia Authority for Industrial Development Construction Philadelphia City Construction W-P Nov-13 S14,725 S0 Philadelphia City Construction W-M Mar-98 S6,700,000 S0 Philadelphia City Construction S-M Apr-13 S0 S14,725 S0 Philadelphia City Construction S-M Apr-13 S0,000,000 S0 S282,483,455 S4,944,038 S287,427,493 PIKE  Aqua PA Construction W-P Mar-13 S0,000,000 S0 S493,000 S0 S493,000 S0 S493,000 S0 S493,000	Delaware Valley Regional Planning Commission	Construction	NPS-MA	Oct-12	\$154,188	\$0
Delaware Valley Regional Planning Commission   Construction   NPS-MA   Apr-13   \$0   \$407,704		Construction	NPS-MA	Oct-12		\$38,858
Essington Avenue Partners, LLP First Philadelphia Holdings, LLC Construction S-P Oct-13 S5,500,000 S0 New Century Petroleum Construction PA Cleanways Construction PA Cleanways Construction Philadelphia Authority for Industrial Development Construction P-P Nov-13 S140,246 S0 Philadelphia Authority for Industrial Development Philadelphia City Construction W-P Nov-13 S140,246 S0 Philadelphia City Construction W-P Mar-98 S6,700,000 S0 Philadelphia City Construction W-M Mar-98 S6,700,000 S0 Philadelphia City Construction P-M Apr-13 S30,000,000 S0 Philadelphia City Construction P-M Apr-13 S30,000,000 S0 Philadelphia City Construction W-M Apr-13 S42,886,030 S0 Philadelphia City Construction W-M Apr-13 S42,886,030 S0 Philadelphia City Construction NPS-M Jul-13 S0 S282,483,455 S44,944,038 S287,427,493 PIKE  Aqua PA Construction W-P Mar-13 S600,000 S493,000 Aqua PA Construction W-P Mar-13 S600,000 S493,000 Aqua PA Construction W-P Mar-13 S600,000 S493,000	Delaware Valley Regional Planning Commission	Construction	NPS-MA	Oct-12	\$212,310	\$22,367
First Philadelphia Holdings, LLC  New Century Petroleum  Construction  PA Cleanways  Construction  PA Horticultural Society  Philadelphia Authority for Industrial Development  Philadelphia City  Construction  Philadelphia City  Construction  Philadelphia City  Construction  P-M  Mar-98  Sc,700,000  So  Philadelphia City  Construction  P-M  Apr-13  S30,000,000  So  Philadelphia City  Construction  P-M  Apr-13  S42,886,030  So  Philadelphia City  Construction  Philadelphia City  Construction  P-M  Apr-13  S42,886,030  So  Philadelphia City  Construction  Philadelphia City  Construction  NPS-M  Jul-13  S0  S22,483,455  S49,440,38  S287,427,493  PIKE  Aqua PA  Construction  W-P  Mar-13  S600,000  S493,000  Aqua PA  Construction  W-P  Mar-13  S600,000  S493,000  S493,000  Aqua PA  Construction  W-P  Mar-13  S2,201,840  S0  S493,000  S0  S493,000  S0  S493,000  S0  S493,000  S0  S493,000  S0  S0  S0  S0  S0  S0  S0  S0  S0	Delaware Valley Regional Planning Commission	Construction	NPS-MA	Apr-13	\$0	\$407,704
New Century Petroleum PA Cleanways PA Cleanways PA Horticultural Society Philadelphia Authority for Industrial Development Construction Philadelphia Authority for Industrial Development Philadelphia Authority for Industrial Development Philadelphia Authority for Industrial Development Construction Philadelphia Authority for Industrial Development Philadelphia Authority for Industrial Development Construction Philadelphia Authority for Industrial Development Philadelphia City Construction Philadelphia City Philadelphia City Construction Philadelphia City P	Essington Avenue Partners, LLP	Construction	S-P	Apr-13	\$11,000,000	\$0
PA Cleanways PA Horticultural Society PA Horticultural Society Philadelphia Authority for Industrial Development Philadelphia City Philadelphia City Construction Philadelphia City Philadelphia City Construction Philadelphia City Construction Philadelphia City Philad	First Philadelphia Holdings, LLC	Construction	S-P	Oct-13	\$5,500,000	\$0
PA Horticultural Society Philadelphia Authority for Industrial Development Philadelphia City Philadelphia City Construction Philadelphia City Philadelphia City Construction Philadelphia City Sea, 284, 3455 Sea, 349, 340, 380 Sea, 343, 475 Sea, 340, 340, 380 Sea, 340, 340, 340 Sea, 340, 340 Sea, 340, 340 Sea,	New Century Petroleum	Construction	S-P	Sep-13	\$5,090,000	\$0
Philadelphia Authority for Industrial Development Construction Philadelphia Authority for Industrial Development Philadelphia City Philadelphia City Construction Philadelphia City Philadelphia City Construction Philadelphia City Construction Philadelphia City Sea, 2354,030 So Sea, 2354,019 Sea, 243,455 Sea, 340,030 Sea,	PA Cleanways	Construction	NPS-PNIO	Jul-13	\$0	\$174,698
Philadelphia Authority for Industrial Development Philadelphia City Construction Philadelphia City Cons	PA Horticultural Society	Construction	NPS-PNIO	Jul-13	\$0	\$1,838,500
Philadelphia Authority for Industrial Development Philadelphia City Philadelphia C	Philadelphia Authority for Industrial Development	Construction	F-MA	Nov-93	\$1,661,548	\$0
Philadelphia Authority for Industrial Development         Construction         S-P         Nov-13         \$1,435,288         \$0           Philadelphia Authority for Industrial Development         Construction         W-P         Nov-13         \$314,725         \$0           Philadelphia City         Construction         W-M         Jan-91         \$20,000,000         \$0           Philadelphia City         Construction         S-M         Oct-13         \$6,000,000         \$0           Philadelphia City         Construction         F-M         Apr-13         \$30,000,000         \$0           Philadelphia City         Construction         S-M         Apr-13         \$42,759,263         \$0           Philadelphia City         Construction         W-M         Apr-13         \$57,268,193         \$0           Philadelphia City         Construction         W-M         Apr-13         \$42,886,030         \$0           Philadelphia City         Construction         W-M         Apr-13         \$42,886,030         \$0           Philadelphia City         Construction         NPS-M         Jul-13         \$0         \$2,354,019           Schuylkill Center for Environmental Education         Construction         NPS-PNIO         Jul-13         \$0         \$287,427,493	Philadelphia Authority for Industrial Development	Construction	S-MA	Nov-93	\$397,291	\$0
Philadelphia Authority for Industrial Development         Construction         W-P         Nov-13         \$314,725         \$0           Philadelphia City         Construction         W-M         Jan-91         \$20,000,000         \$0           Philadelphia City         Construction         W-M         Mar-98         \$6,700,000         \$0           Philadelphia City         Construction         S-M         Oct-13         \$6,000,000         \$0           Philadelphia City         Construction         F-M         Apr-13         \$30,000,000         \$0           Philadelphia City         Construction         S-M         Apr-13         \$84,759,263         \$0           Philadelphia City         Construction         W-M         Apr-13         \$57,268,193         \$0           Philadelphia City         Construction         W-M         Apr-13         \$42,886,030         \$0           Philadelphia City         Construction         NPS-M         Jul-13         \$0         \$2,354,019           Schuylkill Center for Environmental Education         Construction         NPS-PNIO         Jul-13         \$0         \$20,000           PIKE           Aqua PA         Construction         W-P         Mar-13         \$2,201,840         \$0		Construction	W-MA	Nov-93	\$140,246	\$0
Philadelphia City         Construction         W-M         Jan-91         \$20,000,000         \$0           Philadelphia City         Construction         W-M         Mar-98         \$6,700,000         \$0           Philadelphia City         Construction         S-M         Oct-13         \$6,000,000         \$0           Philadelphia City         Construction         F-M         Apr-13         \$30,000,000         \$0           Philadelphia City         Construction         W-M         Apr-13         \$84,759,263         \$0           Philadelphia City         Construction         W-M         Apr-13         \$57,268,193         \$0           Philadelphia City         Construction         W-M         Apr-13         \$42,886,030         \$0           Philadelphia City         Construction         NPS-M         Jul-13         \$0         \$2,354,019           Schuylkill Center for Environmental Education         Construction         NPS-PNIO         Jul-13         \$0         \$20,000           \$282,483,455         \$4,944,038         \$282,483,455         \$4,944,038         \$282,483,455         \$4,944,038           PIKE         Aqua PA         Construction         W-P         Mar-13         \$2,201,840         \$0           Aqua PA <td></td> <td>Construction</td> <td>S-P</td> <td>Nov-13</td> <td>\$1,435,288</td> <td>\$0</td>		Construction	S-P	Nov-13	\$1,435,288	\$0
Philadelphia City         Construction         W-M         Mar-98         \$6,700,000         \$0           Philadelphia City         Construction         S-M         Oct-13         \$6,000,000         \$0           Philadelphia City         Construction         F-M         Apr-13         \$30,000,000         \$0           Philadelphia City         Construction         S-M         Apr-13         \$84,759,263         \$0           Philadelphia City         Construction         W-M         Apr-13         \$57,268,193         \$0           Philadelphia City         Construction         W-M         Apr-13         \$42,886,030         \$0           Philadelphia City         Construction         NPS-M         Jul-13         \$0         \$2,354,019           Schuylkill Center for Environmental Education         Construction         NPS-PNIO         Jul-13         \$0         \$20,000           PIKE         Aqua PA         Construction         W-P         Mar-13         \$2,201,840         \$0           Aqua PA         Construction         W-P         Jul-13         \$600,000         \$493,000           Aqua PA         Construction         W-P         Mar-13         \$2,249,960         \$0	Philadelphia Authority for Industrial Development	Construction	W-P	Nov-13	\$314,725	\$0
Philadelphia City         Construction         S-M         Oct-13         \$6,000,000         \$0           Philadelphia City         Construction         F-M         Apr-13         \$30,000,000         \$0           Philadelphia City         Construction         S-M         Apr-13         \$84,759,263         \$0           Philadelphia City         Construction         W-M         Apr-13         \$57,268,193         \$0           Philadelphia City         Construction         W-M         Apr-13         \$42,886,030         \$0           Philadelphia City         Construction         NPS-M         Jul-13         \$0         \$2,354,019           Schuylkill Center for Environmental Education         Construction         NPS-PNIO         Jul-13         \$0         \$20,000           *282,483,455         \$4,944,038         \$287,427,493           PIKE         Aqua PA         Construction         W-P         Mar-13         \$2,201,840         \$0           Aqua PA         Construction         W-P         Jul-13         \$600,000         \$493,000           Aqua PA         Construction         W-P         Mar-13         \$2,249,960         \$0	1 0	Construction	W-M		\$20,000,000	\$0
Philadelphia City         Construction         F-M         Apr-13         \$30,000,000         \$0           Philadelphia City         Construction         S-M         Apr-13         \$84,759,263         \$0           Philadelphia City         Construction         W-M         Apr-13         \$57,268,193         \$0           Philadelphia City         Construction         W-M         Apr-13         \$42,886,030         \$0           Philadelphia City         Construction         NPS-M         Jul-13         \$0         \$2,354,019           Schuylkill Center for Environmental Education         Construction         NPS-PNIO         Jul-13         \$0         \$20,000           PIKE         Aqua PA         Construction         W-P         Mar-13         \$2,201,840         \$0           Aqua PA         Construction         W-P         Jul-13         \$600,000         \$493,000           Aqua PA         Construction         W-P         Mar-13         \$2,249,960         \$0		Construction	W-M	Mar-98	\$6,700,000	\$0
Philadelphia City         Construction         S-M         Apr-13         \$84,759,263         \$0           Philadelphia City         Construction         W-M         Apr-13         \$57,268,193         \$0           Philadelphia City         Construction         W-M         Apr-13         \$42,886,030         \$0           Philadelphia City         Construction         NPS-M         Jul-13         \$0         \$2,354,019           Schuylkill Center for Environmental Education         Construction         NPS-PNIO         Jul-13         \$0         \$20,000           PIKE         Aqua PA         Construction         W-P         Mar-13         \$2,201,840         \$0           Aqua PA         Construction         W-P         Jul-13         \$600,000         \$493,000           Aqua PA         Construction         W-P         Mar-13         \$2,249,960         \$0	± 5	Construction	S-M	Oct-13	\$6,000,000	\$0
Philadelphia City         Construction         W-M         Apr-13         \$57,268,193         \$0           Philadelphia City         Construction         W-M         Apr-13         \$42,886,030         \$0           Philadelphia City         Construction         NPS-M         Jul-13         \$0         \$2,354,019           Schuylkill Center for Environmental Education         Construction         NPS-PNIO         Jul-13         \$0         \$20,000           \$282,483,455         \$4,944,038         \$287,427,493         \$287,427,493         \$287,427,493           PIKE         Aqua PA         Construction         W-P         Mar-13         \$2,201,840         \$0           Aqua PA         Construction         W-P         Jul-13         \$600,000         \$493,000           Aqua PA         Construction         W-P         Mar-13         \$2,249,960         \$0	1 0	Construction	F-M	Apr-13	\$30,000,000	\$0
Philadelphia City         Construction         W-M         Apr-13         \$42,886,030         \$0           Philadelphia City         Construction         NPS-M         Jul-13         \$0         \$2,354,019           Schuylkill Center for Environmental Education         Construction         NPS-PNIO         Jul-13         \$0         \$20,000           PIKE           Aqua PA         Construction         W-P         Mar-13         \$2,201,840         \$0           Aqua PA         Construction         W-P         Jul-13         \$600,000         \$493,000           Aqua PA         Construction         W-P         Mar-13         \$2,249,960         \$0		Construction	S-M	Apr-13	\$84,759,263	\$0
Philadelphia City   Construction   NPS-M   Jul-13   \$0   \$2,354,019						
Schuylkill Center for Environmental Education         Construction         NPS-PNIO         Jul-13         \$0         \$20,000           \$282,483,455         \$4,944,038         \$287,427,493           PIKE           Aqua PA         Construction         W-P         Mar-13         \$2,201,840         \$0           Aqua PA         Construction         W-P         Jul-13         \$600,000         \$493,000           Aqua PA         Construction         W-P         Mar-13         \$2,249,960         \$0					\$42,886,030	
\$282,483,455         \$4,944,038           \$287,427,493           PIKE           Aqua PA         Construction         W-P         Mar-13         \$2,201,840         \$0           Aqua PA         Construction         W-P         Jul-13         \$600,000         \$493,000           Aqua PA         Construction         W-P         Mar-13         \$2,249,960         \$0		Construction			\$0	\$2,354,019
\$287,427,493           PIKE           Aqua PA         Construction         W-P         Mar-13         \$2,201,840         \$0           Aqua PA         Construction         W-P         Jul-13         \$600,000         \$493,000           Aqua PA         Construction         W-P         Mar-13         \$2,249,960         \$0	Schuylkill Center for Environmental Education	Construction	NPS-PNIO	Jul-13	\$0	\$20,000
PIKE         Construction         W-P         Mar-13         \$2,201,840         \$0           Aqua PA         Construction         W-P         Jul-13         \$600,000         \$493,000           Aqua PA         Construction         W-P         Mar-13         \$2,249,960         \$0					\$282,483,455	\$4,944,038
Aqua PA         Construction         W-P         Mar-13         \$2,201,840         \$0           Aqua PA         Construction         W-P         Jul-13         \$600,000         \$493,000           Aqua PA         Construction         W-P         Mar-13         \$2,249,960         \$0						\$287,427,493
Aqua PA         Construction         W-P         Jul-13         \$600,000         \$493,000           Aqua PA         Construction         W-P         Mar-13         \$2,249,960         \$0	PIKE					
Aqua PA         Construction         W-P         Jul-13         \$600,000         \$493,000           Aqua PA         Construction         W-P         Mar-13         \$2,249,960         \$0	Aqua PA	Construction	W-P	Mar-13	\$2,201,840	\$0
Aqua PA Construction W-P Mar-13 \$2,249,960 \$0	-					
	-	Construction	W-P			
	-	Construction	S-P	Apr-91		\$225,000

Perjoic   Perpoic   Perp						
Hemlock Furms Community Association	Project	Purpose	Sewer/Water	Approved	Loan	Grant
Hitching Post Mobile Home Park   Construction   S-P   Jul-90   \$52,285   \$00     Little Washington Wastewater Company   Construction   S-P   Nov-13   \$52,265,700   \$00     Little Washington Wastewater Company   Construction   W-MA   Jul-13   \$1,000,000   \$00     Millord Borough Municipal Authority   Construction   W-MA   Jul-13   \$1,000,000   \$00     Millord Borough Municipal Authority   Construction   W-MA   Jul-13   \$1,000,000   \$00     Millord Borough Municipal Authority   Construction   W-MA   Jul-13   \$2,24,954   \$30     Millord Borough Municipal Authority   Construction   W-MA   Jul-13   \$2,24,954   \$30     Millord Dry Cleaners & Laundromat   Construction   W-MA   Jul-13   \$234,954   \$30     Millord Dry Cleaners & Laundromat   Construction   W-P   Jul-17   \$49,062   \$30     Sowille Rustin Water Company   Construction   W-P   Jul-13   \$30   \$5494,417     Wheatfield Village Homeowners Association   Construction   N-P   Mar-00   \$82,400   \$30     Sowille Rustin Water Company   Construction   N-P   Mar-00   \$82,400   \$30     Sowille Rustin Water Company   Construction   S-M   Nov-00   \$30   \$144,490     Albott Township   Construction   S-M   Nov-00   \$30   \$144,490     Albott Township   Construction   S-M   Jul-13   \$30   \$51,200,251     POTTER   Abbott Township   Construction   S-M   Mar-10   \$30   \$393,730     Austin Borough   Construction   W-M   Jul-88   \$389,013   \$30   \$393,730     Condersport Area Municipal Authority   Construction   W-M   Mar-13   \$0   \$393,730     Condersport Area Municipal Authority   Construction   W-M   May-13   \$7,877,743   \$0     Galeron Broough Authority   Construction   S-M   May-13   \$7,877,743   \$0     Galeron Broough Authority   Construction   S-M   May-13   \$3,400,887   \$77,143     Galeron Broough Authority   Construction   S-M   May-13   \$3,230,000     Galeron Broough Authority   Construction   S-M   May-13   \$3,230,000     Galeron Broough Authority   Construction   S-M   May-13   \$3,230,000     Galeron Broough Authority   Construction   S-M   May-13   \$3,271,944   \$00				_		
Loke Adventure Community Association						
Little Washington Wastewater Compony						
Motamores Borough Municipal Authority   Construction   W-MA   111-98   \$3,400,000   \$5.00	· · · · · · · · · · · · · · · · · · ·					
Milford Borough Municipal Authority   Construction   W-MA   Jul-13   \$234.994   \$0   Milford Borough Municipal Authority   Construction   W-MA   Jul-13   \$224.995   \$0   Milford Dry Cleaners & Loundromat   Construction   S-P   Jul-97   \$49.062   \$0   \$0   Milford Dry Cleaners & Loundromat   Construction   W-P   Jul-19   \$285,000   \$0   \$0   \$0   \$0   \$149.417   \$0   \$494.617   \$0   \$494.617   \$0   \$149.617   \$0   \$0   \$149.617   \$0   \$0   \$149.617   \$0   \$0   \$149.617   \$0   \$0   \$0   \$0   \$0   \$0   \$0   \$						
Milford Brorugh Municipal Authority						
Milford Borough Municipal Authority						
Milford Dry Cleaners & Laundromat   Construction   S-P   Jul-97   S49,062   S.0   Soulible Rustin Water Company   Construction   NPS-M   Jul-13   S.0   S494,417   Wheatfield Village Homeowners Association   Construction   S-P   Mar-01   S82,000   S.0   S494,417   Wheatfield Village Homeowners Association   Construction   S-P   Mar-02   S82,000   S.0   S494,417   S21,600,251   S-0,387,834   S.1,212,417   S21,600,251   S-0,387,834   S.1,212,417   S.1,600,251   S-0,387,834   S.1,212,417   S.1,600,251   S-0,387,834   S.1,200,813   S.0   S.1,200,813   S.1,200,813   S.1,200,813   S.0   S.1,200,813   S.1,200	J 1					
Sourille Rustin Water Company   Construction   N-P   Jul-19   S285,000   S0   S494,417   Wheatfield Village Homeowners Association   Construction   N-P-M   Jul-13   S0   S494,417   S20,387,834   S1,212,417   S21,602,251   POTTER   S20,387,834   S1,212,417   S21,602,251   POTTER   S20,387,834   S1,212,417   S21,602,251   POTTER   S20,387,834   S1,212,417   S21,602,251   POTTER   S20,387,834   S1,212,417   S21,602,511   POTTER   S20,387,834   S1,212,417   S21,602,511   POTTER   S20,387,834   S1,212,417   S21,602,511   POTTER   S20,387,834   S1,212,417   S21,602,511   POTTER   S20,387,834   S1,20,413   Austin Borough   Construction   S-M   Jul-13   S0   S1,200,413   Austin Borough   Construction   W-M   Jul-88   S89,013   S0   S0,397,300   Condersport Area Municipal Authority   Construction   S-M   Mar-00   S6,585,000   S1,000,000   Condersport Area Municipal Authority   Construction   W-M   May-13   S7,877,743   S0   Galeton Borough Authority   Construction   W-M   Jul-88   S23,850   S0   Galeton Borough Authority   Construction   S-M   Jul-13   S0   S2,862,000   Galeton Borough Authority   Construction   W-M   Jul-12   S520,127   S0   Galeton Borough Authority   Construction   W-M   Jul-12   S520,127   S0   Galeton Borough Authority   Construction   S-M   Mor-00   S365,000   S0   Shinglehouse Borough   D&E   S-M   Nov-95   S38,500   S0   Shinglehouse Borough   D&E   S-M   Nov-95   S38,500   S0   S1,500,000   S0   S0   S0   S0   S0   S0   S						
Construction   NPS-M   Jul-13   S0   \$494,417						
Wheatfield Villoge Homeowners Association	2 0	Construction	W-P	Jul-99	\$285,000	
POTTER		Construction	NPS-M	Jul-13		\$494,417
POTTER	Wheatfield Village Homeowners Association	Construction	S-P	Mar-00		\$0
Abbott Township					\$20,387,834	\$1,212,417
Abbott Township						\$21,600,251
Abbott Township	POTTER					
Abbott Township	Abbott Township	Construction	S-M	Nov-00	\$0	\$144,490
Austin Borough	•					
Austin Borough	<u> </u>			U		
Coudersport Area Municipal Authority         Construction         S-MA         Mar-00         \$6,585,000         \$1,000,000           Coudersport Borough Authority         Construction         W-MA         Muy-13         \$7,877,743         \$0           Galeton Borough Authority         Construction         S-MA         Jul-13         \$4,905,857         \$771,143           Galeton Borough Authority         Construction         S-MA         Jul-13         \$0         \$2,862,000           Galeton Borough Authority         Construction         S-MA         Jul-12         \$520,127         \$0           Galeton Borough Authority         Construction         S-MA         Apr-13         \$1,369,000         \$0           Shinglehouse Borough         D&E         S-M         Nov-95         \$38,500         \$0           Shinglehouse Borough         Construction         S-MA         Mar-03         \$365,000         \$365,000           Ulysses Municipal Authority         Construction         S-MA         Mar-00         \$365,000         \$365,000           SCHUYIKIIL         Ashland Area Municipal Authority         Construction         W-MA         Jul-93         \$2,212,944         \$0           Ashland Area Municipal Authority         Construction         W-MA         Jul-13	S C C C C C C C C C C C C C C C C C C C				•	
Coudersport Borough Authority         Construction         W-MA         Muy-13         \$7,877,743         \$0           Galeton Borough Authority         Construction         S-MA         Jul-13         \$4,905,857         \$771,143           Galeton Borough Authority         Construction         S-MA         Jul-13         \$4,905,857         \$771,143           Galeton Borough Authority         Construction         S-MA         Jul-12         \$520,127         \$0           Galeton Borough Authority         Construction         S-MA         Apr-13         \$1,369,000         \$0           Shinglehouse Borough         D&E         S-M         Nov-95         \$38,500         \$0           Shinglehouse Borough         Construction         S-MA         Mar-00         \$365,000         \$365,000           Ulysses Municipal Authority         Construction         S-MA         Mar-00         \$365,000         \$365,000           SCHUYIKILL         Ashland Area Municipal Authority         Construction         W-MA         Jul-93         \$2,212,944         \$0           Ashland Area Municipal Authority         Construction         W-MA         Jul-13         \$646,650         \$0           Ashland Area Municipal Authority         Construction         W-MA         Jul-13	3					
Galeton Borough Authority						
Galeton Borough Authority				-		
Galeton Borough Authority         Construction         S-MA         Jul-12         \$520,127         \$50           Galeton Borough Authority         Construction         W-MA         Jul-12         \$520,127         \$0           Galeton Borough Authority         Construction         S-MA         Apr-13         \$1,369,000         \$0           Shinglehouse Borough         D&E         S-M         Nov-95         \$38,500         \$0           Ulysses Municipal Authority         Construction         S-M         Nov-97         \$267,493         \$152,007           Ulysses Municipal Authority         Construction         S-MA         Mar-00         \$365,000         \$365,000           SCHUYIKIIL         S-MA         Mar-00         \$365,000         \$365,000         \$365,000           SCHUYIKIIL         Ashland Area Municipal Authority         Construction         W-MA         Mar-00         \$115,650         \$0           Ashland Area Municipal Authority         Construction         W-MA         Mar-00         \$115,650         \$0           Auburn Municipal Authority         Construction         W-MA         Jul-13         \$646,650         \$0           Auburn Municipal Authority         Construction         W-MA         Sep-90         \$1,705,000         \$50						
Caleton Borough Authority						
Galeton Borough Authority         Construction D&E         S-MA         Apr-13         \$1,369,000         \$0           Shinglehouse Borough         D&E         S-M         Nov-95         \$38,500         \$0           Ulysses Municipal Authority         Construction         S-MA         Nov-97         \$267,493         \$152,007           Ulysses Municipal Authority         Construction         S-MA         Mar-00         \$365,000         \$365,000           SCHUYLKILL         Saland Area Municipal Authority         Construction         W-MA         Jul-93         \$2,212,944         \$0           Ashland Area Municipal Authority         Construction         W-MA         Mar-00         \$115,650         \$0           Ashland Area Municipal Authority         Construction         W-MA         Jul-13         \$646,650         \$0           Auburn Municipal Authority         Construction         S-MA         Aug-89         \$300,000         \$0           Auburn Municipal Authority         Construction         W-MA         Nov-92         \$250,000         \$0           Auburn Municipal Authority         Construction         W-MA         Jul-13         \$659,700         \$0           Blythe Township Municipal Authority         Construction         W-MA         Apr-91						
Shinglehouse Borough				-		
Shinglehouse Borough	· · · · · · · · · · · · · · · · · · ·					
Ulysses Municipal Authority						
SCHUYLKIIL	o o					
SCHUYLKILL   Ashland Area Municipal Authority   Construction   W-MA   Jul-93   \$2,212,944   \$0   Ashland Area Municipal Authority   Construction   W-MA   Mar-00   \$115,650   \$0   \$0   Ashland Area Municipal Authority   Construction   W-MA   Jul-13   \$646,650   \$0   \$0   Auburn Municipal Authority   D&E   S-MA   Aug-89   \$300,000   \$0   \$0   \$0   \$0   \$0   \$0   \$	orysses municipal Authority	Collstruction	2-IVIA	Mul-00		
SCHUYIKILI         Ashland Area Municipal Authority         Construction         W-MA         Jul-93         \$2,212,944         \$0           Ashland Area Municipal Authority         Construction         W-MA         Mar-00         \$115,650         \$0           Ashland Area Municipal Authority         Construction         W-MA         Jul-13         \$646,650         \$0           Auburn Municipal Authority         D&E         S-MA         Aug-89         \$300,000         \$0           Auburn Municipal Authority         Construction         W-MA         Sep-90         \$1,705,000         \$500,000           Auburn Municipal Authority         Construction         W-MA         Nov-92         \$250,000         \$0           Auburn Municipal Authority         Construction         W-MA         Jul-13         \$255,365         \$0           Auburn Municipal Authority         Construction         W-MA         Jul-13         \$659,700         \$0           Blythe Township Municipal Authority         Construction         W-MA         \$9-90         \$351,925         \$0           Blythe Township Municipal Authority         Construction         W-MA         \$41,91         \$1,925,000         \$0           Blythe Township Municipal Authority         Construction         W-MA         \$1					\$22,740,303	
Ashland Area Municipal Authority	SCALINI NILI					\$50,101,550
Ashland Area Municipal Authority Construction W-MA Jul-13 S646,650 S0 Ashland Area Municipal Authority D&E S-MA Aug-89 S300,000 S0 Auburn Municipal Authority Construction W-MA Jul-13 S646,650 S0 Auburn Municipal Authority Construction S-MA Sep-90 \$1,705,000 \$500,000 Auburn Municipal Authority Construction W-MA Auburn Municipal Authority Construction W-MA Jul-13 S255,365 S0 Auburn Municipal Authority Construction W-MA Jul-13 S659,700 S0 Blythe Township Municipal Authority Construction W-MA Sep-90 S351,925 S0 Blythe Township Municipal Authority Construction W-MA Apr-91 S849,084 S0 Blythe Township Municipal Authority Construction W-MA Mar-94 S1,525,000 S0 Blythe Township Municipal Authority Construction W-MA May-13 S1,091,862 S0 Blythe Township Municipal Authority Construction W-MA Jul-13 S1,091,862 S0 Branch Township Municipal Authority D&E S-MA Mar-98 S350,000 S0 Branch-Cass Regional Sewer Authority Construction S-MA Nov-13 S1,525,729 S762,536 Cass Township Deer Lake Municipal Authority Construction S-MA Oct-91 S2,985,475 S0 Deer Lake Municipal Authority Construction S-MA Mar-13 S1,000 S0 Deer Lake Municipal Authority Construction S-MA Mar-13 S1,000 S0 Delano Township D&E S-M Mar-13 S1,000 S0 Delano Township Construction S-MA Apr-90 S40,000 S0 Delano Township Construction S-MA Apr-13 S1,797,346 S958,553 Eagle Rock Community Association Construction S-MA Jul-13 S940,349 S0		Construction	7A7 7 A A	T1 02	¢2 212 044	¢Ω
Ashland Area Municipal Authority D&E S-MA Aug-89 \$300,000 \$0 Auburn Municipal Authority Construction M-MA Aug-89 \$300,000 \$0 Auburn Municipal Authority Construction M-MA Nov-92 \$250,000 \$50,000 Auburn Municipal Authority Construction M-MA Nov-92 \$250,000 \$50 Auburn Municipal Authority Construction M-MA Aug-89 \$300,000 \$500,000 Auburn Municipal Authority Construction M-MA Nov-92 \$250,000 \$0 Auburn Municipal Authority Construction M-MA Aug-13 Byl-13 \$659,700 \$0 Bythe Township Municipal Authority Construction M-MA Apr-91 S849,084 \$0 Blythe Township Municipal Authority Construction M-MA Apr-91 S849,084 \$0 Blythe Township Municipal Authority Construction M-MA Mar-94 \$1,525,000 \$0 Blythe Township Municipal Authority Construction M-MA May-13 \$1,925,200 \$0 Blythe Township Municipal Authority Construction M-MA Mar-93 Branch Township Municipal Authority D&E S-MA Mar-98 \$350,000 \$0 Branch-Cass Regional Sewer Authority Construction M-MA Dot-13 \$15,925,729 \$762,536 Cass Township D&E S-M Nov-99 \$350,000 \$0 Cressona Borough Authority Construction S-MA Oct-91 \$2,985,475 \$0 Deer Lake Municipal Authority Construction S-MA Apr-90 \$40,000 \$0 Deer Lake Municipal Authority Construction S-MA Apr-90 \$40,000 \$0 Delano Township Delano Township Delano Township Construction S-MA Apr-13 \$13,000 \$0 Delano Township Construction S-MA Apr-13 \$1,971,346 \$958,553 Eagle Rock Community Association Construction S-M Apr-13 \$1,971,346 \$958,553 Eagle Rock Community Association Construction S-M Apr-13 \$0 \$1,905,000 Frackville Area Municipal Authority Construction S-MA Jul-13 \$940,349 \$0						
Auburn Municipal AuthorityD&ES-MAAug-89\$300,000\$0Auburn Municipal AuthorityConstructionS-MASep-90\$1,705,000\$500,000Auburn Municipal AuthorityConstructionW-MANov-92\$250,000\$0Auburn Municipal AuthorityConstructionW-MAJul-13\$255,365\$0Auburn Municipal AuthorityConstructionW-MAJul-13\$659,700\$0Blythe Township Municipal AuthorityConstructionW-MASep-90\$351,925\$0Blythe Township Municipal AuthorityConstructionW-MAApr-91\$849,084\$0Blythe Township Municipal AuthorityConstructionW-MAMar-94\$1,525,000\$0Blythe Township Municipal AuthorityConstructionW-MAMay-13\$1,091,862\$0Blythe Township Municipal AuthorityConstructionW-MAJan-13\$1,825,000\$0Branch Township Municipal AuthorityD&ES-MAMar-98\$350,000\$0Branch-Cass Regional Sewer AuthorityConstructionS-MANov-13\$15,925,729\$762,536Cass TownshipD&ES-MNov-99\$350,000\$0Cressona Borough AuthorityConstructionS-MAApr-90\$40,000\$0Deer Lake Municipal AuthorityConstructionS-MAApr-90\$40,000\$0Deer Lake Municipal AuthorityConstructionS-MAApr-13\$1,30,000\$0Delano TownshipConstruction <t< td=""><td></td><td></td><td></td><td></td><td></td><td></td></t<>						
Auburn Municipal AuthorityConstructionS-MASep-90\$1,705,000\$500,000Auburn Municipal AuthorityConstructionW-MANov-92\$250,000\$0Auburn Municipal AuthorityConstructionW-MAJul-13\$255,365\$0Auburn Municipal AuthorityConstructionW-MAJul-13\$659,700\$0Blythe Township Municipal AuthorityConstructionW-MASep-90\$351,925\$0Blythe Township Municipal AuthorityConstructionW-MAApr-91\$849,084\$0Blythe Township Municipal AuthorityConstructionW-MAMar-94\$1,525,000\$0Blythe Township Municipal AuthorityConstructionW-MAMay-13\$1,91,862\$0Blythe Township Municipal AuthorityConstructionW-MAJan-13\$1,825,000\$0Branch Township Municipal AuthorityD&ES-MAMar-98\$350,000\$0Branch-Cass Regional Sewer AuthorityConstructionS-MANov-13\$15,925,729\$762,536Cass TownshipD&ES-MNov-99\$350,000\$0Cressona Borough AuthorityConstructionS-MAOct-91\$2,985,475\$0Deer Lake Municipal AuthorityConstructionS-MAApr-90\$40,000\$0Deer Lake Municipal AuthorityConstructionS-MAApr-13\$1,262,500\$0Delano TownshipConstructionS-MAApr-13\$1,971,346\$958,553Eagle Rock Community Association </td <td>- •</td> <td></td> <td></td> <td></td> <td></td> <td></td>	- •					
Auburn Municipal AuthorityConstructionW-MANov-92\$250,000\$0Auburn Municipal AuthorityConstructionW-MAJul-13\$255,365\$0Auburn Municipal AuthorityConstructionW-MAJul-13\$659,700\$0Blythe Township Municipal AuthorityConstructionW-MASep-90\$351,925\$0Blythe Township Municipal AuthorityConstructionW-MAApr-91\$849,084\$0Blythe Township Municipal AuthorityConstructionW-MAMar-94\$1,525,000\$0Blythe Township Municipal AuthorityConstructionW-MAMay-13\$1,091,862\$0Blythe Township Municipal AuthorityConstructionW-MAJan-13\$1,825,000\$0Branch Township Municipal AuthorityD&ES-MAMar-98\$350,000\$0Branch-Cass Regional Sewer AuthorityConstructionS-MANov-13\$15,925,729\$762,536Cass TownshipD&ES-MNov-99\$350,000\$0Cressona Borough AuthorityConstructionS-MAOct-91\$2,985,475\$0Deer Lake Municipal AuthorityConstructionS-MAApr-90\$40,000\$0Delano TownshipD&ES-MMar-13\$1,262,500\$0Delano TownshipConstructionS-MApr-13\$1,971,346\$958,553Eagle Rock Community AssociationConstructionS-MApr-13\$1,971,346\$958,553Foster TownshipConstructionS-M				_		
Auburn Municipal AuthorityConstructionW-MAJul-13\$255,365\$0Auburn Municipal AuthorityConstructionW-MAJul-13\$659,700\$0Blythe Township Municipal AuthorityConstructionW-MASep-90\$351,925\$0Blythe Township Municipal AuthorityConstructionW-MAApr-91\$849,084\$0Blythe Township Municipal AuthorityConstructionW-MAMar-94\$1,525,000\$0Blythe Township Municipal AuthorityConstructionW-MAMay-13\$1,091,862\$0Branch Township Municipal AuthorityD&ES-MAMar-98\$350,000\$0Branch-Cass Regional Sewer AuthorityConstructionS-MANov-13\$15,925,729\$762,536Cass TownshipD&ES-MNov-99\$350,000\$0Cressona Borough AuthorityConstructionS-MAOct-91\$2,985,475\$0Deer Lake Municipal AuthorityConstructionS-MAApr-90\$40,000\$0Deer Lake Municipal AuthorityConstructionS-MAMar-13\$1,262,500\$0Delano TownshipD&ES-MMar-13\$130,000\$0Delano TownshipConstructionS-MApr-13\$1,971,346\$958,553Eagle Rock Community AssociationConstructionS-MMar-13\$0\$1,905,000Frackville Area Municipal AuthorityConstructionS-MMar-13\$0\$1,905,000				_		
Auburn Municipal Authority  Construction  Blythe Township Municipal Authority  Construction  Branch Township Municipal Authority  Branch-Cass Regional Sewer Authority  Construction  Branch-Cass Regional Sewer Authority  Construction  Construction  Construction  Construction  Construction  Construction  S-MA  Details  Apr-90  Sudo,000  Su						
Blythe Township Municipal Authority  Blythe Township Municipal Authority  Construction  W-MA  Apr-91  Set 90  S351,925  S0  Blythe Township Municipal Authority  Construction  W-MA  Mar-94  S1,525,000  S0  Blythe Township Municipal Authority  Construction  W-MA  May-13  S1,091,862  S0  Blythe Township Municipal Authority  Construction  W-MA  Jan-13  S1,825,000  S0  Branch Township Municipal Authority  D&E  S-MA  Mar-98  S350,000  S0  Branch-Cass Regional Sewer Authority  Construction  S-MA  Nov-13  S15,925,729  S762,536  Cass Township  D&E  S-M  Nov-99  S350,000  S0  Cressona Borough Authority  Construction  S-MA  Oct-91  S2,985,475  S0  Deer Lake Municipal Authority  Construction  S-MA  Apr-90  \$40,000  \$0  Deer Lake Municipal Authority  Construction  S-MA  Mar-13  \$1,262,500  \$0  Delano Township  D&E  S-M  Mar-13  \$130,000  \$0  Construction  S-M  Apr-13  S1,971,346  S958,553  Eagle Rock Community Association  Construction  S-M  Mar-13  S0  \$1,905,000  Frackville Area Municipal Authority  Construction  S-MA  Jul-13  S940,349  S0	± •					
Blythe Township Municipal Authority  Blythe Township Municipal Authority  Construction  W-MA  Mar-94  \$1,525,000  \$0  Blythe Township Municipal Authority  Construction  W-MA  May-13  \$1,091,862  \$0  Blythe Township Municipal Authority  Construction  W-MA  May-13  \$1,091,862  \$0  Blythe Township Municipal Authority  Construction  Branch Township Municipal Authority  D&E  S-MA  Mar-98  \$350,000  \$0  Branch-Cass Regional Sewer Authority  Construction  S-MA  Nov-13  \$15,925,729  \$762,536  Cass Township  D&E  S-M  Nov-99  \$350,000  \$0  Cressona Borough Authority  Construction  S-MA  Oct-91  \$2,985,475  \$0  Deer Lake Municipal Authority  Construction  S-MA  Apr-90  \$40,000  \$0  Delano Township  D&E  S-M  Mar-13  \$1,262,500  \$0  Delano Township  Construction  S-M  Apr-13  \$1,971,346  \$958,553  Eagle Rock Community Association  Construction  S-M  Mar-13  \$0  \$1,905,000  Frackville Area Municipal Authority  Construction  S-MA  Jul-13  \$940,349  \$0						
Blythe Township Municipal Authority  Blythe Township Municipal Authority  Construction  W-MA  Mar-94  \$1,525,000  \$0  Blythe Township Municipal Authority  Construction  W-MA  May-13  \$1,091,862  \$0  Blythe Township Municipal Authority  Construction  W-MA  Jan-13  \$1,825,000  \$0  Branch Township Municipal Authority  D&E  S-MA  Mar-98  \$350,000  \$0  Branch-Cass Regional Sewer Authority  Construction  S-MA  Nov-13  \$15,925,729  \$762,536  Cass Township  D&E  S-M  Nov-99  \$350,000  \$0  Cressona Borough Authority  Construction  S-MA  Oct-91  \$2,985,475  \$0  Deer Lake Municipal Authority  Construction  S-MA  Apr-90  \$40,000  \$0  Delano Township  D&E  S-M  Mar-13  \$1,262,500  \$0  Delano Township  Delano Township  Construction  S-M  Apr-13  \$130,000  \$0  Delano Township  Construction  S-M  Apr-13  \$1,971,346  \$958,553  Eagle Rock Community Association  Construction  S-M  Mar-13  \$0  \$1,905,000  Frackville Area Municipal Authority  Construction  S-MA  Jul-13  \$940,349  \$0				_		
Blythe Township Municipal Authority  Blythe Township Municipal Authority  Construction  Branch Township Municipal Authority  Branch Township Municipal Authority  D&E  S-MA  Mar-98  S350,000  S0  Branch-Cass Regional Sewer Authority  Construction  S-MA  Nov-13  S1,825,000  S0  Branch-Cass Regional Sewer Authority  Construction  S-MA  Nov-13  S15,925,729  \$762,536  Cass Township  D&E  S-M  Nov-99  \$350,000  \$0  Cressona Borough Authority  Construction  S-MA  Oct-91  \$2,985,475  \$0  Deer Lake Municipal Authority  Construction  S-MA  Apr-90  \$40,000  \$0  Delano Township  D&E  S-M  Mar-13  \$1,262,500  \$0  Delano Township  D&E  S-M  Mar-13  \$130,000  \$0  Delano Township  Construction  S-M  Apr-13  \$1,971,346  \$958,553  Eagle Rock Community Association  Construction  W-P  Jun-88  \$585,750  \$0  Foster Township  Construction  S-M  Mar-13  \$0  \$1,905,000  Frackville Area Municipal Authority  Construction  S-MA  Jul-13  \$940,349  \$0				_		
Blythe Township Municipal Authority  Branch Township Municipal Authority  Branch-Cass Regional Sewer Authority  Construction  Branch-Cass Regional Sewer Authority  Construction  Cass Township  D&E  S-MA  Nov-13  \$15,925,729  \$762,536  Cass Township  D&E  S-M  Nov-99  \$350,000  \$0  Cressona Borough Authority  Construction  S-MA  Oct-91  \$2,985,475  \$0  Deer Lake Municipal Authority  Construction  S-MA  Apr-90  \$40,000  \$0  Dear Lake Municipal Authority  Construction  S-MA  Mar-13  \$1,262,500  \$0  Delano Township  D&E  S-M  Mar-13  \$130,000  \$0  Delano Township  Construction  S-M  Apr-13  \$1,971,346  \$958,553  Eagle Rock Community Association  Construction  S-M  Mar-13  \$0  \$1,905,000  Frackville Area Municipal Authority  Construction  S-MA  Jul-13  \$940,349  \$0						
Branch Township Municipal Authority  Branch-Cass Regional Sewer Authority  Construction  S-MA  Nov-13  \$15,925,729  \$762,536  Cass Township  D&E  S-M  Nov-99  \$350,000  \$0  Cressona Borough Authority  Construction  S-MA  Oct-91  \$2,985,475  \$0  Deer Lake Municipal Authority  Construction  S-MA  Apr-90  \$40,000  \$0  Dear Lake Municipal Authority  Construction  S-MA  Mar-13  \$1,262,500  \$0  Delano Township  D&E  S-M  Mar-13  \$130,000  \$0  Delano Township  Construction  S-M  Apr-13  \$1,971,346  \$958,553  Eagle Rock Community Association  Construction  W-P  Jun-88  \$585,750  \$0  \$1,905,000  Frackville Area Municipal Authority  Construction  S-MA  Jul-13  \$940,349  \$0	· · · · · · · · · · · · · · · · · · ·			_		
Branch-Cass Regional Sewer AuthorityConstructionS-MANov-13\$15,925,729\$762,536Cass TownshipD&ES-MNov-99\$350,000\$0Cressona Borough AuthorityConstructionS-MAOct-91\$2,985,475\$0Deer Lake Municipal AuthorityConstructionS-MAApr-90\$40,000\$0Delano TownshipD&ES-MAMar-13\$1,262,500\$0Delano TownshipD&ES-MMar-13\$130,000\$0Delano TownshipConstructionS-MApr-13\$1,971,346\$958,553Eagle Rock Community AssociationConstructionW-PJun-88\$585,750\$0Foster TownshipConstructionS-MMar-13\$0\$1,905,000Frackville Area Municipal AuthorityConstructionS-MAJul-13\$940,349\$0						
Cass TownshipD&ES-MNov-99\$350,000\$0Cressona Borough AuthorityConstructionS-MAOct-91\$2,985,475\$0Deer Lake Municipal AuthorityConstructionS-MAApr-90\$40,000\$0Dear Lake Municipal AuthorityConstructionS-MAMar-13\$1,262,500\$0Delano TownshipD&ES-MMar-13\$130,000\$0Delano TownshipConstructionS-MApr-13\$1,971,346\$958,553Eagle Rock Community AssociationConstructionW-PJun-88\$585,750\$0Foster TownshipConstructionS-MMar-13\$0\$1,905,000Frackville Area Municipal AuthorityConstructionS-MAJul-13\$940,349\$0						
Cressona Borough AuthorityConstructionS-MAOct-91\$2,985,475\$0Deer Lake Municipal AuthorityConstructionS-MAApr-90\$40,000\$0Dear Lake Municipal AuthorityConstructionS-MAMar-13\$1,262,500\$0Delano TownshipD&ES-MMar-13\$130,000\$0Delano TownshipConstructionS-MApr-13\$1,971,346\$958,553Eagle Rock Community AssociationConstructionW-PJun-88\$585,750\$0Foster TownshipConstructionS-MMar-13\$0\$1,905,000Frackville Area Municipal AuthorityConstructionS-MAJul-13\$940,349\$0	·					
Deer Lake Municipal AuthorityConstructionS-MAApr-90\$40,000\$0Deer Lake Municipal AuthorityConstructionS-MAMar-13\$1,262,500\$0Delano TownshipD&ES-MMar-13\$130,000\$0Delano TownshipConstructionS-MApr-13\$1,971,346\$958,553Eagle Rock Community AssociationConstructionW-PJun-88\$585,750\$0Foster TownshipConstructionS-MMar-13\$0\$1,905,000Frackville Area Municipal AuthorityConstructionS-MAJul-13\$940,349\$0	-					
Deer Lake Municipal AuthorityConstructionS-MAMar-13\$1,262,500\$0Delano TownshipD&ES-MMar-13\$130,000\$0Delano TownshipConstructionS-MApr-13\$1,971,346\$958,553Eagle Rock Community AssociationConstructionW-PJun-88\$585,750\$0Foster TownshipConstructionS-MMar-13\$0\$1,905,000Frackville Area Municipal AuthorityConstructionS-MAJul-13\$940,349\$0						
Delano TownshipD&ES-MMar-13\$130,000\$0Delano TownshipConstructionS-MApr-13\$1,971,346\$958,553Eagle Rock Community AssociationConstructionW-PJun-88\$585,750\$0Foster TownshipConstructionS-MMar-13\$0\$1,905,000Frackville Area Municipal AuthorityConstructionS-MAJul-13\$940,349\$0						
Delano TownshipConstructionS-MApr-13\$1,971,346\$958,553Eagle Rock Community AssociationConstructionW-PJun-88\$585,750\$0Foster TownshipConstructionS-MMar-13\$0\$1,905,000Frackville Area Municipal AuthorityConstructionS-MAJul-13\$940,349\$0		Construction		Mar-13		\$0
Eagle Rock Community AssociationConstructionW-PJun-88\$585,750\$0Foster TownshipConstructionS-MMar-13\$0\$1,905,000Frackville Area Municipal AuthorityConstructionS-MAJul-13\$940,349\$0				Mar-13	\$130,000	\$0
Foster Township Construction S-M Mar-13 \$0 \$1,905,000 Frackville Area Municipal Authority Construction S-MA Jul-13 \$940,349 \$0	<u>-</u>	Construction	S-M	Apr-13	\$1,971,346	\$958,553
Frackville Area Municipal Authority Construction S-MA Jul-13 \$940,349 \$0	Eagle Rock Community Association	Construction	W-P	Jun-88	\$585,750	\$0
Frackville Area Municipal Authority Construction S-MA Jul-13 \$940,349 \$0		Construction	S-M	Mar-13	\$0	\$1,905,000
	Frackville Area Municipal Authority	Construction	S-MA	Jul-13	\$940,349	\$0
		D&E	S-M	Apr-91	\$94,517	\$0

Ducient	Пинтово	Sewer/Water	Approved	Logn	Cuant
Project Frailey Township	Purpose Construction	S-M	Approved Apr-92	<b>Loan</b> \$1,027,928	Grant \$250,000
Greater Pottsville Area Sewer Authority	Construction	S-MA	Nov-94	\$761,775	\$250,000
Greater Pottsville Area Sewer Authority	Construction	S-MA	Mar-98	\$3,810,125	\$0
Greater Pottsville Area Sewer Authority	Construction	S-MA	Jul-99	\$4,107,180	\$0
Greater Pottsville Area Sewer Authority	Construction	S-MA	Mar-13	\$20,000,000	\$0
Greater Pottsville Area Sewer Authority	Construction	S-MA	Jul-13	\$14,838,585	\$0
Hawk Mountain Council, Boy Scouts of America	Construction	S-P	Mar-00	\$1,200,000	\$0
Hegins-Hubley Authority	Construction	W-MA	Apr-91	\$374,901	\$0
Hegins-Hubley Authority	Construction	W-MA	Jul-13	\$3,316,000	\$0
Hegins-Hubley Authority	Construction	W-MA	Jul-13	\$1,188,763	\$0
Hubley Township Authority	Construction	W-MA	Mar-94	\$1,688,830	\$250,000
Lansford-Coaldale Joint Water Authority	Construction	W-MA	Apr-90	\$1,526,466	\$0
Mahanoy City Sewer Authority	Construction	S-MA	Jul-13	\$210,918	\$0
Mahanoy City Sewer Authority	Construction	S-MA	Jul-13	\$3,000,000	\$0
Mahanoy Township Authority	Construction	W-MA	Jul-13	\$833,333	\$0
Mahanoy Township Authority	D&E	W-MA	Dec-89	\$175,000	\$175,000
Mahanoy Township Authority	Construction	W-MA	Jul-90	\$3,020,000	\$75,000
Mahanoy Township Authority	Construction	W-MA	Apr-92	\$2,304,000	\$0
Mahanoy Township Authority	Construction	W-MA	Mar-94	\$6,216,110	\$0
Mahanoy Township Authority	Construction	W-MA	Jan-13	\$5,402,827	\$1,573,873
Mary-D Community Association	Construction	W-P	Jul-90	\$253,700	\$0
Mary-D Community Association	Construction	W-P	Mar-00	\$124,127	\$124,128
McAdoo Borough Sewer Authority	D&E	S-MA	Nov-99	\$350,000	\$0
McAdoo Borough Sewer Authority	Construction	S-MA	Nov-13	\$6,961,187	\$516,443
Minersville Borough Municipal Authority	Construction	W-MA	Mar-93	\$2,372,000	\$0
Minersville Borough Municipal Authority	Construction	W-MA	Nov-98	\$2,448,476	\$0
Minersville Sewer Authority	Construction	S-MA	Jul-13	\$4,136,400	\$0
Minersville Sewer Authority	Construction	S-MA	Jul-13	\$0	\$2,270,500
Mountain Spring Water, Inc.	Construction	W-P	Dec-88	\$97,446	\$121,754
New Ringgold Borough	D&E	S-M	Nov-13	\$209,500	\$0
New Ringgold Borough New Ringgold Borough	Construction	S-M	Mar-13	\$301,202	\$1,159,498
North Manheim Township Authority	Construction Construction	S-M S-MA	Mar-13 Mar-93	\$1,154,086 \$382,250	\$1,484,114
North Manheim Township Authority	Construction	S-MA	Mar-13	\$251,550	\$250,000 \$0
Northeastern Schuylkill Joint Municipal Authority	D&E	S-MA	Jul-96	\$251,550	\$0 \$0
Northeastern Schuylkill Joint Municipal Authority  Northeastern Schuylkill Joint Municipal Authority	Construction	S-MA	Mar-00	\$521,500	\$0
Northeastern Schuylkill Joint Municipal Authority  Northeastern Schuylkill Joint Municipal Authority	Construction	S-MA	Mar-00	\$530,250	\$0
Norwegian Township	D&E	S-M	Sep-90	\$186,018	\$0
Norwegian Township	Construction	S-M	Oct-91	\$796,244	\$347,818
Orwigsburg Borough	Construction	W-M	Jul-90	\$2,165,441	\$0
Orwigsburg Borough	Construction	W-M	Nov-13	\$6,510,000	\$0
Orwigsburg Municipal Authority	Construction	S-MA	Nov-98	\$250,000	\$0
Orwigsburg Municipal Authority	Construction	S-MA	Mar-13	\$3,842,495	\$0
Pine Grove Borough	Construction	W-M	Oct-91	\$2,457,698	\$0
Pine Grove Borough	Construction	W-M	Jul-13	\$2,026,440	\$0
Pine Grove Joint Treatment Authority	Construction	S-MA	Mar-13	\$94,940	\$105,060
Port Clinton Borough	D&E	S-M	Jul-13	\$0	\$265,900
Port Clinton Water Co-Op Association	D&E	W-P	Sep-90	\$61,210	\$0
Port Clinton Water Co-Op Association	Construction	W-P	Apr-91	\$57,415	\$92,385
Porter-Tower Joint Municipal Authority	Construction	S-MA	Jul-13	\$3,156,000	\$0
Pottsville City	Construction	F-M	Nov-94	\$331,775	\$0
Ringtown Borough	Construction	W-M	Nov-92	\$305,000	\$0
Rush Township	D&E	S-M	Jul-90	\$100,350	\$0
Rush Township	Construction	S-M	Oct-91	\$2,400,000	\$500,000
Rush Township	Construction	S-M	Mar-00	\$202,000	\$0
Rush Township	Construction	S-M	Mar-00	\$1,417,567	\$0
Schuylkill County Municipal Authority	Construction	W-MA	Jan-14	\$4,000,000	\$0
Schuylkill County Municipal Authority	D&E	W-MA	Aug-89	\$2,434,000	\$250,000
Schuylkill County Municipal Authority	Construction	S-MA	Jan-91	\$1,523,533	\$0

Schuylkill County Municipal Authority	Project	Purpose	Sewer/Water	Approved	Loan	Grant
Schuyllill County Municipal Authority						
Schuylkill County Municipal Authority   Construction   S-AM   Mor-94   \$42,25,000   \$90   \$50,000   \$90   \$90,415   \$90,415						
Schuylall County Municipal Authority         Construction         S-AMA         Mar-97         \$999,415         \$9           Schuylall County Municipal Authority         Construction         W-MA         Mur-97         \$548,800         \$250,000           Schuylall County Municipal Authority         Construction         W-MA         Mur-97         \$549,800         \$250,000           Schuylall County Municipal Authority         Construction         W-MA         Jul-13         \$7,702,1200         \$9           Schuylall County Municipal Authority         Construction         W-MA         Jul-13         \$7,702,1200         \$9           Schuylall Haven Borough         Construction         W-M         Mur-89         \$403,600         \$0           Schuylall Haven Borough         Construction         W-M         No-97         \$2,261,000         \$0           Schuylall Haven Borough         Construction         W-M         No-91         \$2,261,000         \$0           Schuylall Haven Borough         Construction         W-M         No-13         \$3,420,614         \$0           Schuylall Haven Borough         Construction         W-M         No-13         \$3,420,614         \$0           Schuylall Haven Borough         Construction         W-M         No-13         \$3,42						
Schuylkill County Municipal Authority						
Schuylkill County Municipal Authority						
Schuylkill County Municipal Authority						
Schuylkill County Municipal Authority						
Schuylkill County Municipal Authority						
Schuylkill County Municipal Authority         Construction         S-MA         Jul-13         \$12,454,430         \$1,545,570         \$0           Schuylkill Haven Borough         Construction         W-M         Mars-89         \$490,600         \$0           Schuylkill Haven Borough         Construction         W-M         Jul-95         \$890,000         \$0           Schuylkill Haven Borough         Construction         W-M         Nov-13         \$24,26,614         \$0           Schuylkill Haven Borough         Construction         W-M         Nov-13         \$2,750,000         \$0           Schuylkill Haven Borough         Construction         W-M         Nov-13         \$2,750,000         \$0           Schuylkill Haven Borough         Construction         W-M         Nov-13         \$2,750,000         \$0           Schuylkill Haven Borough         Construction         W-MA         Aug-89         \$1,170,250         \$25,000           Schuylkill Haven Borough         Construction         W-MA         Aug-89         \$1,170,250         \$25,000           Scheandool Borough Municipal Authority         Construction         W-MA         Aug-92         \$1,985,00         \$0           Shenandool Municipal Authority         Construction         W-MA         Aug-93						
Schuylkill Haven Borough						
Schuylkill Haven Borough				_		
Schuylkill Haven Borough						
Schuylkill Haven Borough				_		
Schuylkill Haven Borough						
Schuylkill Hoven Borough						
Schupikil Valley Sewer Authority   D&E   WMA   Aug.89   \$1,770,250   \$250,000   Shenandoah Borough Municipal Authority   Construction   WMA   Jul-90   \$1,054,700   \$0   Shenandoah Borough Municipal Authority   Construction   WMA   Apr.92   \$6,199,120   \$0   Shenandoah Borough Municipal Authority   Construction   W-MA   Apr.92   \$6,199,120   \$0   Shenandoah Morough Municipal Authority   Construction   W-MA   Apr.92   \$6,199,120   \$0   Shenandoah Municipal Sever Authority   Construction   W-MA   Mar.93   \$13,550,000   \$108,500   Shenandoah Municipal Sever Authority   Construction   W-MA   Mar.93   \$13,550,000   \$0   Shenandoah Municipal Authority   Construction   W-MA   Nov.13   \$600,000   \$0   Shenandoah Municipal Sever Authority   Construction   W-MA   Nov.91   \$560,000   \$0   Shenandoah Municipal Authority   Construction   W-MA   Apr.92   \$2,287,500   \$1,102,500   Shenandoah Authority   Construction   W-MA   Apr.92   \$2,287,500   \$0   Shenandoah Municipal Authority   Construction   W-MA   Jul-96   \$5524,900   \$0   Shenandoah Municipal Authority   Construction   W-MA   Mar.13   \$5,222,857   Tremont Water & Gas Company   Construction   W-MA   Mar.13   \$5,573,638   \$52,632   West Mahanoy Township   Construction   S-M   Jul-13   \$6,573,638   \$526,632   West Mahanoy Township   Construction   S-M   Jul-13   \$6,573,638   \$526,632   West Mahanoy Township   Construction   S-M   Jul-13   \$6,573,638   \$526,632   West Mahanoy Township   Construction   S-M   Jul-13   \$3,556,699   \$1,533,006   \$1,53	· · · · · · · · · · · · · · · · · · ·					
Shenandoah Borough Municipal Authority						
Senendodh Borough Municipal Authority   Construction   W-MA   Jul-90   \$1,054,700   \$0	3 3					
Shenandoah Borough Municipal Authority   Construction   W-MA   Apr-92   \$6,199,120   \$0.50						
Shenandoah Municipal Sewer Authority         Construction         S-MA         Dec-89         \$108,500         \$108,500           Tamaqua Area Water Authority         Construction         W-MA         Mar-93         \$13,550,000         \$0           Tamaqua Area Water Authority         Construction         W-MA         Nov-13         \$600,000         \$0           Tower City Borough Authority         Construction         W-MA         Apr-92         \$287,500         \$0           Tower City Borough Authority         D&E         W-MA         Apr-92         \$287,500         \$0           Tower City Borough Authority         Construction         W-MA         Apr-92         \$287,500         \$0           Tower City Borough Authority         Construction         W-MA         Apr-90         \$20,000         \$0           West Mandony Township         Construction         S-MA         Mar-13         \$5,573,638         \$526,536           West Mahanoy Township         Construction         S-M         Jul-13         \$6,573,638         \$528,527,477         \$23,844,537           SNYDER         Adams Township Municipal Authority         Construction         S-MA         Jul-13         \$3,556,494         \$196,756           Reavertown Municipal Authority         Construction				-		
Tamaqua Area Water Authority				_		
Tamaqua Area Water Authority						
Tamaqua Borough Authority						
Tower City Borough Authority	-					
Tower City Borough Authority						
Tremont Municipal Authority   Construction   S-MA   Mar-13   \$2,912,413   \$3,222,857				_		
Tremont Water & Gas Company   Construction   W-P   Apr-90   \$20,000   \$0   West Mahanoy Township   Construction   S-M   Mar-13   \$7,500,000   \$0   West Mahanoy Township   Construction   S-M   Jul-13   \$5,576,363   \$526,362   West Mahanoy Township   Construction   S-M   Jul-13   \$5,566,994   \$1,533,006   \$285,257,417   \$23,844,357   \$330,101,774   \$1,700   \$0   \$0   \$0   \$0   \$0   \$0   \$0						
West Mahanoy Township         Construction         S-M         Mar-13         \$7,500,000         \$0           West Mahanoy Township         Construction         S-M         Jul-13         \$6,573,638         \$526,362           West Mahanoy Township         Construction         S-M         Jul-13         \$5,566,994         \$1,533,006           SNYDER         \$285,257,417         \$23,844,357         \$309,101,774           SNYDER           Adams Township Municipal Authority         Construction         W-MA         Mar-00         \$117,000         \$0           Beavertown Municipal Authority         Construction         W-MA         Mar-13         \$1,096,317         \$476,390           Hummels Wharf Municipal Authority         Construction         W-MA         Mar-13         \$1,796,317         \$476,390           Hummels Wharf Municipal Authority         Construction         W-MA         Mar-13         \$1,796,317         \$476,390           Hummels Wharf Municipal Authority         Construction         W-MA         Oct-88         \$403,860         \$11,455           Kreamer Municipal Authority         Construction         W-MA         Oct-88         \$101,325         \$101,325           Kreamer Municipal Authority         Construction         S-MA         Jan						
West Mahanoy Township         Construction         S-M         Jul-13         \$6,573,638         \$526,362           West Mahanoy Township         Construction         S-M         Jan-13         \$5,566,994         \$1,533,006           SYPDER         \$285,257,417         \$23,844,357         \$309,101,774           SNYDER         Adams Township Municipal Authority         Construction         W-MA         Mar-00         \$117,000         \$0           Beavertown Municipal Authority         Construction         S-MA         Jul-13         \$3,556,494         \$196,756           Freeburg Municipal Authority         Construction         S-MA         Mar-13         \$1,721,729         \$0           Kratzerville Municipal Authority         Construction         S-MA         Mar-13         \$1,721,729         \$0           Kreamer Municipal Authority         Construction         W-MA         Dec-88         \$103,255         \$101,325           Kreamer Municipal Authority         Construction         S-MA         Jun-13         \$1,687,478         \$0           McClure Municipal Authority         Construction         S-MA         Jun-13         \$1,784,860         \$0           Middleburg Municipal Authority         Construction         S-MA         Jun-13         \$1,396,924				_		
Construction   S-M   Jan-13   S5,566,994   S1,533,006   \$285,257,417   \$23,844,357   \$309,101,774   \$309,101,						
System						
SNYDER	J 1			J		
Adams Township Municipal Authority  Beavertown Municipal Authority  Construction  S-MA  Jul-13  \$3,556,494  \$196,756  Freeburg Municipal Authority  Construction  W-MA  Mar-13  \$1,096,317  \$476,390  Hummels Wharf Municipal Authority  Construction  W-MA  Mar-13  \$1,721,729  \$0  Kratzerville Municipal Authority  Construction  W-MA  Oct-88  \$403,860  \$11,455  Kreamer Municipal Authority  Construction  W-MA  Dec-88  \$101,325  \$101,325  Kreamer Municipal Authority  Construction  S-MA  Mar-13  \$1,687,478  \$0  McClure Municipal Authority  Construction  S-MA  Mar-13  \$1,687,478  \$0  McClure Municipal Authority  Construction  S-MA  Mar-13  \$1,784,860  \$0  Middleburg Municipal Authority  Construction  S-MA  Mar-13  \$1,784,860  \$0  Middleburg Municipal Authority  Construction  S-MA  Jun-88  \$117,600  \$0  Middleburg Municipal Authority  Construction  W-MA  Mar-89  \$400,000  \$110,000  Perry Township Municipal Authority  Construction  W-MA  Mar-89  \$400,000  \$110,000  \$110,000  So  Shamokin Dam Borough  Construction  W-M  Mar-90  \$377,500  \$0  Union-Chapman Regional Authority  Construction  S-MA  Jul-13  \$28,360  \$2,844,875  \$14,171,447  \$3,740,801  \$17,912,248  SOMERSET  Berlin Borough  Construction  W-MA  Jul-13  \$1,556,000  \$0  Boswell Borough Municipal Authority  Construction  W-MA  Nov-92  \$282,000  So						\$309,101,774
Beavertown Municipal Authority         Construction         S-MA         Jul-13         \$3,556,494         \$196,756           Freeburg Municipal Authority         Construction         W-MA         Mar-13         \$1,096,317         \$476,390           Hummels Wharf Municipal Authority         Construction         S-MA         Mar-13         \$1,721,729         \$0           Kratzerville Municipal Authority         Construction         W-MA         Oct-88         \$403,860         \$11,455           Kreamer Municipal Authority         Construction         W-MA         Dec-88         \$101,325         \$101,325           Kreamer Municipal Authority         Construction         S-MA         Jan-13         \$1,687,478         \$0           McClure Municipal Authority         Construction         S-MA         Oct-88         \$105,000         \$0           Middleburg Municipal Authority         Construction         S-MA         Jan-13         \$1,784,860         \$0           Middleburg Municipal Authority         Construction         S-MA         Jun-88         \$117,600         \$0           Middleburg Municipal Authority         Construction         W-MA         Mar-89         \$400,000         \$110,000           Perry Township Municipal Authority         Construction         S-MA	SNYDER					
Freeburg Municipal Authority Construction Hummels Wharf Municipal Authority Construction S-MA Mar-13 S1,096,317 S476,390 Kratzerville Municipal Authority Construction W-MA Oct-88 S403,860 S11,455 Kreamer Municipal Authority Construction W-MA Dec-88 S101,325 S101,325 Kreamer Municipal Authority Construction S-MA Mar-13 S1,687,478 S0 McClure Municipal Authority Construction S-MA Oct-88 S101,325 S101,325 Kreamer Municipal Authority Construction S-MA Mar-13 S1,687,478 S0 McClure Municipal Authority Construction S-MA Mar-13 S1,784,860 S0 Middleburg Municipal Authority Construction S-MA Jan-13 S1,396,924 S0 Middleburg Municipal Authority Construction W-MA Jan-13 S1,396,924 S0 Middleburg Municipal Authority Construction W-MA Jun-88 S117,600 S0 Middleburg Municipal Authority Construction W-MA Mar-89 S400,000 S110,000 Perry Township Municipal Authority Construction S-MA Jun-88 S215,000 S0 Shamokin Dam Borough Construction W-M Apr-90 S377,500 S0 Shamokin Dam Borough Construction W-M Mar-00 S712,000 S0 Union-Chapman Regional Authority Construction S-MA Jul-13 S28,360 S2,844,875 S14,171,447 S3,740,801 S17,912,248 SOMERSET  Berlin Borough Municipal Authority Construction W-MA Jul-13 S1,556,000 S0 Boswell Borough Municipal Authority Construction W-MA Nov-92 S282,000 S0	Adams Township Municipal Authority	Construction	W-MA	Mar-00	\$117,000	\$0
Hummels Wharf Municipal Authority  Kratzerville Municipal Authority  Kratzerville Municipal Authority  Construction  W-MA  Oct-88  \$403,860  \$11,455  Kreamer Municipal Authority  Construction  W-MA  Dec-88  \$101,325  \$101,325  Kreamer Municipal Authority  Construction  S-MA  Jan-13  \$1,687,478  \$0  McClure Municipal Authority  Construction  S-MA  Mar-13  \$1,687,478  \$0  McClure Municipal Authority  Construction  S-MA  Mar-13  \$1,784,860  \$0  Middleburg Municipal Authority  Construction  S-MA  Jan-13  \$1,396,924  \$0  Middleburg Municipal Authority  Construction  W-MA  Mar-89  \$400,000  \$110,000  Perry Township Municipal Authority  Construction  S-MA  Jun-88  \$215,000  \$0  So  Shamokin Dam Borough  Construction  W-M  Apr-90  \$377,500  \$0  Union-Chapman Regional Authority  D&E  S-MA  Jul-33  \$28,360  \$2,844,875  \$14,171,447  \$3,740,801  \$17,912,248  SOMERSET  Berlin Borough Municipal Authority  Construction  W-MA  Apr-90  \$1,096,000  \$0  So  So  Boswell Borough Municipal Authority  Construction  W-MA  Apr-90  \$1,096,000  \$0  So  So  So  So  So  Sobswell Borough Municipal Authority  Construction  W-MA  Nov-92  \$282,000  So  So  So  So  So  So  So  So  So	Beavertown Municipal Authority	Construction	S-MA	Jul-13	\$3,556,494	\$196,756
Kratzerville Municipal AuthorityConstructionW-MAOct-88\$403,860\$11,455Kreamer Municipal AuthorityConstructionW-MADec-88\$101,325\$101,325Kreamer Municipal AuthorityConstructionS-MAJan-13\$1,687,478\$0McClure Municipal AuthorityConstructionS-MAOct-88\$105,000\$0McClure Municipal AuthorityConstructionS-MAMar-13\$1,784,860\$0Middleburg Municipal AuthorityConstructionS-MAJan-13\$1,396,924\$0Middleburg Municipal AuthorityConstructionW-MAJun-88\$117,600\$0Middleburg Municipal AuthorityConstructionW-MAMar-89\$400,000\$110,000Perry Township Municipal AuthorityConstructionS-MAJun-88\$215,000\$0Shamokin Dam BoroughConstructionW-MApr-90\$377,500\$0Shamokin Dam BoroughConstructionW-MMar-00\$712,000\$0Union-Chapman Regional AuthorityD&ES-MAJul-98\$350,000\$0Union-Chapman Regional AuthorityConstructionS-MAJul-13\$28,360\$2,844,875SOMERSETBerlin BoroughConstructionS-MApr-90\$1,096,000\$0Boswell Borough Municipal AuthorityConstructionW-MAJul-13\$1,556,000\$0Boswell Borough Municipal AuthorityConstructionW-MANov-92\$282,000\$0	Freeburg Municipal Authority	Construction	W-MA	Mar-13	\$1,096,317	\$476,390
Kreamer Municipal Authority Construction Kreamer Municipal Authority Construction S-MA Jan-13 \$1,687,478 \$0 McClure Municipal Authority Construction McClure Municipal Authority Middleburg Municipal Authority Construction McMa Mar-13 Min-38 Min-13 Min-38 Min-13 Min-38 Min-13 Min-88 Min-14 Min-89 Min-90 Min-90 Min-89 Min-90 M	Hummels Wharf Municipal Authority	Construction	S-MA	Mar-13	\$1,721,729	\$0
Kreamer Municipal AuthorityConstructionS-MAJan-13\$1,687,478\$0McClure Municipal AuthorityConstructionS-MAOct-88\$105,000\$0McClure Municipal AuthorityConstructionS-MAMar-13\$1,784,860\$0Middleburg Municipal AuthorityConstructionS-MAJan-13\$1,396,924\$0Middleburg Municipal AuthorityConstructionW-MAJun-88\$117,600\$0Middleburg Municipal AuthorityConstructionW-MAMar-89\$400,000\$110,000Perry Township Municipal AuthorityConstructionS-MAJun-88\$215,000\$0Shamokin Dam BoroughConstructionW-MApr-90\$377,500\$0Shamokin Dam BoroughConstructionW-MMar-00\$712,000\$0Union-Chapman Regional AuthorityD&ES-MAJul-98\$350,000\$0Union-Chapman Regional AuthorityConstructionS-MAJul-13\$28,360\$2,844,875SOMERSETBerlin BoroughConstructionS-MApr-90\$1,096,000\$0Berlin Borough Municipal AuthorityConstructionW-MAJul-13\$1,556,000\$0Boswell Borough Municipal AuthorityConstructionW-MANov-92\$282,000\$0	Kratzerville Municipal Authority	Construction	W-MA	Oct-88	\$403,860	\$11,455
McClure Municipal AuthorityConstructionS-MAOct-88\$105,000\$0McClure Municipal AuthorityConstructionS-MAMar-13\$1,784,860\$0Middleburg Municipal AuthorityConstructionS-MAJan-13\$1,396,924\$0Middleburg Municipal AuthorityConstructionW-MAJun-88\$117,600\$0Middleburg Municipal AuthorityConstructionW-MAMar-89\$400,000\$110,000Perry Township Municipal AuthorityConstructionS-MAJun-88\$215,000\$0Shamokin Dam BoroughConstructionW-MApr-90\$377,500\$0Shamokin Dam BoroughConstructionW-MMar-00\$712,000\$0Union-Chapman Regional AuthorityD&ES-MAJul-98\$350,000\$0Union-Chapman Regional AuthorityConstructionS-MAJul-13\$28,360\$2,844,875SOMERSETBerlin BoroughConstructionS-MApr-90\$1,096,000\$0Berlin Borough Municipal AuthorityConstructionW-MAJul-13\$1,556,000\$0Boswell Borough Municipal AuthorityConstructionW-MANov-92\$282,000\$0		Construction	W-MA	Dec-88	\$101,325	\$101,325
McClure Municipal AuthorityConstructionS-MAMar-13\$1,784,860\$0Middleburg Municipal AuthorityConstructionS-MAJan-13\$1,396,924\$0Middleburg Municipal AuthorityConstructionW-MAJun-88\$117,600\$0Middleburg Municipal AuthorityConstructionW-MAMar-89\$400,000\$110,000Perry Township Municipal AuthorityConstructionS-MAJun-88\$215,000\$0Shamokin Dam BoroughConstructionW-MApr-90\$377,500\$0Shamokin Dam BoroughConstructionW-MMar-00\$712,000\$0Union-Chapman Regional AuthorityD&ES-MAJul-98\$350,000\$0Union-Chapman Regional AuthorityConstructionS-MAJul-13\$28,360\$2,844,875\$14,171,447\$3,740,801\$17,912,248SOMERSETSometian BoroughConstructionS-MApr-90\$1,096,000\$0Berlin Borough Municipal AuthorityConstructionW-MAJul-13\$1,556,000\$0Boswell Borough Municipal AuthorityConstructionW-MANov-92\$282,000\$0	Kreamer Municipal Authority	Construction	S-MA	Jan-13	\$1,687,478	\$0
Middleburg Municipal Authority Construction Middleburg Municipal Authority Middleburg Municipal Authority Construction Middleburg Municipal Authority Middleburg Municipal Authority Construction Middleburg Municipal Authority Middleburg Municipal Authority Middleburg Municipal Authority Middleburg Municipal Municipal Authority Middleburg Municipal Municipal Municipal Authority Middleburg Municipal Municipal Municipal Authority Middleburg Municipal Municip	McClure Municipal Authority	Construction	S-MA	Oct-88	\$105,000	\$0
Middleburg Municipal AuthorityConstructionW-MAJun-88\$117,600\$0Middleburg Municipal AuthorityConstructionW-MAMar-89\$400,000\$110,000Perry Township Municipal AuthorityConstructionS-MAJun-88\$215,000\$0Shamokin Dam BoroughConstructionW-MApr-90\$377,500\$0Shamokin Dam BoroughConstructionW-MMar-00\$712,000\$0Union-Chapman Regional AuthorityD&ES-MAJul-98\$350,000\$0Union-Chapman Regional AuthorityConstructionS-MAJul-13\$28,360\$2,844,875SOMERSETBerlin BoroughConstructionS-MApr-90\$1,096,000\$0Berlin Borough Municipal AuthorityConstructionW-MAJul-13\$1,556,000\$0Boswell Borough Municipal AuthorityConstructionW-MANov-92\$282,000\$0		Construction	S-MA	Mar-13	\$1,784,860	\$0
Middleburg Municipal Authority  Perry Township Municipal Authority  Construction  S-MA  Jun-88  \$215,000  \$0  Shamokin Dam Borough  Construction  W-M  Apr-90  \$377,500  \$0  Shamokin Dam Borough  Construction  W-M  Mar-00  \$712,000  \$0  Union-Chapman Regional Authority  D&E  S-MA  Jul-98  \$350,000  \$0  Union-Chapman Regional Authority  Construction  S-MA  Jul-13  \$28,360  \$2,844,875  \$14,171,447  \$3,740,801  \$17,912,248  SOMERSET  Berlin Borough  Berlin Borough Municipal Authority  Construction  S-M  Apr-90  \$1,096,000  \$0  Boswell Borough Municipal Authority  Construction  W-MA  Jul-13  \$1,556,000  \$0  \$0  \$0  \$0  \$0  \$0  \$0  \$0  \$0		Construction	S-MA	Jan-13	\$1,396,924	\$0
Perry Township Municipal Authority  Shamokin Dam Borough  Construction  S-MA  Jun-88  \$215,000  \$0  Shamokin Dam Borough  Construction  W-M  Apr-90  \$377,500  \$0  Union-Chapman Regional Authority  D&E  S-MA  Jul-98  \$350,000  \$0  Union-Chapman Regional Authority  Construction  S-MA  Jul-13  \$28,360  \$2,844,875  \$14,171,447  \$3,740,801  \$17,912,248  SOMERSET  Berlin Borough  Berlin Borough Municipal Authority  Construction  S-M  Apr-90  \$1,096,000  \$0  \$0  \$0  \$0  \$1,096,000  \$0  \$0  \$0  \$0  \$0  \$1,096,000  \$0  \$0  \$0  \$0  \$0  \$0  \$0  \$0  \$0			W-MA		\$117,600	
Shamokin Dam Borough Construction W-M Apr-90 \$377,500 \$0 Shamokin Dam Borough Construction W-M Mar-00 \$712,000 \$0 Union-Chapman Regional Authority D&E S-MA Jul-98 \$350,000 \$0 Union-Chapman Regional Authority Construction S-MA Jul-13 \$28,360 \$2,844,875 \$14,171,447 \$3,740,801 \$17,912,248  SOMERSET  Berlin Borough Construction S-M Apr-90 \$1,096,000 \$0 Berlin Borough Municipal Authority Construction W-MA Jul-13 \$1,556,000 \$0 Boswell Borough Municipal Authority Construction W-MA Nov-92 \$282,000 \$0		Construction	W-MA	Mar-89	\$400,000	\$110,000
Shamokin Dam Borough Union-Chapman Regional Authority D&E S-MA Jul-98 S350,000 \$0 Union-Chapman Regional Authority Construction S-MA Jul-13 \$28,360 \$2,844,875 \$14,171,447 \$3,740,801 \$17,912,248  SOMERSET  Berlin Borough Construction S-M Apr-90 \$1,096,000 \$0 Berlin Borough Municipal Authority Construction W-MA Jul-13 \$1,556,000 \$0 Sometion S-M Apr-90 \$1,096,000 \$0 Sometion S-M Apr-90 Sometion S-M Boswell Borough Municipal Authority Construction W-MA Nov-92 \$282,000 \$0		Construction	S-MA	Jun-88	\$215,000	\$0
Union-Chapman Regional Authority Union-Chapman Regional Authority Construction S-MA Jul-98 \$350,000 \$0 Union-Chapman Regional Authority Construction S-MA Jul-13 \$28,360 \$2,844,875 \$14,171,447 \$3,740,801 \$17,912,248  SOMERSET  Berlin Borough Construction Berlin Borough Municipal Authority Construction W-MA Jul-13 \$1,556,000 \$0 Boswell Borough Municipal Authority Construction W-MA Nov-92 \$282,000 \$0		Construction	W-M	Apr-90	\$377,500	\$0
Union-Chapman Regional Authority         Construction         S-MA         Jul-13         \$28,360         \$2,844,875           \$14,171,447         \$3,740,801         \$17,912,248           SOMERSET           Berlin Borough         Construction         S-M         Apr-90         \$1,096,000         \$0           Berlin Borough Municipal Authority         Construction         W-MA         Jul-13         \$1,556,000         \$0           Boswell Borough Municipal Authority         Construction         W-MA         Nov-92         \$282,000         \$0			W-M		\$712,000	
\$14,171,447 \$3,740,801 \$17,912,248  SOMERSET  Berlin Borough Construction S-M Apr-90 \$1,096,000 \$0  Berlin Borough Municipal Authority Construction W-MA Jul-13 \$1,556,000 \$0  Boswell Borough Municipal Authority Construction W-MA Nov-92 \$282,000 \$0			S-MA		\$350,000	\$0
SOMERSET  Berlin Borough Construction S-M Apr-90 \$1,096,000 \$0  Berlin Borough Municipal Authority Construction W-MA Jul-13 \$1,556,000 \$0  Boswell Borough Municipal Authority Construction W-MA Nov-92 \$282,000 \$0	Union-Chapman Regional Authority	Construction	S-MA	Jul-13	\$28,360	\$2,844,875
SOMERSET  Berlin Borough Construction S-M Apr-90 \$1,096,000 \$0  Berlin Borough Municipal Authority Construction W-MA Jul-13 \$1,556,000 \$0  Boswell Borough Municipal Authority Construction W-MA Nov-92 \$282,000 \$0					\$14,171,447	\$3,740,801
Berlin BoroughConstructionS-MApr-90\$1,096,000\$0Berlin Borough Municipal AuthorityConstructionW-MAJul-13\$1,556,000\$0Boswell Borough Municipal AuthorityConstructionW-MANov-92\$282,000\$0						\$17,912,248
Berlin Borough Municipal AuthorityConstructionW-MAJul-13\$1,556,000\$0Boswell Borough Municipal AuthorityConstructionW-MANov-92\$282,000\$0						
Boswell Borough Municipal Authority Construction W-MA Nov-92 \$282,000 \$0				_		
Cambria Somerset Authority Construction W-MA Mar-13 \$250,000 \$0			W-MA		\$282,000	
	Cambria Somerset Authority	Construction	W-MA	Mar-13	\$250,000	\$0

Project	Purpose	Sewer/Water	Approved	Loan	Grant
Central City Water Authority	Construction	W-MA	Jan-91	\$526,882	\$0
Central City Water Authority	Construction	W-MA	Oct-13	\$885,604	\$0
Conemaugh Township	Construction	S-M	Oct-91	\$373,392	\$0
Conemaugh Township	Construction	S-M	Apr-92	\$185,000	\$185,000
Conemaugh Township	Construction	S-M	Mar-95	\$106,000	\$0
Conemaugh Township	Construction	S-M	Jul-96	\$3,600,470	\$0
Conemaugh Township	Construction	S-M	Jul-96	\$695,500	\$0
Conemaugh Township	Construction	S-M	Nov-13	\$5,900,000	\$0
Conemaugh Township	Construction	S-M	Jan-13	\$12,711,384	\$2,688,616
Conemaugh Township Municipal Authority	Construction	W-MA	Jun-88	\$1,080,000	\$0
Conemaugh Township Municipal Authority	Construction	W-MA	Nov-92	\$300,000	\$0
Conemaugh Township Municipal Authority	Construction	W-MA	Jul-95	\$390,000	\$0
Conemaugh Township Municipal Authority	Construction	W-MA	Mar-96	\$450,000	\$0
Conemaugh Township Municipal Authority	Construction	W-MA	Jul-13	\$1,287,250	\$0
Confluence Borough Municipal Authority	Construction	W-MA	Jul-99	\$2,950,000	\$250,000
Elk Lick Township	D&E	S-M	May-13	\$220,000	\$0
Elk Lick Township	Construction	S-M	Jul-13	\$0	\$3,895,594
Garrett Borough	Construction	W-M	Mar-13	\$151,000	\$499,000
Genesis, Inc.	Construction	S-P	Mar-13	\$324,500	\$0
Gray Area Water Authority	Construction	W-MA	Mar-95	\$398,000	\$0
Indian Lake Borough	Construction	W-M	Oct-00	\$429,750	\$0
Jefferson Township Water and Sewer Authority	Construction	W-MA	Jul-12	\$768,111	\$550,889
Jenner Area Joint Sewer Authority	Construction	S-MA	Jul-96	\$1,103,000	\$0
Jenner Area Joint Sewer Authority	Construction	S-MA	Mar-13	\$1,537,500	\$0
Jennerstown Municipal Authority	Construction	W-MA	Mar-93	\$688,300	\$0
Jennerstown Municipal Authority	Construction	W-MA	Jul-00	\$693,100	\$0
Laurel Highlands Municipal Authority	Construction	S-MA	Jul-13	\$331,952	\$1,318,048
Lincoln Township Municipal Authority Lincoln Township Municipal Authority	Construction	W-MA	Aug-89	\$300,000	\$0 \$175,000
Meyersdale Borough	Construction Construction	W-MA S-M	Nov-95 Nov-99	\$1,322,255 \$601,371	
Meyersdale Borough	Construction	S-M	Mar-13	\$3,250,000	\$0 \$0
Meyersdale Borough	Construction	S-M	Apr-13	\$2,389,000	\$0 \$0
Meyersdale Municipal Authority	Construction	W-MA	Mar-89	\$1,554,421	\$250,000
Meyersdale Municipal Authority  Meyersdale Municipal Authority	Construction	W-MA	Nov-00	\$358,750	\$1,076,250
Paint Borough	Construction	F-M	Jul-97	\$335,650	\$1,070,250
Paint Township	Construction	S-M	Mar-13	\$1,225,000	\$3,855,600
Rockingham Water Association	D&E	W-P	Dec-89	\$7,500	\$7,500
Rockingham Water Association	D&E	W-P	Nov-13	\$46,800	\$15,700
Rockwood Borough Municipal Authority	Construction	S-MA	Apr-91	\$966,906	\$0
Rockwood Borough Municipal Authority	Construction	W-MA	Jul-96	\$850,000	\$0
Rockwood Borough Municipal Authority	Construction	S-MA	Mar-13	\$332,290	\$367,710
Seven Springs Borough Municipal Authority	Construction	W-MA	Apr-13	\$1,507,500	\$0
Shade Central City Joint Authority	Construction	S-MA	Nov-97	\$900,000	\$0
Shade Central City Joint Authority	Construction	S-MA	Nov-00	\$266,250	\$798,750
Shanksville Borough	Construction	S-M	May-13	\$58,270	\$1,791,730
Somerset Borough	Construction	W-M	Jan-13	\$1,950,000	\$0
Somerset Borough Municipal Authority	Construction	S-MA	Jul-95	\$2,200,000	\$0
Somerset Borough Municipal Authority	Construction	S-MA	Mar-98	\$524,116	\$0
Somerset Borough Municipal Authority	Construction	W-MA	Jul-00	\$890,000	\$0
Somerset County General Authority	Construction	W-MA	Jan-13	\$5,000,000	\$0
Somerset Township Municipal Authority	Construction	S-MA	Nov-94	\$890,000	\$0
Somerset Township Municipal Authority	Construction	W-MA	Mar-96	\$475,000	\$0
Somerset Township Municipal Authority	Construction	S-MA	Nov-13	\$2,662,000	\$0
Somerset Township Municipal Authority	Construction	W-MA	Jan-13	\$2,660,885	\$1,247,974
Upper Stoneycreek Joint Municipal Authority	Construction	S-MA	Mar-13	\$4,574,000	\$1,000,000
Windber Area Authority	Construction	W-MA	Mar-89	\$1,646,500	\$0
Windber Area Authority	Construction	S-MA	Nov-00	\$1,752,444	\$0
Windber Area Authority	Construction	S-MA	Jul-13	\$5,680,000	\$0
Windber Area Authority	Construction	S-MA	Nov-13	\$17,500,000	\$0

Duningt	Durmogo	Conventilleton	Annuovod	Logn	Grant
Project Windber Area Authority	Purpose Construction	Sewer/Water W-MA	Approved Jan-13	<b>Loan</b> \$9,000,000	Grant \$0
Windber Borough	Construction	S-M	Nov-98	\$365,850	\$0
Windber Borough	Construction	S-M	Mar-99	\$684,500	\$0 \$0
Windber Borough	Construction	S-IVI			\$0
Windber Borough	Construction	S-IVI S-M	Jul-00	\$1,339,000	
Willaber Borough	Collsti uction	3-1/1	Mar-13	\$625,104	\$1,128,896
				\$117,962,057	\$21,102,257
CUITINIAN					\$139,064,314
SULLIVAN  Devideen Township Covers Authority	Construction	CMA	Man 19	<b>ቀ</b> ጋር ጋርጋ	¢727 700
Davidson Township Sewer Authority	Construction	S-MA	Mar-13	\$35,292	\$737,708
Dushore Sewer Authority	Construction	S-MA	Nov-00	\$272,265	\$0
Dushore Water Authority	Construction Construction	W-MA	Mar-96 Mar-99	\$310,000	\$0
Dushore Water Authority Eagles Mere Borough Authority	Construction	W-MA		\$200,000	\$0 \$0
	Construction	F-MA W-P	Mar-00 Nov-95	\$484,290	
Eagles Mere Water Company				\$413,500	\$0
LaPorte Borough	Construction	W-M NPS-PNIO	Nov-00	\$378,500	\$0
Sullivan County Conservation District	Construction	NPS-PNIO	Jul-13	\$0	\$870,642
				\$2,093,847	\$1,608,350
CLICALIELIANINIA					\$3,702,197
SUSQUEHANNA	Construction	TAT D	Jul 10	¢E E20 000	¢o.
Aqua PA Bridgewater Township Municipal Authority	Construction Construction	W-P S-MA	Jul-13	\$5,538,900 \$421,738	\$0 \$250,000
			Apr-92		
Bridgewater Township Municipal Authority	Construction	S-MA	Jul-13	\$5,054,507	\$0
Hallstead Great Bend Joint Sewer Authority	Construction	S-MA	Jul-94	\$450,000	\$0
Harford Water Association	Construction	W-P	Apr-91	\$43,237	\$0
Hop Bottom Water Company	Construction	W-P	Sep-90	\$210,000	\$210,000
Montrose Restoration Committee, Inc.	Construction	NPS-PNIO	Jul-13	\$0	\$5,945
PA American Water Company	Construction	W-PIO	Nov-13	\$172,682	\$11,597,318
Silver Lake Township Municipal Authority	Construction	S-MA	May-13	\$953,014	\$0
Village of Four Seasons Association, Inc.	Construction	W-P	Sep-90	\$558,050	\$0
				\$13,402,128	\$12,063,263 \$25,465,391
TIOGA					\$25,405,551
Bloss Township Municipal Authority	Construction	W-MA	Nov-92	\$488,674	\$250,000
Blossburg Municipal Authority	Construction	W-MA	Mar-89	\$1,507,500	\$250,000
Charleston Township Municipal Authority	Construction	S-MA	May-13	\$5,557,767	\$250,000
Chatham Township Municipal Authority	Construction	S-MA	Apr-13	\$3,337,767	\$48,429
Delmar Township	Construction	S-M	Jul-96	\$148,553	\$131,603
Dietrich's Milk Products, Inc.	Construction	S-W	Sep-90	\$955,225	\$151,005
Duncan Township	Construction	S-M	Nov-13	\$955,225	\$1,654,110
Duncan Township Municipal Water Authority	Construction	W-MA	Jul-96	\$172,862	\$1,054,110
Elkland Borough Authority	Construction	W-MA	Nov-92	\$2,885,000	\$155,158
Elkland Borough Authority	Construction	S-MA	Mar-13	\$796,301	\$881,182
Elkland Borough Authority	Construction	S-MA	Apr-13	\$3,833,462	\$2,633,519
Hamilton Township	Construction	S-M	Mar-98	\$3,633,462	\$113,690
Hamilton Township	Construction	S-M	Jul-13	\$509,593	\$1,561,517
Hamilton Township Municipal Authority	Construction	W-MA	Oct-13		\$1,361,317
Heater's Mobile Home Park	Construction	W-IVIA		\$1,278,953 \$59,798	
Jackson Township Municipal Authority	D&E	S-MA	Apr-90 Jul-13	\$39,798	\$0 \$0
Knoxville Borough	Construction				
Knoxville Borough	Construction	W-M W-M	Nov-97 Jul-13	\$185,000 \$200,000	\$0 \$0
Lawrence Township Municipal Authority	Construction	S-MA	Jul-13	\$2,120,785	\$234,875
Liberty Area Municipal Authority	Construction		Nov-13		
		S-MA		\$3,179,907	\$1,553,093
Mansfield Borough Municipal Authority	Construction	S-MA	Sep-90	\$266,021	\$266,021
Mansfield Borough Municipal Authority	Construction	F-MA	Mar-95	\$710,100	\$0
Nelson Township Authority	Construction	S-MA	Nov-13	\$1,082,600	\$1,720,000
Nelson Township Authority	Construction	W-MA	Nov-13	\$0	\$571,410
Osceola Township Municipal Authority	Construction	W-MA	Oct-13	\$2,536,227	\$880,241
Richmond Township Municipal Authority	Construction	S-MA	Apr-90	\$482,300	\$270,509

Vision pres	Purpose	Sewer/Water	Approved	Loan	Grant
Project Richmond Township Municipal Authority	Construction	S-MA	Mar-00	\$82,988	\$0
Sullivan Township	Construction	S-M	Mar-98	\$370,376	\$286,123
Tioga Borough	Construction	S-M	Nov-95	\$353,000	\$175,000
Watrous Water Association	D&E	W-M	Jul-13	\$130,841	\$92,659
Wellsboro Municipal Authority	Construction	W-MA	Jul-90	\$2,660,781	\$0
Wellsboro Municipal Authority	Construction	F-MA	Mar-95	\$360,867	\$0
Wellsboro Municipal Authority	Construction	W-MA	Nov-13	\$2,587,613	\$0
Westfield Borough	Construction	S-M	Aug-89	\$258,125	\$258,125
Westfield Borough	Construction	W-M	Jul-95	\$219,870	\$0
Westfield Township Municipal Authority	D&E	S-MA	Jul-13	\$118,750	\$42,832
Westfield Township Municipal Authority	Construction	S-MA	Mar-13	\$0	\$1,497,853
				\$36,846,086	\$15,823,132
					\$52,669,218
UNION					
Buffalo Township Municipal Sewer Authority	Construction	S-MA	Mar-93	\$810,000	\$250,000
Buffalo Township Municipal Sewer Authority	D&E	S-MA	Mar-96	\$128,175	\$121,825
Buffalo Township Municipal Sewer Authority	Construction	S-MA	Jul-97	\$1,022,175	\$121,825
Gregg Township Municipal Authority	Construction	S-MA	Mar-93	\$2,097,325	\$250,000
Hartleton Borough	D&E	S-M	Nov-92	\$77,000	\$0
Hartleton Borough	Construction	S-M	Mar-94	\$952,350	\$250,000
Hartley Township Municipal Authority	Construction	S-MA	Jul-95	\$934,875	\$150,125
Lewis Township	Construction	S-M	Jul-90	\$319,435	\$319,435
Lewisburg Area Recreation Authority	Construction	F-MA	Mar-13	\$434,691	\$0
Mifflinburg Borough	Construction	S-M	Apr-13	\$7,204,595	\$637,905
New Berlin Municipal Authority	Construction	W-MA	Mar-13	\$1,220,000	\$0
New Berlin Municipal Authority	Construction	S-MA	Apr-13	\$5,836,599	\$654,191
Snyder County Conservation District	Construction	NPS-MA	Jul-13	\$0	\$119,833
Susquehanna Council, Inc., Boy Scouts of America	Construction	S-P	Nov-00	\$400,000	\$0
				\$21,437,220	\$2,875,139
					\$24,312,359
VENANGO			- 1		
Aqua PA	Construction				
		W-PIO	Jul-13	\$3,138,825	\$0
Barkeyville Municipal Authority	Construction	W-MA	Jul-13	\$603,267	\$433,333
Clintonville Borough Sewer and Water Authority	Construction Construction	W-MA W-MA	Jul-13 Oct-88	\$603,267 \$38,808	\$433,333 \$0
Clintonville Borough Sewer and Water Authority Cranberry-Venango County General Authority	Construction Construction Construction	W-MA W-MA W-MA	Jul-13 Oct-88 Apr-92	\$603,267 \$38,808 \$650,000	\$433,333 \$0 \$0
Clintonville Borough Sewer and Water Authority Cranberry-Venango County General Authority Cranberry-Venango County General Authority	Construction Construction Construction Construction	W-MA W-MA W-MA S-MA	Jul-13 Oct-88 Apr-92 Mar-13	\$603,267 \$38,808 \$650,000 \$1,393,067	\$433,333 \$0 \$0 \$0
Clintonville Borough Sewer and Water Authority Cranberry-Venango County General Authority Cranberry-Venango County General Authority Franklin City General Authority	Construction Construction Construction Construction Construction	W-MA W-MA W-MA S-MA W-MA	Jul-13 Oct-88 Apr-92 Mar-13 Dec-88	\$603,267 \$38,808 \$650,000 \$1,393,067 \$860,000	\$433,333 \$0 \$0 \$0 \$0 \$500,000
Clintonville Borough Sewer and Water Authority Cranberry-Venango County General Authority Cranberry-Venango County General Authority Franklin City General Authority Oil City	Construction Construction Construction Construction Construction Construction	W-MA W-MA W-MA S-MA W-MA W-M	Jul-13 Oct-88 Apr-92 Mar-13 Dec-88 Oct-88	\$603,267 \$38,808 \$650,000 \$1,393,067 \$860,000 \$565,000	\$433,333 \$0 \$0 \$0 \$0 \$500,000 \$0
Clintonville Borough Sewer and Water Authority Cranberry-Venango County General Authority Cranberry-Venango County General Authority Franklin City General Authority Oil City Oil City	Construction Construction Construction Construction Construction Construction Construction Construction	W-MA W-MA W-MA S-MA W-MA W-M S-M	Jul-13 Oct-88 Apr-92 Mar-13 Dec-88 Oct-88 Apr-90	\$603,267 \$38,808 \$650,000 \$1,393,067 \$860,000 \$565,000 \$460,150	\$433,333 \$0 \$0 \$0 \$500,000 \$0 \$0
Clintonville Borough Sewer and Water Authority Cranberry-Venango County General Authority Cranberry-Venango County General Authority Franklin City General Authority Oil City Oil City Oil City	Construction Construction Construction Construction Construction Construction Construction Construction Construction	W-MA W-MA S-MA W-MA W-MA W-M W-M S-M W-M	Jul-13 Oct-88 Apr-92 Mar-13 Dec-88 Oct-88 Apr-90 Mar-98	\$603,267 \$38,808 \$650,000 \$1,393,067 \$860,000 \$565,000 \$460,150 \$882,500	\$433,333 \$0 \$0 \$0 \$500,000 \$0 \$0
Clintonville Borough Sewer and Water Authority Cranberry-Venango County General Authority Cranberry-Venango County General Authority Franklin City General Authority Oil City Oil City Oil City Oil City	Construction	W-MA W-MA S-MA W-MA W-MA W-M S-M S-M W-M S-M	Jul-13 Oct-88 Apr-92 Mar-13 Dec-88 Oct-88 Apr-90 Mar-98 Jan-13	\$603,267 \$38,808 \$650,000 \$1,393,067 \$860,000 \$565,000 \$460,150 \$882,500 \$4,243,973	\$433,333 \$0 \$0 \$0 \$500,000 \$0 \$0 \$0
Clintonville Borough Sewer and Water Authority Cranberry-Venango County General Authority Cranberry-Venango County General Authority Franklin City General Authority Oil City Oil City Oil City Oil City Oil City Oil City	Construction	W-MA W-MA S-MA W-MA W-MA W-M S-M S-M W-M S-M W-M S-M S-M	Jul-13 Oct-88 Apr-92 Mar-13 Dec-88 Oct-88 Apr-90 Mar-98 Jan-13 Jan-13	\$603,267 \$38,808 \$650,000 \$1,393,067 \$860,000 \$565,000 \$460,150 \$882,500 \$4,243,973 \$4,867,482	\$433,333 \$0 \$0 \$0 \$500,000 \$0 \$0 \$0 \$0
Clintonville Borough Sewer and Water Authority Cranberry-Venango County General Authority Cranberry-Venango County General Authority Franklin City General Authority Oil City Oil City Oil City Oil City Oil City Pleasantville Borough	Construction	W-MA W-MA S-MA W-MA W-MA W-M S-M S-M W-M S-M S-M S-M S-M S-M	Jul-13 Oct-88 Apr-92 Mar-13 Dec-88 Oct-88 Apr-90 Mar-98 Jan-13 Jan-13 Oct-88	\$603,267 \$38,808 \$650,000 \$1,393,067 \$860,000 \$565,000 \$460,150 \$882,500 \$4,243,973 \$4,867,482 \$1,098,845	\$433,333 \$0 \$0 \$0 \$500,000 \$0 \$0 \$0 \$0 \$0 \$0
Clintonville Borough Sewer and Water Authority Cranberry-Venango County General Authority Cranberry-Venango County General Authority Franklin City General Authority Oil City Oil City Oil City Oil City Oil City Pleasantville Borough Pleasantville Borough	Construction	W-MA W-MA S-MA W-MA W-MA W-M S-M S-M W-M S-M S-M S-M S-M W-M	Jul-13 Oct-88 Apr-92 Mar-13 Dec-88 Oct-88 Apr-90 Mar-98 Jan-13 Jan-13 Oct-88 Jul-13	\$603,267 \$38,808 \$650,000 \$1,393,067 \$860,000 \$565,000 \$460,150 \$882,500 \$4,243,973 \$4,867,482 \$1,098,845 \$215,417	\$433,333 \$0 \$0 \$0 \$500,000 \$0 \$0 \$0 \$0 \$500,000 \$1,497,883
Clintonville Borough Sewer and Water Authority Cranberry-Venango County General Authority Cranberry-Venango County General Authority Franklin City General Authority Oil City Oil City Oil City Oil City Pleasantville Borough Pleasantville Borough Pleasantville Borough	Construction	W-MA W-MA S-MA W-MA W-MA W-M S-M S-M W-M S-M S-M S-M S-M S-M S-M S-M W-M	Jul-13 Oct-88 Apr-92 Mar-13 Dec-88 Oct-88 Apr-90 Mar-98 Jan-13 Jan-13 Oct-88 Jul-13 Jul-13	\$603,267 \$38,808 \$650,000 \$1,393,067 \$860,000 \$565,000 \$460,150 \$882,500 \$4,243,973 \$4,867,482 \$1,098,845 \$215,417 \$0	\$433,333 \$0 \$0 \$0 \$500,000 \$0 \$0 \$0 \$0 \$500,000 \$1,497,883 \$4,345,000
Clintonville Borough Sewer and Water Authority Cranberry-Venango County General Authority Cranberry-Venango County General Authority Franklin City General Authority Oil City Oil City Oil City Oil City Oil City Pleasantville Borough Pleasantville Borough Pleasantville Borough Pleasantville Borough	Construction	W-MA W-MA S-MA W-MA W-MA W-M S-M W-M S-M W-M S-M S-M S-M W-M S-M W-M W-M W-M	Jul-13 Oct-88 Apr-92 Mar-13 Dec-88 Oct-88 Apr-90 Mar-98 Jan-13 Jan-13 Oct-88 Jul-13 Jul-13 Jul-13	\$603,267 \$38,808 \$650,000 \$1,393,067 \$860,000 \$565,000 \$460,150 \$882,500 \$4,243,973 \$4,867,482 \$1,098,845 \$215,417 \$0 \$1,000,000	\$433,333 \$0 \$0 \$0 \$500,000 \$0 \$0 \$0 \$0 \$0 \$1,497,883 \$4,345,000 \$0
Clintonville Borough Sewer and Water Authority Cranberry-Venango County General Authority Cranberry-Venango County General Authority Franklin City General Authority Oil City Oil City Oil City Oil City Oil City Pleasantville Borough Pleasantville Borough Pleasantville Borough Pleasantville Borough Pleasantville Borough Pleasantville Borough	Construction	W-MA W-MA W-MA S-MA W-MA W-M S-M S-M W-M S-M S-M S-M W-M N-M S-M W-M	Jul-13 Oct-88 Apr-92 Mar-13 Dec-88 Oct-88 Apr-90 Mar-98 Jan-13 Jan-13 Oct-88 Jul-13 Jul-13 Jul-13 Apr-13	\$603,267 \$38,808 \$650,000 \$1,393,067 \$860,000 \$565,000 \$460,150 \$882,500 \$4,243,973 \$4,867,482 \$1,098,845 \$215,417 \$0 \$1,000,000 \$660,000	\$433,333 \$0 \$0 \$0 \$500,000 \$0 \$0 \$0 \$0 \$500,000 \$1,497,883 \$4,345,000 \$0
Clintonville Borough Sewer and Water Authority Cranberry-Venango County General Authority Cranberry-Venango County General Authority Franklin City General Authority Oil City Oil City Oil City Oil City Oil City Pleasantville Borough Pleasantville Borough Pleasantville Borough Pleasantville Borough Pleasantville Borough Rouseville Borough Rouseville Borough	Construction	W-MA W-MA W-MA S-MA W-MA W-M S-M W-M S-M S-M S-M S-M W-M S-M S-M S-M W-M S-M S-M S-M W-M S-M S-M	Jul-13 Oct-88 Apr-92 Mar-13 Dec-88 Oct-88 Apr-90 Mar-98 Jan-13 Jan-13 Oct-88 Jul-13 Jul-13 Jul-13 Apr-13 Oct-13	\$603,267 \$38,808 \$650,000 \$1,393,067 \$860,000 \$565,000 \$460,150 \$882,500 \$4,243,973 \$4,867,482 \$1,098,845 \$215,417 \$0 \$1,000,000 \$660,000	\$433,333 \$0 \$0 \$0 \$500,000 \$0 \$0 \$0 \$0 \$500,000 \$1,497,883 \$4,345,000 \$0 \$0 \$1,162,500
Clintonville Borough Sewer and Water Authority Cranberry-Venango County General Authority Cranberry-Venango County General Authority Franklin City General Authority Oil City Oil City Oil City Oil City Pleasantville Borough Pleasantville Borough Pleasantville Borough Pleasantville Borough Pleasantville Borough Rouseville Borough Rouseville Borough	Construction	W-MA W-MA W-MA S-MA W-MA W-M S-M W-M S-M S-M S-M S-M W-M S-M S-M W-M S-M W-M NPS-M W-M NPS-M	Jul-13 Oct-88 Apr-92 Mar-13 Dec-88 Oct-88 Apr-90 Mar-98 Jan-13 Jan-13 Oct-88 Jul-13 Jul-13 Jul-13 Jul-13 Sep-90	\$603,267 \$38,808 \$650,000 \$1,393,067 \$860,000 \$565,000 \$460,150 \$882,500 \$4,243,973 \$4,867,482 \$1,098,845 \$215,417 \$0 \$1,000,000 \$660,000 \$0 \$973,496	\$433,333 \$0 \$0 \$0 \$500,000 \$0 \$0 \$0 \$0 \$500,000 \$1,497,883 \$4,345,000 \$0 \$0 \$1,162,500 \$84,024
Clintonville Borough Sewer and Water Authority Cranberry-Venango County General Authority Cranberry-Venango County General Authority Franklin City General Authority Oil City Oil City Oil City Oil City Oil City Pleasantville Borough Pleasantville Borough Pleasantville Borough Pleasantville Borough Pleasantville Borough Rouseville Borough Rouseville Borough Sandycreek Township	Construction	W-MA W-MA W-MA S-MA W-MA W-M S-M W-M S-M S-M S-M S-M W-M S-M W-M S-M W-M S-M W-M S-M	Jul-13 Oct-88 Apr-92 Mar-13 Dec-88 Oct-88 Apr-90 Mar-98 Jan-13 Jan-13 Oct-88 Jul-13 Jul-13 Jul-13 Apr-13 Oct-13 Sep-90 Mar-94	\$603,267 \$38,808 \$650,000 \$1,393,067 \$860,000 \$565,000 \$460,150 \$882,500 \$4,243,973 \$4,867,482 \$1,098,845 \$215,417 \$0 \$1,000,000 \$660,000 \$0 \$973,496 \$170,000	\$433,333 \$0 \$0 \$0 \$500,000 \$0 \$0 \$0 \$0 \$500,000 \$1,497,883 \$4,345,000 \$0 \$1,162,500 \$84,024
Clintonville Borough Sewer and Water Authority Cranberry-Venango County General Authority Cranberry-Venango County General Authority Franklin City General Authority Oil City Oil City Oil City Oil City Pleasantville Borough Pleasantville Borough Pleasantville Borough Pleasantville Borough Pleasantville Borough Rouseville Borough Rouseville Borough Sandycreek Township Sandycreek Township General Authority	Construction	W-MA W-MA W-MA S-MA W-MA W-M S-M W-M S-M S-M S-M W-M S-M W-M S-M W-M S-M W-M NPS-M W-M NPS-M S-M W-M NPS-M	Jul-13 Oct-88 Apr-92 Mar-13 Dec-88 Oct-88 Apr-90 Mar-98 Jan-13 Jan-13 Oct-88 Jul-13 Jul-13 Jul-13 Apr-13 Oct-13 Sep-90 Mar-94 Sep-90	\$603,267 \$38,808 \$650,000 \$1,393,067 \$860,000 \$565,000 \$460,150 \$882,500 \$4,243,973 \$4,867,482 \$1,098,845 \$215,417 \$0 \$1,000,000 \$660,000 \$973,496 \$170,000 \$150,825	\$433,333 \$0 \$0 \$0 \$500,000 \$0 \$0 \$0 \$0 \$500,000 \$1,497,883 \$4,345,000 \$0 \$0 \$1,162,500 \$84,024 \$0 \$0
Clintonville Borough Sewer and Water Authority Cranberry-Venango County General Authority Cranberry-Venango County General Authority Franklin City General Authority Oil City Oil City Oil City Oil City Oil City Pleasantville Borough Pleasantville Borough Pleasantville Borough Pleasantville Borough Pleasantville Borough Rouseville Borough Rouseville Borough Sandycreek Township Sandycreek Township General Authority Sugarcreek Borough	Construction	W-MA W-MA W-MA S-MA W-MA W-M S-M W-M S-M S-M W-M S-M W-M S-M W-M S-M W-M NPS-M S-M W-M S-M S-M W-M S-M S-M W-M S-M	Jul-13 Oct-88 Apr-92 Mar-13 Dec-88 Oct-88 Apr-90 Mar-98 Jan-13 Jan-13 Oct-88 Jul-13 Jul-13 Apr-13 Oct-13 Sep-90 Mar-94 Sep-90 Nov-13	\$603,267 \$38,808 \$650,000 \$1,393,067 \$860,000 \$565,000 \$460,150 \$882,500 \$4,243,973 \$4,867,482 \$1,098,845 \$215,417 \$0 \$1,000,000 \$660,000 \$973,496 \$170,000 \$150,825 \$4,900,100	\$433,333 \$0 \$0 \$0 \$500,000 \$0 \$0 \$0 \$0 \$500,000 \$1,497,883 \$4,345,000 \$0 \$1,162,500 \$84,024 \$0 \$0
Clintonville Borough Sewer and Water Authority Cranberry-Venango County General Authority Cranberry-Venango County General Authority Franklin City General Authority Oil City Oil City Oil City Oil City Oil City Pleasantville Borough Pleasantville Borough Pleasantville Borough Pleasantville Borough Pleasantville Borough Rouseville Borough Rouseville Borough Sandycreek Township Sandycreek Township General Authority Sugarcreek Borough Sugarcreek Borough	Construction	W-MA W-MA W-MA S-MA W-MA W-M S-M W-M S-M S-M S-M W-M S-M W-M NPS-M W-M NPS-M S-M W-M NPS-M NPS-M W-M NPS-M NPS-M W-M NPS-M NPS-M W-M NPS-M W-M NPS-M	Jul-13 Oct-88 Apr-92 Mar-13 Dec-88 Oct-88 Apr-90 Mar-98 Jan-13 Jan-13 Oct-88 Jul-13 Jul-13 Apr-13 Oct-13 Sep-90 Mar-94 Sep-90 Nov-13 Mar-13	\$603,267 \$38,808 \$650,000 \$1,393,067 \$860,000 \$565,000 \$460,150 \$882,500 \$4,243,973 \$4,867,482 \$1,098,845 \$215,417 \$0 \$1,000,000 \$660,000 \$973,496 \$170,000 \$150,825 \$4,900,100 \$2,167,985	\$433,333 \$0 \$0 \$0 \$500,000 \$0 \$0 \$0 \$0 \$0 \$0 \$500,000 \$1,497,883 \$4,345,000 \$0 \$0 \$1,162,500 \$84,024 \$0 \$0 \$0 \$0
Clintonville Borough Sewer and Water Authority Cranberry-Venango County General Authority Cranberry-Venango County General Authority Franklin City General Authority Oil City Oil City Oil City Oil City Oil City Pleasantville Borough Pleasantville Borough Pleasantville Borough Pleasantville Borough Pleasantville Borough Rouseville Borough Rouseville Borough Sandycreek Township Sandycreek Township General Authority Sugarcreek Borough	Construction	W-MA W-MA W-MA S-MA W-MA W-M S-M W-M S-M S-M W-M S-M W-M S-M W-M S-M W-M NPS-M S-M W-M S-M S-M W-M S-M S-M W-M S-M	Jul-13 Oct-88 Apr-92 Mar-13 Dec-88 Oct-88 Apr-90 Mar-98 Jan-13 Jan-13 Oct-88 Jul-13 Jul-13 Apr-13 Oct-13 Sep-90 Mar-94 Sep-90 Nov-13	\$603,267 \$38,808 \$650,000 \$1,393,067 \$860,000 \$565,000 \$460,150 \$882,500 \$4,243,973 \$4,867,482 \$1,098,845 \$215,417 \$0 \$1,000,000 \$660,000 \$0 \$973,496 \$170,000 \$150,825 \$4,900,100 \$2,167,985 \$6,798,000	\$433,333 \$0 \$0 \$0 \$500,000 \$0 \$0 \$0 \$0 \$0 \$0 \$500,000 \$1,497,883 \$4,345,000 \$0 \$1,162,500 \$84,024 \$0 \$0 \$0 \$0 \$0 \$0 \$0 \$0 \$0 \$0
Clintonville Borough Sewer and Water Authority Cranberry-Venango County General Authority Cranberry-Venango County General Authority Franklin City General Authority Oil City Oil City Oil City Oil City Oil City Pleasantville Borough Pleasantville Borough Pleasantville Borough Pleasantville Borough Pleasantville Borough Rouseville Borough Rouseville Borough Sandycreek Township Sandycreek Township General Authority Sugarcreek Borough Sugarcreek Borough	Construction	W-MA W-MA W-MA S-MA W-MA W-M S-M W-M S-M S-M S-M W-M S-M W-M NPS-M W-M NPS-M S-M W-M NPS-M NPS-M W-M NPS-M NPS-M W-M NPS-M NPS-M W-M NPS-M W-M NPS-M	Jul-13 Oct-88 Apr-92 Mar-13 Dec-88 Oct-88 Apr-90 Mar-98 Jan-13 Jan-13 Oct-88 Jul-13 Jul-13 Apr-13 Oct-13 Sep-90 Mar-94 Sep-90 Nov-13 Mar-13	\$603,267 \$38,808 \$650,000 \$1,393,067 \$860,000 \$565,000 \$460,150 \$882,500 \$4,243,973 \$4,867,482 \$1,098,845 \$215,417 \$0 \$1,000,000 \$660,000 \$973,496 \$170,000 \$150,825 \$4,900,100 \$2,167,985	\$433,333 \$0 \$0 \$0 \$500,000 \$0 \$0 \$0 \$0 \$0 \$0 \$500,000 \$1,497,883 \$4,345,000 \$0 \$1,162,500 \$84,024 \$0 \$0 \$0 \$1,257,015 \$0 \$9,779,755
Clintonville Borough Sewer and Water Authority Cranberry-Venango County General Authority Franklin City General Authority Oil City Oil City Oil City Oil City Oil City Pleasantville Borough Pleasantville Borough Pleasantville Borough Pleasantville Borough Pleasantville Borough Rouseville Borough Rouseville Borough Sandycreek Township Sandycreek Borough Sugarcreek Borough Sugarcreek Borough Sugarcreek Borough	Construction	W-MA W-MA W-MA S-MA W-MA W-M S-M W-M S-M S-M S-M W-M S-M W-M NPS-M W-M NPS-M S-M W-M NPS-M NPS-M W-M NPS-M NPS-M W-M NPS-M NPS-M W-M NPS-M W-M NPS-M	Jul-13 Oct-88 Apr-92 Mar-13 Dec-88 Oct-88 Apr-90 Mar-98 Jan-13 Jan-13 Oct-88 Jul-13 Jul-13 Apr-13 Oct-13 Sep-90 Mar-94 Sep-90 Nov-13 Mar-13	\$603,267 \$38,808 \$650,000 \$1,393,067 \$860,000 \$565,000 \$460,150 \$882,500 \$4,243,973 \$4,867,482 \$1,098,845 \$215,417 \$0 \$1,000,000 \$660,000 \$0 \$973,496 \$170,000 \$150,825 \$4,900,100 \$2,167,985 \$6,798,000	\$433,333 \$0 \$0 \$0 \$500,000 \$0 \$0 \$0 \$0 \$0 \$0 \$500,000 \$1,497,883 \$4,345,000 \$0 \$1,162,500 \$84,024 \$0 \$0 \$0 \$0 \$0 \$0 \$0 \$0 \$0 \$0
Clintonville Borough Sewer and Water Authority Cranberry-Venango County General Authority Cranberry-Venango County General Authority Franklin City General Authority Oil City Oil City Oil City Oil City Oil City Pleasantville Borough Pleasantville Borough Pleasantville Borough Pleasantville Borough Pleasantville Borough Rouseville Borough Rouseville Borough Sandycreek Township Sandycreek Township General Authority Sugarcreek Borough Sugarcreek Borough	Construction	W-MA W-MA W-MA S-MA W-MA W-M S-M W-M S-M S-M S-M W-M S-M W-M NPS-M W-M NPS-M S-M W-M NPS-M NPS-M W-M NPS-M NPS-M W-M NPS-M NPS-M W-M NPS-M W-M NPS-M	Jul-13 Oct-88 Apr-92 Mar-13 Dec-88 Oct-88 Apr-90 Mar-98 Jan-13 Jan-13 Oct-88 Jul-13 Jul-13 Apr-13 Oct-13 Sep-90 Mar-94 Sep-90 Nov-13 Mar-13	\$603,267 \$38,808 \$650,000 \$1,393,067 \$860,000 \$565,000 \$460,150 \$882,500 \$4,243,973 \$4,867,482 \$1,098,845 \$215,417 \$0 \$1,000,000 \$660,000 \$0 \$973,496 \$170,000 \$150,825 \$4,900,100 \$2,167,985 \$6,798,000	\$433,333 \$0 \$0 \$0 \$500,000 \$0 \$0 \$0 \$0 \$0 \$0 \$500,000 \$1,497,883 \$4,345,000 \$0 \$1,162,500 \$84,024 \$0 \$0 \$0 \$0 \$0 \$0 \$0 \$0 \$0 \$0

Product	D	CTW-4	4	T	Count
Project  Project Valley Area Authority	Purpose	Sewer/Water	Approved	<b>Loan</b>	Grant
Brokenstraw Valley Area Authority Brokenstraw Valley Area Authority	Construction Construction	S-MA	Jul-99	\$10,011,500	\$0 \$1,000,000
Brokenstraw Valley Area Authority	Construction	S-MA S-MA	Mar-00	\$9,997,982	\$1,000,000
Columbus Township General Authority	Construction	S-MA	Jan-13 Jul-13	\$2,191,035 \$156,050	\$457,809
Conewango Township	Construction	S-M	Mar-93		\$250,000
Eldred Township	Construction	S-M		\$1,630,750 \$340,030	\$2,224,920
North Warren Municipal Authority	Construction	W-MA	Jul-13 Oct-13	\$2,280,000	\$2,224,920
North Warren Municipal Authority	Construction	W-MA	Jun-88	\$2,280,000	\$0 \$0
North Warren Municipal Authority	Construction	S-MA	Sep-90	\$2,982,677	\$101,226
Pine Grove Township	Construction	S-M	May-13	\$1,300,000	\$101,226
Sheffield Township Municipal Authority	Construction	W-MA	Oct-88	\$1,300,000	\$0 \$0
Sheffield Township Municipal Authority	D&E	S-MA	Jul-13	\$1,130,000	\$0
Sheffield Township Municipal Authority	Construction	S-MA	Apr-13	\$5,513,571	\$2,256,712
Sugar Grove Area Sewer Authority	Construction	S-MA	Jul-13	\$2,053,313	\$1,099,437
Tidioute Borough	Construction	W-M	Jun-88	\$2,033,313	\$1,099,457
Torpedo Wire & Strip, Inc.	Construction	S-P	Jan-91	\$132,726	\$0
Warren City	Construction	S-M	Apr-90	\$132,720	\$175,000
Warren City	Construction	S-M	Jan-13	\$19,491,723	\$4,508,277
Youngsville Borough	Construction	S-M	Nov-00	\$1,703,000	\$4,500,277
Tourigsvine borough	Collsti uction	3-141	1107-00	\$62,744,207	\$12,053,381
				\$02,744,207	\$74,797,588
WASHINGTON					\$1 <del>1</del> ,191,500
Beallsville Borough	Construction	S-M	Dec-89	\$99,000	\$175,000
Bentleyville Municipal Authority	Construction	W-MA	Aug-89	\$256,850	\$83,150
Bentleyville Municipal Authority	Construction	W-MA	Jul-13	\$180,200	\$05,150
Blaine Township	D&E	S-M	Jul-00	\$100,200	\$0
Burgettstown-Smith Township Joint Sewage Auth.	D&E	S-MA	Jul-93	\$350,000	\$0
Burgettstown-Smith Township Joint Sewage Auth.	Construction	S-MA	Apr-13	\$2,607,456	\$0
California Borough	Construction	F-M	Jul-96	\$703,620	\$0
California Borough	Construction	S-M	Jan-13	\$6,891,070	\$0
Canonsburg-Houston Joint Authority	Construction	S-MA	Apr-90	\$2,915,000	\$0
Carroll Township Authority	Construction	S-MA	Jan-13	\$940,000	\$0
Carroll Township Authority	Construction	S-MA	Jul-93	\$843,300	\$0
Cecil Township Municipal Authority	Construction	W-MA	Sep-90	\$76,754	\$39,549
Centerville Borough Sanitary Authority	Construction	S-MA	Dec-89	\$1,307,800	\$500,000
Charleroi Borough	Construction	F-M	Jul-13	\$5,300,000	\$0
Charleroi Borough Authority	Construction	W-MA	Oct-88	\$150,000	\$0
Charleroi Borough Authority	Construction	W-MA	Apr-92	\$3,887,605	\$0
Charleroi Borough Authority	Construction	W-MA	Nov-92	\$276,202	\$250,000
Charleroi Borough Authority	Construction	S-MA	Jul-95	\$5,836,900	\$0
Charleroi Borough Authority	Construction	W-MA	Nov-97	\$412,645	\$0
Charleroi Borough Authority	Construction	W-MA	Mar-99	\$1,032,500	\$0
Charleroi Borough Authority	Construction	W-MA	Jul-13	\$8,887,000	\$0
Charleroi Borough Authority	Construction	W-MA	Apr-13	\$4,800,000	\$0
Chartiers Township	Construction	S-M	Nov-13	\$396,393	\$0
Chartiers Township	Construction	S-M	Apr-13	\$2,000,000	\$0
Claysville Donegal Joint Municipal Authority	Construction	W-MA	Sep-90	\$2,494,600	\$250,000
Coal Center Borough	Construction	S-M	Mar-93	\$446,480	\$250,000
Donora Borough	Construction	S-M	Mar-13	\$2,145,000	\$0
East Bethlehem Township Municipal Authority	D&E	S-MA	Mar-93	\$350,000	\$0
Fallowfield Township Municipal Authority	Construction	S-MA	Mar-89	\$318,950	\$0
Fallowfield Township Municipal Authority	Construction	S-MA	Nov-98	\$6,136,600	\$0
Fallowfield Township Municipal Authority	Construction	S-MA	Nov-98	\$2,628,450	\$0
Hanover Township Sewer Authority	Construction	S-MA	Jul-13	\$6,204,479	\$295,521
Hanover Township Sewer Authority	Construction	S-MA	Oct-13	\$9,009,550	\$961,509
Independence-Cross Creek Joint Sewer Authority	D&E	S-MA	Jul-13	\$93,000	\$520,000
Independence-Cross Creek Joint Sewer Authority	Construction	S-MA	Apr-13	\$3,675,000	\$11,744,000
Marianna Borough	Construction	W-M	Mar-89	\$600,000	\$0
				,	

Project	Purpose	Sewer/Water	Approved	Loan	Grant
Marianna Borough	Construction	W-M	Jul-94	\$112,500	\$112,500
Mid Mon Valley Water Pollution Control Authority	Construction	F-MA	Jul-94 Jul-13		
Mid Mon Valley Water Pollution Control Authority  Mid Mon Valley Water Pollution Control Authority				\$376,422	\$0 \$0
	Construction	S-MA	Jul-13	\$2,159,457	
Midway Sewage Authority	D&E	S-MA	Mar-99	\$350,000	\$0
Mon Valley Sewage Authority	Construction	S-MA	Jul-94	\$290,200	\$0
Mon Valley Sewage Authority	Construction	S-MA	Jul-94	\$91,800	\$0
Monongahela City	Construction	S-M	Mar-00	\$577,500	\$577,500
Monongahela City	Construction	S-M	Jul-13	\$3,296,000	\$0
Monongahela City Municipal Authority	Construction	S-MA	Jul-00	\$1,710,000	\$1,000,000
Monongahela City Municipal Authority	Construction	S-MA	May-13	\$5,952,100	\$0
Monongahela City Municipal Authority	Construction	S-MA	Apr-13	\$3,527,000	\$0
Mount Pleasant Township	Construction	W-M	Dec-89	\$1,932,071	\$250,000
New Eagle Borough Municipal Sewer Authority	Construction	S-MA	Mar-98	\$6,096,850	\$0
New Eagle Borough Municipal Sewer Authority	Construction	S-MA	Mar-13	\$626,694	\$1,131,766
New Eagle Borough Municipal Sewer Authority	Construction	S-MA	Jul-13	\$227,600	\$0
North Franklin Township	Construction	F-M	Nov-13	\$246,092	\$0
North Strabane Township Municipal Authority	Construction	S-MA	Apr-90	\$256,045	\$0
Pennsylvania American Water Company	Construction	W-P	Nov-97	\$3,250,000	\$0
Pennsylvania American Water Company	Construction	W-P	Mar-13	\$4,400,000	\$0
Pennsylvania American Water Company	Construction	W-P	Apr-13	\$12,150,000	\$0
Peters Creek Sanitary Authority	Construction	S-MA	Apr-91	\$198,587	\$0
Peters Township Sanitary Authority	Construction	S-MA	Oct-88	\$409,420	\$0
Peters Township Sanitary Authority	Construction	S-MA	Sep-90	\$171,076	\$0
Peters Township Sanitary Authority	Construction	S-MA	Nov-13	\$421,015	\$0
South Strabane Township Sanitary Authority	Construction	S-MA	Oct-91	\$260,000	\$260,000
South Strabane Township Sanitary Authority	Construction	S-MA	Mar-98	\$583,904	\$0
South Strabane Township Sanitary Authority	Construction	S-MA	Nov-98	\$466,453	\$0
South Strabane Township Sanitary Authority	Construction	S-MA	May-13	\$357,575	\$0
Southwestern PA Water Authority	Construction	W-MA	Jul-13	\$105,956	\$1,869,344
Tri County Joint Municipal Authority	Construction	W-MA	Aug-89	\$591,500	\$0
Tri County Joint Municipal Authority	Construction	W-MA	Nov-95	\$333,622	\$0
Tri County Joint Municipal Authority	Construction	W-MA	Nov-99	\$4,827,000	\$0
Tri County Joint Municipal Authority	Construction	W-MA	May-13	\$1,027,000	\$263,687
Tri County Joint Municipal Authority	Construction	W-MA	Oct-13	\$3,719,267	\$205,007
Union Township	Construction	W-M	Dec-89	\$375,008	\$42,025
Union Township	D&E	S-M	Jul-00	\$253,000	\$42,025
Union Township	Construction	S-M	Jul-00	\$4,148,103	\$761,991
Vestaburg-New Hill Joint Authority	Construction	S-MA	Jul-13	\$2,913,644	\$395,356
Washington City	Construction	F-M	Mar-97	\$1,900,000	\$393,336
Washington East Washington Joint Authority	Construction	S-MA			
			Dec-88	\$2,800,000	\$0
West Alexander-Donegal Joint Municipal Authority	D&E	S-MA	Jul-00	\$112,000	\$0
West Alexander-Donegal Joint Municipal Authority	Construction	S-MA	Nov-13	\$953,948	\$2,453,552
West Finley Township	Construction	W-M	Jul-95	\$290,499	\$124,646
West Pike Run Township	Construction	S-M	Aug-89	\$660,117	\$500,000
				\$158,939,842	\$24,811,096
					\$183,750,938
WAYNE					
Aqua PA	Construction	W-P	Sep-90	\$1,290,000	\$250,000
Aqua PA	Construction	W-P	Nov-99	\$375,000	\$0
Aqua PA	Construction	W-P	Mar-13	\$1,456,750	\$0
Aqua PA	Construction	W-P	Apr-13	\$1,419,525	\$0
Beach Lake Municipal Authority	Construction	S-MA	Nov-13	\$1,064,943	\$123,750
Beach Lake Municipal Authority	Construction	S-MA	Jul-13	\$1,052,073	\$1,733,333
Camp Starlight, Inc.	Construction	S-P	Nov-13	\$418,000	\$0
Camp Weequahic, Inc.	Construction	S-P	Nov-13	\$480,000	\$0
Central Wayne Regional Authority	Construction	S-MA	Jan-13	\$12,549,300	\$5,050,700
Central Wayne Regional Authority	Construction	S-MA	Jul-13	\$0	\$6,872,000
Cherry Ridge Sewer Authority	D&E	S-MA	Oct-91	\$146,924	\$0
J J				,	90

		o bu			
Project	Purpose	Sewer/Water	Approved	Loan	Grant
Cherry Ridge Sewer Authority	Construction	S-MA	Nov-93	\$1,603,900	\$250,000
Honesdale Borough	Construction	S-M	Apr-90	\$2,505,000	\$0
Honesdale Generalidated Mater Generalia	Construction	S-M	Mar-13	\$1,639,614	\$1,814,386
Honesdale Consolidated Water Company	Construction	W-P	Mar-96	\$3,372,000	\$0
Manchester Township Sewer & Water Authority	D&E	S-MA	Jan-91	\$236,782	\$0
Manchester Township Sewer & Water Authority South Wayne County Water and Sewer Authority	Construction Construction	S-MA W-MA	Jul-94	\$888,876	\$250,000
Texas Township Municipal Authority	Construction	S-MA	Jul-13	\$1,152,500 \$145,731	\$0 \$32,269
Texas Township Municipal Authority	Construction	S-MA	Sep-90		-
Waymart Area Authority	Construction	S-MA	Nov-93 Jul-13	\$259,600 \$1,334,021	\$0 \$0
Woodland Hills Association	Construction	W-P	Mar-00	\$1,334,021	\$0 \$0
South Wayne County Water and Sewer Authority	Construction	S-MA	Oct-12	\$10,000,000	\$0
South Wayne County Water and Sewer Authority	Construction	W-MA	Oct-12	\$9,862,181	\$0 \$0
South wayne county water and sewer nathority	Collsti uction	VV 1V171	OCT 12	\$53,402,720	\$16,376,438
				\$33,102,720	\$69,779,158
WESTMORELAND					ψου, 110,100
	Construction	CMA	Can OO	¢24C 247	¢Ω
Allegheny Township Municipal Authority	Construction	S-MA	Sep-90	\$246,347	\$0
Allegheny Township Municipal Authority	Construction Construction	S-MA	Nov-96	\$712,148	\$0 \$0
Allegheny Township Municipal Authority		S-MA S-MA	Nov-96	\$411,269	\$0 \$0
Allegheny Township Municipal Authority	Construction Construction		Nov-97	\$2,157,183	\$0 \$0
Allegheny Township Municipal Authority  Allegheny Township Municipal Authority	Construction	S-MA S-MA	Mar-13	\$839,111	\$0 \$0
Arnold City	Construction	S-MA	Jul-13 Nov-97	\$3,531,953 \$417,575	\$0 \$0
Arnoid City Arona Borough	Construction	S-M			\$0
Blairsville Municipal Authority	Construction	W-MA	Jul-13 Mar-13	\$271,376 \$947,900	\$1,841,624 \$0
Blue Ridge Mushroom Farm, Inc.	Construction	S-P	Jul-98	\$146,600	\$0 \$0
Borough of Trafford	Construction	S-M	Jan-14	\$1,804,716	\$3,695,284
Commonwealth Renewable Energy, Inc.	Construction	S-IVI	Mar-96	\$5,000,000	\$5,695,264
Derry Borough	Construction	S-M	Apr-92	\$1,750,500	\$0
Derry Borough	Construction	S-M	May-13	\$2,314,920	\$0 \$0
Derry Borough	Construction	F-M	May-13	\$2,445,665	\$0
Derry Borough Municipal Authority	Construction	W-M	Jun-88	\$300,000	\$0
Derry Borough Municipal Authority	Construction	W-MA	Jul-00	\$820,853	\$0
Derry Township Municipal Authority	Construction	S-MA	Mar-89	\$475,100	\$0
Derry Township Municipal Authority	Construction	S-MA	Apr-90	\$267,000	\$0
Derry Township Municipal Authority	Construction	S-MA	Nov-96	\$1,103,250	\$0
Duraloy Tech, Inc.	Construction	S-P	Nov-98	\$200,000	\$0
East Huntingdon Township	Construction	S-M	Nov-98	\$1,421,500	\$0
East Vandergrift Borough	Construction	S-M	Jul-13	\$3,681,737	\$901,263
Franklin Township Municipal Sanitary Authority	Construction	S-MA	Jul-90	\$4,980,050	\$0
Franklin Township Municipal Sanitary Authority	Construction	S-MA	Nov-96	\$790,000	\$0
Franklin Township Municipal Sanitary Authority	Construction	S-MA	Jul-00	\$5,900,000	\$0
Greater Greensburg Sewage Authority	Construction	S-MA	Mar-13	\$2,598,780	\$2,875,793
Greater Greensburg Sewage Authority	Construction	S-MA	Oct-88	\$41,600	\$0
Greater Greensburg Sewage Authority	Construction	S-MA	Dec-89	\$5,172,095	\$0
Hempfield Township	Construction	F-M	Mar-95	\$908,969	\$0
Hempfield Township	Construction	F-M	Jul-95	\$269,101	\$0
Hempfield Township Municipal Authority	Construction	S-MA	Jun-88	\$559,160	\$0
Hempfield Township Municipal Authority	Construction	S-MA	Jun-88	\$1,198,455	\$0
Hempfield Township Municipal Authority	Construction	S-MA	Jun-88	\$1,501,081	\$0
Hempfield Township Municipal Authority	Construction	S-MA	Jun-88	\$308,686	\$0
Hempfield Township Municipal Authority	Construction	S-MA	Oct-88	\$60,425	\$0
Hempfield Township Municipal Authority	Construction	S-MA	Dec-88	\$207,868	\$64,809
Hempfield Township Municipal Authority	Construction	S-MA	Dec-88	\$940,700	\$344,300
Hempfield Township Municipal Authority	Construction	S-MA	Dec-89	\$424,136	\$0
Hempfield Township Municipal Authority	Construction	S-MA	Apr-90	\$302,500	\$0
Hempfield Township Municipal Authority	Construction	S-MA	Jan-91	\$369,749	\$0
Hempfield Township Municipal Authority	Construction	S-MA	Nov-93	\$3,588,200	\$0

Irwin Borough Construction S-M May-13 \$768,000 \$832	\$0 \$0 \$0 \$0 \$0 \$0 \$0 \$0 \$0 9,643 2,000 0,000 \$0 \$0 0,943 \$0
Hempfield Township Municipal AuthorityConstructionS-MAMar-13\$5,703,279Hempfield Township Municipal AuthorityConstructionS-MAMar-13\$5,950,000Hempfield Township Municipal AuthorityConstructionS-MANov-13\$2,525,800Highridge Water AuthorityConstructionW-MAMar-89\$818,000Highridge Water AuthorityConstructionW-MANov-97\$1,470,100Highridge Water AuthorityConstructionW-MAJul-13\$2,439,315Hyde Park BoroughConstructionS-MMar-13\$388,257\$425Irwin BoroughConstructionS-MMay-13\$768,000\$832Irwin BoroughConstructionS-MApr-13\$5,250,000\$750	\$0 \$0 \$0 \$0 \$0 \$0 9,643 2,000 0,000 \$0 \$0
Hempfield Township Municipal AuthorityConstructionS-MAMar-13\$5,950,000Hempfield Township Municipal AuthorityConstructionS-MANov-13\$2,525,800Highridge Water AuthorityConstructionW-MAMar-89\$818,000Highridge Water AuthorityConstructionW-MANov-97\$1,470,100Highridge Water AuthorityConstructionW-MAJul-13\$2,439,315Hyde Park BoroughConstructionS-MMar-13\$388,257\$425Irwin BoroughConstructionS-MMay-13\$768,000\$832Irwin BoroughConstructionS-MApr-13\$5,250,000\$750	\$0 \$0 \$0 \$0 \$0 9,643 2,000 0,000 \$0 \$0
Hempfield Township Municipal AuthorityConstructionS-MANov-13\$2,525,800Highridge Water AuthorityConstructionW-MAMar-89\$818,000Highridge Water AuthorityConstructionW-MANov-97\$1,470,100Highridge Water AuthorityConstructionW-MAJul-13\$2,439,315Hyde Park BoroughConstructionS-MMar-13\$388,257\$425Irwin BoroughConstructionS-MMay-13\$768,000\$832Irwin BoroughConstructionS-MApr-13\$5,250,000\$750	\$0 \$0 \$0 \$0 9,643 2,000 0,000 \$0 \$0
Highridge Water AuthorityConstructionW-MAMar-89\$818,000Highridge Water AuthorityConstructionW-MANov-97\$1,470,100Highridge Water AuthorityConstructionW-MAJul-13\$2,439,315Hyde Park BoroughConstructionS-MMar-13\$388,257\$429Irwin BoroughConstructionS-MMay-13\$768,000\$832Irwin BoroughConstructionS-MApr-13\$5,250,000\$750	\$0 \$0 \$0 9,643 2,000 0,000 \$0 \$0
Highridge Water Authority Construction W-MA Nov-97 \$1,470,100 Highridge Water Authority Construction W-MA Jul-13 \$2,439,315 Hyde Park Borough Construction S-M Mar-13 \$388,257 \$429 Irwin Borough Construction S-M May-13 \$768,000 \$833 Irwin Borough Construction S-M Apr-13 \$5,250,000 \$750	\$0 \$0 9,643 2,000 0,000 \$0 \$0 0,943
Highridge Water AuthorityConstructionW-MAJul-13\$2,439,315Hyde Park BoroughConstructionS-MMar-13\$388,257\$429Irwin BoroughConstructionS-MMay-13\$768,000\$832Irwin BoroughConstructionS-MApr-13\$5,250,000\$750	\$0 9,643 2,000 0,000 \$0 \$0 0,943
Hyde Park Borough         Construction         S-M         Mar-13         \$388,257         \$429           Irwin Borough         Construction         S-M         May-13         \$768,000         \$832           Irwin Borough         Construction         S-M         Apr-13         \$5,250,000         \$750	9,643 2,000 0,000 \$0 \$0 0,943
Irwin Borough         Construction         S-M         May-13         \$768,000         \$832           Irwin Borough         Construction         S-M         Apr-13         \$5,250,000         \$750	2,000 0,000 \$0 \$0 0,943
Irwin Borough Construction S-M Apr-13 \$5,250,000 \$750	0,000 \$0 \$0 0,943
	\$0 \$0 0,943
	\$0 0,943
Jeannette City Municipal Authority Construction S-MA Mar-13 \$632,000	0,943
· · · ·	
Jeannette City Municipal Authority Construction S-MA Oct-13 \$4,120,000	
Jeannette County Municipal Authority Construction S-MA Jan-13 \$2,993,181 \$5,284	
Kiski Valley Water Pollution Control Authority Construction S-MA Jul-13 \$2,620,800	\$0
Latrobe Municipal Authority Construction S-MA Jan-91 \$1,903,412	\$0
Latrobe Municipal Authority Construction W-MA Jul-94 \$694,235	\$0
Latrobe Municipal Authority Construction S-MA Nov-13 \$599,000	\$0
Ligonier Municipal Authority Construction W-MA Oct-88 \$1,550,000	\$0
Ligonier Municipal Authority Construction W-MA Jul-13 \$530,000	\$0
Ligonier Township Municipal Authority Construction S-MA Mar-13 \$250,000	\$0
Ligonier Township Municipal Authority Construction S-MA Oct-13 \$4,781,023	\$0
Ligonier Township Municipal Authority Construction W-MA Oct-12 \$3,050,000	\$0
Lower Burrell City Municipal Authority Construction S-MA Jul-90 \$2,183,616	\$0
Manor Borough Construction S-M Aug-89 \$117,359	\$0
Manor Borough Construction S-M Oct-12 \$2,660,000	\$0
McCutcheon Enterprises, Inc.  Construction  S-P  Mar-99  \$2,743,674	\$0
Mount Pleasant Municipal Authority Construction S-MA Dec-89 \$4,250,927	\$0
Mount Pleasant Municipal Authority Construction S-MA Oct-13 \$2,505,750	\$0
Municipal Authority of the City of New Kensington Construction W-MA Oct-13 \$6,739,150	\$0
New Florence St. Clair Township Sewage Authority D&E S-MA Jul-00 \$350,000	\$0
New Florence St. Clair Township Sewage Authority Construction S-MA Jul-13 \$3,694,326 \$2,109	
	0,000
New Kensington City Municipal Authority D&E W-MA Apr-90 \$350,000	\$0
New Kensington City Municipal Authority Construction W-MA Oct-91 \$14,480,000	\$0
New Kensington City Municipal Authority Construction W-MA Mar-99 \$3,798,813	\$0
New Kensington City Municipal Authority Construction W-MA Mar-13 \$1,414,430	\$0
New Kensington City Municipal Authority Construction W-MA Jan-13 \$1,870,660	\$0
New Kensington City Municipal Authority Construction W-MA Oct-13 \$972,000	\$0
New Kensington City Municipal Sanitary Authority Construction S-MA Mar-98 \$689,590	\$0
New Kensington City Municipal Sanitary Authority Construction S-MA Jul-00 \$5,295,564	\$0
New Kensington City Municipal Sanitary Authority Construction S-MA Jul-00 \$504,436	\$0
North Belle Vernon Borough Construction S-M Mar-13 \$3,702,173 \$2,218	8,827
North Huntingdon Township Municipal Authority Construction S-MA Apr-90 \$1,226,850	\$0
North Huntingdon Township Municipal Authority Construction S-MA Mar-00 \$4,735,573	\$0
Penn Township Construction S-M Jan-91 \$407,520	\$0
Penn Township Construction F-M Jul-98 \$597,570	\$0
Penn Township Construction F-M Jul-00 \$238,000	\$0
Penn Township Construction F-M Nov-13 \$806,920	\$0
Penn Township Construction F-M Mar-13 \$1,325,000	\$0
Penn Township Sewage Authority Construction S-MA Jul-98 \$1,453,500	\$0
Rostraver Township Sewage Authority Construction S-MA Dec-89 \$299,558	\$0
Rostraver Township Sewage Authority Construction S-MA Mar-00 \$1,224,000	\$0
Rostraver Township Sewage Authority Construction S-MA Mar-00 \$1,485,143 \$1,000	0,000
Rostraver Township Sewage Authority Construction S-MA Jan-13 \$9,529,931 \$1,470	
Rostraver Township Sewage Authority Construction S-MA Jul-13 \$9,404,890 \$1,599	
Scottdale Borough Construction S-M Oct-13 \$1,357,488	\$0
Seward St. Clair Township Sanitary Authority D&E S-MA Mar-97 \$255,000	\$0

Project	Purpose	Sewer/Water	Approved	Loan	Grant
Seward St. Clair Township Sanitary Authority	Construction	S-MA	Mar-98	\$3,058,877	\$286,123
Smithton Borough Municipal Authority	Construction	S-MA	Mar-97	\$1,548,140	\$250,000
Sony Electronics, Inc.	Construction	S-P	Apr-91	\$10,515,000	\$0
Sony Electronics, Inc.	Construction	S-P	Jul-98	\$2,296,650	\$0
Sutersville-Sewickley Municipal Sewage Authority	Construction	S-MA	Mar-13	\$4,200,533	\$2,746,452
Tri-Community Water and Sewer Authority	Construction	S-MA	Oct-88	\$4,050,000	\$500,000
Unity Township	Construction	F-M	Mar-13	\$960,000	\$0
Unity Township	Construction	F-M	May-13	\$386,135	\$0
Unity Township Municipal Authority	Construction	S-MA	Jul-93	\$315,890	\$0
Unity Township Municipal Authority	Construction	S-MA	Mar-94	\$718,567	\$0
Unity Township Municipal Authority	Construction	S-MA	Mar-13	\$1,285,690	\$0
Vandergrift Borough	Construction	S-M	Oct-13	\$0	\$4,175,000
Vandergrift Borough	Construction	S-M	Jul-94	\$205,384	\$0
Vandergrift Borough	Construction	S-M	Jul-94	\$101,500	\$0
Vandergrift Borough	Construction	S-M	Jul-97	\$616,624	\$0
Vandergrift Borough	Construction	S-M	Apr-13	\$8,231,355	\$2,648,965
Washington Township Municipal Authority	Construction	S-MA	Nov-13	\$1,376,500	\$0
Washington Township Municipal Authority	Construction	S-MA	Jul-13	\$3,260,200	\$0
Washington Township Municipal Authority	Construction	S-MA	Jul-13	\$3,175,550	\$0
Wen-Dell Mobile Home Park	Construction	S-P	Jul-00	\$261,301	\$0
West Leechburg Borough	Construction	S-M	Apr-92	\$228,500	\$0
West Leechburg Borough	Construction	S-M	Jul-13	\$400,000	\$0
Western Westmoreland Municipal Authority	Construction	S-MA	Nov-13	\$2,160,940	\$0
Westmoreland County Industrial Park Authority	Construction	S-MA	Jul-13	\$304,400	\$0
Westmoreland County Municipal Authority	Construction	W-MA	Jul-93	\$14,500,000	\$0
Westmoreland County Municipal Authority	Construction	W-MA	Jul-00	\$1,008,399	\$0
Westmoreland County Municipal Authority	Construction	W-MA	Jul-13	\$960,990	\$0
Westmoreland County Municipal Authority	Construction	W-MA	Nov-13	\$5,397,911	\$0
Westmoreland County Municipal Authority	Construction	W-MA	Jul-13	\$762,000	\$0
Westmoreland County Municipal Authority	Construction	W-MA	Mar-13	\$545,000	\$0
Westmoreland County Municipal Authority	Construction	W-MA	Jul-13	\$101,090	\$0
Westmoreland County Municipal Authority	Construction	W-MA	Jul-13	\$2,443,000	\$0
Westmoreland County Municipal Authority	Construction	W-MA	Mar-13	\$1,617,500	\$0
Westmoreland County Municipal Authority	Construction	W-MA	Apr-13	\$4,750,000	\$0
Youngstown Borough Municipal Authority	Construction	W-MA	Jul-93	\$370,600	\$0
Youngwood Borough Authority	Construction	S-MA	Aug-89	\$275,000	\$0
Youngwood Borough Authority	Construction	S-MA	Nov-95	\$239,750	\$0
Youngwood Borough Authority	Construction	S-MA	Mar-13	\$326,900	\$0
Youngwood Borough Authority	Construction	S-MA	Jul-13	\$2,985,395	\$0
				\$292,706,284	\$36,380,432
THINOLINIC					\$329,086,716
WYOMING	Ct	THE DIO	M 10	#0FF C4F	ΦO
Aqua PA	Construction	W-PIO	Mar-13	\$975,645	\$0
Clarendon Acres Water Company	Construction	W-PNIO	Jan-13	\$332,140	\$0
Factoryville Borough	Construction	S-M	Jan-91	\$173,097	\$0
Factoryville Borough	Construction	NPS-M	Jul-13	\$0	\$85,600
Laceyville Borough Joint Municipal Authority	D&E	S-MA	Sep-90	\$178,159	\$0
Laceyville Borough Joint Municipal Authority	Construction	S-MA	Apr-92	\$1,681,316	\$250,000
Little Washington Wastewater Company	Construction	S-P	Jul-13	\$265,337	\$0
Little Washington Wastewater Company Machanan Revoyale	Construction	S-PIO	Apr-13	\$814,285	\$370,715
Meshoppen Borough	Construction	W-M	Nov-97	\$963,020	\$174,000
Nicholson Borough Authority	D&E	S-MA	Mar-13	\$356,000	\$0
Nicholson Borough Authority	Construction	S-MA	Jan-13	\$3,426,370	\$617,630
Washington Park Water Company, Inc.	Construction	W-P	Nov-94	\$553,163	\$0
				\$9,718,532	\$1,497,945
VODV					\$11,216,477
YORK  Ped Tion Municipal Authority	Construction	7A7 3 # A	Amm 10	¢1E COC 2E2	
Red Lion Municipal Authority	Construction	W-MA	Apr-13	\$15,606,350	\$0

Project	Purpose	Sewer Water	Approved	Loan	Grant
York County Rail Trail Authority	Construction	NPS-MA	Apr-13	\$0	\$921,656
Abbottstown Paradise Joint Sewer Authority	Construction	S-MA	Mar-95	\$718,209	\$0
Conewago Township Sewer Authority	D&E	S-MA	Dec-89	\$350,000	\$0
Conewago Township Sewer Authority	Construction	S-MA	Jan-91	\$6,150,000	\$500,000
Conewago Township Sewer Authority	Construction	S-MA	Nov-13	\$691,500	\$0
Conewago Township Sewer Authority	Construction	S-MA	Nov-13	\$3,184,500	\$0
Delta Borough	Construction	S-M	Mar-94	\$1,613,397	\$0
Delta Borough	Construction	S-M	Jul-94	\$1,613,397	\$0
Delta Borough	Construction	S-M	Jul-94	\$860,000	\$0
East Prospect Borough Authority	D&E	S-M	Apr-90	\$65,000	\$0
East Prospect Borough Authority	Construction	S-MA	Apr-91	\$1,160,578	\$0
Franklintown Borough Municipal Authority	Construction	W-MA	Apr-92	\$103,500	\$103,500
Hanover Borough	Construction	S-M	May-13	\$2,285,500	\$0
Jackson Township Sewer Authority	Construction	S-MA	Jul-98	\$5,611,784	\$0
LG Potato Chip Company	Construction	S-P	Apr-90	\$262,310	\$0
North Hopewell Township	Construction	NPS-M	Jul-13	\$0	\$749,976
Railroad Borough	D&E	S-M	Jul-90	\$45,158	\$0
Railroad Borough	Construction	W-M	Oct-91	\$283,049	\$0
Railroad Borough	Construction	S-M	Apr-92	\$640,342	\$250,000
Springfield Township Sewer Authority	Construction	S-MA	Jul-13	\$957,900	\$0
Stewartstown Borough Authority	Construction	S-MA	Mar-13	\$392,838	\$434,712
Windsor Borough Authority	Construction	W-MA	Jul-13	\$514,394	\$0
Wrightsville Borough Municipal Authority	Construction	W-MA	Mar-89	\$1,150,000	\$0
York Township	Construction	NPS-M	Jul-13	\$0	\$460,673
York Water Company	Construction	W-P	Nov-98	\$800,000	\$0
				\$45,059,706	\$3,420,517 \$48,480,223

\$6,319,209,959 \$931,476,686 \$7,250,686,645

**Grand Total** 

# PENNSYLVANIA INFRASTRUCTURE INVESTMENT AUTHORITY (Component Unit of the Commonwealth of Pennsylvania)

**FINANCIAL STATEMENTS** 

YEARS ENDED JUNE 30, 2014 AND 2013

### PENNSYLVANIA INFRASTRUCTURE INVESTMENT AUTHORITY

#### YEARS ENDED JUNE 30, 2014 AND 2013

## TABLE OF CONTENTS

	<u>Page</u>
Independent Auditors' Report	1 - 3
Management's Discussion and Analysis	4 - 9
Basic Financial Statements	
Statements of Net Position Statements of Revenues, Expenses, and Changes in Net Position Statements of Cash Flows	10 11 12 - 13
Notes to Financial Statements	14 - 25
Other Supplemental Information	
Notes to Fund Schedules	27
Federal Clean Water State Revolving Loan Fund Schedules of Net Position Schedules of Revenues, Expenses, and Changes in Net Position Schedules of Cash Flows	28 29 30
Federal Drinking Water State Revolving Loan Fund Schedules of Net Position Schedules of Revenues, Expenses, and Changes in Net Position Schedules of Cash Flows	31 32 33
Schedules of Delinquent Loans	34
Independent Auditors' Report on Internal Control Over Financial Reporting and on Compliance and Other Matters Based on an Audit of Financial Statements Performed in Accordance with Government Auditing Standards	35 - 36

## Zelenkofske Axelrod LLC

#### INDEPENDENT AUDITORS' REPORT

Board of Directors Pennsylvania Infrastructure Investment Authority Harrisburg, Pennsylvania

#### **Report on the Financial Statements**

We have audited the accompanying financial statements of the business-type activities of the PENNSYLVANIA INFRASTRUCTURE INVESTMENT AUTHORITY ("PENNVEST"), a component unit of the Commonwealth of Pennsylvania, as of and for the years ended June 30, 2014 and 2013, and the related notes to the financial statements, which collectively comprise PENNVEST's basic financial statements as listed in the table of contents.

#### Management's Responsibility for the Financial Statements

Management is responsible for the preparation and fair presentation of these financial statements in accordance with accounting principles generally accepted in the United States of America; this includes the design, implementation, and maintenance of internal control relevant to the preparation and fair presentation of financial statements that are free from material misstatement, whether due to fraud or error.

#### Auditors' Responsibility

Our responsibility is to express an opinion on these financial statements based on our audits. We conducted our audits in accordance with auditing standards generally accepted in the United States of America and the standards applicable to financial audits contained in *Government Auditing Standards*, issued by the Comptroller General of the United States. Those standards require that we plan and perform the audits to obtain reasonable assurance about whether the financial statements are free from material misstatement.

An audit involves performing procedures to obtain audit evidence about the amounts and disclosures in the financial statements. The procedures selected depend on the auditors' judgment, including the assessment of the risks of material misstatement of the financial statements, whether due to fraud or error. In making those risk assessments, the auditors consider internal control relevant to the entity's preparation and fair presentation of the financial statements in order to design audit procedures that are appropriate in the circumstances, but not for the purpose of expressing an opinion on the effectiveness of the entity's internal control. Accordingly, we express no such opinion. An audit also includes evaluating the appropriateness of accounting policies used and the reasonableness of significant accounting estimates made by management, as well as evaluating the overall presentation of the financial statements.

We believe that the audit evidence we have obtained is sufficient and appropriate to provide a basis for our audit opinion.

# Zelenkofske Axelrod LLC

Board of Directors Pennsylvania Infrastructure Investment Authority

#### **Opinion**

In our opinion, the financial statements referred to above present fairly, in all material respects, the financial position of the business-type activities of PENNVEST, as of June 30, 2014 and 2013, and the changes in financial position and cash flows thereof for the years then ended in accordance with accounting principles generally accepted in the United States of America.

#### Adoption of Governmental Accounting Standards Board Principles

As discussed in Note 1 to the financial statements, during the fiscal year ending June 30, 2014, PENNVEST adopted the provisions of Governmental Accounting Standards Board's Statement No. 65, "Items Previously Reported as Assets and Liabilities", Statement No. 66, "Technical Corrections – 2012 – An Amendment of GASB Statements No. 10 and No. 62", Statement No. 67, "Financial Reporting for Pension Plans – an amendment of GASB Statement No. 25", and Statement No. 70, "Accounting and Financial Reporting for Nonexchange Financial Guarantees". Our opinion is not modified with respect to this matter.

#### Other Matters

#### Required Supplementary Information

Accounting principles generally accepted in the United States of America require that the Management's Discussion and Analysis on pages 4 through 9 be presented to supplement the basic financial statements. Such information, although not a part of the basic financial statements, is required by the Governmental Accounting Standards Board, who considers it to be an essential part of financial reporting for placing the basic financial statements in an appropriate operational, economic, or historical context. We have applied certain limited procedures to the required supplementary information in accordance with auditing standards generally accepted in the United States of America, which consisted of inquiries of management about the methods of preparing the information and comparing the information for consistency with management's responses to our inquiries, the basic financial statements, and other knowledge we obtained during our audit of the basic financial statements. We do not express an opinion or provide any assurance on the information because the limited procedures do not provide us with sufficient evidence to express an opinion or provide any assurance.

#### Other Information

Our audit was conducted for the purpose of forming opinions on the financial statements that collectively comprise PENNVEST's basic financial statements. The Other Supplemental Information on pages 27 through 34 is presented for purposes of additional analysis and is not a required part of the basic financial statements.

# Zelenkofske Axelrod LLC

Board of Directors Pennsylvania Infrastructure Investment Authority

The Other Supplemental Information on pages 27-33 is the responsibility of management and was derived from and relate directly to the underlying accounting and other records used to prepare the basic financial statements. Such information has been subjected to the auditing procedures applied in the audit of the basic financial statements and certain additional procedures, including comparing and reconciling such information directly to the underlying accounting and other records used to prepare the basic financial statements or to the basic financial statements themselves, and other additional procedures in accordance with auditing standards generally accepted in the United States of America. In our opinion, the Other Supplementary Information on pages 27 through 33 is fairly stated in all material respects in relation to the basic financial statements as a whole.

The Schedules of Delinquent Loans on page 34 has not been subject to auditing procedures applied in the audit of the financial statements and, accordingly, we do not express an opinion or provide any assurance on it.

#### Other Reporting Required by Government Auditing Standards

In accordance with *Government Auditing Standards*, we have also issued our report dated October 27, 2014, on our consideration of PENNVEST's internal control over financial reporting and on our tests of its compliance with certain provisions of laws, regulations, contracts, and grant agreements and other matters. The purpose of that report is to describe the scope of our testing of internal control over financial reporting and compliance and the results of that testing, and not to provide an opinion on internal control over financial reporting or on compliance. That report is an integral part of an audit performed in accordance with *Government Auditing Standards* in considering PENNVEST's internal control over financial reporting and compliance.

ZELENKOFSKE AXELROD LLC

Lebenhofste apalval LLC

Harrisburg, Pennsylvania October 27, 2014

#### MANAGEMENT'S DISCUSSION AND ANALYSIS

This section of Pennsylvania Infrastructure Investment Authority's (PENNVEST) annual financial report presents the Management's Discussion and Analysis (MD&A) of PENNVEST's financial performance during the fiscal year that ended June 30, 2014. It is intended to be read in conjunction with the PENNVEST financial statements and accompanying notes, which follow this section.

For comparative purposes, certain prior year amounts have been reclassified to conform to the current year presentation.

#### FINANCIAL HIGHLIGHTS

PENNVEST continued to make use of commercial paper to fund participant loans. The use of commercial paper is much like the use General Obligation bonds. As of June 30, 2014 \$51.0 million of commercial paper was outstanding.

Total Net Position increased by \$114.7 million and Total Assets increased by \$152.5 million this year. The Current Portion of Liabilities was impacted by an increase in short-term obligation of \$41.0 million.

The last of the funds awarded under The American Reinvestment Recover Act (ARRA) was received in current fiscal year.

#### OVERVIEW OF THE FINANCIAL STATEMENTS

This annual report consists of three parts; Management's Discussion and Analysis, financial statements, and other supplemental information. The financial statements also include notes that explain in more detail some of the information in the financial statements. The MD&A serves as an introduction to the basic financial statements and other supplementary information and presents management's examination and analysis of PENNVEST's financial condition and performance.

#### REQUIRED FINANCIAL STATEMENTS

The financial statements of PENNVEST report information about PENNVEST using accounting methods similar to those used by private sector companies. These statements offer short-term and long-term financial information about its activities.

The Statements of Net Position includes all of PENNVEST's assets and liabilities and provides information about investments, revenue bonds, and federal government payments. All of the current year's revenues are accounted for in the Statements of Revenues, Expenses and Changes in Net Position. These statements measure the fiscal conditions of PENNVEST operations over the past year and can be used to determine whether PENNVEST has remained creditworthy and in a positive financial order. The final required financial statements are the Statements of Cash Flows. The primary purpose of these statements is to provide information about PENNVEST's cash receipts and cash payments, net changes in cash resulting from operations, investing, and financing activities and provides answers to such questions as, where did the cash come from, what was the cash used for, and what was the change in cash balance during the report period.

#### FINANCIAL ANALYSIS

The issued report provides comparative statements for a two-year period. This presentation enables a reader to determine by category the basic analysis of a year's activity. The Statements of Net Position, and the Statements of Revenues, Expenses, and Changes in Net Position report information about PENNVEST and provide an excellent examination of financial performance. These two statements report the net position of PENNVEST and the changes in them. Over time, increases or decreases in PENNVEST's net position is one gauge of whether its financial health is improving or deteriorating. This alone will not provide the total picture of financial health but it is a good indicator. Additional information such as the status of assets and liabilities and the reduction in long-term debt will provide a larger picture of the status of fiscal health. The following table summarizes the changes in net position between fiscal years ending June 30, 2014 and 2013.

Table 1 (Thousands)
ASSETS

	2014	2013	Dollar Change	Percent Change	
Current Assets Non-current Assets	\$ 1,286,480 2,293,227	\$ 1,291,948 2,135,298	\$ (5,468) 157,929	-0.4% 7.4%	
Total Assets	\$ 3,579,707	\$ 3,427,246	\$ 152,461	4.4%	
Current Portion of Liabilities Non-current Liabilities	\$ 90,519 202,159	\$ 39,439 215,472	\$ 51,080 (13,313)	129.5% -6.2%	
Total Liabilities	\$ 292,678	\$ 254,911	\$ 37,767	14.8%	
Total Net Position	\$ 3,287,029	\$ 3,172,335	\$ 114,694	3.6%	

The above table provides several financial indicators that depict the fiscal health of PENNVEST. First, total net position increased this year by 3.6%. The Federal Clean Water State Revolving Fund has a significant impact on the total net position line, as it represents 56.6% of the total net position. This reflects the strength of the Federal Clean Water program in total net position.

Current assets showed a minimal decrease from 2013. Increases in investment – securities lending collateral (\$7.7 million), investments (\$53.9 million) and due from the Commonwealth of Pennsylvania (\$17.9 million) were offset by decreases in cash and cash equivalents (\$18.7 million), and loans receivable current (\$66.9 million).

Non-Current Assets increased by 7.4% or by \$157.9 million. PENNVEST is a Revolving Loan Program. In a Revolving Loan Program, principal and interest payments received from borrowers are recycled back into the Program and are available for future loan disbursements. The ability to encumber against future year revenues is critical for a revolving program. Non-current Loans Receivable, gross, are those future loans that are due in more than one year. The Non-Current Asset total is reduced by the Allowance for loan losses which is \$49.2 million for the year ended June 30, 2014. Loan loss allowance is an estimate of the amount of Loans Receivable that will not be collected and is not realized in operations.

Total Liabilities increased by 14.8% or by \$37.8 million. The increase in Liabilities is impacted by an increase of \$41.0 million in short-term liabilities, as Pennvest had increased outstanding Commercial Paper at June 30, 2014 as compared to June 30, 2013.

The Securities lending obligation, as described in footnote 2, accounts for 25.3% of Total Current Portion of Liabilities. Excluding the securities lending obligation, total current portion of liabilities increased 179.5% in 2014, as a result of the additional Commercial Paper outstanding at the end of 2014. With the exclusion of securities lending obligation, Total Liabilities increased by 12.6% or by \$30.1 million in 2014.

The PENNVEST Program financial picture reflects continued growth this year. The total net position growth of 3.6% or \$114.7 million is bolstered by the Clean Water State Revolving Fund net position of \$1.9 billion which represents 56.6% of Total Net Position of \$3.3 billion. Supported by the Clean Water State Revolving Fund federal program, the PENNVEST Program continues to show sustained growth.

#### OPERATING REVENUES AND EXPENSES

The Program has not received Commonwealth appropriations for operations since 1996. The cost of the Program has been funded from investment earnings, the repayment of loans, and allowable federal administrative expenses.

Table 2 (Thousands)
Operating Revenue and Expenses

Oporatii	.9	o vonao an	u _,	.poooo			_
						Dollar	Percent
		2014		2013		Change	Change
Operating Revenues Interest on Loan Receivables ARRA Federal Grants Other Federal and State	\$	35,854 234 45,072	\$	34,991 2,257 18,457	\$	863 (2,023) 26,615	2.5% -89.6% 144.2%
Total Operating Revenues	\$	81,160	\$	55,705	\$	25,455	45.7%
Operating Expenses Administration Interest and amortization expense ARRA "Principal Forgiveness" to program participants Grants/"principal forgiveness" to program participants	\$	16,862 2,175 234 68,253	\$	13,680 1,754 2,257 66,636	\$	3,182 421 (2,023) 1,617	23.3% 24.0% -89.6% 2.4%
Total Operating Expenses	\$	87,524	\$		\$	3,197	3.8%
	Ψ	•	Ψ	•	Ψ	•	
Provision for Loan Losses		12,948		(10,290)		23,238	-225.8%
Nonoperating Revenues		64,433		40,077		24,356	60.8%
Capital Contributions		69,573		228,969		(159,396)	-69.6%
Increase in Net Position	\$	114,694	\$	250,714	\$	(136,020)	-54.3%

The operating portion of the American Reinvestment Recover Act (ARRA) funding was reduced by \$2.0 million, as a result of the ARRA funding being in its final year in 2014. The Operating Revenues, before Provision for Loan Losses of \$81.2 million were driven by the Other Federal and State operating Grants of \$45.1 million, and interest repayments on loans of \$35.9 million. The Other Federal and State operating grants increased \$26.6 million or 144.2% primarily because of an increase funding from Environmental Stewardship fund and the Marcellus Legacy fund.

The Total Operating Expenses had modest increase of 3.8%. Grants to program participants increased in 2014 by \$1.6 million or 2.4%. This increase was based on the use of the additional funding from the Environmental Stewardship fund and the Marcellus Legacy fund to fund grants to program participants. PENNVEST grant funding enables economic challenged borrowers to fund projects that otherwise would not be obtainable.

#### Table 3 (Thousands) Loan Loss Allowance

Loan Loss Allowance	2014		2014 2013 Dollar Change		<b>2014</b> 2013 Dollar Char		Dollar Change		2013 Dollar Change		Percent Change
CWSRF DWSRF State and Revenue Bonds	\$	30,792 4,537 13,854	\$	21,183 4,096 10,956	\$	9,609 441 2,898	45.4% 10.8% 26.5%				
Total Program	\$	49,183	\$	36,235	\$	12,948	35.7%				

Table 3 examines the loan loss allowance for each of the loan portfolios of PENNVEST. The largest change was noted in the Clean Water State Revolving Fund loan program of \$9.6 million. The CWSRF loan loss allowance is 62.6% of the total current year Provision for loan losses. The State and Revenue Bonds loan loss allowance increased by 26.5% or by \$2.9 million. The Drinking Water State Revolving Fund loan loss allowance reflects an increase of \$.4 million. The loan loss is an allowance in the balance sheet, which reflects the amount, which in management's judgment establishes an adequate allowance to report possible losses on loans.

### Table 4 (Thousands) Loan Portfolio by Risk Code

Risk Codes	2014	2013	Dollar Change	Percent Change
Speculative Concern High Rate Impact Concern Service User Non-Speculative	\$ 759,882 99,366 18,212 1,623,367	\$ 471,673 57,491 9,591 1,857,025	\$ 288,209 41,875 8,621 (233,658)	61.1% 72.8% 89.9% -12.6%
Total Loan Portfolio	\$ 2,500,827	\$ 2,395,780	\$ 105,047	4.4%

Table 4 depicts the PENNVEST loan portfolios, excluding On-Lot Loans, by risk code classification which is one of the calculations for the loan loss allowance. The largest dollar change occurred in the Speculative project rating. This risk code represented \$759.9 million or 30.4% of the 2014 total. One of the largest percent change was in the Concern Service User of 89.9%. This code represents the concern of service user rates of the borrower of PENNVEST funds. The rating of Non-Speculative reflects that the projects receiving this rating are not suspect financially to be able to repay their PENNVEST loan. Overall the risk assessment of the loan portfolio remains good as the Non-Speculative rating represents 64.9% of the total.

#### **REVENUES**

As PENNVEST is a Revolving Loan Program, it is essential that loan repayments be made in a timely manner. Over 99.9% of all loans in every PENNVEST portfolio are submitting repayments electronically with the electronic fund transfer program offered under the Automatic Clearing House (ACH) system; however, funds have to be available for payment in the borrowers' accounts. By all accounts, the PENNVEST ACH system is working and funds are available for repayment. Table 5 illustrates the loan receipts by the different loan portfolios of PENNVEST.

### Table 5 (Thousands) Loan Receipts from Customers

Loan receipts	2014	2013	Dollar Change	Percent Change
CWSRF Federal Loans	104,524	137,373	(32,849)	-23.9%
DWSRF Federal Loans	43,743	38,605	5,138	13.3%
State and Revenue Bond Loans	64,795	76,521	(11,726)	-15.3%
Totals	\$ 213,062	\$ 252,499	\$ (39,437)	-15.6%

As can be observed from Table 5, loan receipts vary for each of the PENNVEST portfolios. These receipts are categorized as deposits that do not include any transfers. The CWSRF Federal Clean Water Program had the largest dollar collection this year of \$104.5 million or 49.1% of the total collected. The CWSRF is a major portfolio in the PENNVEST program. The DWSRF Program continues to reflect a steady growth in loan receipts, with 2014 receipts totaling \$43.7 million or 20.5% of the total loan receipts. Total loan receipts decreased by \$39.4 million.

### Table 6 (Thousands) Loan Disbursements to Customers

Loan disbursements	2014	2013	Dollar Change	Percent Change
CWSRF Federal Loans	145,645	123,760	21,885	17.7%
DWSRF Federal Loans	61,513	50,461	11,052	21.9%
State and Revenue Bond Loans	74,301	53,623	20,678	38.6%
All Portfolios Disbursements	\$ 281,459	\$ 227,844	\$ 53,615	23.5%

Table 6 is an illustration of the PENNVEST disbursements to customers. The total disbursement of \$281.5 million reflects an increase of \$53.6 million from last year or an increase of 23.5%. The State and Revenue Bond disbursements had increased from the previous year by \$20.7 million or 38.6%. The CWSRF Federal Disbursement reflects an increase of 17.7% and represents 51.7% of total disbursements. The Drinking Water Disbursements increased by 21.9% and is 21.9% of the total disbursements.

#### **LONG-TERM DEBT ADMINISTRATION**

At June 30, 2014, PENNVEST had \$1.6 million of general debt outstanding. Debt decreased 39.5% from the previous year. The following is a summary of revenue bond activity for the 2013-2014 fiscal year.

#### Table 7 (Thousands)

Outstanding debt July 1, 2013	\$ 3,984
Less: Principal payments	(2,295)
Add:	
Net change in unamortized premium	(114)
Outstanding debt at June 30, 2014	\$ 1,575

See footnote 6 to the financial statements for detailed descriptions of the outstanding debt and the current year activity.

#### **Future Programs under Development**

#### Commercial Paper Programs

PENNVEST established a Commercial Paper program in 2010-2011 in our Commonwealth program. This mechanism allows PENNVEST to better manage our cash flows so that funds on hand with the Commonwealth Treasurer can be invested for a longer term and a higher rate than would otherwise be the case.

In the existing Commonwealth Commercial Paper program, a change in the Comptroller's Loan Accounting system in late winter 2012-13 allowed the Trustee to disburse funds directly to the borrower rather than transferring the CP proceeds to the state Treasury for disbursement.

PENNVEST plans to expand its Commercial Paper program to both the CWSRF and DWSRF programs during 2014-2015.

#### **Nutrient Trading**

PENNVEST continues to further develop the Nutrient Credit Trading Program during 2013-2014 as a clearing house for nitrogen and phosphorous credits and to also facilitate Bilateral Agreements between credit producers and municipalities wanting to purchase the credits outside of the auction process.

#### Loan Guarantee Program

During 2014-15 PENNVEST will be developing a Loan Guarantee program to supplement it's loan program. This will allow PENNVEST to provide further assistance to the borrowers when the cost of the project is more than PENNVEST can lend. The Loan Guarantee will allow the borrowers to find private financing for the balance of a project with a reduced interest rate.

#### **CONTACTING PENNVEST'S DIRECTOR OF FINANCIAL MANAGEMENT**

This financial report is designed to provide bondholders, investors, creditors, and federal and state agencies with a general overview of PENNVEST's finances and to demonstrate PENNVEST's accountability as a governmental agency. If you have any questions about this report or need additional financial information, contact Beverly Reinhold, Deputy Executive Director, Financial Management, PENNVEST, 22 South Third Street, Harrisburg, PA 17101.

## PENNSYLVANIA INFRASTRUCTURE INVESTMENT AUTHORITY STATEMENTS OF NET POSITION JUNE 30, 2014 AND 2013 (IN THOUSANDS)

		2014		2013
ASSETS Current Assets: Cash and cash equivalents Investment - securities lending collateral Investments Loans receivable, gross Accrued interest receivable Due from Commonwealth of Pennsylvania Due from federal government	\$	41,006 22,904 1,024,374 174,448 3,419 18,095 2,234	\$	59,679 15,254 970,448 241,373 3,120 151 1,923
Total Current Assets		1,286,480		1,291,948
Noncurrent Assets: Loans receivable, gross Allowance for loan losses Due from Commonwealth of Pennsylvania		2,327,410 (49,183) 15,000		2,156,533 (36,235) 15,000
Total Noncurrent Assets		2,293,227		2,135,298
Total Assets	\$	3,579,707	\$	3,427,246
LIABILITIES Current Liabilities:    Accounts payable    Accrued interest payable    Due to Commonwealth of Pennsylvania    Unearned revenue    Securities lending obligation    Short-term obligations    Compensated absences    Current portion of revenue bonds payable	\$	482 - 14,515 - 22,869 51,000 78 1,575	\$	2,238 61 9,470 60 15,235 10,000 80 2,295
Total Current Liabilities  Noncurrent Liabilities:  Due to Commonwealth of Pennsylvania  Compensated absences  Noncurrent revenue bonds payable  Other Noncurrent liabilities  Total Noncurrent Liabilities		90,519 201,117 383 - 659 202,159		39,439 212,885 339 1,689 559
				215,472 254,911
Total Liabilities  NET POSITION Restricted: Federal clean water revolving loan program Federal drinking water revolving loan program Unrestricted Total net position		1,860,225 603,945 822,859 3,287,029	\$	1,760,748 571,609 839,978 3,172,335
ו טומו ווכו שטפונוטוו	Φ	3,201,029	φ	J, 172,JJ

# PENNSYLVANIA INFRASTRUCTURE INVESTMENT AUTHORITY STATEMENTS OF REVENUES, EXPENSES, AND CHANGES IN NET POSITION YEARS ENDED JUNE 30, 2014 AND 2013 (IN THOUSANDS)

	2014			2013		
Operating Revenues Interest on loans receivable ARRA federal "principal forgiveness" grants Other federal and state	\$	35,854 234 45,072	\$	34,991 2,257 18,457		
Operating Revenues before Provision for Loan Losses		81,160		55,705		
Provision for loan losses		12,948		(10,290)		
Net Operating Revenues		68,212		65,995		
Operating Expenses Administration Interest and amortization expense ARRA federal "principal forgiveness" to program participants Grants/"principal forgiveness" to program participants  Total Operating Expenses		16,862 2,175 234 68,253		13,680 1,754 2,257 66,636		
Operating Loss  Nonoperating Revenues Investment income Total Nonoperating Revenues  Income before Capital Contributions		(19,312) 64,433 64,433 45,121		40,077 40,077 21,745		
Capital Contributions: ARRA federal Other federal and state  Total Capital Contributions		911 68,662 69,573		3,774 225,195 228,969		
Increase In Net Position		114,694		250,714		
Net Position - Beginning of Year, as restated Note 11		3,172,335		2,921,621		
Net Position - End of Year	\$	3,287,029	\$	3,172,335		

#### PENNSYLVANIA INFRASTRUCTURE INVESTMENT AUTHORITY STATEMENTS OF CASH FLOWS YEARS ENDED JUNE 30, 2014 AND 2013 (IN THOUSANDS)

	 2014	 2013
Cash Flows from Operating Activities: Loan repayments from borrowers Loan disbursements to borrowers Payments for goods and services ARRA federal "principal forgiveness" to program participants Grants/"principal forgiveness" to program participants ARRA federal grant receipts Other federal and state receipts	\$ 213,062 (281,459) (18,476) (234) (68,253) 234 29,372	\$ 252,499 (238,472) (12,976) (2,257) (66,636) 2,257 17,772
Net Cash Used In Operating Activities	 (125,754)	 (47,813)
Cash Flows from Capital Financing Activities:  ARRA federal capital contributions Other federal and state capital contributions Proceeds of short term obligations Repayments of short term obligations Proceeds from letter of credit Repayments of letter of credit Repayment of bonds payable Repayment of due to Commonwealth of Pennsylvania Proceeds from Commonwealth of Pennsylvania bond issuance Interest on bonds payable  Cash Provided By Capital Financing Activities	911 68,662 205,800 (164,800) 164,800 (164,800) (2,409) (9,338) - (2,236) 96,590	3,774 225,195 1,973,800 (2,010,000) 2,010,000 (2,010,000) (3,640) (6,943) 102,677 (1,822) 283,041
Cash Flows from Investing Activities: Receipts from/(Payments to) depositories Net sales of investments held by trustee Net (purchases)/sales of State Treasury Commonwealth Investment Pool Cash Provided By (Used In) Investing Activities Increase (Decrease) In Cash And Cash Equivalents	 64,417 6,549 (60,475) 10,491 (18,673)	 40,074 1,660 (270,330) (228,596) 6,632
Cash and Cash Equivalents, Beginning of Year	 59,679	53,047
Cash and Cash Equivalents, End of Year	\$ 41,006	\$ 59,679

# PENNSYLVANIA INFRASTRUCTURE INVESTMENT AUTHORITY STATEMENTS OF CASH FLOWS (CONTINUED) YEARS ENDED JUNE 30, 2014 AND 2013 (IN THOUSANDS)

		2014	 2013
Reconciliation of Operating Income to Net Cash Used In			
Operating Activities:			
Operating loss	\$	(19,312)	\$ (18,332)
Adjustments to reconcile operating income to net cash	<u> </u>		
used in operating activities:			
Interest on bonds payable not considered operating			
activities		2,236	1,822
Provision for loan losses		12,948	(10,290)
Changes in operating assets and liabilities:			
Loan disbursements		(281,459)	(238,472)
Loan repayments		177,507	217,709
Accrued interest receivable		(299)	(201)
Due from Commonwealth of Pennsylvania (Net)		(15,329)	(89)
Due to/from federal government		(311)	(379)
Accounts payable		(1,756)	559
Accrued interest payable		(61)	(68)
Accrued compensated absences		42	23
Unearned revenue		(60)	(217)
Other noncurrent liabilities		100	 122
Total adjustments		(106,442)	(29,481)
Net Cash Used In Operating Activities	\$	(125,754)	\$ (47,813)
Supplemental Disclosure of Cash Flow Information:			
Interest paid during the year	\$	124	\$ 407

#### NOTE 1: SUMMARY OF SIGNIFICANT ACCOUNTING POLICIES

#### A. Organization

The Pennsylvania Infrastructure Investment Authority ("PENNVEST") is an instrumentality of the Commonwealth of Pennsylvania ("Commonwealth") created by Act 16 of the General Assembly in March of 1988 (the PENNVEST Act). The purpose of PENNVEST is to finance long-term, low-interest loans for corporations, partnerships, sole proprietorships, non-profit organizations, authorities, and municipalities for repair, construction, reconstruction, rehabilitation, extension, and improvement of drinking water, storm water, and wastewater systems. PENNVEST's On-Lot Program provides funding for the improvement of septic systems. PENNVEST is funded through revenue bonds, federal grants, Commonwealth appropriations, Commonwealth general obligation bonds, and the use of recycled loan repayments.

A governing body consisting of thirteen members, the chairman of which is a Governor appointee, administers the operations of PENNVEST. Other members include cabinet secretaries, legislators, and local government leaders, as well as representatives of the engineering community and the drinking water and wastewater industries.

PENNVEST, which is a component unit of the Commonwealth reporting entity, is presented as an Enterprise Fund on the accrual basis of accounting. Criteria considered in making this determination include the Commonwealth's appointment of PENNVEST's Board and the Commonwealth's ability to impose its will on PENNVEST.

#### B. Measurement Focus and Basis of Accounting

PENNVEST's activities are accounted for on a cost of services or "capital maintenance" approach under the economic resources measurement focus. This means that all assets and all liabilities (whether current or noncurrent) associated with its activities are included on its statement of net position. The operating statements present increases (revenues) and decreases (expenses) in total net position.

PENNVEST utilizes the accrual basis of accounting wherein revenues are recognized in the period earned and expenses are recognized when they are incurred.

Operating revenues and expenses consist of those revenues and expenses that result from the ongoing principal operations of PENNVEST. Operating revenues consist primarily of interest on loans receivable, and federal and state grants given to program participants as grants or "principal forgiveness". Non-operating revenues and expenses consist of those revenues and expenses that are related to financing and investing types of activities and result from non-exchange transactions, such as investment income/loss.

When an expense is incurred for purposes for which there are both restricted and unrestricted resources available, it is PENNVEST's policy to apply those expenses to restricted resources to the extent that they are available and then to unrestricted resources.

#### NOTE 1: SUMMARY OF SIGNIFICANT ACCOUNTING POLICIES (CONTINUED)

#### B. Basis of Accounting (Continued)

The accounting and reporting policies of PENNVEST conform to the accounting rules prescribed by the Governmental Accounting Standards Board ("GASB").

#### C. Cash and Cash Equivalents

For purposes of the statement of cash flows, PENNVEST considers all highly liquid investments with an initial maturity of three months or less at the time of purchase to be cash equivalents.

#### D. Investments

Investments are stated at fair value based on quoted market values.

#### E. Capital Contributions

Capital contributions represent contributions from the Commonwealth of Pennsylvania and the federal government for the loan programs.

#### F. Allowance for Loan Losses

The allowance for loan losses is used to report possible future losses on loans outstanding. Loan losses and recoveries of previously charged-off loans are charged or credited directly to the allowance for loan losses. The provision for loan losses, which is charged to current operations, reflects the amount, which in management's judgment establishes an adequate allowance to report possible losses on loans. Management's judgment is based upon a continuing review of the loan portfolio, past collection experience, and current economic conditions. While management uses available information to recognize losses on loans, future adjustments to the allowance may be necessary based on changes in economic conditions.

#### G. Interest Income

Interest income on investment securities is recorded when earned. Interest income on loans is accrued based on methods that result in a constant yield when related to the principal amounts outstanding.

#### H. Restricted Net Position

Restricted net position represents net position that is restricted for revolving loans in the Federal Revolving Clean Water and Drinking Water Programs.

#### NOTE 1: SUMMARY OF SIGNIFICANT ACCOUNTING POLICIES (CONTINUED)

#### I. Use of Estimates

The preparation of financial statements in conformity with U.S. generally accepted accounting principles requires management to make estimates and assumptions that affect certain reported amounts and disclosures. Accordingly, actual results could differ from those estimates.

#### J. Reclassifications

Certain amounts in 2013 have been reclassified to conform with the 2014 presentation.

#### K. Adoption of Governmental Accounting Standards Board Statements

PENNVEST adopted the requirements of GASB Statement No. 65, "Items Previously Reported as Assets and Liabilities". The adoption of this statement resulted in the restatement of previously reported amounts, see Note 11.

PENNVEST adopted the requirements of GASB Statement No. 66 "Technical Corrections – 2012 – An Amendment of GASB Statements No. 10 and No. 62". The adoption of this statement had no effect on previously reported amounts.

PENNVEST adopted the requirements of GASB Statement No. 67, "Financial Reporting for Pension Plans – an amendment of GASB Statement No. 25". The adoption of this statement had no effect on previously reported amounts.

PENNVEST adopted the requirements of GASB Statement No. 70, "Accounting and Financial Reporting for Nonexchange Financial Guarantees". The adoption of this statement had no effect on previously reported amounts.

#### L. Pending Changes in Accounting Principles

In June 2012, the GASB issued Statement No. 68, "Accounting and Financial Reporting for Pensions – an amendment of GASB Statement No. 27". PENNVEST is required to adopt statement No. 68 for its fiscal year 2015 financial statements.

In January 2013, the GASB issued Statement No. 69, "Government Combinations and Disposals of Government Operations". PENNVEST is required to adopt statement No. 69 for its fiscal year 2015 financial statements.

#### NOTE 1: SUMMARY OF SIGNIFICANT ACCOUNTING POLICIES (CONTINUED)

#### L. Pending Changes in Accounting Principles

In November 2013, the GASB issued a Statement No. 71, "Pension Transition for Contributions Made Subsequent to the Measurement Date—an amendment of GASB Statement No. 68". PENNVEST is required to adopt statement No. 71 for its fiscal year 2015 financial statements.

PENNVEST has not completed the various analyses required to estimate the financial statement impact of these new pronouncements.

#### NOTE 2: DEPOSIT AND INVESTMENT RISK

The trust indenture and the Commonwealth of Pennsylvania (the Commonwealth) fiscal code, as amended, authorizes PENNVEST to invest in obligations of the U.S. government and government-sponsored agencies and instrumentalities; certificates of deposits, fully insured or collateralized; certain commercial paper and repurchase agreements; highly rated bank promissory notes or investment funds or trusts; and "prudent man" investments as determined by PENNVEST's depository (i.e. Commonwealth Treasury Department).

The majority of PENNVEST's investments are invested in the Common Investment Pool of the Commonwealth which is managed by the Commonwealth's Treasury Department (the Treasury Department).

The deposit and investment policies of the Treasury Department are governed by Sections: 301, 301.1 and 505 of the Pennsylvania Fiscal Code (Act of 1929 P.L. 343), and Section 321.1 of the Pennsylvania Administrative Code (Act of 1929 P.L. 177. No. 175).

Treasury deposits must be held in insured depositories approved by the Board of Finance and Revenue and must be fully collateralized. The Fiscal Code grants the Treasury Department the authority to invest in any deposits and investments subject. This authority is subject, however, to the exercise of that degree of judgment and care under the circumstances then prevailing which persons of prudence, discretion and intelligence who are familiar with such matters exercise in the management of their own affairs not in regard to speculation but in regard to the permanent disposition of the funds considering the probable income to be derived therefrom as well as the probable safety of their capital. Treasury Department deposits and investments may include equity securities and mutual funds.

As of June 30, 2014, the Treasury Department manages the Commonwealth Investment Program (CIP). Treasury is required to exercise careful judgment in determining those investments that are appropriate for each Commonwealth fund based upon distinct investment criteria such as income needs, cash flow requirements, investment time horizons, and risk tolerance. All investments are made in accordance with the statutory authority described in the preceding paragraph. The CIP investment pool structure invests in both equity securities and fixed income securities to achieve the investment objectives of the funds of the Commonwealth Investment Program. Asset allocation targets among cash, equity securities, fixed income securities and alternative are established in order to meet these overall objectives.

#### NOTE 2: DEPOSIT AND INVESTMENT RISK (CONTINUED)

Treasury has created two separate Pools within the Commonwealth Investment Program, each with its own distinct investment strategies, goals, and holdings that reflect the differing needs of Commonwealth funds for income, cash flows, and investment risk tolerance. A highly liquid vehicle, Pool 99, consists of short-term fixed income and cash and provides a high degree of liquidity and security but only modest returns. A less liquid vehicle, Pool 198, allows for investment in assets that offer potentially higher returns with commensurate risk.

As of June 30, 2014 and 2013, PENNVEST's investments, excluding securities lending balances (see below) held in the Commonwealth Investment Pool were \$1,024,374 and \$963,899 respectively.

As of June 30, 2014 and 2013, PENNVEST also had repurchase agreements held by Bank of New York in the amount of \$- and \$6,549, respectively. The repurchase agreements held at June 30, 2013 were with CS First Boston. The maturity dates for the repurchase agreements held at June 30, 2013 was July 1, 2013.

As of June 30, 2014 and 2013, PENNVEST also had bank balances of cash and cash equivalents in the amount of \$41,006 and \$59,565 held by Bank of New York. These balances were uninsured and collateralized with securities held by the pledging financial institution's trust department or agent but not in the Authority's name.

#### Securities Lending Program

The Treasury Department provides a securities lending program in which the various investments under custody of the Treasury Department participate. A contract between the Treasury Department and its custodian, acting as a lending agent, provides that the custodian lends securities owned by the participants to independent brokers, dealers and banks, acting as borrowers in exchange for collateral.

Lending agreements between the custodian and the borrowers require that the custodian receive collateral from the borrowers in exchange for the securities lent. Securities lent consist of both domestic and foreign equity securities and U.S. Treasury and foreign debt obligations. For securities lent which are not denominated in United States dollars or whose primary trading market is located outside the United States, the fair value of the collateral received must be at least 105 percent of the fair value of the securities lent. For all other securities lent, the fair value of the collateral received must be at least 102 percent. Practically all collateral received consists of cash. A small portion of collateral received consists of letters of credit, United States Treasury, corporate and/or foreign debt obligations. Collateral is marked to market daily. Additional collateral from borrowers is required if the fair value of the collateral received declines below lending agreement requirements. The lending agent cannot pledge or sell collateral securities received unless the borrower defaults. Accordingly, neither collateral securities received from borrowers nor the related obligations to borrowers are reported.

To the extent collateral received consists of cash, the lending agent may use or invest the cash in accordance with reinvestment guidelines approved by the Treasury Department. Either the participant or the borrower may terminate lending agreements on demand. Lending agreements are typically of very short duration – usually overnight. Therefore, the duration of lending agreements do not generally match the maturities of the investments made with cash collateral. The resulting rate risk is mitigated by the lending agent's ability to reallocate lending agreements among program participants.

The program requires that the lending agent indemnify the Treasury Department for all claims, liabilities and costs resulting from the lending agent's negligence or intentional misconduct. During the fiscal year ended June 30, 2014, there were no failures by any borrower to return securities lent or pay distributions thereon. Also, there were no losses resulting from a lending agent or borrower default and there were no Treasury Department restrictions on the amounts of the loans that could be made.

#### NOTE 2: DEPOSIT AND INVESTMENT RISK (CONTINUED)

As of June 30, 2014 there was no Treasury Department or participant credit risk to the borrowers because the fair value of collateral received was greater than the fair value of the securities lent. As of June 30, 2014 and 2013, PENNVEST's portion of securities lending collateral within the Commonwealth Investment Pool was \$22,904 and \$15,254, respectively.

#### NOTE 3: LOANS RECEIVABLE

PENNVEST has loans outstanding throughout the Commonwealth. The nine largest loans amount to 11%, and 12%, respectively, of gross loans receivable at June 30, 2014 and 2013. The majority of loans are disbursed to municipal governments of the Commonwealth and are collateralized by a pledge of the general taxing powers of the municipal governments or the revenue stream generated by the municipal governments.

PENNVEST currently provides loans for projects which are expected to lead to an effective solution to problems experienced with the drinking water, wastewater treatment, or storm water systems. The term of loans is normally between 20 and 30 years. The minimum interest rate on a loan is 1%. Detailed guidelines are established in the PENNVEST Act for the maximum interest rate. The actual interest rates ranged from 1.000% to 4.186%, and 1.000% to 4.516% at June 30, 2014 and 2013, respectively.

At June 30, 2014 and 2013, PENNVEST had approved approximately \$597 and \$440 million, respectively, of loans that had not yet been disbursed. The monies needed to fund these loans will be generated from contributions by the federal government or the Commonwealth of Pennsylvania, revenue bonds, and principal repayments on existing loans.

Loans receivable at June 30 is as follows:

	2014	2013
Loans receivable, gross	\$ 2,501,858	\$ 2,397,906
Displayed as: Current portion Noncurrent portion	\$ 174,448 2,327,410	\$ 241,373 2,156,533
Total	\$ 2,501,858	\$ 2,397,906

#### NOTE 4: ALLOWANCE FOR LOAN LOSSES

Changes in allowance for loan losses during years ended June 30 is as follows:

	 2014	2013		
Balance, beginning of year Provision for loan losses	\$ 36,235 12,948	\$	46,525 (10,290)	
Balance, end of year	\$ 49,183	\$	36,235	

#### NOTE 5: SHORT-TERM OBLIGATIONS

In December 2010, PENNVEST issued the first series of short term obligations, to finance the issuance of loans to program participants. In October 2011 the first amendment was issued. These obligations are issued in the form of bonds, and bear interest, which is due upon maturity. During the fiscal year ended June 30, 2014 and 2013 PENNVEST issued twenty two and eighty five of these bonds in the aggregate principal amount of \$205,800 and \$1,973,800 and repaid eighteen and eighty seven of these bonds in the aggregate principal amount of \$164,800 and \$2,010,000, respectively. Interest rates on these bonds ranged from .11% to .05% with no maturity being greater than 120 days. As of June 30, 2014 and 2013 \$51,000 and \$10,000, respectively, of these bonds remained outstanding.

In conjunction with the issuance of the aforementioned short-term obligations, PENNVEST entered into a Letter of Credit with the Bank of America, N.A. to provide a source of funds for payment of principal and interest on the short-term obligations. The maximum stated amount of the letter of credit at June 30, 2014 and 2013 was \$165,000 and \$171,103, respectively. During the year ended June 30, 2014 and 2013 PENNVEST drew \$164,800 and \$2,010,000 and made repayments of \$164,800 and \$2,010,000, respectively, on the Letter of Credit. At June 30, 2014 and 2013 there was no outstanding balance on the Letter of Credit.

#### NOTE 6: REVENUE BONDS PAYABLE

Changes in revenue bonds payable for the fiscal years ended June 30, 2014 and 2013 are as follows:

Series	Beginning E at July 1,		Addit	ions	Rec	luctions	Ū	Balance at 30, 2014		unts Due One Year
2005A Revenue Bonds		3,870				2,295		1,575		1,575
Total principal Unamortized premium	\$	3,870	\$		\$	2,295	\$	1,575	\$	1,575
Series	Beginning Balance at July 1, 2012		Additions Reductions		luctions	Ending Balance at June 30, 2013		Amounts Due within One Year		
2005A Revenue Bonds		7,510				3,640		3,870		2,295
Total principal Unamortized premium	\$	7,510	\$		\$	3,640		3,870 114	\$	2,295
							\$	3,984		

NOTE 6: REVENUE BONDS PAYABLE (CONTINUED)

Information regarding revenue bonds issued issues is presented below:

Year of Issue	nount of inal Issue	Purpose
2003A	\$ 21,590	Currently refund all outstanding maturities of Series 1991A and Series 1992A and to pay the cost of issuance.

Revenue Bonds payable as of June 30 are as follows:

Series	Maturity Date (September 1)	Interest Rate	Р	2014 rincipal salance	2013 Principal Balance	
Series of 2005A Revenue Bonds Total Principal Add: Unamortized bond premium Less: Current portion	2006 through 2014	4.25% to 5.00%	\$	1,575 1,575 - (1,575)	\$	3,870 3,870 114 (2,295)
Noncurrent			\$		\$	1,689

A summary of debt service requirements (payable semi-annually on September 1 and March 1) at June 30, 2014 are as follows:

Ending	Pr	rincipal	Int	erest	Total			
2015		1,575		33	1,608			
	\$	1,575	\$	33	\$	1,608		

#### NOTE 6: BONDS PAYABLE (CONTINUED)

Under the terms of the debt issues described above, PENNVEST is required to maintain certain balances in restricted trust accounts, make timely payments to the trustee accounts, and pledge loans that provide cash flow necessary to service the debt.

In December 2005, PENNVEST issued Revenue Refunding Bonds Series 2005A in the amount of \$37,315. The proceeds of the bonds were used to advance refund the outstanding Series 1993 Revenue Bonds and Series 1994 Revenue Bonds, to fund a debt service reserve fund for the Revenue Refunding Bonds Series 2005A, and for the payment of costs incurred by PENNVEST to issue the bonds.

The advance refunding resulted in the recognition of an accounting loss of \$1,918 for the year ended June 30, 2006. PENNVEST in effect reduced its aggregate debt service payments by \$3,298 over the subsequent 10 year period and obtained an economic gain (difference between the present values of the old and new debt service payments) of \$1,795.

In December 2005, PENNVEST defeased the Series of 1993 and Series of 1994 Revenue Bonds by placing proceeds of the Series of 2005A Revenue Bonds into an irrevocable trust to provide for all future debt service payments on the old bonds. Accordingly, the trust account assets and the liability for the defeased bonds are not included in the financial statements. At June 30, 2014 and 2013 the amount of defeased debt was \$2,630 and \$5,910, respectively.

#### NOTE 7: DUE TO THE COMMONWEALTH OF PENNSYLVANIA

In April 2013, a Commonwealth of Pennsylvania bond issue was closed in which \$90,000 of bonds was issued for PENNVEST loans under the 1992 Referendums. Net proceeds from the bonds were \$102,677, including a premium of \$12,677. The net proceeds received by PENNVEST will be repaid quarterly on January 1, April 1, July 1, and October 1, to the Commonwealth over a 20 year term and a 1% interest rate.

In October 2011, a Commonwealth of Pennsylvania bond issue was closed in which \$46,000 of bonds was issued for PENNVEST loans under the 1992 Referendums. Net proceeds from the bonds were \$51,826, including a premium of \$5,826. The net proceeds received by PENNVEST will be repaid quarterly on February 1, May 1, August 1, and November 1 to the Commonwealth over a 20 year term and a 1% interest rate.

In June 2007, a Commonwealth of Pennsylvania bond issue was closed in which \$15,000 of bonds was issued for PENNVEST loans under the 1992 Referendums. Net proceeds from the bonds were \$14,764, including a discount of \$196 and underwriters insurance costs of \$40. The net proceeds received by PENNVEST will be repaid semi-annually on May 1 and November 1 to the Commonwealth over a 20 year term and a 1% interest rate.

In December 2006, a Commonwealth of Pennsylvania bond issue was closed in which \$50,000 of bonds was issued for PENNVEST loans under the 1992 Referendums. Net proceeds from the bonds were \$52,877, including a premium of \$2,937 and underwriters insurance costs of \$60. The net proceeds received by PENNVEST will be repaid quarterly on February 1, May 1, August 1 and November 1 to the Commonwealth over a 20 year term and a 1% interest rate.

#### NOTE 7: DUE TO THE COMMONWEALTH OF PENNSYLVANIA (CONTINUED)

In December 2005, a Commonwealth of Pennsylvania bond issue was closed in which \$50,000 of bonds was issued for PENNVEST loans under the 1988 and 1992 Referendums. Net proceeds from the bonds were \$53,334, including a premium of \$3,413 and underwriters insurance costs of \$79. Of the net proceeds received by PENNVEST, \$24,727 was a contribution of capital that does not have to be repaid and \$28,607 must be repaid quarterly on February 1, May 1, August 1 and November 1 to the Commonwealth over a 20 year term and a 1% interest rate.

A summary of the required payments at June 30, 2014 are as follows:

Fiscal Year								
Ending	F	Principal	I	Interest		Total		
2015		14,515		2,085		16,600		
2016		11,886		1,967		13,853		
2017		12,006		1,847		13,853		
2018		12,126		1,727		13,853		
2019		12,248		1,605		13,853		
2020-2024		63,108		19,029		82,137		
2025-2029		56,372		3,012		59,384		
2030-2034		33,371		734		34,105		
	\$	215,632	\$	32,006	\$	247,638		

#### NOTE 8: CAPITAL CONTRIBUTIONS

The Commonwealth of Pennsylvania has authorized the issuance of \$1.43 billion of general obligation bonds and appropriated the proceeds to PENNVEST for the improvement of water and sewer systems in the Commonwealth. Proceeds include \$230,256 approved by the electorate in 1981, \$300,000 approved by the electorate in 1988, \$350,000 approved by the electorate in 1992, \$150,000 under the provisions of PL343 No. 176 as authorized by the PENNVEST Act of 1988, and \$400,000 approved by the electorate in 2008. PENNVEST is authorized to utilize the proceeds for loans to borrowers. All but \$300,000 of the proceeds is considered to be revolving, as such, the principal and interest received on the loans are not required to be repaid to the Commonwealth. The balance of the proceeds, also used for loans to borrowers, ultimately received from the bond issues will require repayment as described in Note 7.

The Commonwealth has cumulatively issued \$1,040,000 in general obligation bonds as of June 30, 2014 and has used the proceeds of the issuances to contribute funds to PENNVEST. PENNVEST is not required to repay the funds to the Commonwealth. The proceeds received from borrowers as repayment on the loans can be utilized by PENNVEST to make new loans.

#### NOTE 8: CAPITAL CONTRIBUTIONS (CONTINUED)

PENNVEST has also received approval for \$1,315,841 and \$487,385 in Federal loan funds for water pollution control and drinking water, respectively, at June 30, 2014. Of the \$1,315,841 and \$487,385 approved, \$1,315,841 and \$478,848, respectively, have been received as of June 30, 2014. For the period July 1, 2013 through June 30, 2014, \$53,005 and \$26,520 of Federal funds were received for water pollution control and drinking water, respectively. The State match for these programs for the period July 1, 2013 through June 30, 2014, was \$11,215 and \$4,829, respectively. These funds have or will be utilized to make loans and the proceeds from repayments can be utilized to make new loans in the future.

The required State match for the disbursed Federal loan funds for water pollution control and drinking water at June 30, 2014, was \$263,168 and \$95,770, respectively. As of June 30, 2014, \$266,989 and \$101,393 was the cumulative State match on disbursed loans for water pollution control and drinking water, respectively. All state match must be funded by the end of the award period.

In addition to the federal loan funds described above PENNVEST has also received approval for \$176,913 and \$44,006 of ARRA federal funding for the water pollution and drinking water, respectively, at June 30, 2014. Of the \$176,913 and \$44,006 approved, \$176,913 and \$44,006, respectively, have been received as of June 30, 2014. Of these amounts cumulatively received \$19,532 and \$13,827 will be utilized to make loans for the water pollution and drinking water programs, respectively, and the proceeds from repayments can be utilized to make new loans in the future. The remaining balance of ARRA federal funding received cumulatively of \$157,381 and \$30,179 for the water pollution and drinking water programs, respectively, were given to participants in the loan programs as "principal forgiveness" and are reported as operating revenues/expenses.

PENNVEST has been authorized by the PENNVEST Act to make grants to participants in the loan programs, if deemed necessary, to financially assist the community. As of June 30, 2014, PENNVEST has authorized grant commitments of \$90,788 remaining.

Current year capital contributions were \$69,573. State and federal funded grants and principle forgiveness to program participants of \$68,253 are reported as operating expenses.

#### NOTE 9: RELATED PARTY TRANSACTIONS

PENNVEST contracts for services necessary to carry out its operations from various Commonwealth of Pennsylvania departments and agencies. PENNVEST paid the following departments and agencies for accounting services and loan project technical assistance during the fiscal year ended June 30:

	2	014	2013	
Office of Comptroller Operations	\$	214	\$	442
Department of Environmental Protection		1,349		1,197

NOTE 10: LITIGATION

PENNVEST is involved in various claims and legal actions arising in the ordinary course of business. In the opinion of management, the ultimate disposition of these matters will not have a material adverse effect on PENNVEST's financial position.

#### NOTE 11: RESTATEMENT OF 2013 FINANCIAL STATEMENTS

The following 2014 amounts have been restated for the adoption of GASB Statement No. 65:

#### Statement of Net Position:

	Amount as ously Reported	stment for SB No. 65	Amount as Restated		
Noncurrent Loans receivable, gross Bond issuance costs Ending Net Position	\$ 2,173,906 14 3,189,722	\$ (17,373) (14) (17,387)	\$	2,156,533 - 3,172,335	

#### Statement of Revenues, Expenses, and Changes in Net Position:

	Amount as ously Reported	•	stment for SB No. 65	Amount as Restated		
Beginning Net Position Interest on loans receivable	\$ 2,939,904 32,862	\$	(18,283) 2.129	\$	2,921,621 34,991	
Administration Ending Net Position	12,447 3,189,722		1,233 (17,387)		13,680 3,172,335	

# OTHER SUPPLEMENTAL INFORMATION

## PENNSYLVANIA INFRASTRUCTURE INVESTMENT AUTHORITY NOTES TO FUND SCHEDULES YEARS ENDED JUNE 30, 2014 AND 2013 (IN THOUSANDS)

#### NOTE 1: GENERAL

The accompanying schedules present the activity for two of the five funds maintained by PENNVEST: the Federal Clean Water State Revolving Loan Fund which accounts for the financial activity resulting from capitalization grants received from the federal government under the State Revolving Loan Funds Program; and the Federal Drinking Water State Revolving Loan Fund which accounts for the financial activity resulting from grants received from the federal government under the State Revolving Loan Fund Program. The activity resulting from the Commonwealth of Pennsylvania capital contributed to PENNVEST, and the 2010 and 1990 trust funds have not been presented in the schedules except for the transactions with these two funds. The schedules have been presented to comply with contractual arrangements with the funding sources.

#### NOTE 2: BASIS OF ACCOUNTING

The accompanying schedules are presented using the accrual basis of accounting, which is described in Note 1 of PENNVEST's financial statements.

#### NOTE 3: TRANSFER OF LOANS BETWEEN FUNDS

When PENNVEST transfers a loan receivable between the funds identified above, the loan transfer is recorded in contributed capital and the provision for credit losses related to the transferred loans is reflected as an adjustment to net position.

#### NOTE 4: ALLOWANCE FOR LOAN LOSSES

The allowance for loan losses was \$30,792, and \$4,537 for the Federal Clean Water State Revolving Loan Fund, and the Federal Drinking Water State Loan Fund, respectively at June 30, 2014 and \$21,193, and \$4,096, respectively at June 30, 2013.

#### NOTE 5: COMMITMENTS & CONTINGENT LIABILITIES

At June 30, 2014, PENNVEST had approved approximately \$341,632 and \$118,613, respectively, of Federal Clean Water and Federal Drinking Water loans that had not yet been disbursed. The monies needed to fund these loans will be generated from contributions by the federal government or the Commonwealth of Pennsylvania, revenue bonds, and principal repayments on existing loans.

Amounts received or receivable from grant agencies are subject to audit and adjustments by grantor agencies, principally the federal governments. Any disallowed claims, including amounts already collected, may constitute a liability of the applicable funds. The amount, if any, of expenses that may be disallowed by the grantor cannot be determined at this time, although PENNVEST expects such amounts, if any, to be immaterial.

#### PENNSYLVANIA INFRASTRUCTURE INVESTMENT AUTHORITY FEDERAL CLEAN WATER STATE REVOLVING LOAN FUND SCHEDULES OF NET POSITION YEARS ENDED JUNE 30, 2014 AND 2013 (IN THOUSANDS)

	2014			2013		
ASSETS  Pastrioted cook, acquirities landing colleteral	ф	14 401	ф	0.700		
Restricted cash - securities lending collateral Investments	\$	14,401 584,211	\$	8,708 534,277		
Loans receivable, gross		1,305,663		1,246,815		
Allowance for loan losses Accrued interest receivable		(30,792) 1,638		(21,183) 1,011		
Due from the Commonwealth of Pennsylvania		60		10		
Due from federal government		-		6		
Total Assets	\$	1,875,181	\$	1,769,644		
LIABILITIES						
Accounts payable	\$	511	\$	98		
Due to the Commonwealth of Pennsylvania Unearned Revenue		66		41		
Securities lending obligations		- 14,379		60 8,697		
		,		-,		
Total Liabilities	\$	14,956	\$	8,896		
NET POSITION						
Restricted for federal clean water revolving loan fund	\$	1,860,225	\$	1,760,748		

# PENNSYLVANIA INFRASTRUCTURE INVESTMENT AUTHORITY FEDERAL CLEAN WATER STATE REVOLVING LOAN FUND SCHEDULES OF REVENUES, EXPENSES, AND CHANGES IN NET POSITION YEARS ENDED JUNE 30, 2014 AND 2013 (IN THOUSANDS)

	 2014	2013		
Operating Revenues Interest on loans receivable ARRA federal grants Other federal grants Other	\$ 18,354 - 2,275 181	\$	16,715 2,062 8,318 112	
Operating Revenues Before Provision for Loan Loss	 20,810		27,207	
Provision for loan losses	 9,609		(8,801)	
Net Operating Revenues	 11,201		36,008	
Operating Expenses Administration Other state and federal "principal forgiveness" to program participants ARRA "principal forgiveness" to program participants	 3,634 8,215		1,849 15,799 2,062	
Total Operating Expenses	 11,849		19,710	
Operating Income/(Loss)	 (648)		16,298	
Nonoperating Revenues Investment income Total Nonoperating Revenue Income before Capital Contributions	38,050 38,050 37,402		22,768 22,768 39,066	
Capital contributions: ARRA federal Other federal and state  Total Capital Contributions	911 61,164 62,075		3,472 175,270 178,742	
·	 			
Increase In Net Position	99,477		217,808	
Net Position - Beginning of Year	 1,760,748		1,542,940	
Net Position - End of Year	\$ 1,860,225	\$	1,760,748	

#### PENNSYLVANIA INFRASTRUCTURE INVESTMENT AUTHORITY FEDERAL CLEAN WATER STATE REVOLVING LOAN FUND SCHEDULES OF CASH FLOWS YEARS ENDED JUNE 30, 2014 AND 2013 (IN THOUSANDS)

	2014		2013	
Cash Flows From Operating Activities: Loan receipts from borrowers Loan disbursements to borrowers Cash paid to vendors ARRA "principal forgiveness" to program participants ARRA federal grant receipts Other State and Federal "principal forgiveness" to program participants Other receipts State contributions	\$	104,524 (145,645) (3,221) - (8,275) 156	\$	137,373 (123,760) (2,215) (2,062) 2,062 (15,799) 105
Other federal grant receipts		2,281		8,214
Net Cash Provided by/(Used In) Operating Activities		(50,180)		3,918
Cash Flows From Capital Financing Activities: Capital contributed by the Commonwealth of Pennsylvania ARRA federal grants received Other federal and state grants received		10,513 911 50,651		29,743 3,472 145,527
Cash Provided By Capital Financing Activities		62,075		178,742
Cash Flows from Investing Activities: Receipts from/(Payments to) depositories Net (purchases)/sales of State Treasury Common Investment Pool		38,039 (49,934)		22,766 (205,426)
Cash Provided By (Used) In Investing Activities		(11,895)		(182,660)
Increase In Cash And Cash Equivalents		-		
Cash and Cash Equivalents, Beginning of Year				
Cash and Cash Equivalents, End of Year	\$	-	\$	
Reconciliation of Operating Income to Net Cash Provided by/(Used in) Operating Activities: Operating income/(loss) Adjustments to reconcile operating income to net cash	\$	(648)	\$	16,298
used in operating activities:     Loan disbursements     Loan repayments     Provision for loan losses     Accrued interest     Due from the Commonwealth of Pennsylvania (Net)     Due from the federal government     Unearned revenue     Accounts payable and accrued liabilities     Total adjustments		(145,645) 86,797 9,609 (627) (25) 6 (60) 413 (49,532)		(123,760) 120,270 (8,801) 388 (7) 113 (217) (366) (12,380)
Net Cash Provided By/(Used In) Operating Activities	\$	(50,180)	\$	3,918

# PENNSYLVANIA INFRASTRUCTURE INVESTMENT AUTHORITY FEDERAL DRINKING WATER STATE REVOLVING LOAN FUND SCHEDULES OF NET POSITION JUNE 30, 2014 AND 2013 (IN THOUSANDS)

	 2014	2013		
ASSETS				
Restricted cash - securities lending collateral	\$ 3,152	\$	2,302	
Investments	155,554		147,017	
Loans receivable, gross	451,610		426,242	
Allowance for loan losses	(4,537)		(4,096)	
Accrued interest receivable	909		595	
Due from federal government	 2,234		1,923	
Total Assets	\$ 608,922	\$	573,983	
LIABILITIES				
Accounts payable	\$ 23	\$	24	
Vouchers payable	1,806		50	
Securities lending obligations	 3,148		2,300	
Total Liabilities	\$ 4,977	\$	2,374	
NET POSITION				
Restricted for federal drinking water revolving loan fund	\$ 603,945	\$	571,609	

# PENNSYLVANIA INFRASTRUCTURE INVESTMENT AUTHORITY FEDERAL DRINKING WATER STATE REVOLVING LOAN FUND SCHEDULES OF REVENUES, EXPENSES, AND CHANGES IN NET POSITION YEARS ENDED JUNE 30, 2014 AND 2013 (IN THOUSANDS)

	2014	 2013
Operating Revenues Interest on loans receivable ARRA federal grants State contribution	\$ 7,912 234 -	\$ 7,258 195 -
Other federal grants	10,546	 9,579
Operating Revenues Before Provision for Loan Loss	18,692	 17,032
Provision for loan losses	441	 (167)
Net Operating Revenues	18,251	17,199
Operating Expenses		
ARRA "principal forgiveness" to program participants	234	195
Other state and federal "principal forgiveness" to program participants Administration:	7,516	3,494
Technical Assistance for Small Systems	740	515
Assistance to State Programs	2,518	2,608
Local Assistance and Source Water Pollution	3,879	4,100
Other	2,999	195
Total Administration	10,136	 7,418
Total Operating Expenses	17,886	11,107
Operating Income	365	6,092
Nonoperating Revenues (Expenses)		
Investment income	9,585	5,596
Total Nonoperating Revenues	9,585	 5,596
Income before Capital Contributions	9,950	 11,688
Capital contributions:		
ARRA Federal	-	302
Other federal and state	22,386	 71,074
Total Capital Contributions	22,386	 71,376
Increase In Net Position	32,336	83,064
Net Position - Beginning of Year	571,609	 488,545
Net Position - End of Year	\$ 603,945	\$ 571,609

#### PENNSYLVANIA INFRASTRUCTURE INVESTMENT AUTHORITY FEDERAL DRINKING WATER STATE REVOLVING LOAN FUND SCHEDULES OF CASH FLOWS YEARS ENDED JUNE 30, 2014 AND 2013 (IN THOUSANDS)

	2014		2013	
Cash Flows From Operating Activities: Loan receipts from borrowers Loan disbursements to borrowers Cash paid to vendors ARRA "principal forgiveness" to program participants Other state and federal "principal forgiveness" to program participants ARRA federal grant receipts Other federal grant receipts	\$	43,743 (61,513) (8,381) (234) (7,516) 234 10,235	\$	38,605 (50,461) (8,635) (195) (3,494) 195 9,081
Net Cash Used In Operating Activities		(23,432)		(14,904)
Cash Flows From Capital Financing Activities: Capital Contributed by the Commonwealth of Pennsylvania ARRA federal grants received Other federal and state grants received		4,375 - 18,011		24,938 302 46,136
Cash Provided By Capital Financing Activities		22,386		71,376
Cash Flows From Investing Activities: Receipts from/(Payments to) depositories Net (purchases)/sales of State Treasury Common Investment Pool		9,583 (8,537)		5,596 (62,068)
Cash Used In Investing Activities		1,046		(56,472)
Increase In Cash And Cash Equivalents		-		-
Cash and Cash Equivalents, Beginning of Year		-		<u>-</u>
Cash and Cash Equivalents, End of Year	\$	-	\$	-
Reconciliation of Operating Income to Net Cash Used In Operating Activities: Operating income Adjustments to reconcile operating income to net cash used in operating activities:	\$	365	\$	6,092
Loan disbursements Loan repayments Provision for loan losses Interest receivable on loans Due from the federal government Accounts payable and accrued liabilities Total adjustments Net Cash Used In Operating Activities	<u> </u>	(61,513) 36,145 441 (314) (311) 1,755 (23,797) (23,432)	\$	(50,461) 31,346 (167) 1 (498) (1,217) (20,996) (14,904)

# PENNSYLVANIA INFRASTRUCTURE INVESTMENT AUTHORITY SCHEDULES OF DELINQUENT LOANS CLEAN WATER PROGRAM ON-LOT LOANS FEDERAL CLEAN WATER PROGRAM (UNAUDITED)

#### June 30, 2014

#### Federal Clean Water Program On-Lot Loans

Loan Number	Delinquent Amount		Original Loan Balance		Loan Balance at June 30, 2014		
823500 2316008 1151109 1439868	\$	145 482 94 130	\$	11,470 17,839 11,248 25,000	\$	356 14,879 431 21,323	
	\$	851	\$	65,557	\$	36,989	

#### June 30, 2013

#### Federal Clean Water Program On-Lot Loans

Loan Number	Delinquent Amount		Original Loan Balance		Loan Balance at June 30, 2013		
823500	\$	145	\$	11,470	\$	1,211	
687681		2,371		12,101		1,695	
1239839		99		17,393		13,043	
846006		2,151		14,555		11,619	
1288935		1,629		9,037		2,764	
2012029		89		7,036		3,492	
2321271		95		10,437		8,159	
2607869		71_		7,834		7,229	
			,				
	\$	6,650	\$	89,863	\$	49,212	

### Zelenkofske Axelrod LLC

INDEPENDENT AUDITORS' REPORT ON INTERNAL CONTROL OVER FINANCIAL REPORTING AND ON COMPLIANCE AND OTHER MATTERS BASED ON AN AUDIT OF FINANCIAL STATEMENTS PERFORMED IN ACCORDANCE WITH GOVERNMENT AUDITING STANDARDS

Board of Directors
Pennsylvania Infrastructure Investment Authority

We have audited, in accordance with the auditing standards generally accepted in the United States of America and the standards applicable to financial audits contained in *Government Auditing Standards* issued by the Comptroller General of the United States, the financial statements of the business-type activities of the Pennsylvania Infrastructure Investment Authority ("PENNVEST"), a component unit of the Commonwealth of Pennsylvania as of and for the year ended June 30, 2014, and the related notes to the financial statements, which collectively comprise PENNVEST's basic financial statements, and have issued our report thereon dated October 27, 2014.

#### **Internal Control Over Financial Reporting**

In planning and performing our audit of the financial statements, we considered PENNVEST's internal control over financial reporting (internal control) to determine the audit procedures that are appropriate in the circumstances for the purpose of expressing our opinion on the financial statements, but not for the purpose of expressing an opinion on the effectiveness of PENNVEST's internal control. Accordingly, we do not express an opinion on the effectiveness of PENNVEST's internal control.

A deficiency in internal control exists when the design or operation of a control does not allow management or employees, in the normal course of performing their assigned functions, to prevent, or detect and correct, misstatements on a timely basis. A material weakness is a deficiency, or a combination of deficiencies, in internal control, such that there is a reasonable possibility that a material misstatement of the entity's financial statements will not be prevented, or detected and corrected on a timely basis. A significant deficiency is a deficiency, or a combination of deficiencies, in internal control that is less severe than a material weakness, yet important enough to merit attention by those charged with governance.

Our consideration of internal control was for the limited purpose described in the first paragraph of this section and was not designed to identify all deficiencies in internal control that might be material weaknesses or, significant deficiencies. Given these limitations, during our audit we did not identify any deficiencies in internal control that we consider to be material weaknesses. However, material weaknesses may exist that have not been identified.

#### **Compliance and Other Matters**

As part of obtaining reasonable assurance about whether PENNVEST's financial statements are free from material misstatement, we performed tests of its compliance with certain provisions of laws, regulations, contracts, and grant agreements, noncompliance with which could have a direct and material effect on the determination of financial statement amounts. However, providing an opinion on compliance with those provisions was not an objective of our audit, and accordingly, we do not express such an opinion. The results of our tests disclosed no instances of noncompliance or other matters that are required to be reported under *Government Auditing Standards*.

### Zelenkofske Axelrod LLC

#### **Purpose of this Report**

The purpose of this report is solely to describe the scope of our testing of internal control and compliance and the results of that testing, and not to provide an opinion on the effectiveness of the entity's internal control or on compliance. This report is an integral part of an audit performed in accordance with *Government Auditing Standards* in considering the entity's internal control and compliance. Accordingly, this communication is not suitable for any other purpose.

ZELENKOFSKE AXELROD LLC

Lebenhoppe apalual LLC

Harrisburg, Pennsylvania October 27, 2014





Pennsylvania Infrastructure Investment Authority 22 South Third Street Harrisburg, Pennsylvania 17101 www.pennvest.state.pa.us